

Prepared for the U.S. Department of Energy under Contract DE-AC05-76RL01830

PNNL-19831

Comprehensive Energy Assessment: EE and RE Project Optimization Modeling for United States Pacific Command (USPACOM)

American Recovery and Reinvestment Act (ARRA) FEMP Technical Assistance

RT Brigantic A Papatyi CJ Perkins

September 2010



Proudly Operated by Battelle Since 1965

DISCLAIMER

This documentation was prepared as an account of work sponsored by an agency of the United States Government. Neither the United States Government nor any agency thereof, nor Battelle Memorial Institute, nor any of their employees, makes **any warranty, express or implied, or assumes any legal liability or responsibility for the accuracy, completeness, or usefulness of any information, apparatus, product, or process disclosed, or represents that its use would not infringe privately owned rights**. Reference herein to any specific commercial product, process, or service by trade name, trademark, manufacturer, or otherwise does not necessarily constitute or imply its endorsement, recommendation, or favoring by the United States Government or any agency thereof, or Battelle Memorial Institute. The views and opinions of authors expressed herein do not necessarily state or reflect those of the United States Government or any agency thereof.

PACIFIC NORTHWEST NATIONAL LABORATORY operated by BATTELLE for the UNITED STATES DEPARTMENT OF ENERGY under Contract DE-AC05-76RL01830

Printed in the United States of America

Available to DOE and DOE contractors from the Office of Scientific and Technical Information, P.O. Box 62, Oak Ridge, TN 37831-0062; ph: (865) 576-8401, fax: (865) 576-5728 email: reports@adonis.osti.gov

Available to the public from the National Technical Information Service, U.S. Department of Commerce, 5285 Port Royal Rd., Springfield, VA 22161 ph: (800) 553-6847, fax: (703) 605-6900 email: orders@ntis.fedworld.gov online ordering: <u>http://www.ntis.gov/ordering.htm</u>

> This document was printed on recycled paper. (8/00)

Comprehensive Energy Assessment: EE and RE Project Optimization Modeling for United States Pacific Command (USPACOM)

American Recovery and Reinvestment Act (ARRA)

FEMP Technical Assistance

RT Brigantic A Papatyi CJ Perkins

September 2010

Prepared for U.S. Department of Energy under Contract DE-AC05-76RL01830

Pacific Northwest National Laboratory Richland, Washington 99352

Executive Summary

This study and corresponding model development was conducted in support of the United States Pacific Command (USPACOM) as part of the Federal Energy Management Program (FEMP) American Reinvestment and Recovery Act (ARRA). This research was aimed at developing a mathematical programming framework and accompanying optimization methodology in order to simultaneously evaluate energy efficiency (EE) *and* renewable energy (RE) opportunities. Once developed, this research then demonstrated this methodology at a USPACOM installation – Camp H.M. Smith, Hawaii. We believe this is the first time such an integrated, joint EE and RE optimization methodology has been constructed and demonstrated.

This effort drew from existing literature and two independent studies recently completed for USPACOM under FEMP ARRA sponsorship: 1) an EE focused assessment and recommendations conducted by the Pacific Northwest National Laboratory (PNNL) using the Facility Energy Decision System (FEDS) model and 2) a RE focused assessment and recommendations from the National Renewable Energy Laboratory (NREL) using the Renewable Energy Optimizer (REO) model.

The methodology and demonstration employed first examined output from these recently completed PNNL and NREL independent studies – both focused on Camp Smith, and then used the output from one as an input to the other. This backward and forward serial analysis confirmed our hypothesis that conducting independent EE and RE assessments may lead to a higher life cycle cost and a potentially confounding solution set. The second part of the methodology examined data input considerations necessary to formulate an optimization framework capable of ingesting and analyzing EE and RE opportunities. The third element of the methodology built the optimization framework and algorithm set using Excel and the add-in package Frontline Systems Risk Solver Platform. The mathematical programming formulation developed is called the Joint Energy Efficiency and Renewable Energy Optimizer (JERO). The fourth and final step demonstrated JERO by applying it to Camp Smith, as a test case.

Through this research effort, the authors concluded that a mathematical programming approach can be employed to simultaneously analyze EE and RE opportunities and account for interactions between the two opportunity families. Such an approach, which quantitatively considered performance and cost elements of both EE and RE opportunities, had not previously been documented in the literature. The real-world demonstration of the mathematical programming algorithm set on Camp Smith provided insights about the practicality and difficulty of simultaneously analyzing EE and RE opportunities. A summary of these insights follows:

• Input considerations such as building aggregation and life cycle duration (to name just a few) must be thoroughly analyzed and understood prior to ingesting the EE and RE parameters into the mathematical programming algorithms.

- Pre-screening opportunities both EE and RE, is necessary in order to reduce the size and complexity of the overall optimization model. To do otherwise will likely yield intractable solution sets.
- Life cycle duration assumptions seem to have the largest influence on output recommendations.
- Assumed plant capacities seem to strongly influence optimization output.

It is clear that a properly assembled mathematical programming approach to simultaneously understanding EE and RE opportunities can provide an increased level of clarity and understanding for a decision maker faced with reducing energy consumption and renewable energy implementation goals. Making cost and performance trades between the EE and RE family of opportunities can lead to decreases in life cycle costs, compared to independent assessments. It is also clear that challenges to a mathematical programming formulation remain. Some of these challenges include:

- Acquiring high fidelity building input data, including hourly usage patterns.
- Model calibration, against known building and installation energy use.
- Hourly computations to account for EE and RE performance/availability.
- Incorporation of variability in model parameters.
- Accommodating cost and performance characteristics for numerous EE and RE technologies.

With focused and deliberate research efforts, it is likely that many of these challenges can be overcome. As such, the following recommendations for future research/development are offered:

- Incorporate known input parameter variability by building stochastic, rather than deterministic variable sets.
- Expand the goals constraints to include EE and carbon emissions.
- Develop decision variables that incorporate temporal, annual budget limitations.
- Expand the life cycle cost elements of the framework by incorporating more sophisticated and conventional costing algorithms.
- Migrate the formulation to a more sophisticated mathematical programming application such as the General Algebraic Modeling (GAMS) System and corresponding optimization solver routines.

- Expand the formulation and model implementation so that 8,760 hour time-steps are considered.
- Accomplish additional demonstrations and tests of the existing formulation to ensure its general applicability and overall value compared to independently completed EE and RE analyses and recommendations.

Finally, On 16 Sep 2010 a briefing on the joint optimization work reported in this report was presented to representatives from USPACOM. The briefing outlined the work completed under this joint EE/RE project and followed the general structure and headings of this report. We summarize the key discussion items from this briefing in Appendix A.

Table of Contents

Execu	utive Summary	ii
Acro	nyms and Abbreviations	vii
List o	of Figures	ix
List o	of Tables	xi
Section	on 1: Introduction	1
1.1	Background	1
1.2	Purpose	1
1.3	Scope	1
Section	on 2: Literature Review	3
2.1	General Articles on Combined Approaches on EE and RE	3
2.2	Summary of Existing EE and RE Models	4
Section	on 3: Methodology and Conventional Modeling	7
	Conventional Modeling Approach	
3.2	FEDS then REO Approach	7
3.3	REO then FEDS Approach	8
3.4	Joint Optimization Approach	9
Section	on 4: EE and RE Modeling Input Considerations	
4.1	General Big Picture Modeling Considerations	
4.2	Building Aggregation Considerations	
4.3	EE Modeling Input Considerations	23
4.4	RE Modeling Input Considerations	
4.5	Input Parameters	41
Section	on 5: Demonstration of Modeling Approaches on Camp Smith	42
	Conventional Modeling Results	
5.2	FEDS then REO Results	43
5.3	REO then FEDS Results	44
5.4	Joint Optimization Results	44
5.5	Example of Joint Modeling Capabilities/Insights	

Section	on 6: Conclusions	53		
6.1	General Conclusions			
6.2	Basic Conclusions from JERO for Camp Smith			
6.2	Challenges			
	Limitations			
Sectio	on 7: Recommendations for Future Research	57		
	Exercise and Expand JERO Capabilities			
7.2	Exploration of Merging EE and RE Modeling			
Refer	rences	59		
Appe	endix A. Summary of Results Briefing to USPACOM	61		
Appendix B. Baseline Percent Energy Demand Reduction by EE Combination				
	endix C. Hourly Baseline Energy Demand and Energy Efficiency Combination gy Savings	64		
	endix D. Hourly Water Heating Demand			
Appe	endix E. Interaction Factors for EE Combinations and Energy Savings	71		
Appe	endix F. Acquisitions Costs for Various EE Combinations	72		
Appe	endix G. DOE Summary	73		
Appe	endix H. Energy Conversion Factors	77		
Арре	endix I. Summary of Renewable Energy Goals	78		

Acronyms and Abbreviations

ARRA	American Reinvestment and Recovery Act
BTU	British thermal Unit
DoD	Department of Defense
DOE	Design of Experiments
EE	Energy efficiency
FATE2-P	Financial Analysis Tool for Electric Energy Projects
FEDS	Facility Energy Decision System
FEMP	Federal Energy Management Program
FRESA	Federal Renewable Energy Screening Assistant
HCEI	Hawaii Clean Energy Initiative
IC	Installed Cost
IMCOM-PAC	Installation Management Command - Pacific
JERO	Joint Energy Efficiency and Renewable Energy Optimizer
kW	kilowatt
kWh	kilowatt-hour
LCC	Life Cycle Cost
MMBTU	Million British Thermal Units
MP	Mathematical Programming
MW	Megawatt
NCO	Non-commissioned Officer
NPV	Net Present Value
NREL	National Renewable Energy Laboratory
O&M	Operations and Maintenance
PEPSC	PACOM Energy Partnership and Strategy Council
PNNL	Pacific Northwest National Laboratory
PV	Photovoltaic
RE	Renewable Energy

REAP	Renewable Energy Alternatives Planning
REO	Renewable Energy Optimizer
SEPS	Sustainable Energy Portfolio Standards
SIR	Savings-to-Investment ratio
SWH	Solar Water Heating
USPACOM	United States Pacific Command

List of Figures

Figure 3.1 Conventional Modeling Approach

Figure 3.2 FEDS the REO Approach

Figure 3.3 REO then FEDS Approach

Figure 3.4 Joint Optimization Approach

Figure 3.5 Example Building Set to Demonstrate Aggregation Concept

Figure 3.6 Elements Involved in Joint EE and RE Optimization

Figure 3.7 Joint EE and RE Optimization - MP Summary

Figure 4.1 Baseline Total Annual Electric Consumption (kWh) for Camp Smith by Aggregated Building Number

Figure 4.2 Baseline Total Annual Electric Consumption for Camp Smith by Aggregated Building Number as a Percent of Total Installation Demand

Figure 4.3. Hourly Baseline Demand and Reduced Energy Demand for Each EE Combination (Aggregated Building 1).

Figure 4.4 Energy Demand Profile

Figure 4.5 Water Heating Energy Demand Profile

Figure 4.6 Solar PV Availability by Hour

Figure 4.7 Basic Installed PV Cost Function used by REO (Walker 2010)

Figure 4.8. Basic Installed Wind Energy Cost Function used by REO (Walker 2010)

Figure 4.9. Basic Installed Solar Water Heating Energy Cost Function used by REO (Walker 2010)

Figure 5.1 Comparison of Savings-to-Investment Ratios and Simple Payback

Figure 5.2 Risk Solver Platform Interface for JERO

Figure 5.3 Risk Solver Platform Solution Status

Figure 5.4 JERO Sample Run for Camp Smith

Figure 5.5 Camp Smith Sample Run – Optimized Energy Delivery by Source

Figure 5.6 Camp Smith Sample Run – Baseline vs. Optimized Energy Delivery by Source

Figure 5.7 Camp Smith Sample Run – Optimized LCC vs. Baseline

Figure 5.8 RE Achieved vs. Low and High Settings of Input Parameters

Figure 5.9 Annualized Life Cycle Cost vs. Low and High Settings of Input Parameters

Figure 6.1 Amortized Acquisition and O&M Costs in \$/kWh vs. LCC Durations Considered for REO Recommended Wind and PV Plants

List of Tables

Table 3.1 Different Notional Building Aggregations for the Example Building Set

Table 4.1 Camp Smith Aggregated Buildings from FEDS Results (Chvala 2010a)

Table 4.2 Camp Smith Aggregated Buildings from REO Results (Walker 2010)

 Table 4.3 Summary Key for Camp Smith Aggregated Buildings Considered in Joint Optimization

 Approach

Table 4.4. Energy Efficiency Decision Variables for Camp Smith

 Table 4.5 Example Calculation for Hourly Energy Demand (Building 20)

- Table 4.6 Annual Water Heating Energy Demand
- Table 4.7 Example Calculations for Water Heating Hourly Demand (Building 20)
- Table 4.8 EE Building Energy Savings (MM BTUs)
- Table 4.9 Potential Energy Efficiency Combinations
- Table 4.10 Renewable Energy Decision Variables for Camp Smith (kWh)
- Table 4.11 Renewable Energy Availability

Table 4.12 Summary of Renewable Energy Technologies Acquisition and O&M Cost Functions used by Joint Optimization Approach

Table 5.1 Summary of Conventional Modeling Results

Table 5.2 Summary Comparing Modeling to FEDS then REO modeling

Table 5.3 Example Joint Modeling Capabilities – Summary

Section 1: Introduction

1.1 Background

In response to a consistent and continuing stream of National, State, and Department of Defense energyrelated laws, strategies and plans, including the October, 2008 Hawaii Clean Energy Initiative (HCEI) agreement, the Director of Resources and Assessment at USPACOM formed a consortium from across DoD, DOE, and the State of Hawaii (Ka'iliwai and Roley 2009). The consortium, created in January, 2009 and nicknamed PEPSC (PACOM Energy Partnership and Strategy Council), laid the foundation for USPACOM's energy partnership strategy. This strategic partnership between the State of Hawaii and USPACOM was the catalyst to marshal existing energy efficiency (EE) and renewable energy (RE) activities and investigate new potential opportunities.

PEPSC's strategic goal is to, "match or exceed the State of Hawaii goals" (Ka'iliwai 2009), which center on reaching "70% clean energy by 2030 in the electricity and transportation sectors" (HCEI 2009). To do this USPACOM has embarked on numerous Joint Experiments including data center energy reduction efforts, military family housing incentives, spray foam insulation, etc. Additionally, USPACOM sought and received Federal Energy Management Program (FEMP) American Reinvestment and Recovery Act (ARRA) technical assistance funding to conduct a variety of assessments (EE and RE) and training, and a task to investigate building a framework to optimally analyze EE and RE opportunities. That investigation and framework was the focus of the research documented in this report.

1.2 Purpose

This study was chartered to develop an integrated framework capable of optimally selecting a *best mix* of EE *and* RE opportunities. This included developing a suitable objective function which incorporated economic constraints and opportunity goals (i.e., 70% clean by 2030). This also included demonstrating the integrated framework via a small-scale demonstration.

1.3 Scope

This research consisted of four components:

- 1) Literature review Accomplished to better understand and document previous efforts associated with optimally selecting EE and RE opportunities.
- 2) Model investigation Completed to understand state-of-the-art modeling tools used to evaluate EE and/or RE opportunities.
- 3) Framework development Devised an analytic, Operations Research-focused modeling framework that can be used as a foundation for an integrated EE and RE assessment tool.
- 4) Small scale methodology demonstration Accomplished to provide confidence in the structural integrity of the analytic framework

The term "framework" is meant to capture the essential ingredients necessary to build an application that

considers EE and RE technology opportunities in an optimal fashion. The framework contains elements of approach and methodology, algorithm considerations, constraints, economic realities, environmental factors, and opportunity goals. The framework development accomplished in this study is analogous to the framework construction of a new house or building. Both require thorough thought, planning, and structural soundness *and* both require finishing work to be useful.

Section 2: Literature Review

This section provides a summary of some of the literature addressing the implementation of EE and RE opportunities¹. The section also provides a review of models that are currently being used to conduct EE and RE assessments.

2.1 General Articles on Combined Approaches on EE and RE

Although there seems to be a slight growing trend in the number of articles that discuss combined EE and RE concepts and methods over the past couple of years, there is clearly not a plethora of articles on this topic. And, the articles that exist are strictly qualitative in nature; none provide any quantitative means/methods to consider a combined EE and RE approach.

Austin Energy, the 9th largest community-owned electric utility in the U.S. is widely credited with developing the first initiatives to consider the synergistic effects of EE and RE opportunities. Their initiatives, which began in the early 1980s as a way to keep Austin Texas separate from the proposed South Texas Nuclear Project, pioneered "green building initiatives." These green initiatives led to a structured synergistic approach to sustainability which contains the following "key synergies":

- Financial savings targeted EE opportunities that provide savings for residential customers
- Improved reliability implementing a broad portfolio of renewable and non-RE sources which limit outages from a single plant
- Electric grid benefits consideration of time-of-day usage and its relationship to generation capabilities (i.e., targeted solar energy buy-back during peak demand hours)
- Reduced carbon emissions increased emphasis on non-carbon emitting generation facilities
- Strategic planning broad investments in EE and RE generates more community support and outreach for both (i.e., no single industry or product is favored over another)
- Magnified resource potential use energy savings from EE investments to leverage funds for additional renewable investment

Today, Austin Energy's sustainability momentum continues to be a model for strategically implementing EE and RE opportunities (Prindle 2007 and Austin Energy 2010).

¹ This literature review should not be considered comprehensive.

Regarding sustainability, Albinger points out that there are clear advantages to combining EE and RE approaches, which include some significant cost savings and side benefits of carbon dioxide reductions (Albinger, 2008). He relates these advantages to improvements in an organizations "triple bottom line" consisting of financial, environmental, and social performance. These are

<u>Sustainable Energy</u>: Effectively, the provision of energy such that it meets the needs of the future without compromising the ability of future generations to meet their own needs. Sustainable Energy has two key components; renewable energy and energy efficiency (Glossary, 2004).

achieved via lower energy costs, reduced emissions, and local economic development respectively. Of course the first two elements of this triple bottom line are evident in the USPACOM energy goals, the third element associated with local economic development is one that might be kept in mind in combined EE and RE approaches. This is because it would seem to favor RE development over EE. Albinger also discussed how EE measures can make RE efforts more affordable by "reducing the amount of energy renewables need to generate." This statement might be counterintuitive to some of the RE modeling

Some organizations have chosen energy efficiency as a path to sustainability. Others are using on-site renewable sources such as biomass, solar and wind to generate their own sustainable power supplies. However, those organizations that have adopted *both* approaches are accelerating their progress towards sustainability (Albinger, 2008). methods that will be discussed later as related to lower costs per unit of power as the size of the renewable power generation capability increases (i.e., economies of scale). This discussion points to the need for combined approaches as the former comments by Albinger would indicate "do EE first" whereas the latter thoughts would indicate "not so fast" as doing EE might make the RE less attractive.

Today, sustainable energy portfolios are receiving increased amounts of attention – at both the grassroots and legislative level. Much of this renewed attention began in 2004 when the state of Hawaii became the first to incorporate EE mandates with the existing RE laws². Their legislative change triggered similar actions by other states, and as of April 2009, 34 states had adopted Sustainable Energy Portfolio Standards (SEPS) that detail a combination of temporally-based goals, targets, and mandates for both EE and RE technology insertions (Brown 2007 Chandler 2009). SEPS are generally written to require that some percentage of electricity sold by a generator be produced through renewable sources and efficiency improvements be made to reduce demand. Interestingly, according to Chandler, states adopt SEPS for a variety of reasons – some to avoid industry loss, others for altruistic purposes such as improving air quality. Regardless of the reason, the trend toward SEPS is clear. Despite this trendiness however, quantitative assessments that simultaneously compute trades between EE and RE opportunities have not been accomplished (or possibly not published).

2.2 Summary of Existing EE and RE Models

As discussed in Section 2.1, quantitative models which combine EE and RE opportunities simply do not exist. There are several quantitative models however that focus on either EE *or* RE opportunities. Of these, this research investigated the following ones³:

² Hawaii Senate Bill 2474 - http://www.capitol.hawaii.gov/session2004/bills/sb2474_hd2_.htm

 $^{^{3}}$ This list is not comprehensive. A multitude of models (both government and contractor owned) exist – they range from sophisticated stochastic simulations to simple spreadsheet-based models. The models investigated as part of this research were chosen because of their current or historical use and the quantitative treatment nature.

- Facility Energy Decision System (FEDS)
- Renewable Energy Optimization (REO)
- Renewable Energy Alternatives Planning (REAP)
- Federal Renewable Energy Screening Assistant (FRESA)
- Financial Analysis Tool for Electric Energy Projects (FATE2-P)

The FEDS model, developed by the Pacific Northwest National Laboratory (PNNL) is an energy analysis software system that ingests building data such as square footage, lighting devices, heating and cooling equipment characteristics, etc. and outputs a rank-ordered listing of EE retrofits that individually and collectively minimize the life-cycle cost of building energy service. All of the outputted retrofit recommendations have net present values (NPVs) that are greater than or equal to zero, and a savings-to-investment ratio (SIR) that are greater than or equal to one. This engineering model (i.e., the model uses building construction elements to estimate energy consumption) is used exclusively to investigate and recommend EE retrofits, not RE options (FEDS 2008). This model is actively being used by PNNL engineers and scientists.

The REO model, developed by the National Renewable Energy Laboratory (NREL), ingests building square footage, number of floors, location, and customer-provided energy use and cost information, and outputs RE technology recommendations that minimize total life cycle costs while meeting specific customer-provided RE constraints or requirements. The Microsoft Excel spreadsheet-based model uses data sets maintained at NREL and purchased data sets that provide utility rate and incentive information, by city/state/region. The model is used exclusively to investigate and recommend RE options, not EE retrofits (Lee 2008 and Walker 2009). This model is actively being used by NREL engineers and scientists.

The REAP model, developed by the Installation Management Command – Pacific (IMCOM-PAC), is a Microsoft Excel spreadsheet-based model built "to help installations screen renewable energy production alternatives and rank their importance based on mission, economic, environmental, social impact and other criteria" (REAP 2009). The model ingests energy density and land use compatibility information as well as decision maker weighting preferences for environmental, economic, social, and mission and outputs a prioritized list of candidate RE solutions. The model is envisioned to be used as a screening tool to discard non-viable RE opportunities. It has not been used for real-world studies.

The FRESA model, developed by NREL, is an application built to "quickly evaluate renewable energy conservation opportunities and renewable energy systems options for possible inclusion in a facility's energy program" (FRESA 2000). The model, which was a precursor to NREL's REO model, provides an application for collecting and processing building/facility data to indicate cost effective opportunities for RE technologies. The program uses a two step process: Step 1 is a heuristic evaluation used to disqualify

specific RE or efficiency technologies; Step 2 is a more sophisticated life cycle cost evaluation of the remaining technologies. The output is provided in terms of life cycle cost, savings-to-investment ratios, and payback periods. The model is not in use today (FRESA 2000).

The FATE2-P model is a Microsoft Excel-based finance model used to calculate the cost of energy or the internal rate of return for alternative energy projects and/or competing conventional energy projects. The tool, which is currently used by PNNL, allows for the analysis of several different types of RE technologies. The model is used to assess project feasibility by changing a multitude of input variables (FATE2-P 2004).

Each of these models serves to address a specific slice of the EE/RE problems set. None however, are robust or comprehensive enough to simultaneously investigate EE and RE opportunities in an optimal or near-optimal fashion. The idea that there must be trade-offs between buying \$10 worth of EE opportunities and \$10 worth of RE opportunities led to our hypothesis, discussed in the next section.

Section 3: Methodology and Conventional Modeling

Our methodology centers on the hypothesis that conducting independent EE *and* RE assessments leads to a less-than-optimal (from a life cycle cost perspective) and likely confounding solution set. To investigate and test our hypothesis, we analyzed output from recently conducted EE assessments (using FEDS) and (independently conducted) RE assessments (using REO) of Hickam Air Force Base and Camp Smith. We also conducted and analyzed results from serially executed modeling runs. That is, we used output from FEDS as an input to REO, and vice versa. These serial forward and backward model runs provided insight into the independent solution sets and led to an increased awareness of the need to simultaneously analyze both EE and RE opportunities.

3.1 Conventional Modeling Approach

Historically, because integrated EE and RE assessments have not been conducted, organizations have relied on separate investigations – analyze EE opportunities first, then independently analyze RE opportunities, or vice versa. This independent approach, depicted in Figure 3.1, leaves the decision maker with a bin full of EE opportunities, and another full of RE options.

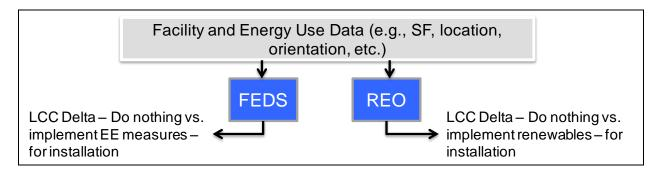


Figure 3.1 Conventional Modeling Approach

Optimally selecting from each bin however, has proven to be difficult, if not impossible. To confirm the suspicion (and previously stated hypothesis) that independently analyzing EE and RE opportunities (or vice versa) leads to a less-than-optimal set of decision opportunities, output from FEDS and REO assessments recently conducted for the Hickam Air Force Base (Chvala 2010b) and Camp Smith (Chvala 2010a) installations was analyzed⁴. The results of this mini-analysis are contained in Section 5.1.

3.2 FEDS then REO Approach

The next logical step is to use the EE output as an input to the RE assessment. This approach, depicted in Figure 3.2, follows the long-held convention that RE opportunity investments should be considered only

⁴ These assessments were recently accomplished as part of the American Recovery and Reinvestment Act (ARRA) FEMP Technical Assistance work performed for USPACOM.

after all EE retrofits have been put in place (Prindle 2007). This approach allows the RE assessment to be conducted on a reduced energy consumption (reduced by implementing the recommended EE retrofits) load.

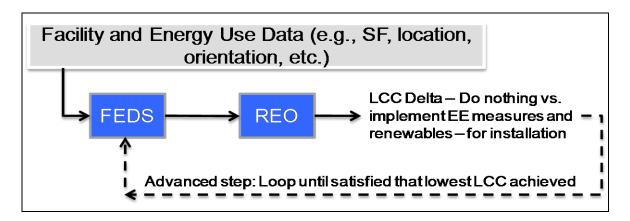


Figure 3.2 FEDS then REO Approach

This assessment scheme was used to evaluate Camp Smith only. NREL, using their REO tool, ingested the PNNL-generated FEDS output (the EE recommendations), and produced RE recommendations. The results of this analysis are presented in Section 5.2.

3.3 REO then FEDS Approach

To better understand how EE and RE recommendations are affected by the order that they are modeled, we used the NREL RE recommendations, as an input to the FEDS model. This modeling scheme is depicted in Figure 3.3.

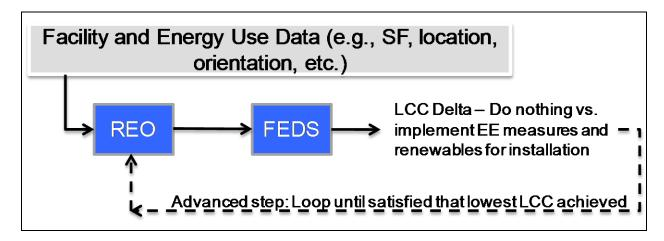


Figure 3.3 REO then FEDS Approach

This modeling scheme, which is not considered to be a conventional assessment order, forces the implementation of the recommended RE opportunities (as computed by REO) and then assesses the EE opportunities. Two scenarios were used to evaluate this modeling scheme – both for Camp Smith, only.

The first assumed that a 2.4 MW wind turbine and a 3.2 MW PV farm had been installed at Camp Smith. These renewable sources were assumed to produce 6,587,210 kWh/year, or 24.4% of the site's energy needs. By incorporating these renewables, the electric energy charge rate was estimated at \$0.136/kWh (compare to \$0.143/kWh used without RE technologies). The combined initial cost of these projects was assumed to be \$27.9M; annual operating costs were assumed at \$49,276.

The second scenario assumed that 3 solar hot water projects were installed on the Post. Collectors were assumed to be installed on the old hospital building 5, the NCO club, and the barracks (buildings 401-404). The initial cost of these projects was estimated at \$336,188; annual operating costs were assumed to be \$1,681. Results from each of these two scenarios are presented in Section 5.3.

3.4 Joint Optimization Approach

The final assessment modeling scheme is to consider EE and RE opportunities simultaneously. This approach focused on developing a mathematical programming framework (and algorithm set) to simultaneously assess EE and RE opportunities. If populated with appropriate data, the approach would provide decision makers a single prioritized list containing cost effective EE and RE opportunities. It is this approach that is depicted in Figure 3.4, and is the focus of the remainder of this report.

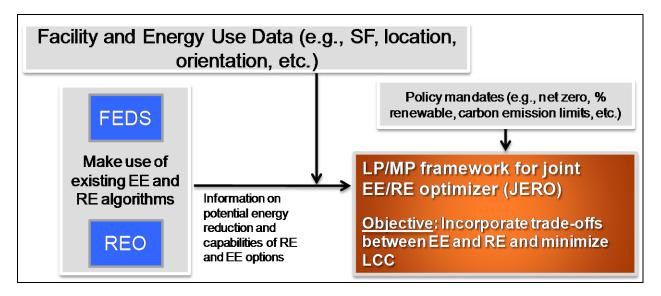


Figure 3.4 Joint Optimization Approach

The underlying approach depicted in Figure 3.4 is to first design a traditional linear programming optimization formulation for joint EE and RE optimization. A linear programming (LP) formulation implies we can construct equations in our model that are all linear. More likely than not, some of these functions will be non-linear. In this case a more generalized mathematical programming (MP) formulation can be constructed.

The basic aim then of our MP formulation is to construct an optimization model that is prescriptive in nature. That is, our formulation will strive to prescribe actions that will enable USPACOM to best meet its energy goals. The three basic components of our prescriptive model formulation include an objective function, decision variables, and constraints.⁵ Each of these elements will be covered in more detail below, but at a high level the objective function involves a function that we will wish to minimize (e.g., minimize life cycle costs) or maximize (e.g., maximize renewable energy resources); decision variables are variables that we can control and that directly influence the overall performance of the system being studying; and finally constraints are limitations on resources and other restrictions imposed on our system. Given these elements, it is our premise that we can identify a combined EE and RE system optimal solution for a given installation that satisfies all specified constraints. Below we discuss the basic elements of the developed and implemented MP formulation.

Decision Variables

To construct our mathematical programming formulation, we start by identifying appropriate decision variables for both energy efficiency (EE) measures and renewable energy (RE) resources and their use in meeting the installation's energy demand. These decision variables will later be used to define an objective function and constraints that must be satisfied to provide a feasible solution.

⁵ Winston and Venkataramanan, Operations Research: Volume One, Introduction to Mathematical Programming, 4th Edition, Brooks/Cole – Thomson Learning, Pacific Grove, CA, 2003.

<u>EE Decision Variables</u>. We will consider five basic EE decision variables for each building and/or aggregate building set on an installation. These EE decisions are whether or not to take the following individual actions on given building(s):

- 1) upgrade/replace existing service hot water systems
- 2) lighting retrofits (e.g., advanced T8 lighting)
- 3) envelope modifications (e.g., windows or insulation)
- 4) heating system upgrades/modifications
- 5) cooling system upgrades/modifications (e.g., central water-cooled chilled water plant)

Using these five basic EE measures, we also consider all combinations of these measures (31 in all). These 31 different combinations are shown later in Section 4, Figure 4.9.

For EE decisions, we will also consider the potential to aggregate buildings on an installation and use ε as in index for the EE aggregated buildings. The upper limit for the total EE aggregated buildings will be represented by B_E . Similarly, we use *i* as an index for the EE measure being considered and M_E will be the upper limit for the total number of EE decisions ($M_E = 5$ in this case). The decision then will be whether or not to implement a particular EE measure for each aggregated building on the installation. For $\varepsilon = 1, ..., B_E$ and $i = 1, ..., M_E$, this binary decision variable can be written as

$$E_{\varepsilon,i} = \begin{cases} 1 & \text{if EE measure } i \text{ is to be implemente } d \text{ on building } \varepsilon \\ 0 & \text{otherwise} \end{cases}$$
(3.1)

<u>RE Decision Variables</u>. We will consider 11 basic RE decision variables for each building and/or aggregate building set on an installation. These RE decisions are whether or not to acquire and install the following RE opportunities of a certain size (e.g., kilowatts) on a given building or aggregated set of building:

- 1) photovoltaics
- 2) wind power
- 3) solar water heating
- 4) solar vent air preheat
- 5) concentrating solar heat
- 6) concentrating solar power

- 7) biomass heat
- 8) biomass power
- 9) daylighting
- 10) ground source heat pump
- 11) landfill gas

As with EE decisions, we will again also consider the potential to aggregate buildings on an installation and use ρ as in index for the RE aggregated buildings. The upper limit for the total RE aggregated buildings will be represented by B_R . Similarly, we use *j* as an index for the RE measure being considered and M_R will be the upper limit for the total number of RE decisions ($M_R = 11$ in this case). The decision then will be to implement (or not) a particular RE opportunity of a certain size for each aggregated building set on the installation. For $\rho = 1, ..., B_R$ and $j = 1, ..., M_R$, this decision variable can be written as

 $R_{\rho,i} = \text{size of RE system } j \text{ on building } \rho$ (3.2)

Before leaving RE decision variables, we need to further discuss building aggregation considerations. Figure 3.5 shows an example small scale installation with a total of seven individual buildings. For evaluation of potential EE measures, these buildings were aggregated into four building sets as depicted. Hence, for this experimental building set, the EE aggregation index ε is 1 to 4. Now, for potential RE resources that might be employed, different building aggregations are possible, ranging from a complete aggregation at the installation level (e.g., a biomass power plant for the entire installation) so that only one aggregated building results, or aggregation down to the individual building level (e.g., individual photovolatics are installed separately on each of the seven buildings) so that seven aggregated buildings result. Moreover, it is possible that for some renewable energy resources aggregation is not applicable as the resource would not even be considered for use on certain buildings (e.g., assume because of space limitations solar water heating is not feasible for buildings 1 and 4). All of these different notional building aggregations are depicted in tabular form in Table 3.1. Therefore, as in these examples and based on other considerations such as collocation of buildings, distances to potential power plants, and related confounding issues, it is evident that different aggregation levels are possible for each RE opportunity. For now, in our JERO prototype we have devised the potential to consider only RE systems installed on individual aggregated buildings or a single plant for each RE alternative serving the entire installation. This RE building aggregation challenge needs further development and will be included in our recommendations for future research.

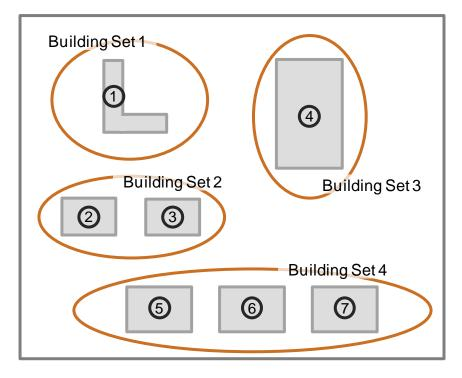


Figure 3.5 Example Building Set to Demonstrate Aggregation Concept

For now, in order to simplify our formulation, we will assume the same level of building aggregation for RE resources as for EE measures. Hence, the respective indices for EE and RE building aggregation will be equal to each other (i.e., $\varepsilon = \rho$). Likewise, under this assumption it follows that the upper limits for total EE and RE aggregated buildings are also equal to each other (i.e., $B_R = B_E$).

Table 2.1 Different National	Duilding Aggregation	a for the Even	la Duilding Cat
Table 3.1 Different Notional	Dunning Aggregation	із тог ше бхашр	ie Dunuing Set

Installation Building Number	EE Aggregation Number	RE Aggregation Number for Biomass Power Plant	RE Aggregation Number for Photovoltaics	RE Aggregation Number for Solar Water Heating	
1	1		1	N/A	
2		2	2	1	
3	2		3		
4	3	1	4	N/A	
5			5		
6	4		6	1	
7			7		

Objective Function

Our initial objective function will be to minimize the overall life cycle cost (*LCC*) of the EE/RE combined system for a specific USPACOM installation. In simple terms, this objective function is the sum of EE/RE total acquisition costs (*A*) and annual operations and maintenance costs (*O*) less any net annual revenue for the installation for selling back potential excess power to the local utility (*V*) for each year (*Y*) of the life cycle under consideration. Later in this report, we discuss life cycle duration several times – consider *Y* as this life cycle duration. In equation form,

$$LCC = A + Y(O - V) \tag{3.3}$$

This objective function now needs additional development through appropriate characterization of each of the cost components, A, O, and V. Note that we did not implement selling back excess power in our JERO demonstration.

<u>Acquisition Costs</u>. Acquisition costs are the costs to acquire, install, and/or upgrade EE retrofits and the costs to acquire and install, RE technologies. EE costs were derived from FEDS results (Chvala 2010a) and RE costs were derived from REO results using cost functions contained in that report for Camp Smith (Walker 2010). These specifics will be visited in more detail in Section 4.

Annual Operations and Maintenance Costs. The annual operations and maintenance costs for energy can be determined by computing the estimated hourly operations and maintenance costs for each aggregate building throughout the year and summing these over all hours of the year. For a single aggregated building, these costs can be allocated to the different energy sources that will be used to satisfy the building demand. It should be noted that the operations and maintenance costs are applied as a rate multiplier only to the energy sources (renewables or local utility). The operations and maintenance costs are considered to be negligible. Furthermore, the maintenance part of the operations and maintenance costs are assumed to be negligible as well. Alternatively, a simple multiplier could be applied to each energy source to make certain that the maintenance element of the operations and maintenance costs is included. To determine the demand that must be supplied, we consider the reduction in the baseline energy demand for each aggregated building that could be achieved by energy efficiency retrofits implemented on that building (or aggregated building set).

<u>Revenue</u>. We consider the potential for revenue that might be generated for an installation by selling back excess power to the local utility when supply (from organically produced energy) exceeds demand. However, we did not implement this potential option in our Camp Smith demonstration.

Constraints.

The last element of our mathematical programming formulation is the delineation of appropriate constraints. Some of these constraints have been alluded to earlier, such as constraints to ensure the hourly energy demand for each aggregated building is met by a combination of renewable and/or local utility sources.

Energy Provided to Buildings. These are constraints designed to ensure that the individual demand of each aggregated building is satisfied at each hour of the day considered. In JERO, these constraints are met via the appropriate allocation of demand satisfied via energy provided by the local utility, individual building RE systems, and installation wide plant allocations proportionate to the need of each building. There is then a potential to generate excess power when total installation RE system production is greater than total installation demand. However, for now this excess power is not accounted for in life cycle costs.

<u>Maximum Theoretical Power</u>. In JERO, we express the total theoretical power available for use by an individual building and/or the installation by each type of energy source at each hour of the day. This variable can also be used as a constraint to ensure that the amount of power provided by the different sources (and discriminated by the RE aggregated buildings, ρ) do not exceed this limit. Likewise, size limits on installation wide plants are also included in JERO as capacity constraints.

<u>Renewable Energy Goals</u>. In this constraint, we define the total percent of renewable energy provided to an installation. Since the percent of renewable energy use can vary significantly throughout the day and/or year, this goal is best defined on an annual basis. This constraint will then ensure that optimal solutions meet or exceed the specified RE goal.

<u>Nonnegativity Constraints</u>. The last constraints needed to complete our mathematical programming formulation are nonnegativity constraints. In particular, we require that none of the decision variable be allowed to take on negative values.

Figures 3.6 and 3.6 provide a graphical portrayal of key elements involved in the joint optimization of EE and RE measures and a summary of the MP methodology respectively.

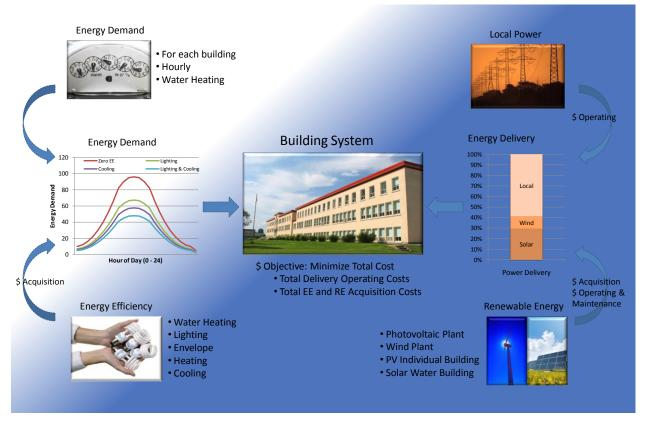


Figure 3.6 Elements Involved in Joint EE and RE Optimization

The elements shown in Figure 3.6 will be covered in more detail in Section 4. For now, we note that energy demand for each building and in turn the entire installation varies as a function of time. Various EE measures can help to reduce this demand. Such measures impose acquisition costs that are accounted for in the objective function that we are trying to minimize. The result energy demand can be satisfied via local utility or the implementation of RE resources. Such RE resources also impose acquisition costs that are accounted for in the objective function that we are trying to minimize. However, such RE resources may also lower life cycle costs via lower annual O&M costs that are also included in the objective function.

		Decision Variables	Constraints	Objective
 For each building Hourly Water Heating 	Energy Demand		Energy Demand must be met for each building, for each hour	
 Water Heating Lighting Envelope Heating Cooling 	Energy Efficiency	Decide which Energy Efficiency Measures to employ within each building individually		Acquisition Cost
	Renewable Energy			
 Photovoltaic Plant Wind Plant PV Individual Building Solar Water Building 		Decide which type, and at what capacity, to build Renewable Energy sources	Source specific capacity limitations • Physical Area • Demand based (Solar Water Heating)	Acquisition Cost Operating and Maintenance Cost
	Local Power		Any demand not met by Renewable Energy must come from local energy provider	Operating Cost

Figure 3.7 Joint EE and RE Optimization – MP Summary

Figure 3.6 summarizes the basic MP components of decision variables, constraints, and the objective function. The different joint EE and RE elements outlined in Figure 3.5 are shown as broken out into these MP components in Figure 3.7.

Section 4: EE and RE Modeling Input Considerations

In this section we discuss general energy efficiency and renewable energy data input considerations that are necessary for our joint modeling approach. These considerations are applicable in general for our approach to be employed to any installation, but as we progress through them we will apply special emphasis and specific reference to Camp Smith as we will use these input considerations and corresponding data components in our demonstration in Section 5. In this current section we consider 1) general big picture considerations, 2) building aggregation considerations, 3) EE specific considerations, 4) RE specific considerations, and 5) final parameters that should be considered in the joint optimization approach.

4.1 General Big Picture Modeling Considerations

Because of the potential quantity of variables and the unique geographic and environmental aspects of each installation, a *first cut* screening of potential EE and RE opportunities is recommended. Such a first cut, which should consider installation peculiarities (e.g., natural size limitations based on geographic area, political/legal limitations, resource availability and limitations, etc.), will help to minimize computation time and provide for a less cluttered analysis space. For instance, at Camp Smith, because of the limited open land availability, there are natural upper bounds on the potential wind energy and/or photovoltaic plant size. The REAP model, developed by IMCOM and discussed in Section 2.2, could be used to rapidly discard candidate opportunities that simply do not make sense for a given installation. As a different screening approach, in our demonstration on Camp Smith, we have applied some general considerations for RE technologies based on the NREL completed REO assessments and recommendations and we did not use the REAP tool as a screening mechanism. These considerations are discussed in more detail in Section 4.4 RE Modeling Input Considerations.

4.2 Building Aggregation Considerations

As discussed in the methodology section, our joint EE and RE optimization approach assumes a common set of buildings to be considered for energy efficiency and renewable energy systems. For our Camp Smith demonstration that will be presented later, we start our analysis by first distilling down the set of potential buildings to be analyzed to a set of aggregated buildings that are common to both EE and RE results as provided from FEDS and REO analyses respectively. Table 4.1 summarizes the Camp Smith aggregated buildings from FEDS. In this table, FEDS has started with a total of 59 individual buildings on Camp Smith and aggregated these into a set of 27 buildings. Table 4.2 summarizes the Camp Smith aggregated buildings used by REO. In this table, REO has considered only 21 aggregated buildings which are a subset of the FEDS buildings. Hence, to have a common set of aggregated buildings in the remainder of our demonstration and results. A summary key with building numbers and names is provided in Table 4.3. Also, a graphical summary of the baseline energy use for these 21 aggregated buildings is provided in Figures 4.1 and 4.2. These data will be used further in Section 5 as part of the Camp Smith demonstration.

Table 4.1 Camp Smith Aggregated Buildings from FEDS Results (Chvala 2010a)

FEDS Facility Category Code	Code Facility Category Description		Facility Quantity	Category Area (sq. ft.)
1	Overhead Protection	N/A	11	10,136
10_a	Building 20, Admin	20	1	75,585
10_OldHosp_1	Old Hospital, Building 1	1	1	67,986
10_OldHosp_2c	Old Hospital, Building 2C, Admin + basement fitness center	2C	1	37,336
10_OldHosp_2D	Old Hospital, Building 2D	2D	1	37,336
10_OldHosp_3A	Old Hospital, Building 3A, Floors 1&2 admin, Floor 3 renovation	3A	1	31,582
10_OldHosp_3B	Old Hospital, Building 3B, Admin + 1st floor clinic	3B	1	30,165
10_OldHosp_4	Old Hospital, Building 4 Admin plus food service	4	1	72,129
10_OldHosp_PXAud	IdHosp_PXAud Old Hospital, Building 4/PX and Auditorium 4			12,000
10_OldHosp_5	Old Hospital, Building 5	5, 5A	2	24,125
10_OldHosp_80	Old Hospital, Building 80, Admin/Control Room/Computers	80	1	37,300
10_OldHosp_81	Old Hospital, Building 81 phones	81	1	3,299
10_OldHosp_Connectors Old Hospital, Buildings 1A, 1B, 2AA, 3AA		1A, 1B, 3AA, 2AA	4	28,291
10_PACOM	Bldg 700 PACOM Center, 701, 705	700	2	004.050
10_PACOM_food Bldg 700 PACOM Food Service		700 café	3	284,658
10b	Building 20E, Admin/Training	20E	1	2,520
31_barracks	barracks complex (401-404)	402	4	43,596
40_Maint	Maintenance B600	600	1	20,900
50_GEN	Generator Buildings/Shelters	N/A	6	5,338
50_UPS	UPS Building 602	602	2	2,184
80_Fire	Fire Station B612	612	1	7,126
80_Misc			10	12,887
80_NCO			1	7,020
80_Police	B601 Police Station	601	1	3,888
80_RB	_RB Courts 450, 451		2	3,322
80_Pool	Outdoor Pool	125	N/A	N/A
80_RecCntr	Bldg 501 Rec center	501	1	5,518
TOTAL	•	-	59	866,227

Name	Annual Electric Consumption (kWh)	Annual Electric Cost (\$)	Annual Propane Consumption (therms)	Propane annual cost (\$/year)
Total for Facility	21,563,187	3,767,687	36,511	81,238
Building 20, Admin	2,640,426	\$461,356	0	0
Old Hospital, Building 1	1,139,598	\$199,119	0	0
Old Hospital, Building 2C, Admin + basement fitness center	541,644	\$94,640	0	0
Old Hospital, Building 2D	502,328	\$87,771	0	0
Old Hospital, Building 3A, Floors 1&2 admin, Floor 3 renovation	487,044	\$85,100	0	0
Old Hospital, Building 3B, Admin + 1st floor clinic	394,600	\$68,948	0	0
Old Hospital, Building 4 Admin plus food service	1,256,773	\$219,593	0	0
Old Hospital, Building 5	413,130	\$72,185	7,114	15,830
Old Hospital, Building 80, Admin/Control Room/Computers	2,468,113	\$431,248	0	0
Old Hospital, Building 81 phones	243,779	\$42,595	0	0
Old Hospital, Buildings 1A, 1B, 2AA, 3AA	401,402	\$70,136	0	0
Bldg 700 PACOM Center, 701, 705	7,112,806	\$1,242,804	14,189	31,571
Barracks complex (401-404)	332,824	\$58,154	11,462	25,503
Maintenance B600	144,713	\$25,285	0	0
UPS Building 602	2,800,413	\$489,310	0	0
Fire Station B612	109,966	\$19,214	0	0
Everything else	140,028	\$24,467	0	0
NCO Club, B500	172,115	\$30,073	3,746	8,334
B601 Police Station	91,838	\$16,047	0	0
Courts	16,557	\$2,893	0	0
Bldg 501 Rec center	153,090	\$26,749	0	0

Table 4.2 Camp Smith Aggregated Buildings from REO Results (Walker 2010)

Table 4.3 Summary Key for Camp Smith Aggregated Buildings Considered in Joint Optimization Approach

Aggregated Building Number	Aggregated Building Name			
1	Building 20, Admin			
2	Old Hospital, Building 1			
3	Old Hospital, Building 2C, Admin + basement fitness center			
4	Old Hospital, Building 2D			
5	Old Hospital, Building 3A, Floors 1&2 admin, Floor 3 renovation			
6	Old Hospital, Building 3B, Admin + 1st floor clinic			
7	Old Hospital, Building 4 Admin plus food service			
8 Old Hospital, Building 5				
9	Old Hospital, Building 80, Admin/Control Room/Computers			
10	Old Hospital, Building 81 phones			
11	Old Hospital, Buildings 1A, 1B, 2AA, 3AA			
12	Bldg 700 PACOM Center, 701, 705			
13	barracks complex (401-404)			
14	Maintenance B600			
15	UPS Building 602			
16	Fire Station B612			
17	Everything else			
18	NCO Club, B500			
19	B601 Police Station			
20	Courts			
21	Bldg 501 Rec center			

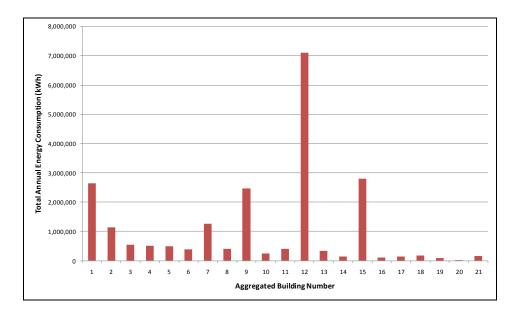


Figure 4.1 Baseline Total Annual Electric Consumption (kWh) for Camp Smith by Aggregated Building Number

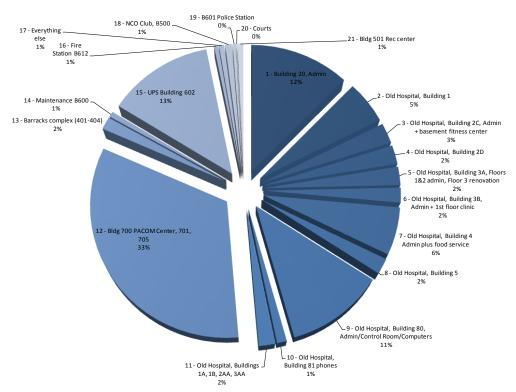


Figure 4.2 Baseline Total Annual Electric Consumption for Camp Smith by Aggregated Building Number as a Percent of Total Installation Demand

4.3 EE Modeling Input Considerations

In this subsection we review essential energy efficiency modeling input considerations that are necessary for our joint optimization approach. These considerations include a summary of the EE decision variables in the optimization model, the energy demand for the different aggregate buildings, the corresponding energy savings in these demands as a function of the different EE measures that might be employed on each building, and finally energy efficiency cost inputs for these different EE measures.

EE Decision Variables

Table 4.4 provides an overview of the EE decision variables considered for Camp Smith. The decisions are which combination, if any, of EE measures should be installed on each building. We note the numbering scheme shown is a residual of the original set of all 31 possible different combinations. In this case, the remaining numbers are those options considered viable for Camp Smith. Most notably, we removed consideration of heating system upgrades. The coding scheme used in the top row of Table 4.4 is shorthand notation for each of the candidate EE opportunities: Water Heating (W), Lighting (L), Envelope (E), Heating (H), and Cooling (C). Combinations of these opportunities are designated by multiple letters—for example "WL" indicates that a combination of water heating *and* lighting energy efficiency measures is under consideration. EE combination number 1 is reserved for the representation of the baseline demand. Finally, the "Select One" column indicates a constraint for each building which requires the selection of a one (1) or a zero (0) since the EE combination that can be selected is a binary decision variable. These binary decision variables are color coded by the green font cells. Additional details on the EE selection options are provided later in this section.

		EE Selec	tions														
		2	3	4	6	7	8	10	11	13	15	17	19	21	24	28	
Building Name	#	W	L	E	С	WL	WE	WC	LE	LC	EC	WLE	WLC	WEC	LEC	WLEC	Select One
Building 20, Admin	1	0	0	0	0	0	0	0	0	0	0	0	0	0	0	0	0.0
Old Hospital, Buildin	2	0	0	0	0	0	0	0	0	0	0	0	0	0	0	0	0.0
Old Hospital, Buildin	3	0	0	0	0	0	0	0	0	0	0	0	0	0	0	0	0.0
Old Hospital, Buildin	4	0	0	0	0	0	0	0	0	0	0	0	0	0	0	0	0.0
Old Hospital, Buildin	5	0	0	0	0	0	0	0	0	0	0	0	0	0	0	0	0.0
Old Hospital, Buildin	6	0	0	0	0	0	0	0	0	0	0	0	0	0	0	0	0.0
Old Hospital, Buildin	7	0	0	0	0	0	0	0	0	0	0	0	0	0	0	0	0.0
Old Hospital, Buildin	8	0	0	0	0	0	0	0	0	0	0	0	0	0	0	0	0.0
Old Hospital, Buildin	9	0	0	0	0	0	0	0	0	0	0	0	0	0	0	0	0.0
Old Hospital, Buildin	10	0	0	0	0	0	0	0	0	0	0	0	0	0	0	0	0.0
Old Hospital, Buildin	11	0	0	0	0	0	0	0	0	0	0	0	0	0	0	0	0.0
Bldg 700 PACOM Cen	12	0	0	0	0	0	0	0	0	0	0	0	0	0	0	0	0.0
barracks complex (40	13	0	0	0	0	0	0	0	0	0	0	0	0	0	0	0	0.0
Maintenance B600	14	0	0	0	0	0	0	0	0	0	0	0	0	0	0	0	0.0
UPS Building 602	15	0	0	0	0	0	0	0	0	0	0	0	0	0	0	0	0.0
Fire Station B612	16	0	0	0	0	0	0	0	0	0	0	0	0	0	0	0	0.0
Everything else	17	0	0	0	0	0	0	0	0	0	0	0	0	0	0	0	0.0
NCO Club, B500	18	0	0	0	0	0	0	0	0	0	0	0	0	0	0	0	0.0
B601 Police Station	19	0	0	0	0	0	0	0	0	0	0	0	0	0	0	0	0.0
Courts	20	0	0	0	0	0	0	0	0	0	0	0	0	0	0	0	0.0
Bldg 501 Rec center	21	0	0	0	0	0	0	0	0	0	0	0	0	0	0	0	0.0

Table 4.4 Energy Efficiency Decision Variables for Camp Smith

The purpose of the binary decision variables indicated in Table 4.4 is to drive a reduction in the energy demand for each building from its baseline demand. Figure 4.3 provides a graphical summary of this baseline annual demand for an example building (Aggregated Building 1) at Camp Smith. For example, if EE combination 11 (i.e., LE—lighting and envelope) is selected for Aggregated Building 4, the baseline energy demand is reduced by 11.61%. Extending this example, for Aggregated Building 4 at hour 10, the baseline demand is 86.7 kWh and LE reduces this demand by 10.1 kWh. Note: Appendix B summarizes the assumed percent reduction in baseline demand for each EE combination for each building.

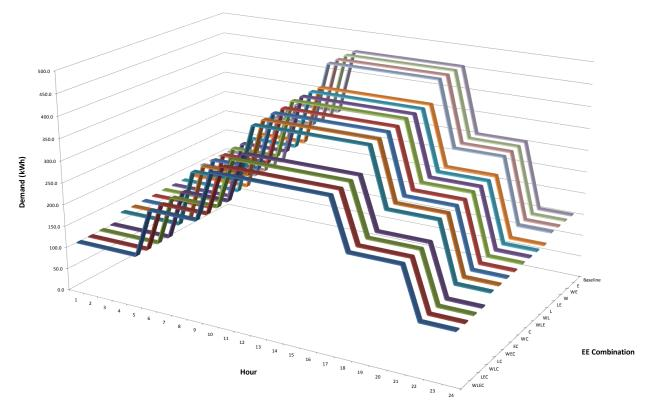


Figure 4.3 Hourly Baseline Demand and Reduced Energy Demand for Each EE Combination (Aggregated Building 1)

Energy Demand

Energy demand is measured as kilowatt hours (kWh) within the model, and is required for each aggregated building. While annual demand values are available (kWh/yr), the higher resolution requirement of daily and hourly energy demand is not. In order to accommodate the model, hourly energy demand is calculated from an average derived from the annual energy values for a building. The original values used are taken from FEDS and were shown earlier in Table 4.2 and summarized graphically in Figures 4.1 and 4.2. These numbers are a representation of the energy demand for a typical year for each building.

Ideally, in order to get the most accurate solution possible, hourly demand values would be a available for each building, but since those are currently not available, the hourly values must be derived from the annual numbers. To translate annual energy demand into hourly values, an hourly average is calculated for each building by simply taking the entire annual demand and dividing by 8,760 hours in a year. Understanding that a flat hourly average does not accurately represent a normal energy use patterns for most facilities, an energy demand profile concept is introduced to reallocate energy on an hourly basis throughout the day. Figure 4.4 below illustrates the energy demand profile used within the model. At any given hour in a day, the average hourly demand is multiplied by the corresponding percentage, yielding a time varied energy demand. This profile is applied to all buildings universally, but can potentially be applied to buildings individually if demand patterns are determined to vary significantly. The key feature of this approach is to more accurately represent and model real energy use and variations throughout the day vice a single constant number.

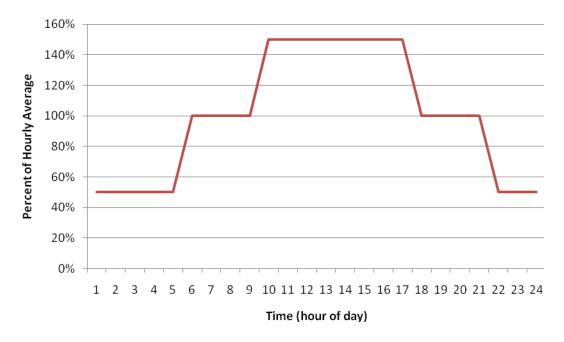


Figure 4.4 Energy Demand Profile

As an example, Table 4.5 below illustrates how annual demand is used to create an hourly energy demand for Building 20, Admin. For instance, at hour 1, the average hourly demand of 301.4 kWh/hr is multiplied by 50%, yielding a modified hourly energy demand of 150.7 kWh/hr.

Building 20,	Total Annual Demand	Average Hourly Demand
Admin	(kWh/yr)	(kWh/hr)
	2,640,426	301.4
Hour	Percent of Average	Hourly Energy Demand
Hour	Applied	(kWh/hr)
1	50%	150.7
2	50%	150.7
3	50%	150.7
4	50%	150.7
5	50%	150.7
6	100%	301.4
7	100%	301.4
8	100%	301.4
9	100%	301.4
10	150%	452.1
11	150%	452.1
12	150%	452.1
13	150%	452.1
14	150%	452.1
15	150%	452.1
16	150%	452.1
17	150%	452.1
18	100%	301.4
19	100%	301.4
20	100%	301.4
21	100%	301.4
22	50%	150.7
23	50%	150.7
24	50%	150.7

Table 4.5 Example Calculation for Hourly Energy Demand (Building 20)

Appendix C contains individual tables for each building listing the baseline energy demand (the column labeled baseline) and corresponding potential reductions in this demand for each EE combination considered for each hour that will be addressed later.

As a subset of the total energy demand for each building, the model also incorporates water heating energy demand for each building. The purpose for capturing these values separately is to enable the model to make solar water heating recommendations in the solution, but not allow the solution to exceed building specific water heating demand levels. Annual water heating demand values are collected for each building, converted into kWh, and decreased by a factor of 64% in order to reduce demand to a level that can reasonably be met by solar water heating elections. FEDS supplied the annual values used for the Camp Smith demonstration. Average hourly water heating demand values are then calculated from

the reduced annual water heating demand numbers and are summarized in Table 4.6 below.

Table 4.6	Annual	Water	Heating	Energy	Demand
1 abic 4.0	Annuar	viatur	incaning	Lincigy	Demanu

#	Bldg Name	FEDS TMY	Apply 64%
π		(kWh/yr)	Factor
1	Building 20, Admin	7,034	4,502
2	Old Hospital, Building 1	6,741	4,314
3	Old Hospital, Building 2C, Admin + basement fitness center	9,086	5,815
4	Old Hospital, Building 2D	4,397	2,814
5	Old Hospital, Building 3A, Floors 1&2 admin, Floor 3 renovation	3,517	2,251
6	Old Hospital, Building 3B, Admin + 1st floor clinic	14,362	9,192
7	Old Hospital, Building 4 Admin plus food service	22,862	14,632
8	Old Hospital, Building 5	17,586	11,255
9	Old Hospital, Building 80, Admin/Control Room/Computers	8,793	5,628
10	Old Hospital, Building 81 phones	879	563
11	Old Hospital, Buildings 1A, 1B, 2AA, 3AA	3,810	2,439
12	Bldg 700 PACOM Center, 701, 705	260,273	166,575
13	barracks complex (401-404)	238,583	152,693
14	Maintenance B600	2,638	1,688
15	UPS Building 602	-	-
16	Fire Station B612	1,466	938
17	Everything else	-	-
18	NCO Club, B500	41,034	26,262
19	B601 Police Station	-	-
20	Courts	-	-
21	Bldg 501 Rec center	3,810	2,439

Similar to the calculations used to derive total hourly energy demand, the water heating demand calculations employ a demand profile specific to water heating, see Figure 4.5.

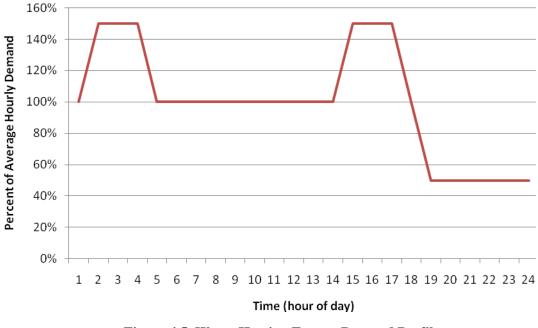


Figure 4.5 Water Heating Energy Demand Profile

As an example, Table 4.7 below illustrates how annual demand is used to create an hourly water heating energy demand for Building 20, Admin. For hour 2, the average hourly demand of 0.51 kWh/hr is multiplied by 150%, yielding a modified hourly energy demand of 0.77 kWh/hr. Appendix D shows the hourly water heating energy demand for each building in the Camp Smith demonstration.

Building 20,	Total Annual Water Heating	Average Hourly Water Heating Demand
Admin	Demand (kWh/yr)	(kWh/hr)
	4,502	0.51
Hour	Percent of Average Applied	Hourly Energy Demand (kWh/hr)
1	100%	0.51
2	150%	0.77
3	150%	0.77
4	150%	0.77
5	100%	0.51
6	100%	0.51
7	100%	0.51
8	100%	0.51
9	100%	0.51
10	100%	0.51
11	100%	0.51
12	100%	0.51
13	100%	0.51
14	100%	0.51
15	150%	0.77
16	150%	0.77
17	150%	0.77
18	100%	0.51
19	50%	0.26
20	50%	0.26
21	50%	0.26
22	50%	0.26
23	50%	0.26
24	50%	0.26

 Table 4.7 Example Calculations for Water Heating Hourly Demand (Building 20)

EE Energy Savings

Energy savings occur in the model as a result of electively choosing energy efficiency combinations for each building, thereby reducing the baseline energy demand. Energy efficiency measures are reported as providing energy savings by the recommendations from FEDS, and the results are given in MM BTU's for each EE measure. In an effort to simplify the large number of potential EE combinations, similar types of EE measures are grouped and energy savings are reported at this aggregate level. While any number of EE combinations could be considered, the initial model design includes 5 base categories for aggregation: Water Heating (W), Lighting (L), Envelope (E), Heating (H), and Cooling (C). Table 4.8 presents the output from FEDS with savings reported for each of the 5 groups for each of the 21 buildings. A blank indicates a reported zero energy savings for that building and EE measure.

Building List	Water	Lighting	Envel- ope	Heating	Cooling
Building 20, Admin	22	956			1110
Old Hospital, Building 1	10	243	52		
Old Hospital, Building 2C, Admin + basement fitness center	23	269			
Old Hospital, Building 2D	6	199			
Old Hospital, Building 3A, Floors 1&2 admin, Floor 3 renov.	5	182			126
Old Hospital, Building 3B, Admin + 1st floor clinic	39	177			20
Old Hospital, Building 4 Admin plus food service	60	205	255		106
Old Hospital, Building 5	56	99			135
Old Hospital, Building 80, Admin/Control Room/Computers	28	169			741
Old Hospital, Building 81 phones	1	31	4		24
Old Hospital, Buildings 1A, 1B, 2AA, 3AA	5	154			
Bldg 700 PACOM Center, 701, 705	62	2938	76		
barracks complex (401-404)	718	5			
Maintenance B600		48			
UPS Building 602		0			
Fire Station B612	0	1			
Everything else		3	75		
NCO Club, B500	9	26			114
B601 Police Station		0			
Courts					
Bldg 501 Rec center	11	8	20		

Table 4.8 EE Building Energy Savings (MM BTUs)

To account for potential interactions between EE measures (e.g., Lighting and Heating), all unique combinations of those 5 basic EE categories are also included as EE combinations. In total, there are 31 total possible energy efficiency combinations for each building plus an additional option to do nothing. Table 4.9 provides a list of these 31 EE combinations.

Energy Efficiency Combination Detail	EE Combination Code
Water Heating	W
Lighting	L
Envelope	E
Heating	Н
Cooling	С
Water Heating, Lighting	WL
Water Heating, Envelope	WE
Water Heating, Heating	WH
Water Heating, Cooling	WC
Lighting, Envelope	LE
Lighting, Heating	LH
Lighting, Cooling	LC
Envelope, Heating	EH
Envelope, Cooling	EC
Heating, Cooling	HC
Water Heating, Lighting, Envelope	WLE
Water Heating, Lighting, Heating	WLH
Water Heating, Lighting, Cooling	WLC
Water Heating, Envelope, Heating	WEH
Water Heating, Envelope, Cooling	WEC
Water Heating, Heating, Cooling	WHC
Lighting, Envelope, Heating	LEH
Lighting, Envelope, Cooling	LEC
Lighting, Heating, Cooling	LHC
Envelope, Heating, Cooling	EHC
Water Heating, Lighting, Envelope, Heating	WLEH
Water Heating, Lighting, Envelope, Cooling	WLEC
Water Heating, Lighting, Heating, Cooling	WLHC
Water Heating, Envelope, Heating, Cooling	WEHC
Lighting, Envelope, Heating, Cooling	LEHC
Water Heating, Lighting, Envelope, Heating, Cooling	WLEHC

Table 4.9 Potential Energy Efficiency Combinations

While energy savings for some EE combinations are simply a summation of the individual EE measure's energy savings, some EE combinations are assumed to have an interaction, where the sums are inflated or reduced by a prescribed factor. Appendix E provides a table that lists the factors used for EE combinations, and the resulting EE energy savings. An energy savings percentage is calculated for each EE combination for each building, providing the mechanism within the model that decrements energy

demand for a given EE combination selection. As mentioned earlier, Appendix C provides the hourly breakdown of energy savings for each building for each of the considered EE combinations. Note: This table includes all EE combinations, but no heating aspects were considered for the Camp Smith demonstration case. Accordingly, a reduced set of EE combination selections was developed for the joint optimization model demonstration for Camp Smith. This reduced set corresponds to the EE decision variables that were provided earlier in Table 4.4. In short, there are a total of 15 potential EE options plus the option to do nothing.

Energy Efficiency Cost Inputs

The final remaining piece to account for with regards to the EE combinations and energy savings is the costing of each EE combination. From FEDS, there is a cost associated with each EE measure recommended. Grouping the costs for the same 5 base categories as the energy savings and simply summing these costs for each measure within the EE combinations results in a cost per EE combination table, which can be found in Appendix F.

4.4 RE Modeling Input Considerations

In this subsection we review essential renewable energy modeling input considerations that are necessary for our joint optimization approach. These considerations include a summary of the RE decision variables considered for Camp Smith, availability by each RE energy source, RE capacity constraints, and RE cost input considerations.

RE Decision Variables

As discussed in Section 3, there are many potential RE energy sources that might be employed at an installation. However, as we build toward our demonstration of the joint optimization approach for Camp Smith, we will focus on three basic types of RE opportunities as tempered by the more detailed RE focused results produced by REO. The REO measures are photovoltaics (PV), wind energy, and solar water heating. The RE measures then are incorporated as a set of RE decision variables with the decisions being 1) how large of a central wind plant to build?; 2) how large of a central PV plant to build?; 3) how much individual solar water heating to install on each building? ind 4) how much individual PV to install on each building? In contrast to the EE decision variables that were binary, these decision variables are continuous in nature. Table 4.10 provides the specific setup for these RE decision variables as considered for Camp Smith (the green font cells). As a point of reference for model calibration we included the REO recommendations on PV in this Table.

Table 4.10 Renewable Energy Decision Variables for Camp Smith (kWh)

		RE Selections		
Installation Powe	r	Wind Plant	PV Plant	Recommendation
		0.00	0.00	3187
Building Name	#	Solar WH	PV Indiv.	Recommendation
Building 20, Admin	1	0.0	0.0	7.7
Old Hospital, Building	2	0.0	0.0	16.1
Old Hospital, Building	3	0.0	0.0	-
Old Hospital, Building:	4	0.0	0.0	-
Old Hospital, Building:	5	0.0	0.0	5.2
Old Hospital, Building	6	0.0	0.0	5.2
Old Hospital, Building	7	0.0	0.0	15.5
Old Hospital, Building!	8	0.0	0.0	16.5
Old Hospital, Building	9	0.0	0.0	-
Old Hospital, Building	10	0.0	0.0	-
Old Hospital, Buildings	11	0.0	0.0	-
Bldg 700 PACOM Cente	12	0.0	0.0	-
barracks complex (401	13	0.0	0.0	17.6
Maintenance B600	14	0.0	0.0	11.4
UPS Building 602	15	0.0	0.0	-
Fire Station B612	16	0.0	0.0	-
Everythingelse	17	0.0	0.0	-
NCO Club, B500	18	0.0	0.0	5.2
B601 Police Station	19	0.0	0.0	-
Courts	20	0.0	0.0	-
Bldg 501 Rec center	21	0.0	0.0	-

RE Availability

For each of the renewable energy source considered, availability by each hour is an input that can limit the percent of total power capacity available at any given hour from its maximum value. A prime example of this is solar power, where available sunlight drives energy production throughout the day. Specifically, the model requires a percentage for each RE source for each hour modeled, even if the availability is considered to be 100% for all hours. Table 4.11 provides the assumed power capacity percentage available at each hour for the 3 general categories of renewable energy considered.

Hour	Solar Water Heating	Wind	Photovoltaic
1	0.0%	100%	0.0%
2	0.0%	100%	0.0%
3	0.0%	100%	0.0%
4	0.0%	100%	0.0%
5	0.0%	100%	0.0%
6	0.0%	100%	0.0%
7	0.0%	100%	0.0%
8	12.6%	100%	12.6%
9	40.9%	100%	40.9%
10	67.2%	100%	67.2%
11	82.7%	100%	82.7%
12	94.8%	100%	94.8%
13	100.0%	100%	100.0%
14	94.4%	100%	94.4%
15	85.9%	100%	85.9%
16	66.6%	100%	66.6%
17	41.6%	100%	41.6%
18	14.1%	100%	14.1%
19	0.1%	100%	0.1%
20	0.0%	100%	0.0%
21	0.0%	100%	0.0%
22	0.0%	100%	0.0%
23	0.0%	100%	0.0%
24	0.0%	100%	0.0%

Table 4.11 Renewable Energy Availability

For the original version of the model wind is assumed to be available at any given hour, where efficiency and power capacity are derived in other sections. In particular the 100% capacity is based on an assumption that the average wind velocity throughout the year at Camp Smith is already captured in an efficiency measure that will be discussed below. Solar water heating and photovoltaics (both by plant and individual buildings) sources use output from PVWatts to calculate approximate availability for a single day cycle. A fixed tilt PV system in Honolulu was assumed. Taking a full year of hourly energy production limits, and averaging the percentages of the maximum energy produced for each of those hours produced the average percentage of maximum power available for each hour of the day as depicted in Figure 4.6.

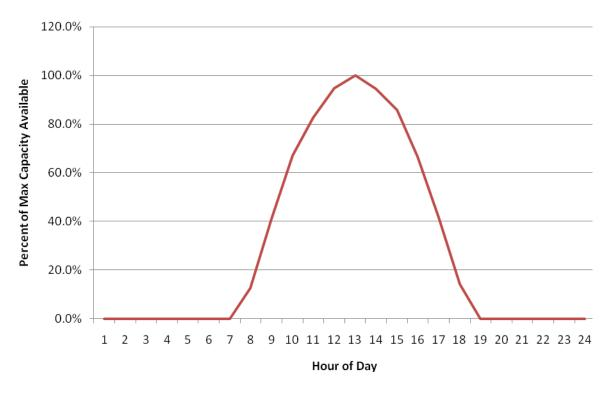


Figure 4.6 Solar PV Availability by Hour

Capacity Constraints

Each renewable energy source requires consideration of physical space requirements, environmental impacts, and other sit-specific limitations that must be considered. Any, or all, of these factors can lead to the development of model constraints that appropriately limit the maximum power capacity feasible by RE type for an installation. The current model setup allows the user to prescribe a kilowatt power capacity constraint for each type of renewable energy source, allowing flexibility to limit power capacity based on local, installation-specific considerations.

The one renewable energy source considered in the Camp Smith demonstration that does not allow a constraint input by the user is the solar hot water heating option. Rather, solar water heating is subject to the limitations of the water heating energy demand for each building, by hour. The model is constrained so that the solar water heating energy produced cannot exceed the hourly energy demand for water heating.

If additional renewable energy sources are going to be considered, meaningful capacity constraints would need to be developed for each. It is also possible to separate out a single type of renewable energy source into multiple renewable energy options and thereby enforce mutually exclusive options that may be necessary.

Currently, the capacity limits discussed are implemented in the joint optimization model via input parameters.

Renewable Energy Cost Inputs

For renewable energy technologies, there are two major cost components – acquisition costs (also referred to as installed costs (IC)) and operating and maintenance (O&M) costs. For each RE technology considered, Walker provides functions for these components (Walker 2010). In our demonstration of the joint modeling methodology, we consider three different technologies—photovoltaics (PV) installed as single platforms on individual buildings and/or installed as a plant on the installation; wind energy installed as a plant on the installation, and solar water heating (SWH) installed on individual buildings.

<u>PV Energy Costs</u>. As shown in Figure 4.7, Walker provides a cost function for PV energy in terms of \$ per Watt based on the installed PV size in kW. To use this function, one first needs to determine the desired load to be delivered by the PV system, $x_{delivered}$. This number then must be divided by the PV efficiency (η_{PV}) in order to size the system sufficiently to deliver the desired PV load. As reported by Walker, this efficiency for PV systems is 0.77. Call the resulting desired PV capacity *x*, so that *x* = $x_{delivered} / \eta_{PV}$. Lastly, to be consistent with REO results as reported by Walker for Camp Smith, we must account for installation cost escalation factors for Hawaii. For PV systems, this factor is approximately 19%. Therefore, our installed PV cost function becomes

Installed PV Cost (\$) =
$$1.19x \left[7.0386 \left(\frac{x}{1,000} \right)^{-0.024} \right]$$
 (4.1)

again, where *x* is the desired PV capacity after accounting for efficiency and it is measured in Watts. This function is applicable to individual building PV installations or a PV plant.

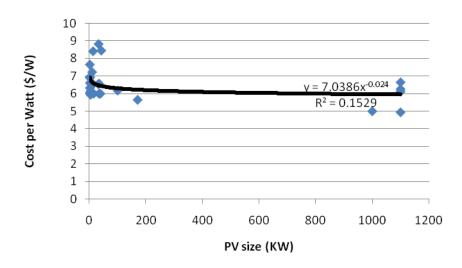


Figure 4.7 Basic Installed PV Cost Function used by REO (Walker 2010)

To compute O&M costs for PV systems, Walker provides the following:

Annual PV O&M (
$$\frac{y}{year}$$
) = 0.006($x/1,000$) (4.2)

where (again) x is the desired PV capacity after accounting for efficiency and it is measured in Watts. Thus, by multiplying the desired life cycle duration by the annual O&M costs for PV and adding this to the PV installed costs, one can obtain the full life cycle cost of a PV system.

<u>Wind Plant Energy Costs</u>. As shown in Figure 4.8, Walker provides a cost function for wind energy in terms of \$ per kilowatt based on the installed wind plant size in kW. To use this function then, one first needs to determine the desired load to be delivered by the wind plant, $x_{delivered}$. This number must be divided by the wind efficiency (η_{Wind}) in order to size the system sufficiently to deliver the desired PV load. As reported by Walker, the efficiency for wind energy system turbines is 0.28. However, when also accounting for the overall average wind availability throughout the year at Camp Smith, this number is further reduced to 0.0747, based on results reported by Walker. The desired wind capacity *x*, then becomes $x = x_{delivered} / \eta_{Wind}$. Lastly, to be consistent with REO results as reported by Walker for Camp Smith, we must account for wind energy installation cost escalation factors for Hawaii. For wind systems, this factor is approximately 22.7%. Therefore, our installed wind energy cost function becomes

Installed Wind Energy Cost (\$) =
$$1.227x [10,605x^{-0.218}]$$
 (4.3)

where, in this case, *x* is the desired wind energy plant capacity after accounting for efficiency and it is measured in kilowatts.

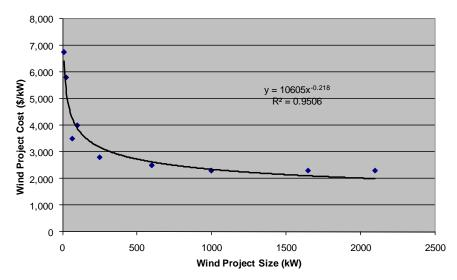


Figure 4.8 Basic Installed Wind Energy Cost Function used by REO (Walker 2010)

To compute O&M costs for wind energy systems, Walker provides the following after rearranging terms:

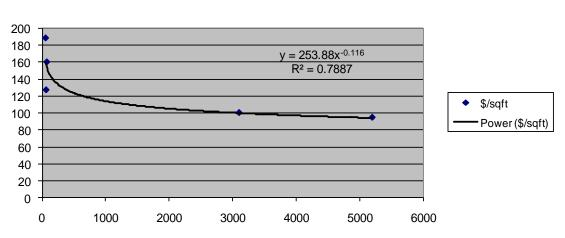
Annual Wind Energy O&M (
$$\frac{y}{year}$$
) = 7.9x (4.4)

where once more x is the desired wind energy plant capacity after accounting for efficiency and it is measured in kilowatts. Thus, by multiplying the desired life cycle duration by the annual O&M costs for wind energy and adding this to the wind energy installed costs, one can obtain the full life cycle cost of a wind energy plant.

Solar Water Heating Energy Costs. As shown in Figure 4.9, Walker provides a cost function for solar water heating (SWH) energy in terms of \$ per square foot based on the installed SWH size in square feet. To use this function then, one first needs to determine the desired hot water energy load to be delivered by the SWH resource and convert this need to square feet. This number then must be divided by the SWH efficiency (η_{SWH}) in order to size the system sufficiently to deliver the desired hot water load. Based on our analysis of the REO reported results for Camp Smith, we determined an overall SWH efficiency of 0.429. Furthermore, via additional analysis and appropriate conversions (i.e., square feet to kWh) of the REO reported results for Camp Smith, we determined for installed SHW energy costs (using the earlier cost escalation factor of ~19%)

Installed SWH Energy Cost (\$) =
$$1.19x [253.88(\frac{x}{81})^{-0.116}]$$
 (4.5)

where in this case *x* is the desired SWH capacity after accounting for efficiency and it is measured in kilowatts.



\$/sqft

Figure 4.9 Basic Installed Solar Water Heating Energy Cost Function used by REO (Walker 2010)

To compute O&M costs for SWH energy systems, we determined the following based on results provided by Walker:

Annual SWH O&M (
$$\frac{y}{year}$$
) = 0.005(SWH Installed Cost) (4.6)

Thus, by multiplying the desired life cycle duration by the annual O&M costs for SWH energy and adding this to the SWH energy installed costs, one can obtain the full life cycle cost of a SWH system.

Table 4.12 summarizes all of these acquisition cost functions, O&M cost functions, and efficiencies assumed in the joint optimization model pertinent to Camp Smith.

Table 4.12 Summary of Renewable Energy Technologies Acquisition and O&M CostFunctions used by Joint Optimization Approach

RE Technology	Installed Cost Function (\$)	O&M Cost Function (\$/year)	Overall Efficiency Modeled*
Photovoltaics (W)	$1.19x \left[7.0386 \left(\frac{x}{1,000}\right)^{-0.024}\right]$	0.006(x/1,000)	0.77
Wind Energy (kW)	$1.227x [10,605x^{-0.218}]$	7.9 <i>x</i>	0.0747
Solar Water Heating (kW)	$1.19x[253.88(\frac{x}{81})^{-0.116}]$	0.005(SWH IC)	0.429

* - As previously noted, photovoltaic and SWH systems delivered energy will be reduced further throughout the day based on solar availability. This aspect is directly accounted for in our modeling via use of the PVWatts Solar Calculator. In the case of wind energy, there is no further reduction in energy delivered as the overall efficiency number provided here has assumed an average wind speed (i.e., availability) throughout the year.

4.5 Input Parameters

Finally, several input parameters are important to the full joint optimization approach and these have been accommodated in the model. In particular, input parameters that can be specified by the user fall into two categories:

Input Parameters Controlled by the User

Key input parameters that can be controlled by the user are 1) the life cycle duration considered, in years; 2) the RE goal (%) which is the overall minimum amount of RE being used to satisfy the overall net energy demand after EE measures are incorporated; 3) the PV plant maximum capacity in terms of kilowatts; 4) the wind energy plant maximum capacity in terms of kilowatts; and 5) the maximum individual building PV capacity in terms of kilowatts.

Additional Parameters to Guide Solution

Because the optimization model developed is a non-linear, it is possible to encounter local optimal solutions where the model cannot improve upon the incumbent (e.g., starting input on decision variables). To ensure that the model achieves a feasible optimal solution (and not simply a local optimal), the following additional input parameters must be specified: 1) the starting PV plant size and 2) the starting wind energy plant size.

Section 5 will make use of all of the input modeling considerations discussed in this section as specifically focused on Camp Smith. A demonstration of results for various input parameters will also be presented.

Section 5: Demonstration of Modeling Approaches on Camp Smith

In this section we demonstrate the various modeling approaches for joint energy efficiency and renewable energy by application of the approaches to the United States Pacific Command's Headquarters installation, Camp H.M. Smith, Hawaii. Throughout this section we make use of the results of the energy efficiency analysis completed by PNNL using FEDS (Chvala 2010a) and the results of the renewable energy optimization analysis completed by NREL using REO (Walker 2010).

5.1 Conventional Modeling Results

An energy assessment conducted at Camp Smith in January, 2010 by PNNL resulted in a complete energy audit report that provided recommendations for making EE retrofits within numerous buildings. Using two different financing structures (appropriated funds and alternative financing), and a baseline energy consumption estimate of 96,710 MBtu/year, it was estimated that by implementing the recommended retrofits, Camp Smith could realistically expect to reduce energy consumption by between 7,300 MMBtu/year and 9,900 MMBtu/year and expenditures by \$426k to \$551k⁶ per year. The assessment provided a listing of 117 (91 if using alternative financing sources) energy- and cost-reducing projects that could be implemented. The retrofit opportunities are accompanied by net present value, installed cost, first year savings, simple payback, and savings-to-investment ratios (Chvala 2010a).

Camp Smith was also evaluated (under the ARRA FEMP Technical Assistance effort) from a RE opportunity perspective. The NREL report concluded that a mix of "wind, photovoltaics (PV), solar hot water, and daylighting technologies " (Walker 2010) would result in a 40-year life cycle cost savings of approximately \$45 million. The initial cost to implement these RE recommendations was estimated at \$28.3 million. The analysis was based on an estimated energy consumption of 77,225 MBtu/year. The specific NREL recommendations include the following: 1) installation of a 2.4 MW wind turbine, 2) installation of a 3.1 MW PV farm and 0.1 MW of roof-mounted PV systems, 3) daylighting for 5 warehouse/industrial buildings, and 4) solar hot water heating for the old hospital building, the barracks complex and the NCO club. Table 5.1 summarizes the results of the EE and RE assessments that were independently conducted for Camp Smith.

⁶ The difference is driven by the funds/financing source. Annual savings of 9,900 MMBtu/yr and \$551k are estimated if appropriated funds are used, and 7,300 MMBTU/yr and \$426k if alternative financing is secured.

Installa- tion	Modeling software	Annual energy usage estimate (MBtu/yr)	Annual energy reduction estimate (MBtu/yr)	Estimate of annual energy moved off the grid (MBtu/yr)	Estimated installed cost of recommendations (\$M)	Estimated annual savings (\$M)
Camp Smith	FEDS (PNNL)	96,710	7,300 or 9,900	-	1.4 or 2.7	0.43 or 0.55
	REO (NREL)	77,225	-	23,726	28.3	1.1

Note: Where two numbers are reported, the first is Alternative funding, the second is Appropriated

5.2 FEDS then REO Results

When the RE assessment is made using a reduced energy demand profile (i.e. reduced by the assumed implementation of EE retrofits, as recommended by FEDS EE assessment), the recommendations, for Camp Smith, were different. Rather than a 4-technology mix of renewables⁷ NREL recommended a 3-technology mix: wind, PV, and daylighting—solar hot water was not part of the recommended mix. This result was expected however, because one of the FEDS (EE) recommendations was to replace the propane-driven water heaters with energy efficient heat pumps. Table 5.2 summarizes these results.

 Table 5.2 Summary Comparing Modeling to FEDS then REO modeling

Conventional Independent Recommendations	FEDS then REO Recommendations
2.4 MW turbine	2.4 MW turbine
3.1 MW PV farm and 0.1 MW roof mounted PV	3.1 MW PV farm & 0.1 MW roof mounted PV
Daylighting for 5 warehouses	Daylighting for 5 warehouses
Solar hot water heating	<u>No</u> solar hot water heating

⁷ As discussed above: 1) installation of a 2.4 MW wind turbine, 2) installation of a 3.1 MW PV farm and 0.1 MW of roof-mounted PV systems, 3) daylighting for 5 warehouse/industrial buildings, and 4) solar hot water heating for the old hospital building, the barracks complex and the NCO club.

5.3 REO then FEDS Results

Two REO then FEDS scenarios were evaluated. The first assumed that a 2.4 MW wind turbine and a 3.2 MW PV farm had been installed at Camp Smith. Here, some of the previously recommended EE retrofits fell into a "borderline" category. That is, some of the EE retrofits originally recommended by the FEDS analysis would not yield the same payback rapidity. The change however, was not great enough to disqualify specific EE retrofits—the original recommendations (i.e., without the addition of RE technologies) would remain the same. Figure 5.1 shows the Savings-to-Investment Ratio and the Simple Payback results for the conventional EE categories (cooling, envelope, hot water, lighting, and motors) under this scenario.

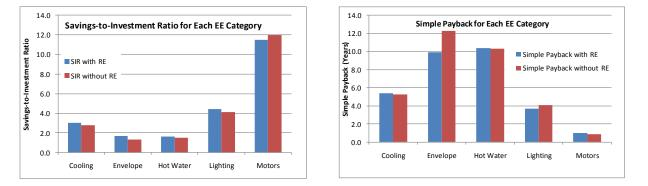


Figure 5.1 Comparison of Savings-to-Investment Ratios and Simple Payback

The second scenario examined assumed that 3 solar hot water projects were installed at Camp Smith. As with the previous scenario, the results were fairly insignificant. For building 5, the installation of a 324 ft^2 solar hot water system (recommended by NREL), which was assumed to yield approximately 90 MBtu/year would only marginally change the recommended EE retrofits: a smaller heat pump water heater would be recommended. Savings from this smaller heat pump were estimated at \$2,840 (installation cost) and \$363 annual operating cost. The cost of the solar hot water system was estimated at \$50,151. For the barracks complex, a 1,875 ft² solar collector array (recommended by NREL) was assumed to be added to the building. The system was estimated to yield 517 MBtu/year of thermal energy and satisfy 63% of the building's hot water load. The system was estimated to cost \$235,847. Under these assumptions, the EE retrofits were marginally changed. Instead of a heat pump hot water heater system that costs \$254,728, FEDS analysis recommended a smaller unit that costs \$89,162. Finally, for the NCO Club, the addition of a 363 ft² solar collector, which was assumed to yield approximately 90 MBtu/year of thermal energy and satisfy about 64% of the hot water load, did not change the original FEDS-generated recommendations. The reason for this is that the original FEDS runs did not recommend a hot water heater replacement and therefore, the addition of the solar system did not force any EE retrofit changes.

5.4 Joint Optimization Results

In this subsection we now demonstrate the joint EE and RE optimization modeling methodology described in Section 3 and using the input modeling considerations geared specifically at Camp Smith described in Section 4. In particular, we demonstrate the approach via a mathematical programming

(MP) implementation setup in Microsoft Excel and solved via the Excel add-in package Frontline Systems Risk Solver Platform.⁸ We refer to the Excel based MP model as the Joint Energy Efficiency and Renewable Energy Optimizer (JERO).

Camp Smith Sample Run

Here we present an initial sample run for Camp Smith using the JERO model. We note that this sample run and results should not be considered as definitive recommendations for Camp Smith as this is not the intent of the model at this point. Rather, it is a demonstration of the joint optimization mathematical programming approach. However, we believe general insights and considerations from the sample run and also additional runs that will be presented and discussed are pertinent, from a theoretical standpoint.

In our initial sample run of JERO we start with the following basic input parameter settings:

- RE Goal: 30%
- Life cycle duration: 40 years
- Max wind plant capacity: 3,000 kW
- Max PV plant capacity: 3,000 kW
- Individual building PV capacity: 20 kW
- Starting solution for wind plant size: 1,000 kW
- Starting solution for PV plant size: 1,000 kW

With these parameters and invoking the Run Model button on JERO control tab, the optimization model runs to completion in approximately 1 minute. Figure 5.2 and Figure 5.3 show screenshots that capture portions of the Risk Solver Platform interface and solution status that is invoked by running JERO. Figure 5.4 shows a screen shot from the JERO model itself with the above input parameter settings after the model has run to completion. All energy units provided are in kW. In this figure we see the optimal recommendations for Camp Smith that will minimize total life cycle costs over the input duration life cycle while satisfying all specified constraints. In summary, this optimal solution provides the following key results:

- Reduction in overall annual energy consumption: 5,516 kWh (~10%)
- Life cycle savings: \$41.41M
- RE energy achieved: 45.2%

⁸ http://www.solver.com/platform/risk-solver-platform.htm

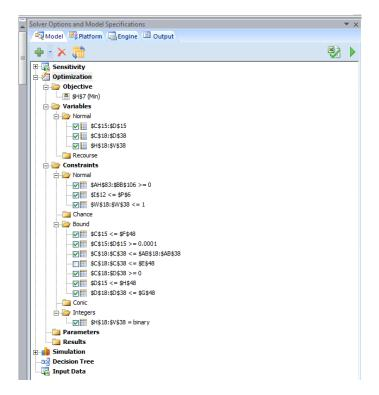


Figure 5.2 Risk Solver Platform Interface for JERO

Solver Options and Model Specifications	
🗟 Model 🖉 Platform 🕞 Engine 🗐 Output	
11 17	
Start Solve No uncertain input cells. Model diagnosed as "NSP". Automatic engine selection: OptQuest Solver Model: (USPACOMy v 1.0.x1sm]Model Using: Psi Interpreter Parse time: 44.41 Seconds.	
Engine: OptQuest Solver Setup time: 24.82 Seconds.	
Engine Solve time: 7.02 Seconds.	
Solver cannot improve the current solution. Solve time: 1 Minutes, 17 Seconds.	All constraints are satisfied.
Current Objective Nodes Iterations Best Feasible Objective	\$109.53 104 109.529
160 -	
140	
100 ⊥	

Figure 5.3 Risk Solver Platform Solution Status

This solution is comprised of recommendations for both EE and RE decisions. For EE, Figure 5.1 indicates a specific (yet varying) option for each individual building at Camp Smith. These options are indicated by the appropriate coding indicated under the Energy Efficiency column. In total, these EE measures would save Camp Smith the 5,516 kWh per year as provided above in the summary of key results.



Figure 5.4 JERO Sample Run for Camp Smith

The important aspect of this result is that this set of recommendations for EE measures was selected simultaneously and as interactions/trade-offs with RE measures were being analyzed by the JERO model. We believe this is a first of this kind of joint EE/RE optimization to be accomplished in an automated fashion.

In regard to RE measures, JERO indicates specific recommendations for PV and solar water heating for each individual building as provided under the PV Individual Building and Solar Water Heating columns. We note for PV on individual buildings, a 20 kW systems was recommended for each building as this was in input capacity constraint. This implies larger systems might be yield a lower life cycle cost, but this constraint is intended to limit PV on individual buildings to account for size limitations associated with space on roofs, exterior, or other constraints on PV systems that could be mounted on individual buildings. We note that more specific individual constraints for each building could also be imposed and included in JERO vice the common 20 kW constraint that was input in this sample run. For PV at a plant level, JERO indicates a plant size of 3,000 kW. Likewise, for wind energy, JERO indicates a plant size of 3,000 kW. As with PV on individual buildings, both of these recommendations have hit the upper capacity constraints input for Camp Smith. This is an important aspect of the model in

that more economic solutions for PV and wind plants might exist, but in reality could not be housed at Camp Smith due to geographical and space limitations of the installation. Hence, these are important constraints to include in the model and more specific analysis should be accomplished to accurately gauge the true upper limits for these systems. Such a limit might be expressed via conversion of energy to area and then this constraint could simultaneously trade-off the available space between PV and wind vice independent input constraints on these. In general, wind plants take more space per megawatt delivered than PV plants so even though they may ultimately provide a lower net cost per kWh, when land space is a constraint, they may be less attractive than PV. As a point of reference, NREL provides the following rough estimate for land space requirements in regard to PV and wind plants: PV requires approximately 7 acres of land per MW and wind energy requires between 12 to 60 acres of land per MW depending on the configuration (e.g., rows) of the wind turbines.

The combined effect of the individual PV systems for buildings, PV plant, wind plant, and solar water heating recommendations from JERO provide an estimated 45.2% of the installations energy demand after this demand is reduced by the EE measures discussed earlier. Additional figures automatically output from JERO as shown in Figure 5.5, 5.6, and 5.7 are provided below in more detailed views.

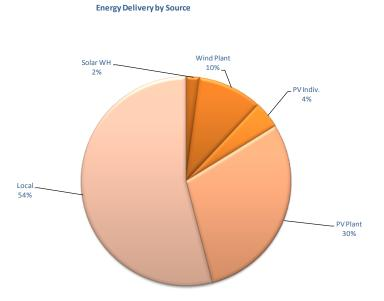


Figure 5.5 Camp Smith Sample Run – Optimized Energy Delivery by Source

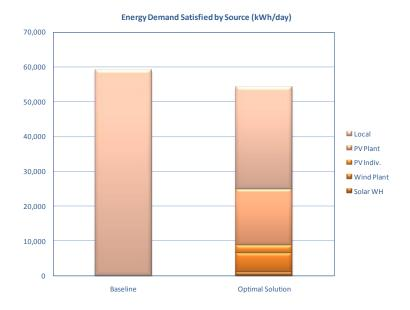


Figure 5.6 Camp Smith Sample Run – Baseline vs. Optimized Energy Delivery by Source

Page | 49

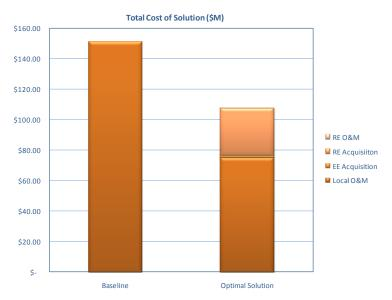


Figure 5.7 Camp Smith Sample Run – Optimized LCC vs. Baseline

5.5 Example of Joint Modeling Capabilities/Insights

In order to gain additional insights from JERO and to further demonstrate its capabilities we next established a set of varying input parameter to the model using a Design of Experiments (DOE) approach. In particular, we varied input parameters to JERO using two levels – low and high. These levels were as follows:

- RE goal (20 and 40 percent)
- Life cycle duration (20 and 40 years)
- Wind plant capacity (2,000 and 4,000 kW)
- Fixed PV plant capacity at 3,000 kW

Running all permutations of this setup requires a total of 8 (i.e., 2^3) different optimizations. A summary of the inputs and optimal output results are presented below in Table 5.1 For each run, we captured three key output metrics: RE achieved (%), life cycle cost (LCC) savings (\$M), and annualized LCC savings (\$M), which is an important metric as it accounts for different life cycle durations. From these results, we also plotted the RE achieved metric and the annualized LCC savings metric versus the low and high input parameter settings. These results are shown in Figures 5.8 and 5.9 and summarized in Table 5.3, below. In particular, for each input parameter, the low or high value is kept constant while the other parameters are allowed to vary across all of their low and high settings. The results provide a simple way to interpret the significance of individual parameters. For instance, the slope of the lines indicate the importance of moving from a low setting to a high setting of an individual parameter, the steeper the slope, the more significant the parameter. A positive slope indicates increasing the parameter, will increase either the RE achieved or the annualized LCC savings metric. Conversely, a negative slope indicates increasing the parameter, will decrease either the RE achieved or the annualized LCC savings.

Example	Input RE Goal (%)	Input Life Cycle Duration (years)	Input Wind Plant Capacity (kW)	RE Achieved (%)	LCC Savings Achieved (\$M)	Annualized LCC Savings Achieved (\$M)
1	20	20	2,000	29.2%	7.42	0.37
2	40	20	2,000	40.3%	4.92	0.25
3	20	40	2,000	41.9%	39.09	0.98
4	40	40	2,000	41.9%	35.09	0.88
5	20	20	4,000	44.2%	7.42	0.37
6	40	20	4,000	40.3%	5.38	0.27
7	20	40	4,000	48.5%	43.84	1.10
8	40	40	4,000	48.5%	43.84	1.10

 Table 5.3 Example Joint Modeling Capabilities – Summary

From these plots, one can see that life cycle duration and wind plant capacity have the most significant effect on RE achieved. The input RE goal has only a minor effect. This is because the optimization is already striving to achieve as much RE as possible and the goal will naturally be met by maximizing the amount of RE that can be installed. In terms of annualized LCC savings, the life cycle duration has the most significant effect. In this case, the longer the life cycle, the more time an RE system can amortize its associated acquisition costs, and thus reduce the life cycle costs of the system. To a lesser extent, wind plant capacity also helps to reduce LCC, this makes sense from the cost curves shown in Section 4. Finally, the RE goal has a slightly decreasing effect on LCC savings, but we believe this is because the effect of the shorter life cycle duration at a high RE goal is averaged into this result. In other words, a short life cycle duration coupled with a high RE goal is not cost effective. Some additional general insights and findings for Camp Smith and the joint optimization methodology will be presented in Section 6 – Conclusions.

Finally, Appendix G contains a screen shot of each of the optimal run outputs from JERO for the DOE setup presented here.

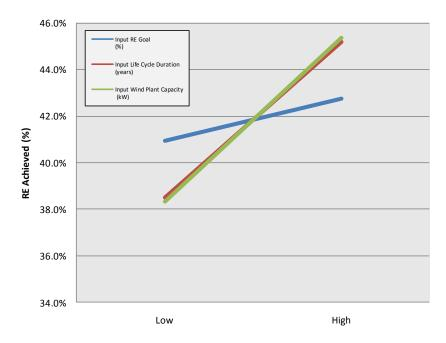


Figure 5.8 RE Achieved vs. Low and High Settings of Input Parameters

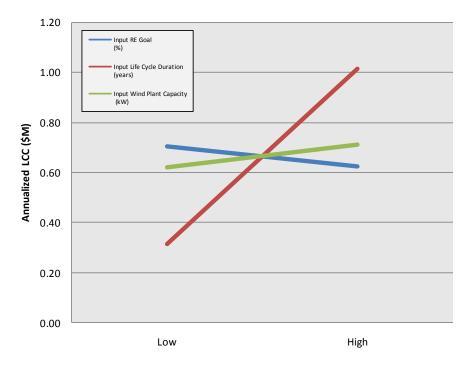


Figure 5.9 Annualized Life Cycle Cost vs. Low and High Settings of Input Parameters

Section 6: Conclusions

In this section we present conclusions from this research effort. Conclusions are presented in two major categories – general conclusions and basic conclusions from JERO that are pertinent to Camp Smith. We then also discuss some limitations and challenges identified during this effort.

6.1 General Conclusions

As previously presented, qualitative approaches to jointly consider EE and RE opportunities are utilized and discussed in the literature. However, EE and RE opportunities are not simultaneously optimized, especially via traditional Operations Research methods such as mathematical programming. Based on the results from the devised optimization methodology as demonstrated via the JERO model, we conclude that this mathematical programming approach can be used to jointly optimize EE and RE opportunities. We believe this methodology and corresponding demonstration represent a first effort of this type.

As seen in Section 4, there are several important input considerations that can dramatically drive corresponding output recommendations from a joint optimization model such as JERO. These input considerations include the life cycle duration; specified goals for RE; EE acquisition costs; and RE acquisition and O&M costs; EE opportunities by building; RE opportunities by building, as well as opportunities at the installation level (i.e., central plant); and finally PV and wind capacity considerations.

We believe that the simultaneous optimization of EE and RE opportunities has several important advantages. These include presenting the decision maker with an integrated, single set of recommendations vice independent recommendations for EE and RE that then may require further filtering and additional analysis to merge the recommendations for final action. Simultaneous optimization also affords the opportunity to account for reduced energy demand brought about by EE measures so that the benefits of RE opportunities can be appropriately weighed. This can be done via the FEDS then REO approach presented, but that method does not search for the underlying interactions and inherent trade-offs between simultaneous consideration of EE and RE measures. Therefore, this approach will most likely provide less than optimal solutions. Finally, given restricted acquisition budget mandates that should be considered (vice unrestricted acquisition budgets that are assumed available all at time zero in typical analyses), the best trade-offs between EE and RE can be determined.

With the successful demonstration of a methodology for joint EE and RE optimization, there are still several remaining challenges and limitations. These will be covered in more detail at the end of this section.

6.2 Basic Conclusions from JERO for Camp Smith

Because we used previously accomplished FEDS and REO assessments to demonstrate our optimization framework, we are able to offer some initial conclusions from JERO regarding Camp Smith. The demonstration indicates that both EE and RE systems can reduce overall life cycle costs for Camp Smith in terms of energy use and supply costs to satisfy energy demand. At the same time, these measures can satisfy mandates for RE in terms of overall use on the installation. Given the assumptions and parameters outlined in this report, a basic RE goal of 30% can be satisfied while at the same time reducing overall life cycle costs for energy at Camp Smith. In addition to EE measures, RE measures include photovoltaic

systems (both installed on individual buildings and a PV plant), a wind energy plant, and solar hot water heating. The overall plant sizes for PV and wind need further exploration to determine actual capacity limitations based on available land space/siting requirements at Camp Smith. The potential to include a land availability constraint in our modeling approach is feasible. This constraint could then be used to drive the best PV and wind energy option for the installation and allow trade-offs to be explored between the two.

Our demonstration also indicated that the life cycle duration considered in an optimization analysis has the biggest influence on optimal decision recommendations. As the life cycle duration increases, RE becomes increasingly beneficial. This is because the amortized cost per kilowatt of energy provided will continue to decrease for any plant size capacity. The most significant reason for this seems to be that replacement costs are not considered during the life cycle. Figure 6.1 displays a graph of the amortized acquisition and O&M costs in terms of the net \$/kWh for different life cycle durations considered for the two REO recommended photovoltaics and wind plants for Camp Smith. The baseline local utility cost (~ \$0.175/kWh) is also shown. Based on this plot, the necessary life cycles for these systems to pay for themselves are approximately 23 and 27 years respectively.

This chart points out the significant influence of the assumed life cycle duration on optimal energy decisions. The same result was seen in the design of experiments results shown in the previous section. For life cycle durations of approximately 20 years, PV and wind plants of the recommended sizes would not pay for themselves. Thus the need to meet RE goals would then become a binding constraint and central plant would still likely be required to meet the RE goals. With a life cycle duration of approximately 40 years (the assumed life cycle in REO results), maximum size PV and wind plants would be desired as a means to achieve the lowest net energy cost for the installation. Given this, RE goals will naturally be met by virtue of lower delivered energy costs given long enough life cycle. It is noted that FEDS results assume a 25 year life cycle and REO assumes a 40 year life cycle per RE modeling policies and regulations. In either case, we believe that there is an important need to account for RE system replacement costs during the modeled life cycle. This consideration can provide a more realistic analysis for RE energy costs and payback potential.

In our results, we have also shown that plant capacities have a significant influence on optimal decisions. Specifically, with long life cycle durations, larger capacities are preferred. Again, this relates to the potential to provide lower net energy costs per kilowatt given a long enough life cycle to overcome the higher acquisitions costs of larger plant sizes.

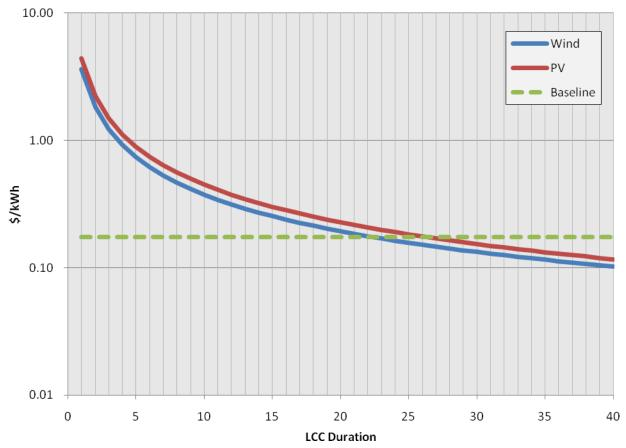


Figure 6.1 Amortized Acquisition and O&M Costs in \$/kWh vs. LCC Durations Considered for REO Recommended Wind and PV Plants

6.3 Challenges

The biggest challenge in jointly modeling EE and RE opportunities is acquiring a consistent set of data to drive both sides of the optimization. As seen in Section 4, a large effort was needed to distill important data elements and characteristics of EE and RE measures from the independently completed FEDS and REO assessments from Camp Smith. These data were then manipulated further to be put in a form that is compatible with the JERO model. For a larger installation like Hickam Air Force Base, this challenge is even more significant.

Additional challenges relate to model integration and common elements for analysis such as the need for coordination on life cycle durations used in the analyses (e.g., 25 years versus 40 years); higher fidelity information in regard to facility use throughout day and year; specific benefits in EE throughout the day and year; and specific availability levels of RE resources throughout day and year. We note for example that our model as demonstrated assumed each day of the year looks like every other day. This is not a bad assumption for a tropical location like Camp Smith which is near the equator, but for other locations like installations in Alaska, this assumption is clearly not appropriate. In this regard, we believe the goal to develop an 8,760 (i.e., each hour of a year with 365 days) model is still necessary for a more accurate optimization. Moreover, the basic mathematical programming formulation can easily accommodate this

potential. However, the ability and time necessary to solve a higher fidelity model like this would need to be investigated.

The potential to also model annual changes and state-of-the-art breakthroughs in EE and RE costs/capabilities should also be included as well as the ability to forecast and model emerging cost and pricing trends for energy. Such considerations would allow a more accurate representation of reality in modeling results and recommendations.

6.4 Limitations

Finally, we note some limitations of the JERO model and our joint EE and RE optimization methodology. First, JERO represents a prototype capability and as documented here is the first demonstration of its use for a single installation. JERO is currently an Excel based tool and setup requires Frontline Systems Risk Solver Platform with the OptQuest Solver add-in software to successfully run and execute.

As demonstrated, JERO has not included variability in any of the model parameters except for assumed changes in static input parameters in the design of experiments example. However, as setup, such variability could be modeled (e.g., pricing variability for local utility costs over time vice single, static costs). This potential is seen in the Frontline Systems interface shown in Figure 5.1 under the checkbox heading "Simulation" which allows the user to specify stochastic modeling elements for uncertain variables, uncertain functions, and parameters.

Other limitations for the current prototype version of JERO include a high degree of aggregation for EE opportunities. Higher fidelity EE modeling requires additional progress and interactions with FEDS developers. Additional RE opportunities beyond PV, wind, and solar water heating are not yet included in the JERO model. We do believe these are fairly straightforward additions to the model that can be incorporated as desired.

Section 7: Recommendations for Future Research

In this section we present recommendations for future research to further develop and extend the joint EE and RE optimization methodology. There are two basic sets of recommendations. The first set of future research recommendations are JERO focused and the second set is focused on a merger of EE and RE modeling constructs.

7.1 Exercise and Expand JERO Capabilities

The first set of recommendations for future research related to joint EE and RE optimization modeling focus on continued exercising of JERO and expanding its capabilities in the following areas:

- 1) <u>Additional Installations</u>. Apply and test JERO on additional installations such as Hickam Air Force Base. Since both FEDS and REO results have recently been completed for this installation, this is a logical next step.
- <u>Variability</u>. Incorporate variability/stochastic elements in parameters (e.g., variability in local utility rates). As mentioned in the previous section, this can be accomplished using inherent capabilities of the current JERO setup in Excel with the Frontline Systems Risk Solver Platform.
- 3) <u>EE Goals</u>. Just as RE goals were included in JERO, goals for EE and/or a percent reduction in overall installation energy consumption through EE measures can be investigated.
- 4) <u>Carbon Goals</u>. Goals on carbon reduction can also be included in JERO through appropriate analytic functions to translate energy reductions via EE measures and energy demand provided by RE measures.
- 5) <u>Budget Constraints</u>. Budget limitations can be included in JERO as implemented as constraints on acquisition and/or O&M costs. Moreover, annual budget constraints on these two cost categories can be imposed.
- 6) <u>Time Phased Goals</u>. JERO can be modified to include a mechanism to analyze timephased renewable energy goals (e.g., 25% by 2020, 30% by 2030, and so forth as mandates may indicate). The same applies for any EE goals that might be considered.
- 7) <u>Replacement Costs</u>. Replacement costs of RE technologies can (and should) be included in RE cost functions to provide a more realistic costing element of the optimization analysis.
- 8) <u>8,760 Model</u>. The continued development/refinement of an 8,760 model and migration

of JERO to a more powerful optimization engine (e.g., GAMS and a non-linear solver programming package) should be investigated.

7.2 Exploration of Merging EE and RE Modeling

The second set of recommendations for future research focus on the potential to merge EE and RE modeling constructs. Specific areas for research in this regard include the following:

- <u>Common Life Cycle</u>. Common life cycle durations for both the EE analysis (e.g., FEDS) and the RE analysis (e.g., REO). The current independent analyses were based on 25 year and 40 year life cycles respectively.
- 2) <u>Common Time Intervals</u>. Common time intervals (e.g., hourly or daily time increments for energy use, utility costs, etc.) for the modeling elements should be investigated.
- 3) <u>Comprehensive Model Integration</u>. Finally, and the most ambitious future research area is a full integration of EE and RE components into a single software code to minimize manual manipulation of data for JERO setup as was necessary for Camp Smith.

References

Albinger 2008	Accelerating Sustainability: Combining On-site Renewables and Energy Efficiency to Fuel Economic, Environmental and Social Progress. Don Albinger, Vice President, Renewable Energy Solutions, Johnson Controls, Inc. Copyright 2008. PUBL-5196 (2/08).
Austin Energy 2010	http://www.austinenergy.com/About%20Us/Company%20Profile/index.htm. Accessed on 29 Jun 2010.
Brown 2007	Reduced Emissions and Lower Costs: Combining Renewable Energy and Energy Efficiency into a Sustainable Energy Portfolio Standard. Brown, Marilyn A., Dan York, and Martin Kushler. The Electricity Journal, 2007.03.005. Copyright 2007.
Chandler 2009	Trendy Solutions: Why do states adopt Sustainable Energy Portfolio Standards? Jeff Chandler. 16 Apr 2009. Energy Policy., www.elsevier.com/locate/enpol.
FATE2-P 2004	Documentation for FATE2-P/DoD Financial Analysis Tool for Electric Energy Projects: An Update, December 2004.
Chvala 2010a	American Recovery and Reinvestment Act (ARRA), FEMP Technical Assistance. United States Pacific Command (PACOM). Building Energy Audit Report. Camp Smith, HI. W. D. Chvála, Jr., M. I. De La Rosa D., R. Brown, D. R. Dixon. May 2010.
Chvala 2010b	American Recovery and Reinvestment Act (ARRA), FEMP Technical Assistance. United States Pacific Command (PACOM). Building Energy Audit Report. Hickam Air Force Base, HI. W. D. Chvála, Jr., M. I. De La Rosa D., R. Brown, D. R. Dixon. May 2010.
FEDS 2008	Facility Energy Decision System User's Guide, Release 6.0, PNNL-17848, Sep 2008, Copyright 2006 Battelle Memorial Institute. All Rights Reserved.
FRESA 2000	FRESA User's Manual, Revised February 2000. NREL/BK-710-27943.
Glossary 2004	Glossary of Terms in Sustainable Energy Regulation. Xavier Lemaire, Centre for Management under Regulation. Renewable Energy and Energy Efficiency Partnership. Warwick Business School, University of Warwick, Coventry CV4 7AL. <u>Xavier.Lemaire@reeep.org</u> .

HCEI 2009	Hawaii Clean Energy Initiative (HCEI) Policy Brief. Energy Efficiency Portfolio Standard. Accessed on 22 Mar 2010 at www.kauainetwork.org/_library/documents//eepspolicybrief31609.pdf.
Ka'iliwai and Roley 2009	ENERGY STRATEGY PEDIGREE (U), Dr. George Ka'iliwai & Mr. Ross Roley, presented to PNNL on 19 Mar 2009.
Ka'iliwai, 2009	PACOM ENERGY INITIATIVES (U), Dr. George Ka'iliwai & Mr. Ross Roley, presented to PNNL on 19 Mar 2009.
Lee 2008	Development of a New Web-Based Software Tool for Federal and Commercial Use that Optimally Sizes Renewable Energy Systems. By Christine Lee. B.S. University of Colorado, 2008.
Prindle 2007	The Twin Pillars of Sustainable Energy: Synergies between Energy Efficiency and Renewable Energy Technology and Policy. Bill Prindle and Maggie Eldridge. American Council for an Energy-Efficient Economy
	Mike Eckhardt and Alyssa Frederick, American Council on Renewable Energy. May 2007. ACEEE Report Number E074.
REAP 2009	IMCOM-PAC Renewable Alternative Energy Decision Support Tool, "One Pager", provided by David Zuckerman on 22 Feb 2010.
Renewable Catalog 2006	A Catalog of Potential Sites for Renewable Energy in Hawaii. December 2006. Produced for the State of Hawaii Department of Land and Natural Resources and the Department of Business, Economic Development, and Tourism. Global Energy Concepts, LLC. In response to Act 95, Session Laws of Hawaii 2004.
Walker 2009	Renewable Energy Optimization (REO) Briefing. US DOE Federal Energy Management Program, A. Walker, Senior Engineer. National Renewable Energy Laboratory.
Walker 2010	Renewable Energy Optimization (REO) for U.S. Marine Corps, Camp H.M. Smith, Hawaii. Andy Walker. National Renewable Energy Laboratory. June 2010.

Appendix A. Summary of Results Briefing to USPACOM

On 16 Sep 2010 a briefing on the joint optimization work reported in this report was presented to representatives from USPACOM. The briefing outlined the work completed under this joint EE/RE project and followed the general structure and headings of this report. In this appendix, we summarize the key discussion items from this briefing.

Theoretical Technique Demonstration

Our briefing, and the results presented are for demonstration purposes only. The emphasis of our work was to demonstrate an optimization framework, not provide installation recommendations. USPACOM representatives want to ensure that our results are not misinterpreted. We agreed.

PV Plant and Wind Energy Plant Capacities

One of the key discussion items was the capability of Camp Smith to handle the recommended sizes of the PV (i.e., 3100 kW) and wind energy (i.e., 2400 kW) plants recommended from the REO results (NREL-generated) for Camp Smith. As this was one of the input parameters in the JERO model, different outcomes and optimal decisions based on varying capacities were examined and presented. USPACOM asked if a formal analysis was completed on size limitations at Camp Smith. In follow-up discussion with NREL, they provided approximate land space requirements of 7 acres per MW of PV plant and between 12 to 60 acres per MW of wind plant (actual acreage depends on geographic turbine layout – i.e., inline or disbursed).

Time Phased RE Goals

USPACOM inquired about the possibility of considering time-phase renewable energy goals. Our optimization model did not consider the time-phased nature of the RE goals. All agreed that this is a potential focus area for future efforts. This is a fairly straightforward addition to JERO, but it implies that there are known acquisition budget constraints. The model would have to be reconfigured with more restrictive trade-offs to reflect the nature of the time-phased goals. Without these constraints, the model would force RE technology to the front of an acquisition cost reductions over time could be incorporated. This consideration would offer a more robust solution trade space (e.g., the acquisition cost of a PV plant of a certain size might be lower in the future as PV becomes more common, technology breakthroughs are made, etc.). The challenging aspect of a time phased approach is an increase in model complexity (i.e., number of decision variables and constraints that must be considered) and solution run time.

USPACOM Enterprise Energy Assessment

USPACOM expressed interest in conducting an enterprise-wide (i.e., across all USPACOM installations) optimization assessment. Such an assessment would assist USPACOM in making Command-wide, vice installation-wide, decisions about energy efficiency retrofits and renewable energy technology insertions. All agreed that this effort could potentially be the focus of future research.

Alternative Financing

The potential to consider alternative financing (e.g., investment by external/commercial enterprises that would pay acquisition costs of EE and RE systems and in turn receive a return on their investment via

energy savings at the installation) options in the optimization technique was discussed as a desire by USPACOM. Such considerations could be accommodated in JERO via factors to reduce and/or eliminate acquisition costs. The potential to link to a more sophisticated financial model (e.g., FATE2-P) could be considered. This is another area that offers potential follow-on research opportunities.

Experimental Design Approach

As presented in our briefing, an experimental design approach with different input parameter settings on life cycle duration, RE goal (%), and upper limit on wind capacity was conducted with JERO. USPACOM was very interested in this type of analysis and demonstration and would like to use these results to showcase and example how design of experiments (DOE) methodology was being used by USPACOM.

Data Centers

A brief discussion about the possibility of including data centers surfaced during the presentation. Data centers are unique in that they typically consume larger-than-normal quantities of energy primarily because of their specialized heating and cooling requirements. The consensus was that it would be possible to include these specialized energy consumers in our optimization analysis—acquiring the detailed input data would be the most difficult part. Also, special modeling considerations might have to be in place to accommodate these high energy use consumers. This is another area that offers potential follow-on research opportunities.

Publish JERO Methodology in Professional Journal

All agreed that the work, because of its first-of-a-kind nature should be published in a professional journal. We plan to submit an article to the Institute for Operations Research and the Management Sciences (INFORMS) Journal *Interfaces*.

Appendix B. Baseline Percent Energy Demand Reduction by EE Combination

This appendix provides the percent energy demand reduction from the baseline corresponding to different potential EE combinations for the buildings analyzed on Camp Smith.

Dide Name	w		-		<u> </u>	WL	WE	WH	WC	IF	LH	IC	EH	FC	HC	WLE
Bldg Name		40.55%	E 0.000/	H 0.000/	12.24%				-							
Building 20, Admin	0.24%	10.55%	0.00%	0.00%	12.24%	10.79%	0.24%	0.24%	12.49%	10.55%	10.55%	25.07%	0.00%	13.47%	12.24%	10.79%
Old Hospital, Building 1	0.25%	6.17%	1.32%	0.00%	0.00%	6.42%	1.57%	0.25%	0.25%	7.49%	6.17%	6.78%	1.32%	1.45%	0.00%	7.74%
Old Hospital, Building 2C, Admin + basement fitness																
center	1.24%	14.44%	0.00%	0.00%	0.00%	15.68%	1.24%	1.24%	1.24%	14.44%	14.44%	15.89%	0.00%	0.00%	0.00%	15.68%
Old Hospital, Building 2D	0.35%	11.52%	0.00%	0.00%	0.00%	11.86%	0.35%	0.35%	0.35%	11.52%	11.52%	12.67%	0.00%	0.00%	0.00%	11.86%
Old Hospital, Building 3A, Floors 1&2 admin, Floor 3																
renovation	0.30%	10.86%	0.00%	0.00%	7.52%	11.16%	0.30%	0.30%	7.82%	10.86%	10.86%	20.21%	0.00%	8.27%	7.52%	11.16%
Old Hospital, Building 3B, Admin + 1st floor clinic	2.87%	13.03%	0.00%	0.00%	1.47%	15.90%	2.87%	2.87%	4.34%	13.03%	13.03%	15.95%	0.00%	1.62%	1.47%	15.90%
Old Hospital, Building 4 Admin plus food service	1.55%	5.28%	6.57%	0.00%	2.73%	6.83%	8.12%	1.55%	4.28%	11.86%	5.28%	8.82%	6.57%	10.24%	2.73%	13.40%
Old Hospital, Building 5	3.92%	6.93%	0.00%	0.00%	9.45%	10.85%	3.92%	3.92%	13.38%	6.93%	6.93%	18.03%	0.00%	10.40%	9.45%	10.85%
Old Hospital, Building 80, Admin/Control																
Room/Computers	0.33%	2.00%	0.00%	0.00%	8.78%	2.33%	0.33%	0.33%	9.11%	2.00%	2.00%	11.86%	0.00%	9.65%	8.78%	2.33%
Old Hospital, Building 81 phones	0.12%	3.71%	0.48%	0.00%	2.87%	3.83%	0.60%	0.12%	2.99%	4.19%	3.71%	7.24%	0.48%	3.69%	2.87%	4.31%
Old Hospital, Buildings 1A, 1B, 2AA, 3AA	0.36%	11.09%	0.00%	0.00%	0.00%	11.45%	0.36%	0.36%	0.36%	11.09%	11.09%	12.20%	0.00%	0.00%	0.00%	11.45%
Bldg 700 PACOM Center, 701, 705	0.26%	12.29%	0.32%	0.00%	0.00%	12.55%	0.58%	0.26%	0.26%	12.61%	12.29%	13.52%	0.32%	0.35%	0.00%	12.87%
barracks complex (401-404)	61.64%	0.43%	0.00%	0.00%	0.00%	62.07%	61.64%	61.64%	61.64%	0.43%	0.43%	0.47%	0.00%	0.00%	0.00%	62.07%
Maintenance B600	0.00%	9.62%	0.00%	0.00%	0.00%	9.62%	0.00%	0.00%	0.00%	9.62%	9.62%	10.59%	0.00%	0.00%	0.00%	9.62%
UPS Building 602	0.00%	0.00%	0.00%	0.00%	0.00%	0.00%	0.00%	0.00%	0.00%	0.00%	0.00%	0.00%	0.00%	0.00%	0.00%	0.00%
Fire Station B612	0.00%	0.26%	0.00%	0.00%	0.00%	0.26%	0.00%	0.00%	0.00%	0.26%	0.26%	0.29%	0.00%	0.00%	0.00%	0.26%
Everything else	0.00%	0.61%	15.33%	0.00%	0.00%	0.61%	15.33%	0.00%	0.00%	15.95%	0.61%	0.67%	15.33%	16.87%	0.00%	15.95%
NCO Club, B500	1.51%	4.36%	0.00%	0.00%	19.10%	5.86%	1.51%	1.51%	20.61%	4.36%	4.36%	25.80%	0.00%	21.01%	19.10%	5.86%
B601 Police Station	0.00%	0.00%	0.00%	0.00%	0.00%	0.00%	0.00%	0.00%	0.00%	0.00%	0.00%	0.00%	0.00%	0.00%	0.00%	0.00%
Courts	0.00%	0.00%	0.00%	0.00%	0.00%	0.00%	0.00%	0.00%	0.00%	0.00%	0.00%	0.00%	0.00%	0.00%	0.00%	0.00%
Bldg 501 Rec center	2.08%	1.52%	3.79%	0.00%	0.00%	3.60%	5.88%	2.08%	2.08%	5.31%	1.52%	1.67%	3.79%	4.17%	0.00%	7.39%
	1															
Bldg Name	WLH	WLC	WEH	WEC	WHC	LEH	LEC	LHC	EHC	WLEH	WLEC	WLHC	WEHC	LEHC	WLEHC	
Bldg Name Building 20, Admin	WLH 10.79%	WLC 25.34%	WEH 0.24%	WEC 13.74%	WHC 12.49%	LEH 10.55%	LEC 26.21%	LHC 25.07%	EHC 13.47%	WLEH 10.79%	WLEC 26.49%	WLHC 25.34%	WEHC 13.74%	LEHC 26.21%	WLEHC 26.49%	
												-	-			
Building 20, Admin	10.79%	25.34%	0.24%	13.74%	12.49%	10.55%	26.21%	25.07%	13.47%	10.79%	26.49%	25.34%	13.74%	26.21%	26.49%	
Building 20, Admin Old Hospital, Building 1	10.79%	25.34%	0.24%	13.74%	12.49%	10.55%	26.21%	25.07%	13.47%	10.79%	26.49%	25.34%	13.74%	26.21%	26.49%	
Building 20, Admin Old Hospital, Building 1 Old Hospital, Building 2C, Admin + basement fitness	10.79% 6.42%	25.34% 7.06%	0.24% 1.57%	13.74% 1.73%	12.49% 0.25%	10.55% 7.49%	26.21% 8.61%	25.07% 6.78%	13.47% 1.45%	10.79% 7.74%	26.49% 8.90%	25.34% 7.06%	13.74% 1.73%	26.21% 8.61%	26.49% 8.90%	
Building 20, Admin Old Hospital, Building 1 Old Hospital, Building 2C, Admin + basement fitness center Old Hospital, Building 2D	10.79% 6.42% 15.68%	25.34% 7.06% 17.25%	0.24% 1.57% 1.24%	13.74% 1.73% 1.36%	12.49% 0.25% 1.24%	10.55% 7.49% 14.44%	26.21% 8.61% 16.61%	25.07% 6.78% 15.89%	13.47% 1.45% 0.00%	10.79% 7.74% 15.68%	26.49% 8.90% 18.03%	25.34% 7.06% 17.25%	13.74% 1.73% 1.36%	26.21% 8.61% 16.61%	26.49% 8.90% 18.03%	
Building 20, Admin Old Hospital, Building 1 Old Hospital, Building 2C, Admin + basement fitness center	10.79% 6.42% 15.68%	25.34% 7.06% 17.25%	0.24% 1.57% 1.24%	13.74% 1.73% 1.36%	12.49% 0.25% 1.24%	10.55% 7.49% 14.44%	26.21% 8.61% 16.61%	25.07% 6.78% 15.89%	13.47% 1.45% 0.00%	10.79% 7.74% 15.68%	26.49% 8.90% 18.03%	25.34% 7.06% 17.25%	13.74% 1.73% 1.36%	26.21% 8.61% 16.61%	26.49% 8.90% 18.03%	
Building 20, Admin Old Hospital, Building 1 Old Hospital, Building 2C, Admin + basement fitness center Old Hospital, Building 2D Old Hospital, Building 3A, Floors 1&2 admin, Floor 3	10.79% 6.42% 15.68% 11.86%	25.34% 7.06% 17.25% 13.05%	0.24% 1.57% 1.24% 0.35%	13.74% 1.73% 1.36% 0.38%	12.49% 0.25% 1.24% 0.35%	10.55% 7.49% 14.44% 11.52%	26.21% 8.61% 16.61% 13.24%	25.07% 6.78% 15.89% 12.67%	13.47% 1.45% 0.00% 0.00%	10.79% 7.74% 15.68% 11.86%	26.49% 8.90% 18.03% 13.64%	25.34% 7.06% 17.25% 13.05%	13.74% 1.73% 1.36% 0.38%	26.21% 8.61% 16.61% 13.24%	26.49% 8.90% 18.03% 13.64%	
Building 20, Admin Old Hospital, Building 1 Old Hospital, Building 2C, Admin + basement fitness center Old Hospital, Building 2D Old Hospital, Building 3A, Floors 1&2 admin, Floor 3 renovation Old Hospital, Building 3B, Admin + 1st floor clinic	10.79% 6.42% 15.68% 11.86% 11.16%	25.34% 7.06% 17.25% 13.05% 20.54%	0.24% 1.57% 1.24% 0.35% 0.30%	13.74% 1.73% 1.36% 0.38% 8.60%	12.49% 0.25% 1.24% 0.35% 7.82%	10.55% 7.49% 14.44% 11.52% 10.86%	26.21% 8.61% 16.61% 13.24% 21.13%	25.07% 6.78% 15.89% 12.67% 20.21%	13.47% 1.45% 0.00% 0.00% 8.27%	10.79% 7.74% 15.68% 11.86% 11.16%	26.49% 8.90% 18.03% 13.64% 21.47%	25.34% 7.06% 17.25% 13.05% 20.54%	13.74% 1.73% 1.36% 0.38% 8.60%	26.21% 8.61% 16.61% 13.24% 21.13%	26.49% 8.90% 18.03% 13.64% 21.47%	
Building 20, Admin Old Hospital, Building 1 Old Hospital, Building 2C, Admin + basement fitness center Old Hospital, Building 2D Old Hospital, Building 3A, Floors 1&2 admin, Floor 3 renovation	10.79% 6.42% 15.68% 11.86% 11.16% 15.90%	25.34% 7.06% 17.25% 13.05% 20.54% 19.11%	0.24% 1.57% 1.24% 0.35% 0.30% 2.87%	13.74% 1.73% 1.36% 0.38% 8.60% 4.78%	12.49% 0.25% 1.24% 0.35% 7.82% 4.34%	10.55% 7.49% 14.44% 11.52% 10.86% 13.03%	26.21% 8.61% 16.61% 13.24% 21.13% 16.67%	25.07% 6.78% 15.89% 12.67% 20.21% 15.95%	13.47% 1.45% 0.00% 0.00% 8.27% 1.62%	10.79% 7.74% 15.68% 11.86% 11.16% 15.90%	26.49% 8.90% 18.03% 13.64% 21.47% 19.97%	25.34% 7.06% 17.25% 13.05% 20.54% 19.11%	13.74% 1.73% 1.36% 0.38% 8.60% 4.78%	26.21% 8.61% 16.61% 13.24% 21.13% 16.67%	26.49% 8.90% 18.03% 13.64% 21.47% 19.97%	
Building 20, Admin Old Hospital, Building 1 Old Hospital, Building 2C, Admin + basement fitness center Old Hospital, Building 2D Old Hospital, Building 3B, Floors 1&2 admin, Floor 3 renovation Old Hospital, Building 3B, Admin + 1st floor clinic Old Hospital, Building 4 Admin plus food service	10.79% 6.42% 15.68% 11.86% 11.16% 15.90% 6.83%	25.34% 7.06% 17.25% 13.05% 20.54% 19.11% 10.52%	0.24% 1.57% 1.24% 0.35% 0.30% 2.87% 8.12%	13.74% 1.73% 1.36% 0.38% 8.60% 4.78% 11.94%	12.49% 0.25% 1.24% 0.35% 7.82% 4.34% 4.28%	10.55% 7.49% 14.44% 11.52% 10.86% 13.03% 11.86%	26.21% 8.61% 16.61% 13.24% 21.13% 16.67% 16.78%	25.07% 6.78% 15.89% 12.67% 20.21% 15.95% 8.82%	13.47% 1.45% 0.00% 0.00% 8.27% 1.62% 10.24%	10.79% 7.74% 15.68% 11.86% 11.16% 15.90% 13.40%	26.49% 8.90% 18.03% 13.64% 21.47% 19.97% 18.56%	25.34% 7.06% 17.25% 13.05% 20.54% 19.11% 10.52%	13.74% 1.73% 1.36% 0.38% 8.60% 4.78% 11.94%	26.21% 8.61% 16.61% 13.24% 21.13% 16.67% 16.78%	26.49% 8.90% 18.03% 13.64% 21.47% 19.97% 18.56%	
Building 20, Admin Old Hospital, Building 1 Old Hospital, Building 2C, Admin + basement fitness center Old Hospital, Building 2D Old Hospital, Building 3A, Floors 1&2 admin, Floor 3 renovation Old Hospital, Building 3B, Admin + 1st floor clinic Old Hospital, Building 4 Admin plus food service Old Hospital, Building 80, Admin/Control	10.79% 6.42% 15.68% 11.86% 11.16% 15.90% 6.83% 10.85%	25.34% 7.06% 17.25% 13.05% 20.54% 19.11% 10.52% 22.34%	0.24% 1.57% 1.24% 0.35% 0.30% 2.87% 8.12% 3.92%	13.74% 1.73% 1.36% 0.38% 8.60% 4.78% 11.94% 14.71%	12.49% 0.25% 1.24% 0.35% 7.82% 4.34% 4.28% 13.38%	10.55% 7.49% 14.44% 11.52% 10.86% 13.03% 11.86% 6.93%	26.21% 8.61% 16.61% 13.24% 21.13% 16.67% 16.78% 18.84%	25.07% 6.78% 15.89% 12.67% 20.21% 15.95% 8.82% 18.03%	13.47% 1.45% 0.00% 0.00% 8.27% 1.62% 10.24% 10.40%	10.79% 7.74% 15.68% 11.86% 11.16% 15.90% 13.40% 10.85%	26.49% 8.90% 18.03% 13.64% 21.47% 19.97% 18.56% 23.35%	25.34% 7.06% 17.25% 13.05% 20.54% 19.11% 10.52% 22.34%	13.74% 1.73% 1.36% 0.38% 8.60% 4.78% 11.94% 14.71%	26.21% 8.61% 16.61% 13.24% 21.13% 16.67% 16.78% 18.84%	26.49% 8.90% 18.03% 13.64% 21.47% 19.97% 18.56% 23.35%	
Building 20, Admin Old Hospital, Building 1 Old Hospital, Building 2C, Admin + basement fitness center Old Hospital, Building 2D, Floors 182 admin, Floor 3 renovation Old Hospital, Building 3B, Admin + 1st floor clinic Old Hospital, Building 3B, Admin + 1st floor clinic Old Hospital, Building 5 Old Hospital, Building 5 Old Hospital, Building 5 Old Hospital, Building 5	10.79% 6.42% 15.68% 11.86% 11.16% 6.83% 10.85% 2.33%	25.34% 7.06% 17.25% 13.05% 20.54% 19.11% 10.52% 22.34% 12.22%	0.24% 1.57% 1.24% 0.35% 0.30% 2.87% 8.12% 3.92% 0.33%	13.74% 1.73% 1.36% 0.38% 8.60% 4.78% 11.94% 14.71% 10.02%	12.49% 0.25% 1.24% 0.35% 7.82% 4.34% 4.28% 13.38% 9.11%	10.55% 7.49% 14.44% 11.52% 10.86% 13.03% 11.86% 6.93% 2.00%	26.21% 8.61% 16.61% 13.24% 21.13% 16.67% 16.78% 18.84% 12.39%	25.07% 6.78% 15.89% 12.67% 20.21% 15.95% 8.82% 18.03% 11.86%	13.47% 1.45% 0.00% 0.00% 8.27% 1.62% 10.24% 10.40% 9.65%	10.79% 7.74% 15.68% 11.86% 11.16% 15.90% 13.40% 10.85% 2.33%	26.49% 8.90% 18.03% 13.64% 21.47% 19.97% 18.56% 23.35% 12.78%	25.34% 7.06% 17.25% 13.05% 20.54% 19.11% 10.52% 22.34% 12.22%	13.74% 1.73% 1.36% 0.38% 8.60% 4.78% 11.94% 14.71% 10.02%	26.21% 8.61% 16.61% 13.24% 21.13% 16.67% 16.78% 18.84% 12.39%	26.49% 8.90% 18.03% 13.64% 21.47% 19.97% 18.56% 23.35% 12.78%	
Building 20, Admin Old Hospital, Building 1 Old Hospital, Building 2C, Admin + basement fitness center Old Hospital, Building 2D Old Hospital, Building 3B, Aflors 1&22 admin, Floor 3 renovation Old Hospital, Building 3B, Admin + 1st floor clinic Old Hospital, Building 4 Admin plus food service Old Hospital, Building 80, Admin/Control Room/Computers Old Hospital, Building 81 phones	10.79% 6.42% 15.68% 11.86% 15.90% 6.83% 10.85% 2.33% 3.83%	25.34% 7.06% 17.25% 13.05% 20.54% 19.11% 10.52% 22.34% 12.22% 7.37%	0.24% 1.57% 1.24% 0.35% 0.30% 2.87% 8.12% 3.92% 0.33% 0.60%	13.74% 1.73% 1.36% 0.38% 8.60% 4.78% 11.94% 14.71% 10.02% 3.82%	12.49% 0.25% 1.24% 0.35% 7.82% 4.34% 4.28% 13.38% 9.11% 2.99%	10.55% 7.49% 14.44% 11.52% 10.86% 13.03% 11.86% 6.93% 2.00% 4.19%	26.21% 8.61% 16.61% 13.24% 21.13% 16.67% 16.78% 18.84% 12.39% 8.12%	25.07% 6.78% 15.89% 12.67% 20.21% 15.95% 8.82% 18.03% 11.86% 7.24%	13.47% 1.45% 0.00% 0.00% 8.27% 1.62% 10.24% 10.40% 9.65% 3.69%	10.79% 7.74% 15.68% 11.86% 11.16% 13.40% 10.85% 2.33% 4.31%	26.49% 8.90% 18.03% 13.64% 21.47% 19.97% 18.56% 23.35% 12.78% 8.26%	25.34% 7.06% 17.25% 13.05% 20.54% 19.11% 10.52% 22.34% 12.22% 7.37%	13.74% 1.73% 1.36% 0.38% 8.60% 4.78% 11.94% 14.71% 10.02% 3.82%	26.21% 8.61% 16.61% 13.24% 21.13% 16.67% 16.78% 18.84% 12.39% 8.12%	26.49% 8.90% 18.03% 13.64% 21.47% 19.97% 18.56% 23.35% 12.78% 8.26%	
Building 20, Admin Old Hospital, Building 1 Old Hospital, Building 2, Admin + basement fitness center Old Hospital, Building 2D Old Hospital, Building 3A, Floors 1&2 admin, Floor 3 renovation Old Hospital, Building 3B, Admin + 1st floor clinic Old Hospital, Building 3B, Admin / 1st floor clinic Old Hospital, Building 5 Old Hospital, Building 5 Old Hospital, Building 5 Old Hospital, Building 8D, Admin/Control Room/Computers Old Hospital, Building 81 phones Old Hospital, Building 81 phones	10.79% 6.42% 15.68% 11.86% 11.16% 15.90% 6.83% 10.85% 2.33% 3.83% 11.45%	25.34% 7.06% 17.25% 13.05% 20.54% 19.11% 20.52% 22.34% 12.22% 7.37% 12.60%	0.24% 1.57% 1.24% 0.35% 0.30% 2.87% 8.12% 3.92% 0.33% 0.60% 0.36%	13.74% 1.73% 1.36% 0.38% 8.60% 4.78% 11.94% 14.71% 10.02% 3.82% 0.40%	12.49% 0.25% 1.24% 0.35% 7.82% 4.34% 4.28% 13.38% 9.11% 2.99% 0.36%	10.55% 7.49% 14.44% 11.52% 10.86% 13.03% 11.86% 6.93% 2.00% 4.19%	26.21% 8.61% 13.24% 21.13% 16.67% 16.78% 18.84% 12.39% 8.12%	25.07% 6.78% 15.89% 12.67% 20.21% 15.95% 8.82% 18.03% 11.86% 7.24% 12.20%	13.47% 1.45% 0.00% 0.00% 1.62% 10.24% 10.40% 9.65% 3.69% 0.00%	10.79% 7.74% 15.68% 11.86% 11.16% 13.40% 10.85% 2.33% 4.31%	26.49% 8.90% 13.64% 21.47% 19.97% 18.56% 23.35% 12.78% 8.26% 13.17%	25.34% 7.06% 17.25% 13.05% 20.54% 19.11% 10.52% 22.34% 12.22% 7.37% 12.60%	13.74% 1.73% 1.36% 0.38% 8.60% 4.78% 11.94% 14.71% 10.02% 3.82% 0.40%	26.21% 8.61% 16.61% 13.24% 21.13% 16.67% 16.78% 18.84% 12.39% 8.12% 12.76%	26.49% 8.90% 18.03% 13.64% 21.47% 19.97% 18.56% 23.35% 12.78% 8.26% 13.17%	
Building 20, Admin Old Hospital, Building 1 Old Hospital, Building 2C, Admin + basement fitness center Old Hospital, Building 2D Old Hospital, Building 3A, Floors 182 admin, Floor 3 renovation Old Hospital, Building 3B, Admin plus food service Old Hospital, Building 5 Old Hospital, Building 5 Old Hospital, Building 5 Old Hospital, Building 8D, Admin/Control Room/Computers Old Hospital, Building 81 phones Old Hospital, Building 81, AB, 2AA, 3AA Bidg 200 PACOM Center, 70, 705	10.79% 6.42% 15.68% 11.86% 11.16% 15.90% 6.83% 10.85% 2.33% 3.83% 11.45%	25.34% 7.06% 17.25% 13.05% 20.54% 19.11% 10.52% 22.34% 12.22% 7.37% 12.60% 13.81%	0.24% 1.57% 1.24% 0.35% 0.30% 2.87% 8.12% 3.92% 0.33% 0.60% 0.36% 0.58%	13.74% 1.73% 1.36% 0.38% 8.60% 4.78% 11.94% 14.71% 10.02% 3.82% 0.40% 0.64%	12.49% 0.25% 1.24% 0.35% 7.82% 4.34% 4.28% 13.38% 9.11% 2.99% 0.36% 0.26%	10.55% 7.49% 14.44% 11.52% 10.86% 13.03% 11.86% 6.93% 2.00% 4.19% 11.09%	26.21% 8.61% 16.61% 13.24% 21.13% 16.67% 16.78% 18.84% 12.39% 8.12% 12.76% 14.50%	25.07% 6.78% 15.89% 12.67% 20.21% 15.95% 8.82% 18.03% 11.86% 7.24% 12.20%	13.47% 1.45% 0.00% 0.00% 8.27% 1.62% 10.24% 10.40% 9.65% 0.00% 0.35%	10.79% 7.74% 15.68% 11.16% 15.90% 13.40% 10.85% 2.33% 4.31% 11.45%	26.49% 8.90% 18.03% 13.64% 21.47% 19.97% 18.56% 23.35% 12.78% 8.26% 13.17% 14.80%	25.34% 7.06% 17.25% 13.05% 20.54% 19.11% 10.52% 22.34% 12.22% 7.37% 12.60% 13.81%	13.74% 1.73% 1.36% 0.38% 8.60% 4.78% 11.94% 14.71% 10.02% 3.82% 0.40% 0.64%	26.21% 8.61% 16.61% 13.24% 21.13% 16.67% 16.78% 18.84% 12.39% 8.12% 12.76%	26.49% 8.90% 18.03% 13.64% 21.47% 19.97% 18.56% 23.35% 12.78% 8.26% 13.17% 14.80%	
Building 20, Admin Old Hospital, Building 1 Old Hospital, Building 2C, Admin + basement fitness center Old Hospital, Building 2D Old Hospital, Building 3B, Aflors 1&2 admin, Floor 3 renovation Old Hospital, Building 3B, Admin + 1st floor clinic Old Hospital, Building 8D, Admin plus food service Old Hospital, Building 8D, Admin/Control Room/Computers Old Hospital, Building 81 phones Old Hospital, Building 81 phones Old Hospital, Building 81 phones Old Hospital, Building 14, 1B, 2AA, 3AA Bldg 700 PACOM Center, 701, 705 Barracks complex (401-404)	10.79% 6.42% 15.68% 11.86% 11.86% 1.1.86% 1.0.85% 2.33% 3.83% 11.45% 12.55% 62.07%	25.34% 7.06% 17.25% 13.05% 20.54% 19.11% 10.52% 22.34% 12.22% 7.37% 12.60% 13.81% 68.28%	0.24% 1.57% 1.24% 0.35% 0.30% 2.87% 8.12% 3.92% 0.33% 0.60% 0.36% 0.36% 0.36%	13.74% 1.73% 1.36% 0.38% 8.60% 4.78% 11.94% 14.71% 10.02% 3.82% 0.40% 0.64% 67.81%	12.49% 0.25% 1.24% 0.35% 7.82% 4.34% 4.28% 13.38% 9.11% 2.99% 0.36% 6.1.64%	10.55% 7.49% 14.44% 11.52% 10.86% 13.03% 11.86% 6.93% 2.00% 4.19% 11.09% 12.61% 0.43%	26.21% 8.61% 16.61% 13.24% 21.13% 16.67% 16.78% 18.84% 12.39% 8.12% 12.76% 14.50% 0.49%	25.07% 6.78% 15.89% 12.67% 20.21% 15.95% 8.82% 18.03% 11.86% 7.24% 13.52% 0.47%	13.47% 1.45% 0.00% 8.27% 1.62% 10.24% 10.24% 10.24% 10.40% 9.65% 3.69% 0.00% 0.05% 0.00%	10.79% 7.74% 15.68% 11.86% 11.16% 15.90% 13.40% 10.85% 2.33% 4.31% 11.45% 12.87% 62.07%	26.49% 8.90% 18.03% 13.64% 21.47% 19.97% 18.56% 23.35% 12.78% 8.26% 13.17% 14.80% 71.38%	25.34% 7.06% 17.25% 13.05% 20.54% 19.11% 10.52% 22.34% 12.22% 7.37% 12.60% 13.81% 68.28%	13.74% 1.73% 1.36% 0.38% 8.60% 4.78% 11.94% 14.71% 10.02% 3.82% 0.40% 0.64% 67.81%	26.21% 8.61% 16.61% 13.24% 21.13% 16.67% 16.78% 18.84% 12.39% 8.12% 12.76% 0.49%	26.49% 8.90% 18.03% 13.64% 21.47% 19.97% 18.56% 23.35% 12.78% 8.26% 13.17% 14.80% 71.38%	
Building 20, Admin Old Hospital, Building 1 Old Hospital, Building 2C, Admin + basement fitness center Old Hospital, Building 2A, Floors 1&2 admin, Floor 3 renovation Old Hospital, Building 3B, Admin + 1st floor clinic Old Hospital, Building 3B, Admin plus food service Old Hospital, Building 5 Old Hospital, Building 5 Old Hospital, Building 5 Old Hospital, Building 81 phones Old Hospital, Building 81, 1B, 2AA, 3AA Bldg 700 PACOM Center, 701, 705 barracks complex (401-404) Maintenance 8600	10.79% 6.42% 15.68% 11.86% 1.1.66% 15.90% 6.83% 10.85% 2.33% 3.83% 11.45% 12.55% 62.07% 9.62%	25.34% 7.06% 17.25% 13.05% 20.54% 19.11% 10.52% 22.34% 12.22% 7.37% 12.60% 13.81% 68.28% 10.59%	0.24% 1.57% 1.24% 0.35% 0.30% 2.87% 8.12% 3.92% 0.33% 0.60% 0.36% 0.58% 0.66% 0.58% 0.05%	13.74% 1.73% 1.36% 0.38% 8.60% 4.78% 11.94% 14.71% 10.02% 3.82% 0.40% 0.64% 0.64% 0.06%	12.49% 0.25% 1.24% 0.35% 7.82% 4.34% 4.28% 13.38% 9.11% 2.99% 0.36% 0.26% 61.64% 0.00%	10.55% 7.49% 14.44% 11.52% 10.86% 13.03% 11.86% 6.93% 2.00% 4.19% 11.09% 12.61% 0.43% 9.62%	26.21% 8.61% 16.61% 13.24% 21.13% 16.67% 18.84% 12.39% 8.12% 12.76% 14.50% 0.49% 11.07%	25.07% 6.78% 15.89% 12.67% 20.21% 15.95% 8.82% 18.03% 11.86% 7.24% 12.20% 13.52% 0.47% 10.59%	13.47% 1.45% 0.00% 8.27% 1.62% 10.24% 10.24% 10.24% 0.00% 0.35% 0.00% 0.00%	10.79% 7.74% 15.68% 11.86% 11.86% 13.40% 10.85% 2.33% 4.31% 11.45% 12.87% 62.07% 9.62%	26.49% 8.90% 18.03% 13.64% 21.47% 19.97% 18.56% 23.35% 12.78% 8.26% 13.17% 14.80% 71.33% 11.07%	25.34% 7.06% 17.25% 13.05% 20.54% 19.11% 10.52% 22.34% 12.22% 7.37% 12.60% 13.81% 68.28% 10.59%	13.74% 1.73% 1.36% 0.38% 8.60% 4.78% 11.94% 14.71% 10.02% 3.82% 0.64% 0.64% 0.64% 0.00%	26.21% 8.61% 16.61% 13.24% 21.13% 16.67% 16.78% 18.84% 12.39% 8.12% 12.76% 14.50% 0.49% 11.07%	26.49% 8.90% 18.03% 13.64% 21.47% 19.97% 18.56% 23.35% 12.78% 8.26% 13.17% 14.80% 71.38% 11.07%	
Building 20, Admin Old Hospital, Building 1 Old Hospital, Building 2C, Admin + basement fitness center Old Hospital, Building 2D, Old Hospital, Building 2D, Old Hospital, Building 3A, Floors 182 admin, Floor 3 renovation Old Hospital, Building 3B, Admin + 1st floor clinic Old Hospital, Building 5 Old Hospital, Building 5. Old Hospital, Building 5. AAA Building 5. Old Hospital, Building 5. AAA Building 5. Did Hospital, Building 5. AAA Building 5. Did Hospital, Building 5. AAA Building 5. Did Hospital, Buildi	10.79% 6.42% 15.68% 11.86% 11.16% 15.90% 6.83% 10.85% 2.33% 3.83% 11.45% 12.55% 62.07% 9.62% 0.00%	25.34% 7.06% 17.25% 13.05% 20.54% 19.11% 10.52% 22.34% 12.22% 7.37% 12.60% 13.81% 68.28% 0.05% 0.00%	0.24% 1.57% 1.24% 0.35% 2.87% 8.12% 3.92% 0.33% 0.60% 0.36% 0.36% 0.36% 0.36% 0.00% 0.00%	13.74% 1.73% 1.36% 0.38% 8.60% 4.78% 11.94% 14.71% 10.02% 3.82% 0.40% 0.64% 67.81% 0.00%	12.49% 0.25% 1.24% 0.35% 7.82% 4.34% 4.28% 13.38% 9.11% 2.99% 0.36% 0.26% 61.64% 0.00%	10.55% 7.49% 14.44% 11.52% 10.86% 13.03% 13.03% 13.03% 4.19% 11.06% 11.09% 12.61% 0.43% 0.00%	26.21% 8.61% 16.61% 13.24% 21.13% 16.67% 18.84% 12.39% 8.12% 12.76% 14.50% 0.49% 11.07% 0.00%	25.07% 6.78% 15.89% 12.67% 20.21% 15.95% 8.82% 8.82% 18.03% 11.86% 7.24% 12.20% 13.52% 0.47% 0.00%	13.47% 1.45% 0.00% 0.00% 8.27% 1.62% 10.24% 10.24% 10.40% 9.65% 0.00% 0.35% 0.00% 0.00% 0.00%	10.79% 7.74% 15.68% 11.86% 11.86% 13.40% 10.85% 2.33% 4.31% 11.45% 12.87% 62.07% 9.62% 0.00%	26.49% 8.90% 18.03% 13.64% 21.47% 19.97% 18.56% 23.35% 12.78% 8.26% 13.17% 14.80% 71.38% 11.07% 0.00%	25.34% 7.06% 17.25% 13.05% 20.54% 19.11% 22.34% 12.22% 7.37% 12.60% 13.81% 68.28% 0.05% 0.00%	13.74% 1.73% 1.36% 0.38% 8.60% 4.78% 11.94% 14.71% 10.02% 3.82% 0.40% 0.64% 67.81% 0.00%	26.21% 8.61% 16.61% 13.24% 21.13% 16.67% 16.78% 18.84% 12.39% 8.12% 12.76% 14.50% 0.49% 11.07% 0.00%	26.49% 8.90% 18.03% 13.64% 21.47% 19.97% 18.56% 23.35% 12.78% 8.26% 13.17% 14.80% 71.38% 11.07% 0.00%	
Building 20, Admin Old Hospital, Building 1 Old Hospital, Building 2C, Admin + basement fitness center Old Hospital, Building 2D Old Hospital, Building 3A, Floors 1&2 admin, Floor 3 renovation Old Hospital, Building 3B, Admin + 1st floor clinic Old Hospital, Building 8A, Admin plus food service Old Hospital, Building 80, Admin/Control Room/Computers Old Hospital, Building S1, http://www.complex. Old Hospital, Building S1, http://www.complex. Old Hospital, Building S1, http://www.computers Old Hospital, Building S1, http://www.complex. Old Hospital, Building S1, http://wwww.complex. Old Hospital, Building S1, http://www.complex. Old Hospital, B1, http://wwwwwwwwwwwwwwwwwwwwwwwwwwwwwwwwww	10.79% 6.42% 15.68% 11.86% 11.86% 10.85% 2.33% 3.83% 11.45% 12.55% 62.07% 9.62% 0.00%	25.34% 7.06% 17.25% 13.05% 20.54% 19.11% 10.52% 22.34% 12.22% 7.37% 12.60% 13.81% 68.28% 10.59% 0.00% 0.29%	0.24% 1.57% 1.24% 0.35% 0.30% 2.87% 3.92% 0.33% 0.60% 0.58% 61.64% 0.00% 0.00% 0.00%	13.74% 1.73% 1.36% 0.38% 8.60% 4.78% 11.94% 14.71% 10.02% 3.82% 0.40% 0.64% 67.81% 0.00% 0.00% 0.00%	12.49% 0.25% 1.24% 0.35% 7.82% 4.34% 4.28% 13.38% 9.11% 2.99% 0.36% 0.26% 61.64% 0.00% 0.00%	10.55% 7.49% 14.44% 11.52% 10.86% 13.03% 11.86% 6.93% 2.00% 4.10% 11.09% 12.61% 0.43% 9.62% 0.26%	26.21% 8.61% 16.61% 13.24% 21.13% 16.67% 18.84% 12.39% 8.12% 14.50% 0.49% 11.07% 0.30%	25.07% 6.78% 15.89% 12.67% 20.21% 15.95% 8.82% 18.03% 11.86% 7.24% 12.20% 13.52% 0.47% 0.47% 0.00% 0.29%	13.47% 1.45% 0.00% 0.00% 8.27% 1.62% 10.24% 10.24% 0.05% 0.05% 0.00% 0.00% 0.00%	10.79% 7.74% 15.68% 11.86% 11.16% 10.85% 2.33% 4.31% 4.31% 62.07% 9.62% 0.00% 0.26%	26.49% 8.90% 18.03% 13.64% 21.47% 23.35% 23.35% 12.78% 8.26% 13.17% 14.80% 71.38% 11.07% 0.00% 0.30%	25.34% 7.06% 17.25% 13.05% 20.54% 19.11% 10.52% 22.34% 12.22% 7.37% 12.60% 13.81% 68.28% 10.59% 0.00% 0.29%	13.74% 1.73% 1.36% 0.38% 8.60% 4.78% 11.94% 10.02% 3.82% 0.40% 0.64% 67.81% 0.00% 0.00% 0.00%	26.21% 8.61% 16.61% 13.24% 21.13% 16.67% 16.67% 18.84% 8.12% 12.76% 14.50% 0.49% 11.07% 0.00% 0.30%	26.49% 8.90% 18.03% 13.64% 21.47% 19.97% 18.56% 23.35% 23.35% 12.78% 8.26% 13.17% 14.80% 71.38% 11.07% 0.00% 0.30%	
Building 20, Admin Old Hospital, Building 1 Old Hospital, Building 2C, Admin + basement fitness center Old Hospital, Building 2D, Aflors 1&2 admin, Floor 3 renovation Old Hospital, Building 3B, Admin + 1st floor clinic Old Hospital, Building 3B, Admin / Lof floor clinic Old Hospital, Building 5 Old Hospital, Building 5 Old Hospital, Building 5 Old Hospital, Building 81, Admin/Control Room/Computers Old Hospital, Building 81, phones Old Hospital, Phones Old	10.79% 6.42% 15.68% 11.86% 11.16% 15.90% 6.83% 10.85% 2.33% 3.83% 11.45% 2.33% 5.07% 9.62% 0.00% 0.61%	25.34% 7.06% 17.25% 13.05% 20.54% 19.11% 10.52% 22.34% 12.22% 7.37% 12.60% 13.81% 68.28% 10.59% 0.00% 0.67%	0.24% 1.57% 1.24% 0.35% 0.30% 2.87% 8.12% 3.92% 0.33% 0.60% 0.33% 0.60% 0.58% 0.60% 0.58% 0.00% 0.00% 0.00% 15.33%	13.74% 1.73% 1.36% 0.38% 8.60% 4.78% 11.94% 14.71% 10.02% 3.82% 0.40% 0.64% 0.64% 0.00% 0.00% 0.00% 16.87%	12.49% 0.25% 1.24% 0.35% 7.82% 4.34% 4.28% 13.38% 9.11% 2.99% 0.36% 0.26% 61.64% 0.00% 0.00%	10.55% 7.49% 14.44% 11.52% 10.86% 13.03% 11.86% 6.93% 2.00% 4.19% 11.09% 12.61% 9.62% 0.03% 15.95%	26.21% 8.61% 16.61% 13.24% 21.13% 16.67% 16.78% 18.84% 12.39% 8.12% 12.76% 11.07% 0.09% 0.00% 0.30% 18.34%	25.07% 6.78% 15.89% 12.67% 20.21% 15.95% 8.82% 18.03% 11.86% 7.24% 12.20% 11.86% 0.47% 0.47% 0.67%	13.47% 1.45% 0.00% 0.00% 8.27% 1.62% 10.24% 10.40% 9.65% 3.69% 0.00% 0.00% 0.00% 0.00% 16.87%	10.79% 7.74% 15.68% 11.86% 11.86% 13.40% 10.85% 2.33% 4.31% 11.45% 2.33% 62.07% 9.62% 0.00% 0.26% 15.95%	26.49% 8.90% 18.03% 13.64% 21.47% 19.97% 18.56% 23.35% 12.78% 8.26% 13.17% 14.80% 71.38% 11.07% 0.00% 0.30% 18.34%	25.34% 7.06% 17.25% 13.05% 20.54% 19.11% 10.52% 22.34% 12.22% 7.37% 12.60% 13.81% 68.28% 10.59% 0.00% 0.67%	13.74% 1.73% 1.36% 0.38% 8.60% 4.78% 11.94% 14.71% 10.02% 3.82% 0.40% 0.64% 0.64% 0.00% 0.00% 0.00% 16.87%	26.21% 8.61% 16.61% 13.24% 21.13% 16.67% 16.78% 18.84% 12.39% 8.12% 0.49% 11.07% 0.00% 0.30% 18.34%	26.49% 8.90% 18.03% 13.64% 21.47% 19.97% 18.56% 23.35% 12.78% 8.26% 13.17% 14.80% 71.38% 11.07% 0.00% 0.30% 18.34%	
Building 20, Admin Old Hospital, Building 1 Old Hospital, Building 2C, Admin + basement fitness center Old Hospital, Building 2A, Admin + basement fitness renovation Old Hospital, Building 3A, Floors 182 admin, Floor 3 renovation Old Hospital, Building 3B, Admin + 1st floor clinic Old Hospital, Building 8A, Admin plus food service Old Hospital, Building 8D, Admin/Control Room/Computers Old Hospital, Building 81, Abnes Old Hospital, Building 81, AB, 2AA, 3AA Bidg 700 PACOM Center, 701, 705 barracks complex (401-404) Maintenance B600 UPS Building 602 Fire Station B612 Everything else NCC Club, B500	10.79% 6.42% 15.68% 11.86% 13.86% 10.85% 2.33% 10.85% 2.33% 3.83% 10.85% 2.33% 5.86%	25.34% 7.06% 17.25% 13.05% 20.54% 19.11% 10.52% 22.34% 12.22% 7.37% 12.60% 13.81% 68.28% 10.59% 0.00% 0.29% 0.67% 27.46%	0.24% 1.57% 1.24% 0.35% 2.87% 8.12% 3.92% 0.33% 0.60% 0.58% 61.64% 0.00% 0.00% 0.00% 1.51%	13.74% 1.73% 1.36% 0.38% 8.60% 4.78% 11.94% 14.71% 10.02% 3.82% 0.40% 0.64% 67.81% 0.00% 0.00% 16.87% 22.67%	12.49% 0.25% 1.24% 0.35% 7.82% 4.34% 4.28% 13.38% 9.11% 2.99% 0.36% 0.26% 61.64% 0.00% 0.00% 0.00% 0.00%	10.55% 7.49% 14.44% 11.52% 10.86% 13.03% 11.86% 6.93% 2.00% 4.19% 11.09% 12.61% 0.43% 9.62% 0.00% 0.26% 13.95% 4.36%	26.21% 8.61% 13.24% 21.13% 16.67% 16.67% 18.84% 12.39% 8.12% 12.76% 14.50% 0.49% 11.07% 0.00% 0.30% 18.34% 26.98%	25.07% 6.78% 15.89% 12.67% 20.21% 15.95% 8.82% 11.86% 7.24% 13.52% 0.47% 0.47% 0.00% 0.06% 25.80%	13.47% 1.45% 0.00% 0.00% 8.27% 1.62% 10.24% 10.24% 10.40% 9.65% 0.00% 0.35% 0.00% 0.	10.79% 7.74% 15.68% 11.86% 13.40% 10.85% 2.33% 4.31% 11.45% 12.87% 62.07% 9.62% 0.00% 0.26% 15.95% 5.86%	26.49% 8.90% 18.03% 13.64% 21.47% 19.97% 18.56% 23.35% 12.78% 8.26% 13.17% 14.80% 71.38% 11.07% 0.00% 0.30% 18.34% 28.71%	25.34% 7.06% 17.25% 13.05% 20.54% 19.11% 10.52% 22.34% 12.22% 7.37% 12.60% 13.81% 68.28% 10.59% 0.00% 0.29% 0.67% 27.46%	13.74% 1.73% 1.36% 0.38% 8.60% 4.78% 11.94% 14.71% 10.02% 3.82% 0.40% 0.64% 0.64% 0.00% 0.0% 0.00%	26.21% 8.61% 16.61% 13.24% 21.13% 16.67% 16.78% 18.84% 12.39% 8.12% 8.12% 12.76% 14.50% 0.49% 11.07% 0.00% 0.30% 13.834% 26.98%	26.49% 8.90% 18.03% 13.64% 21.47% 19.97% 18.56% 23.35% 12.78% 8.26% 13.17% 14.80% 71.38% 11.07% 0.00% 0.30% 18.34% 28.71%	
Building 20, Admin Old Hospital, Building 1 Old Hospital, Building 2, Admin + basement fitness center Old Hospital, Building 2A, Floors 1&2 admin, Floor 3 renovation Old Hospital, Building 3A, Floors 1&2 admin, Floor 3 renovation Old Hospital, Building 3B, Admin + 1st floor clinic Old Hospital, Building 5 Old Hospital, Building 5 Differ Station B612 Everything else NCO Club, B500 B601 Police Station	10.79% 6.42% 15.68% 11.86% 11.86% 10.85% 2.33% 3.83% 10.85% 2.33% 5.207% 9.62% 0.00% 0.26% 0.61% 5.61% 0.00%	25.34% 7.06% 17.25% 13.05% 20.54% 19.11% 10.52% 22.34% 12.22% 7.37% 12.22% 13.81% 68.28% 10.59% 0.00% 0.29% 0.67% 27.46% 0.00%	0.24% 1.57% 1.24% 0.35% 2.87% 8.12% 3.92% 0.33% 0.60% 0.58% 61.64% 0.00% 0.00% 0.00% 0.00%	13.74% 1.73% 1.36% 0.38% 4.78% 11.94% 14.71% 10.02% 3.82% 0.64% 67.81% 0.00% 0.00% 0.00% 16.87% 22.67% 0.00%	12.49% 0.25% 1.24% 0.35% 7.82% 4.34% 4.28% 9.11% 2.99% 0.26% 6.1.64% 0.00% 0.00% 0.00% 0.00%	10.55% 7.49% 14.44% 11.52% 10.86% 13.03% 11.86% 6.93% 2.00% 4.19% 12.61% 0.43% 9.62% 0.26% 15.95% 4.35% 0.00%	26.21% 8.61% 13.24% 21.13% 16.67% 16.67% 18.84% 12.39% 14.50% 0.49% 14.50% 0.49% 0.30% 18.34% 26.93% 0.00%	25.07% 6.78% 15.89% 12.67% 20.21% 15.95% 8.82% 18.03% 11.86% 7.24% 13.52% 0.47% 13.52% 0.47% 0.67% 0.29% 0.67% 0.00%	13.47% 1.45% 0.00% 8.27% 1.62% 10.24% 10.24% 9.65% 3.69% 0.00% 0.35% 0.00% 0.35% 0.00% 0.0	10.79% 7.74% 15.68% 11.86% 11.86% 13.40% 13.40% 2.33% 4.31% 12.87% 62.07% 9.62% 0.00% 0.26% 0.26% 0.00%	26.49% 8.90% 18.03% 13.64% 21.47% 19.97% 18.56% 23.35% 12.78% 8.26% 13.17% 14.80% 71.38% 11.07% 0.00% 0.30% 18.34% 28.71% 0.00%	25.34% 7.06% 17.25% 13.05% 20.54% 19.11% 10.52% 22.34% 12.22% 7.37% 12.22% 13.81% 68.28% 10.59% 0.00% 0.29% 0.67% 27.46% 0.00%	13.74% 1.73% 1.36% 0.38% 4.78% 11.94% 14.94% 14.71% 10.02% 3.82% 0.00% 0.64% 67.81% 0.00% 0.00% 0.00%	26.21% 8.61% 16.61% 13.24% 21.13% 16.67% 16.67% 18.84% 12.39% 8.12% 14.50% 0.49% 14.50% 0.49% 14.50% 0.30% 18.34% 26.98% 0.00%	26.49% 8.90% 18.03% 13.64% 21.47% 19.97% 18.56% 23.35% 12.78% 8.26% 13.17% 14.80% 71.38% 11.07% 0.00% 0.30% 18.34% 28.71% 0.00%	
Building 20, Admin Old Hospital, Building 1 Old Hospital, Building 2C, Admin + basement fitness center Old Hospital, Building 2A, Admin + basement fitness renovation Old Hospital, Building 3A, Floors 182 admin, Floor 3 renovation Old Hospital, Building 3B, Admin + 1st floor clinic Old Hospital, Building 8A, Admin plus food service Old Hospital, Building 8D, Admin/Control Room/Computers Old Hospital, Building 81, Abnes Old Hospital, Building 81, AB, 2AA, 3AA Bidg 700 PACOM Center, 701, 705 barracks complex (401-404) Maintenance B600 UPS Building 602 Fire Station B612 Everything else NCC Club, B500	10.79% 6.42% 15.68% 11.86% 13.86% 10.85% 2.33% 10.85% 2.33% 3.83% 10.85% 2.33% 5.86%	25.34% 7.06% 17.25% 13.05% 20.54% 19.11% 10.52% 22.34% 12.22% 7.37% 12.60% 13.81% 68.28% 10.59% 0.00% 0.29% 0.67% 27.46%	0.24% 1.57% 1.24% 0.35% 2.87% 8.12% 3.92% 0.33% 0.60% 0.58% 61.64% 0.00% 0.00% 0.00% 1.51%	13.74% 1.73% 1.36% 0.38% 8.60% 4.78% 11.94% 14.71% 10.02% 3.82% 0.40% 0.64% 67.81% 0.00% 0.00% 16.87% 22.67%	12.49% 0.25% 1.24% 0.35% 7.82% 4.34% 4.28% 13.38% 9.11% 2.99% 0.36% 0.26% 61.64% 0.00% 0.00% 0.00% 0.00%	10.55% 7.49% 14.44% 11.52% 10.86% 13.03% 11.86% 6.93% 2.00% 4.19% 11.09% 12.61% 0.43% 9.62% 0.00% 0.26% 13.95% 4.36%	26.21% 8.61% 13.24% 21.13% 16.67% 16.67% 18.84% 12.39% 8.12% 12.76% 14.50% 0.49% 11.07% 0.00% 0.30% 18.34% 26.98%	25.07% 6.78% 15.89% 12.67% 20.21% 15.95% 8.82% 11.86% 7.24% 13.52% 0.47% 0.47% 0.00% 0.06% 25.80%	13.47% 1.45% 0.00% 0.00% 8.27% 1.62% 10.24% 10.24% 10.40% 9.65% 0.00% 0.35% 0.00% 0.	10.79% 7.74% 15.68% 11.86% 13.40% 10.85% 2.33% 4.31% 11.45% 12.87% 62.07% 9.62% 0.00% 0.26% 15.95% 5.86%	26.49% 8.90% 18.03% 13.64% 21.47% 19.97% 18.56% 23.35% 12.78% 8.26% 13.17% 14.80% 71.38% 11.07% 0.00% 0.30% 18.34% 28.71%	25.34% 7.06% 17.25% 13.05% 20.54% 19.11% 10.52% 22.34% 12.22% 7.37% 12.60% 13.81% 68.28% 10.59% 0.00% 0.29% 0.67% 27.46%	13.74% 1.73% 1.36% 0.38% 8.60% 4.78% 11.94% 14.71% 10.02% 3.82% 0.40% 0.64% 0.64% 0.00% 0.0% 0.00%	26.21% 8.61% 16.61% 13.24% 21.13% 16.67% 16.78% 18.84% 12.39% 8.12% 8.12% 12.76% 14.50% 0.49% 11.07% 0.00% 0.30% 13.834% 26.98%	26.49% 8.90% 18.03% 13.64% 21.47% 19.97% 18.56% 23.35% 12.78% 8.26% 13.17% 14.80% 71.38% 11.07% 0.00% 0.30% 18.34% 28.71%	

Appendix C. Hourly Baseline Energy Demand and Energy Efficiency Combination Energy Savings

This appendix provides the baseline energy demand by hour and the associated energy savings for each EE combination considered for the buildings analyzed on Camp Smith. All units are kWh.

	1 Building 20, A	dmin																													_
	Demand (kW		ay perhou	100 watt b	ulb equi	velant																									_
	1 2,640,426	723	4.0 301.42	3014																											
t	Baseline	1 W	2 3	E H	5	- 1	7 NL	8 WE W	9 H WC	10 1 LE		13 LC			16 HC	17 WLE	18 WLH \	19 WLC	20 WEH \	21 NEC W	22 HC LE	23 H LEC	24	25 FH0	26	27 LEH W	28 VLEC	29	30 WEHC LI	31	32 EHC
· ·	1 150.		0.4 15.9		0.0	18.5	16.3			18.8 15.					18.5	16.3	16.3	38.2	0.4	20.7	18.8	15.9	39.5	37.8	20.3	16.3	39.9	38.2	20.7		39.9
	2 150.		0.4 15.9		0.0	18.5	16.3	0.4		18.8 15.		37.8			18.5	16.3	16.3	38.2	0.4	20.7	18.8	15.9	39.5	37.8	20.3	16.3	39.9	38.2	20.7	39.5	39.9
	3 150. 4 150.		0.4 15.9		0.0	18.5 18.5	16.3 16.3	0.4		18.8 15. 18.8 15.		37.8 37.8			18.5 18.5	16.3 16.3	16.3 16.3	38.2 38.2	0.4	20.7	18.8 18.8	15.9 15.9	39.5 39.5	37.8	20.3 20.3	16.3 16.3	39.9 39.9	38.2 38.2	20.7	39.5 39.5	39.9 39.9
	4 150. 5 150		0.4 15.9		0.0	18.5	16.3	0.4		18.8 15. 18.8 15		37.8			18.5	16.3	16.3	38.2	0.4	20.7	18.8	15.9	39.5	37.8	20.3	16.3	39.9	38.2	20.7	39.5	39.9
	6 301.	4	0.7 31.8		0.0	36.9	32.5	0.7	0.7	37.6 31.	31.8	75.6	0.0		36.9	32.5	32.5	76.4	0.7	41.4	37.6	31.8	79.0	75.6	40.6	32.5	79.8	76.4	41.4	79.0	79.8
	7 301.		0.7 31.8		0.0	36.9	32.5			37.6 31.		75.6			36.9	32.5	32.5	76.4	0.7	41.4	37.6	31.8	79.0	75.6	40.6	32.5	79.8	76.4	41.4	79.0	79.8
	8 301. 9 301.		0.7 31.8		0.0	36.9 36.9	32.5 32.5	0.7		37.6 31. 37.6 31.		75.6			36.9 36.9	32.5 32.5	32.5 32.5	76.4 76.4	0.7	41.4 41.4	37.6 37.6	31.8 31.8	79.0 79.0	75.6 75.6	40.6 40.6	32.5 32.5	79.8 79.8	76.4 76.4	41.4 41.4	79.0 79.0	79.8 79.8
1			0.7 31.8		0.0	36.9 55.4	32.5 48.8	0.7		37.6 31. 56.5 47.		113.3			36.9 55.4	32.5 48.8	32.5 48.8	76.4	1.1	41.4 62.1	56.5			75.6 113.3	40.6	32.5 48.8	79.8 119.8	76.4	41.4		79.8 119.8
1			1.1 47.7		0.0	55.4	48.8			56.5 47.		113.3			55.4	48.8	48.8	114.6	1.1	62.1	56.5				60.9	48.8	119.8	114.6	62.1		119.8
1			1.1 47.7		0.0	55.4	48.8			56.5 47.		113.3			55.4	48.8	48.8	114.6	1.1	62.1	56.5			113.3	60.9	48.8	119.8	114.6	62.1		119.8
1			1.1 47.7 1.1 47.7	0.0	0.0	55.4 55.4	48.8	1.1		56.5 47. 56.5 47		113.3	0.0		55.4 55.4	48.8	48.8	114.6 114.6	1.1	62.1	56.5			113.3 113.3	60.9 60.9	48.8	119.8 119.8	114.6 114.6	62.1		119.8 119.8
1			1.1 47.7		0.0	55.4	48.8	1.1		56.5 47.		113.3			55.4	48.8	48.8	114.0	1.1	62.1	56.5			113.3	60.9	48.8	119.8	114.6	62.1		119.8
1			1.1 47.7	0.0	0.0	55.4	48.8	1.1		56.5 47.		113.3		60.9	55.4	48.8	48.8	114.6	1.1	62.1	56.5		118.5	113.3	60.9	48.8	119.8	114.6	62.1	118.5	119.8
1			1.1 47.7		0.0	55.4	48.8			56.5 47.		113.3			55.4	48.8	48.8	114.6	1.1	62.1	56.5			113.3	60.9	48.8	119.8	114.6	62.1		119.8
1			0.7 31.8 0.7 31.8		0.0	36.9 36.9	32.5 32.5	0.7		37.6 31. 37.6 31.		75.6			36.9 36.9	32.5 32.5	32.5 32.5	76.4 76.4	0.7	41.4	37.6 37.6	31.8 31.8	79.0 79.0	75.6 75.6	40.6	32.5 32.5	79.8 79.8	76.4 76.4	41.4	79.0 79.0	79.8 79.8
2			0.7 31.8		0.0	36.9	32.5	0.7		37.6 31.		75.6			36.9	32.5	32.5	76.4	0.7	41.4	37.6	31.8	79.0	75.6	40.6	32.5	79.8	76.4	41.4	79.0	79.8
2			0.7 31.8		0.0	36.9	32.5	0.7		37.6 31.		75.6			36.9	32.5	32.5	76.4	0.7	41.4	37.6	31.8	79.0	75.6	40.6	32.5	79.8	76.4	41.4	79.0	79.8
2			0.4 15.9		0.0	18.5	16.3	0.4		18.8 15.		37.8			18.5	16.3	16.3	38.2	0.4	20.7	18.8	15.9	39.5	37.8	20.3	16.3	39.9	38.2	20.7	39.5	39.9
2			0.4 15.9		0.0	18.5 18.5	16.3 16.3			18.8 15. 18.8 15.		37.8			18.5 18.5	16.3 16.3	16.3 16.3	38.2 38.2	0.4	20.7	18.8 18.8	15.9 15.9	39.5 39.5	37.8 37.8	20.3	16.3 16.3	39.9 39.9	38.2 38.2	20.7		39.9 39.9
	Dld Hospital, B			0.0	5.0	20.5	20.3	0.4			13.5	57.0	0.0	10.5	10.5	10.3			0.4												
	Demand (kWl p				equivela	ant																									
2	1,139,598	3122.2	130.09	1301	5	6	7	8	9 1	0 11	12	13	14	15	16	17	18	19	20	21	22	23	24	25	26	27	28	29	30	31	32
t	aseline V	v 1	N E	4 M	c	6 WL	/ WE	8 WH	9 1 WC	LE L		13 Eł										23 LEC	24 LHC	25 EHC					SU NEHC LE		.EHC
1	65.0	0.2	4.0	0.9	0.0	0.0	4.2	1.0	0.2 0.	2 4.9	4.0	4.4	0.9	0.9	0.0	5.0	4.2	4.6	1.0	1.1	0.2	4.9	5.6	4.4	0.9	5.0	5.8	4.6	1.1	5.6	5.8
2	65.0	0.2	4.0			0.0	4.2		0.2 0.		4.0	4.4	0.9	0.9	0.0	5.0	4.2	4.6	1.0	1.1	0.2	4.9	5.6	4.4	0.9	5.0	5.8	4.6	1.1	5.6	5.8
3	65.0 65.0	0.2	4.0		0.0	0.0	4.2		0.2 0.		4.0	4.4	0.9	0.9	0.0	5.0 5.0	4.2	4.6	1.0	1.1	0.2	4.9 4.9	5.6 5.6	4.4	0.9	5.0 5.0	5.8 5.8	4.6	1.1	5.6 5.6	5.8 5.8
5	65.0	0.2	4.0			0.0	4.2		0.2 0.		4.0	4.4	0.9	0.9	0.0	5.0	4.2	4.6	1.0	1.1	0.2	4.9	5.6	4.4	0.9	5.0	5.8	4.6	1.1	5.6	5.8
6	130.1	0.3	8.0	1.7	0.0	0.0	8.4	2.0	0.3 0.	3 9.7	8.0	8.8	1.7	1.9	0.0	10.1	8.4	9.2	2.0	2.3	0.3	9.7	11.2	8.8	1.9	10.1	11.6	9.2	2.3	11.2	11.6
7	130.1	0.3	8.0			0.0	8.4		0.3 0.		8.0	8.8	1.7	1.9	0.0	10.1	8.4	9.2	2.0	2.3	0.3		11.2	8.8	1.9	10.1	11.6	9.2	2.3		11.6
8	130.1 130.1	0.3	8.0 8.0			0.0	8.4 8.4		0.3 0. 0.3 0.		8.0 8.0	8.8 8.8	1.7	1.9	0.0	10.1	8.4 8.4	9.2 9.2	2.0	2.3	0.3		11.2 11.2	8.8 8.8	1.9	10.1 10.1	11.6 11.6	9.2 9.2	2.3		11.6 11.6
10	195.1	0.5	12.0				12.5		0.5 0.		12.0	13.2	2.6	2.8	0.0	15.1	12.5	13.8	3.1	3.4			16.8	13.2	2.8	15.1	17.4	13.8	3.4		17.4
11	195.1	0.5	12.0				12.5		0.5 0.		12.0	13.2	2.6	2.8	0.0	15.1	12.5	13.8	3.1	3.4	0.5		16.8	13.2	2.8	15.1	17.4	13.8	3.4	16.8	17.4
12	195.1	0.5	12.0				12.5		0.5 0.		12.0	13.2	2.6	2.8	0.0	15.1	12.5	13.8	3.1	3.4	0.5		16.8	13.2	2.8	15.1	17.4	13.8	3.4		17.4
13 14	195.1 195.1	0.5	12.0 12.0				12.5 12.5		0.5 0.		12.0 12.0	13.2 13.2	2.6	2.8	0.0	15.1 15.1	12.5 12.5	13.8 13.8	3.1 3.1	3.4 3.4	0.5		16.8 16.8	13.2 13.2	2.8	15.1 15.1	17.4 17.4	13.8 13.8	3.4 3.4	16.8 16.8	17.4 17.4
14	195.1	0.5	12.0				12.5		0.5 0.		12.0	13.2	2.6	2.8	0.0	15.1	12.5	13.8	3.1	3.4				13.2	2.8	15.1	17.4	13.8	3.4		17.4
16	195.1	0.5	12.0				12.5		0.5 0.		12.0	13.2	2.6	2.8	0.0	15.1	12.5	13.8	3.1	3.4				13.2	2.8	15.1	17.4	13.8	3.4		17.4
17	195.1 130.1	0.5	12.0 8.0			0.0	12.5 8.4		0.5 0.		12.0 8.0	13.2 8.8	2.6	2.8	0.0	15.1 10.1	12.5 8.4	13.8 9.2	3.1	3.4	0.5		16.8 11.2	13.2 8.8	2.8	15.1 10.1	17.4 11.6	13.8 9.2	3.4	16.8 11.2	17.4
18	130.1	0.3	8.0			0.0	8.4		0.3 0.		8.0	8.8	1.7	1.9	0.0	10.1	8.4	9.2	2.0	2.3	0.3		11.2	8.8	1.9	10.1	11.6	9.2	2.3		11.6
20	130.1	0.3	8.0			0.0	8.4		0.3 0.		8.0	8.8	1.7	1.9	0.0	10.1	8.4	9.2	2.0	2.3	0.3		11.2	8.8	1.9	10.1	11.6	9.2	2.3	11.2	11.6
21	130.1	0.3	8.0			0.0	8.4		0.3 0.		8.0	8.8	1.7	1.9	0.0	10.1	8.4	9.2	2.0	2.3	0.3		11.2	8.8	1.9	10.1	11.6	9.2	2.3		11.6
22	65.0	0.2	4.0			0.0	4.2		0.2 0.		4.0	4.4	0.9	0.9	0.0	5.0	4.2	4.6	1.0	1.1	0.2	4.9	5.6	4.4	0.9	5.0	5.8	4.6	1.1	5.6	5.8
23	65.0 65.0	0.2	4.0		0.0	0.0	4.2		0.2 0. 0.2 0.		4.0	4.4 4.4	0.9	0.9	0.0	5.0 5.0	4.2 4.2	4.6 4.6	1.0	1.1	0.2	4.9 4.9	5.6 5.6	4.4 4.4	0.9	5.0 5.0	5.8 5.8	4.6 4.6	1.1	5.6 5.6	5.8 5.8
	Old Hospital, B							1.0		3			0.5	0.5	0.0	5.0		4.0	1.0		5.2					5.0	5.0			5.0	5.0
	Demand (kWI p				equivela	ant																									
3	541,644	1484.0	61.83	618		6	7	0	9 1	0 11	12	13	14	15	16	17	18	19	20	21	22	23	24	25	26	27	28	29	30	31	32
t	Baseline V	v í	/H E	L	c	WL	WE	WH	WC	LE L		EI		HC	w			LC W				LEC	LHC	EHC	WL						EHC
1	30.9	0.4	4.5			0.0	4.8	0.4	0.4 0.	4 4.5	4.5	4.9	0.0	0.0	0.0	4.8	4.8	5.3	0.4	0.4	0.4	4.5	5.1	4.9	0.0	4.8	5.6	5.3	0.4	5.1	5.6
2	30.9 30.9	0.4	4.5 4.5			0.0	4.8 4.8		0.4 0.		4.5 4.5	4.9 4.9	0.0	0.0	0.0	4.8 4.8	4.8 4.8	5.3 5.3	0.4	0.4	0.4	4.5 4.5	5.1 5.1	4.9 4.9	0.0	4.8 4.8	5.6 5.6	5.3 5.3	0.4	5.1 5.1	5.6 5.6
4	30.9	0.4	4.5			0.0	4.8		0.4 0.		4.5	4.9	0.0	0.0	0.0	4.8	4.8	5.3	0.4	0.4	0.4	4.5	5.1	4.9	0.0	4.8	5.6	5.3	0.4	5.1	5.6
5	30.9	0.4	4.5	0.0	0.0	0.0	4.8	0.4	0.4 0.	4 4.5	4.5	4.9	0.0	0.0	0.0	4.8	4.8	5.3	0.4	0.4	0.4	4.5	5.1	4.9	0.0	4.8	5.6	5.3	0.4	5.1	5.6
6	61.8	0.8	8.9			0.0	9.7		0.8 0.		8.9	9.8	0.0	0.0	0.0	9.7	9.7	10.7	0.8	0.8	0.8		10.3	9.8	0.0	9.7	11.1	10.7	0.8	10.3	11.1
7	61.8 61.8	0.8	8.9 8.9			0.0	9.7 9.7		0.8 0. 0.8 0.		8.9 8.9	9.8 9.8	0.0	0.0	0.0	9.7 9.7	9.7 9.7	10.7 10.7	0.8	0.8	0.8		10.3 10.3	9.8 9.8	0.0	9.7 9.7	11.1	10.7	0.8	10.3 10.3	11.1
8	61.8	0.8	8.9			0.0	9.7		0.8 0.		8.9	9.8	0.0	0.0	0.0	9.7	9.7	10.7	0.8	0.8	0.8		10.3 10.3	9.8	0.0	9.7	11.1	10.7	0.8		11.1
10	92.7	1.1	13.4	0.0	0.0	0.0	14.5	1.1	1.1 1.	1 13.4	13.4	14.7	0.0	0.0	0.0	14.5	14.5	16.0	1.1	1.3	1.1	13.4	15.4	14.7	0.0	14.5	16.7	16.0	1.3	15.4	16.7
11	92.7	1.1	13.4				14.5		1.1 1.		13.4	14.7	0.0	0.0	0.0	14.5	14.5	16.0	1.1	1.3	1.1		15.4	14.7	0.0	14.5	16.7	16.0	1.3	15.4	16.7
12	92.7 92.7	1.1	13.4 13.4				14.5 14.5		1.1 1. 1.1 1.		13.4 13.4	14.7 14.7	0.0	0.0	0.0	14.5 14.5	14.5 14.5	16.0 16.0	1.1	1.3				14.7 14.7	0.0	14.5 14.5	16.7 16.7	16.0 16.0	1.3	15.4 15.4	16.7 16.7
13	92.7	1.1	13.4				14.5		1.1 1.		13.4	14.7	0.0	0.0	0.0	14.5	14.5	16.0	1.1	1.3	1.1		15.4	14.7	0.0	14.5	16.7	16.0	1.3	15.4	16.7
15	92.7	1.1	13.4	0.0	0.0	0.0	14.5	1.1	1.1 1.	1 13.4	13.4	14.7	0.0	0.0	0.0	14.5	14.5	16.0	1.1	1.3	1.1	13.4	15.4	14.7	0.0	14.5	16.7	16.0	1.3	15.4	16.7
16	92.7	1.1	13.4				14.5		1.1 1.		13.4	14.7	0.0	0.0	0.0	14.5	14.5	16.0	1.1	1.3	1.1		15.4	14.7	0.0	14.5	16.7	16.0	1.3	15.4	16.7
17	92.7 61.8	1.1	13.4 8.9			0.0	14.5 9.7		1.1 1. 0.8 0.		13.4 8.9	14.7 9.8	0.0	0.0	0.0	14.5 9.7	14.5 9.7	16.0 10.7	1.1	1.3	1.1 0.8		15.4 10.3	14.7 9.8	0.0	14.5 9.7	16.7 11.1	16.0 10.7	1.3 0.8	15.4 10.3	16.7 11.1
18	61.8	0.8	8.9			0.0	9.7		0.8 0.		8.9	9.8	0.0	0.0	0.0	9.7	9.7	10.7	0.8	0.8	0.8		10.3	9.8	0.0	9.7	11.1	10.7	0.8		11.1
20	61.8	0.8	8.9	0.0	0.0	0.0	9.7	0.8	0.8 0.	8 8.9	8.9	9.8	0.0	0.0	0.0	9.7	9.7	10.7	0.8	0.8	0.8	8.9	10.3	9.8	0.0	9.7	11.1	10.7	0.8	10.3	11.1
21	61.8	0.8	8.9			0.0	9.7		0.8 0.		8.9	9.8	0.0	0.0	0.0	9.7	9.7	10.7	0.8	0.8	0.8		10.3	9.8	0.0	9.7	11.1	10.7	0.8		11.1
22	30.9 30.9	0.4	4.5			0.0	4.8		0.4 0.		4.5	4.9 4.9	0.0	0.0	0.0	4.8	4.8 4.8	5.3 5.3	0.4	0.4	0.4	4.5	5.1 5.1	4.9 4.9	0.0	4.8	5.6 5.6	5.3 5.3	0.4	5.1 5.1	5.6 5.6
23	30.9	0.4	4.5			0.0	4.8		0.4 0. 0.4 0.		4.5	4.9	0.0	0.0	0.0	4.8	4.8	5.3	0.4	0.4	0.4	4.5	5.1	4.9	0.0	4.8	5.6	5.3	0.4	5.1	5.6
										-													-								

| | 4 Old Hospital,

 | |

 | att bulb equivel

 | ant

 | |
 |
 |
 |

 |
 |
 |
 |
 |
 | |
 | | |
 | |
 | | | |

--
---|--
--

--
--
--
---|--
--
--|--
--

--
--
--

--
--
--

--
--|--|---

---	--	--
--	---	

 | 1376.2 | 57.34 5

 | 73

 |

 | | 0 10
 |
 |
 |

 |
 |
 | 10
 | 10 00
 |
 | |
 | | |
 | |
 | | | |
| t | 1
Baseline

 | 2
W | 3
H E

 | 4 5
N C

 | 6 7
WL

 | 8
WE WH | 9 10
WC
 | 11
LE LH
 | 12
LC
 | 13 14
EH I

 | 15
C HC
 | 16 17
WLE
 | 18
VLH WLC
 | 19 20
WEH
 | 21
NEC WHC
 | 22 23
LEH L | 24
.EC L
 | 25
.HC E | 26
HC W | 27
IEH W
 | 28
/LEC V | 29
NLHC V
 | 30
VEHC LE | 31
HC WL | 32
LEHC |
| | 1 28.7
2 28.7

 | |

 | 0.0 0.0

 | 0.0 3.4

 | | 0.1 0.1
 | 3.3
3.3
 |
 | 3.6 0.0
3.6 0.0

 | 0.0
 | 0.0 3.4
 |
 | 3.7 0.1
3.7 0.1
 |
 | .1 3.3 | 3.8
 | 3.6
3.6 | 0.0 | 3.4
3.4
 | 3.9
3.9 | 3.7
 | 0.1 | 3.8
3.8 | 3.9
3.9 |
| | 2 28.7

 | 0.1 |

 | 0.0 0.0

 | 0.0 3.4

 | | 0.1 0.1
0.1 0.1
 | 3.3
 |
 | 3.6 0.0
3.6 0.0

 | 0.0
 | 0.0 3.4
 |
 | 3.7 0.1
3.7 0.1
 |
 | .1 3.3 | 3.8
3.8
 | 3.6 | 0.0 | 3.4
 | 3.9 | 3.7
3.7
 | 0.1 | 3.8 | 3.9 |
| | 4 28.7
5 28.7

 | 0.1 |

 | 0.0 0.0

 | 0.0 3.4

 | | 0.1 0.1 0.1 0.1
 | 3.3
3.3
 |
 | 3.6 0.0
3.6 0.0

 | 0.0
 | 0.0 3.4
 |
 | 3.7 0.1
3.7 0.1
 |
 | .1 3.3
.1 3.3 | 3.8
3.8
 | 3.6
3.6 | 0.0 | 3.4
3.4
 | 3.9
3.9 | 3.7
3.7
 | 0.1 | 3.8
3.8 | 3.9
3.9 |
| | 6 57.3

 | |

 | 0.0 0.0

 | 0.0 6.8

 | | 0.2 0.2
 | 6.6
 |
 | 7.3 0.0

 | 0.0
 | 0.0 5.4
 |
 | 7.5 0.2
 |
 | .2 6.6 | 7.6
 | 7.3 | 0.0 | 6.8
 | 7.8 | 7.5
 | 0.1 | 7.6 | 7.8 |
| | 7 57.3
8 57.3

 | |

 | 0.0 0.0

 | 0.0 6.8

 | | 0.2 0.2 0.2 0.2
 | 6.6
6.6
 |
 | 7.3 0.0
7.3 0.0

 | 0.0
 | 0.0 6.8
 |
 | 7.5 0.2
7.5 0.2
 |
 | .2 6.6 | 7.6
7.6
 | 7.3
7.3 | 0.0 | 6.8
6.8
 | 7.8
7.8 | 7.5
7.5
 | 0.2 | 7.6
7.6 | 7.8
7.8 |
| | 9 57.3

 | |

 | 0.0 0.0

 | 0.0 6.8

 | | 0.2 0.2
 | 6.6
 |
 | 7.3 0.0

 | 0.0
 | 0.0 6.8
 |
 | 7.5 0.2
 |
 | .2 6.6 | 7.6
 | 7.3 | 0.0 | 6.8
 | 7.8 | 7.5
 | 0.2 | 7.6 | 7.8 |
| 1 |

 | |

 | 0.0 0.0

 | 0.0 10.2

 | | 0.3 0.3
 | 9.9
 |
 | 0.9 0.0

 | 0.0
 | 0.0 10.2
 |
 | 1.2 0.3
 |
 | .3 9.9 | 11.4
 | 10.9 | 0.0 | 10.2
 | 11.7 | 11.2
 | 0.3 | 11.4 | 11.7 |
| 1 |

 | |

 | 0.0 0.0

 | 0.0 10.2 0.0 10.2

 | | 0.3 0.3 0.3
 | 9.9
9.9
 |
 | .0.9 0.0
.0.9 0.0

 | 0.0
 | 0.0 10.2 0.0 10.2
 |
 | 1.2 0.3
1.2 0.3
 |
 | .3 9.9
.3 9.9 | 11.4
11.4
 | 10.9
10.9 | 0.0 | 10.2
10.2
 | 11.7
11.7 | 11.2
11.2
 | 0.3 | 11.4
11.4 | 11.7
11.7 |
| 1 |

 | |

 | 0.0 0.0

 | 0.0 10.2 0.0 10.2

 | | 0.3 0.3 0.3 0.3
 | 9.9
9.9
 |
 | 0.9 0.0

 | 0.0
 | 0.0 10.2 0.0 10.2
 |
 | 1.2 0.3
1.2 0.3
 |
 | .3 9.9
.3 9.9 | 11.4
11.4
 | 10.9
10.9 | 0.0 | 10.2
10.2
 | 11.7
11.7 | 11.2
11.2
 | 0.3 | 11.4
11.4 | 11.7
11.7 |
| 1 |

 | |

 | 0.0 0.0

 | 0.0 10.2

 | | 0.3 0.3
 | 9.9
 |
 | 0.9 0.0

 | 0.0
 | 0.0 10.2
 |
 | 1.2 0.3
 |
 | .3 9.9 | 11.4
 | 10.9 | 0.0 | 10.2
 | 11.7 | 11.2
 | 0.3 | 11.4 | 11.7 |
| 1 |

 | |

 | 0.0 0.0

 | 0.0 10.2

 | | 0.3 0.3
 | 9.9
 |
 | 0.9 0.0

 | 0.0
 | 0.0 10.2
 |
 | 1.2 0.3
 |
 | .3 9.9 | 11.4
 | 10.9 | 0.0 | 10.2
 | 11.7 | 11.2
 | 0.3 | 11.4 | 11.7 |
| 1 |

 | |

 | 0.0 0.0

 | 0.0 10.2 0.0 6.8

 | | 0.3 0.3 0.2 0.2
 | 9.9
6.6
 |
 | 0.9 0.0
7.3 0.0

 | 0.0
 | 0.0 10.2 0.0 6.8
 |
 | 1.2 0.3
7.5 0.2
 |
 | .3 9.9
.2 6.6 | 11.4
7.6
 | 10.9
7.3 | 0.0 | 10.2
6.8
 | 11.7
7.8 | 11.2
7.5
 | 0.3 | 11.4
7.6 | 11.7
7.8 |
| 1 | 9 57.3
0 57.3

 | |

 | 0.0 0.0

 | 0.0 6.8

 | | 0.2 0.2
 | 6.6
6.6
 |
 | 7.3 0.0
7.3 0.0

 | 0.0
 | 0.0 6.8
 |
 | 7.5 0.2
7.5 0.2
 |
 | .2 6.6 | 7.6
 | 7.3 | 0.0 | 6.8
6.8
 | 7.8
7.8 | 7.5
 | 0.2 | 7.6 | 7.8
7.8 |
| 2 |

 | |

 | 0.0 0.0

 | 0.0 6.8

 | | 0.2 0.2
 | 6.6
 |
 | 7.3 0.0

 | 0.0
 | 0.0 6.8
 |
 | 7.5 0.2
 |
 | .2 6.6 | 7.6
 | 7.3 | 0.0 | 6.8
 | 7.8 | 7.5
 | 0.2 | 7.6 | 7.8 |
| 2 |

 | |

 | 0.0 0.0

 | 0.0 3.4

 | | 0.1 0.1 0.1
 | 3.3
3.3
 |
 | 3.6 0.0

 | 0.0
 | 0.0 3.4
 |
 | 3.7 0.1
3.7 0.1
 |
 | .1 3.3 | 3.8
3.8
 | 3.6 | 0.0 | 3.4
3.4
 | 3.9
3.9 | 3.7
3.7
 | 0.1 | 3.8
3.8 | 3.9 |
| 2 |

 | |

 | 0.0 0.0

 | 0.0 3.4

 | | 0.1 0.1 0.1
 | 3.3
 |
 | 3.6 0.0
3.6 0.0

 | 0.0
 | 0.0 3.4
 |
 | 3.7 0.1
3.7 0.1
 |
 | .1 3.3 | 3.8
 | 3.6
3.6 | 0.0 | 3.4
 | 3.9 | 3.7
 | 0.1 | 3.8 | 3.9
3.9 |
| |

 | |

 | dmin, Floor 3 re

 |

 | |
 |
 |
 |

 |
 |
 |
 |
 |
 | |
 | | |
 | |
 | | | |
| |

 | 1334.4 |

 | att bulb equivel
56

 | anı

 | |
 |
 |
 |

 |
 |
 |
 |
 |
 | |
 | | |
 | |
 | | | |
| 1 | 1
Baseline

 | 2
W | 3

 | 4 5
VH C

 | 6 7
WL

 | 8
WE WH | 9 10
WC
 | 11
LE LH
 | 12
LC
 | 13 14
EH I

 | 15
 | 16 17
WLE
 | 18
VLH WLC
 | 19 20
WEH
 | 21 XEC WHC
 | 22 23
LEH L | 24
.EC L
 | 25
.HC E | 26
HC W | 27
LEH W
 | 28
/LEC V | 29
NLHC V
 | 30
VEHC LE | 31
HC WL | 32
LEHC |
| | 1 27.8

 | 0.1 |

 | 0.0 0.0

 | 2.1 3.1

 | 0.1 | 0.1 2.2
 | 3.0
 | 3.0
 | 5.6 0.0

 | 2.3
 | 2.1 3.1
 | 3.1 5
 | 5.7 0.1
 | 2.4 2
 | .2 3.0 | 5.9
 | 5.6 | 2.3 | 3.1
 | 6.0 | 5.7
 | 2.4 | 5.9 | 6.0 |
| | 2 27.8
3 27.8

 | |

 | 0.0 0.0

 | 2.1 3.1
2.1 3.1

 | | 0.1 2.2 0.1 2.2
 | 3.0
3.0
 |
 | 5.6 0.0
5.6 0.0

 | 2.3
2.3
 | 2.1 3.1
2.1 3.1
 |
 | 5.7 0.1
5.7 0.1
 |
 | .2 3.0 | 5.9
5.9
 | 5.6
5.6 | 2.3
2.3 | 3.1
3.1
 | 6.0
6.0 | 5.7
5.7
 | 2.4
2.4 | 5.9
5.9 | 6.0
6.0 |
| | 4 27.8

 | 0.1 | . 3.0 (

 | 0.0 0.0

 | 2.1 3.1

 | 0.1 | 0.1 2.2
 | 3.0
 | 3.0
 | 5.6 0.0

 | 2.3
 | 2.1 3.1
 | 3.1 5
 | 5.7 0.1
 | 2.4 2
 | .2 3.0 | 5.9
 | 5.6 | 2.3 | 3.1
 | 6.0 | 5.7
 | 2.4 | 5.9 | 6.0 |
| | 5 27.8
6 55.6

 | |

 | 0.0 0.0

 | 2.1 3.1
4.2 6.2

 | | 0.1 2.2 0.2 4.3
 | 3.0
6.0
 |
 | 5.6 0.0
1.2 0.0

 | 2.3
4.6
 | 2.1 3.1
4.2 6.2
 |
 | 5.7 0.1
1.4 0.2
 |
 | .2 3.0 | 5.9
11.7
 | 5.6
11.2 | 2.3
4.6 | 3.1
6.2
 | 6.0
11.9 | 5.7
11.4
 | 2.4
4.8 | 5.9
11.7 | 6.0
11.9 |
| | 7 55.6

 | 0.2 | 6.0

 | 0.0 0.0

 | 4.2 6.2

 | 0.2 | 0.2 4.3
 | 6.0
 | 6.0 1
 | 1.2 0.0

 | 4.6
 | 4.2 6.2
 | 6.2 11
 | 1.4 0.2
 | 4.8 4
 | .3 6.0 | 11.7
 | 11.2 | 4.6 | 6.2
 | 11.9 | 11.4
 | 4.8 | 11.7 | 11.9 |
| | 8 55.6

 | 0.2 | 6.0

 | 0.0 0.0

 | 4.2 6.2

 | 0.2 | 0.2 4.3
 | 6.0
 | 6.0 1
 | 1.2 0.0

 | 4.6
 | 4.2 6.2
 | 6.2 11
 | 1.4 0.2
 | 4.8 4
 | .3 6.0 | 11.7
 | 11.2 | 4.6 | 6.2
 | 11.9 | 11.4
 | 4.8 | 11.7 | 11.9 |
| 1 | 9 55.6
D 83.4

 | |

 | 0.0 0.0

 | 4.2 6.2
6.3 9.3

 | | 0.2 4.3
0.2 6.5
 | 6.0
9.1
 |
 | 1.2 0.0
6.9 0.0

 | 4.6
6.9
 | 4.2 6.2
6.3 9.3
 |
 | 1.4 0.2
7.1 0.2
 |
 | .3 6.0
.5 9.1 | 11.7
17.6
 | 11.2
16.9 | 4.6
6.9 | 6.2
9.3
 | 11.9
17.9 | 11.4
17.1
 | 4.8
7.2 | 11.7
17.6 | 11.9
17.9 |
| 1 |

 | |

 | 0.0 0.0

 | 6.3 9.3

 | | 0.2 6.5
 | 9.1
 |
 | 6.9 0.0

 | 6.9
 | 6.3 9.3
 |
 | 7.1 0.2
 |
 | .5 9.1 | 17.6
 | 16.9 | 6.9 | 9.3
 | 17.9 | 17.1
 | 7.2 | 17.6 | 17.9 |
| 1 |

 | |

 | 0.0 0.0

 | 6.3 9.3
6.3 9.3

 | | 0.2 6.5
 | 9.1
9.1
 |
 | 6.9 0.0
6.9 0.0

 | 6.9
6.9
 | 6.3 9.3
6.3 9.3
 |
 | 7.1 0.2
7.1 0.2
 |
 | .5 9.1
.5 9.1 | 17.6
17.6
 | 16.9
16.9 | 6.9
6.9 | 9.3
9.3
 | 17.9
17.9 | 17.1
17.1
 | 7.2 | 17.6
17.6 | 17.9
17.9 |
| 1 |

 | |

 | 0.0 0.0

 | 6.3 9.3

 | | 0.2 6.5
 | 9.1
 |
 | 6.9 0.0

 | 6.9
 | 6.3 9.3
 |
 | 7.1 0.2
 |
 | .5 9.1 | 17.6
 | 16.9 | 6.9 | 9.3
 | 17.9 | 17.1
 | 7.2 | 17.6 | 17.9 |
| 1 |

 | |

 | 0.0 0.0

 | 6.3 9.3
6.3 9.3

 | | 0.2 6.5
 | 9.1
9.1
 |
 | .6.9 0.0
.6.9 0.0

 | 6.9
6.9
 | 6.3 9.3
6.3 9.3
 |
 | 7.1 0.2
7.1 0.2
 |
 | .5 9.1 | 17.6
17.6
 | 16.9
16.9 | 6.9
6.9 | 9.3
9.3
 | 17.9
17.9 | 17.1
 | 7.2 | 17.6
17.6 | 17.9
17.9 |
| 1 |

 | |

 | 0.0 0.0

 | 6.3 9.3

 | | 0.2 6.5
 | 9.1
 |
 | 6.9 0.0

 | 6.9
 | 6.3 9.3
 |
 | 7.1 0.2
 |
 | .5 9.1 | 17.6
 | 16.9 | 6.9 | 9.3
 | 17.9 | 17.1
 | 7.2 | 17.6 | 17.9 |
| 1 | 8 55.6
9 55.6

 | |

 | 0.0 0.0

 | 4.2 6.2
4.2 6.2

 | | 0.2 4.3
0.2 4.3
 | 6.0
6.0
 |
 | 1.2 0.0
1.2 0.0

 | 4.6
 | 4.2 6.2
4.2 6.2
 |
 | 1.4 0.2
1.4 0.2
 |
 | .3 6.0
.3 6.0 | 11.7
11.7
 | 11.2
11.2 | 4.6
4.6 | 6.2
6.2
 | 11.9
11.9 | 11.4
11.4
 | 4.8
4.8 | 11.7
11.7 | 11.9
11.9 |
| 2 | 0 55.6

 | 0.2 | 6.0 0

 | 0.0 0.0

 | 4.2 6.2

 | 0.2 | 0.2 4.3
 | 6.0
 | 6.0 1
 | 1.2 0.0

 | 4.6
 | 4.2 6.2
 | 6.2 11
 | 1.4 0.2
 | 4.8 4
 | .3 6.0 | 11.7
 | 11.2 | 4.6 | 6.2
 | 11.9 | 11.4
 | 4.8 | 11.7 | 11.9 |
| 2 |

 | |

 | 0.0 0.0

 | 4.2 6.2
2.1 3.1

 | | 0.2 4.3 0.1 2.2
 | 6.0
3.0
 |
 | 1.2 0.0
5.6 0.0

 | 4.6
2.3
 | 4.2 6.2
2.1 3.1
 |
 | 1.4 0.2
5.7 0.1
 |
 | .3 6.0 | 11.7
5.9
 | 11.2
5.6 | 4.6
2.3 | 6.2
3.1
 | 11.9
6.0 | 11.4
5.7
 | 4.8
2.4 | 11.7
5.9 | 11.9
6.0 |
| 2 | 3 27.8

 | 0.1 | . 3.0 (

 | 0.0 0.0

 | 2.1 3.1

 | 0.1 | 0.1 2.2
 | 3.0
 | 3.0
 | 5.6 0.0

 | 2.3
 | 2.1 3.1
 | 3.1 5
 | 5.7 0.1
 | 2.4 2
 | .2 3.0 | 5.9
 | 5.6 | 2.3 | 3.1
 | 6.0 | 5.7
 | 2.4 | 5.9 | 6.0 |
| 2 |

 | | 3.0 0
3B, Admin + 1st

 | 0.0 0.0 floor clinic

 | 2.1 3.1

 | 0.1 | 0.1 2.2
 | 3.0
 | 3.0
 | 5.6 0.0

 | 2.3
 | 2.1 3.1
 | 3.1 5
 | 5.7 0.1
 | 2.4 2
 | 2 3.0 | 5.9
 | 5.6 | 2.3 | 3.1
 | 6.0 | 5.7
 | 2.4 | 5.9 | 6.0 |
| |

 | |

 |

 |

 | |
 |
 |
 |

 |
 |
 |
 |
 |
 | |
 | | |
 | |
 | | | |
| |

 | per day |

 | att bulb equivel

 | ant

 | |
 |
 |
 |

 |
 | _
 |
 |
 |
 | |
 | | |
 | |
 | | | |
| i |

 | |

 |

 | ant
6 7

 | 8 | 9 10
 | 11
 | 12
 | 13 14

 | 15
 | 16 17
 |
 | 19 20
 |
 | 22 23 | 24
 | 25 | 26 | 27
 | 28 | 29
 | 30 | 31 | 32 |
| i
t | 6 394,600
1
Baseline

 | per day
1081.1
2
W | 45.05 4
3
L E

 | att bulb equivel
50
4 5
H C

 | 6 7
WL

 | 8
WE WH | WC
 | LE LH
 | LC
 | EH I

 | с нс
 | WLE
 | VLH WLC
 | WEH
 | NEC WHC
 | LEH L | .EC L
 | HC E | HC W | LEH W
 | LEC V | NLHC V
 | VEHC LE | HC WL | LEHC |
| t | 6 394,600
1
Baseline
1 22.5
2 22.5

 | per day
1081.1
2
W
0.6
0.6 | 45.05 4
3
L E
2.9 0

 | att bulb equivel
50
4 5
H C
0.0 0.0
0.0 0.0

 | 6 7
WL
0.3 3.6
0.3 3.6

 | 0.6
0.6 | WC
0.6 1.0
0.6 1.0
 | LE LH
2.9
2.9
 | LC
2.9
2.9
 | EH I
3.6 0.0
3.6 0.0

 | C HC
0.4
0.4
 | WLE 0.3 3.6 0.3 3.6
 | NLH WLC
3.6 4
3.6 4
 | WEH 4.3 0.6
 | NEC WHC
1.1 1
1.1 1
 | LEH L
.0 2.9
.0 2.9 | .EC L
3.8
3.8
 | HC E
3.6
3.6 | HC W
0.4
0.4 | LEH W
3.6
3.6
 | /LEC V
4.5
4.5 | ALHC V
4.3
4.3
 | VEHC LE
1.1
1.1 | HC WI
3.8
3.8 | 4.5
4.5 |
| t | 6 394,600
Baseline
1 22.5
2 22.5
3 22.5

 | per day
1081.1
2
W
0.6
0.6
0.6 | 45.05 4
3
L E
2.9 0
2.9 0

 | att bulb equivel
50
4 5
H C
0.0 0.0
0.0 0.0
0.0 0.0

 | 6 7
WL
0.3 3.6
0.3 3.6
0.3 3.6

 | 0.6
0.6
0.6 | WC
0.6 1.0
0.6 1.0
0.6 1.0
 | LE
LH
2.9
2.9
2.9 | LC
2.9
2.9
2.9
 | EH 1
3.6 0.0
3.6 0.0
3.6 0.0

 | C HC
0.4
0.4
0.4
 | WLE
0.3 3.6
0.3 3.6
0.3 3.6
 | NLH WLC
3.6 4
3.6 4
3.6 4
 | WEH
4.3 0.6
4.3 0.6
4.3 0.6
 | MEC WHC
1.1 1
1.1 1
1.1 1
1.1 1
 | LEH L
.0 2.9
.0 2.9
.0 2.9 | EC L
3.8
3.8
3.8
 | HC E
3.6
3.6
3.6 | HC W
0.4
0.4
0.4 | LEH W
3.6
3.6
3.6
 | /LEC V
4.5
4.5
4.5 | ALHC V
4.3
4.3
4.3
 | VEHC LE
1.1
1.1
1.1 | 3.8
3.8
3.8
3.8 | 4.5
4.5
4.5 |
| t | 6 394,600
1
Baseline
1 22.5
2 22.5

 | per day
1081.1
2
W
0.6
0.6
0.6 | 45.05 4
3
L E
2.9 0
2.9 0
5 2.9 0
5 2.9 0
5 2.9 0
6 2.9 0
6 2.9 0
7

 | att bulb equivel
50
4 5
H C
0.0 0.0
0.0 0.0

 | 6 7
WL
0.3 3.6
0.3 3.6

 | 0.6
0.6
0.6
0.6 | WC
0.6 1.0
0.6 1.0
 | LE LH
2.9
2.9
 | LC
2.9
2.9
2.9
2.9
 | EH I
3.6 0.0
3.6 0.0

 | C HC
0.4
0.4
 | WLE 0.3 3.6 0.3 3.6
 | NLH WLC
3.6 4
3.6 4
3.6 4
3.6 4
 | WEH 4.3 0.6
 | VEC WHC
1.1 1
1.1 1
1.1 1
1.1 1
1.1 1
 | LEH L
.0 2.9
.0 2.9 | .EC L
3.8
3.8
 | HC E
3.6
3.6 | HC W
0.4
0.4 | LEH W
3.6
3.6
 | /LEC V
4.5
4.5 | ALHC V
4.3
4.3
 | VEHC LE
1.1
1.1 | HC WI
3.8
3.8 | 4.5
4.5 |
| i
t | 5 394,600
1 Baseline
1 22.5
2 22.5
3 22.5
4 22.5
5 22.5
6 45.0

 | per day
1081.1
W
0.6
0.6
0.6
0.6
0.6
1.3 | 45.05 4
3
L E
2.9 0
2.9 0
2.9 0
2.9 0
5.9 0
4
5.9 0

 | att bulb equivel
50
4
50
H
C
0.0
0.0
0.0
0.0
0.0
0.0
0.0

 | 6 7
WL
0.3 3.6
0.3 3.6
0.3 3.6
0.3 3.6
0.3 3.6
0.3 3.6
0.3 3.6
0.7 7.2

 | 0.6
0.6
0.6
0.6
0.6
1.3 | WC
0.6 1.0
0.6 1.0
0.6 1.0
0.6 1.0
0.6 1.0
1.3 2.0
 | LE
LH
2.9
2.9
2.9
2.9
2.9
5.9 | LC
2.9
2.9
2.9
2.9
2.9
2.9
5.9
 | EH 0.0
3.6 0.0
3.6 0.0
3.6 0.0
3.6 0.0
3.6 0.0
7.2 0.0

 | C HC
0.4
0.4
0.4
0.4
0.4
0.4
0.7
 | WLE 0.3 3.6 0.3 3.6 0.3 3.6 0.3 3.6 0.3 3.6 0.3 3.6 0.3 3.6 0.3 3.6 0.3 3.6
 | NLH WLC
3.6 4
3.6 4
 | WEH 4.3 0.6
4.3 0.6
4.3 0.6
4.3 0.6
4.3 0.6
4.3 0.6
4.3 0.6
8.6 1.3
 | MEC WHC
1.1 1
1.1 1
1.1 1
1.1 1
1.1 1
1.1 1
2.2 2 | LEH L
.0 2.9
.0 2.9
.0 2.9
.0 2.9
.0 2.9
.0 5.9
 | EC L
3.8
3.8
3.8
3.8
3.8
3.8
3.8
7.5
 | HC 8
3.6
3.6
3.6
3.6
3.6
7.2 | HC W
0.4
0.4
0.4
0.4
0.4
0.4
0.7 | LEH W
3.6
3.6
3.6
3.6
3.6
3.6
7.2 | A.5
4.5
4.5
4.5
4.5
4.5
9.0
 | ALHC V
4.3
4.3
4.3
4.3
4.3
4.3
8.6 | VEHC LE
1.1
1.1
1.1
1.1
1.1
2.2 | HC WI
3.8
3.8
3.8
3.8
3.8
3.8
3.8
7.5
 | LEHC
4.5
4.5
4.5
4.5
4.5
9.0 |
| i
t | 6 394,600
1 Baseline
1 22.5
3 22.5
3 22.5
5 22.5
5 22.5
6 45.0
7 45.0
8 45.0

 | Per day
1081.1
2
W
0.6
0.6
0.6
0.6
0.6
0.6
0.6
1.3
1.3
1.3 | 45.05 4
3
L E
2.9 0
2.9 0
3.29 0
5.9 0
5.9 0
5.9 0
5.9 0
5.9 0

 | att bulb equivel 50

 | 6 7
WL
0.3 3.6
0.3 3.6
0.3 3.6
0.3 3.6
0.3 3.6
0.3 3.6
0.3 3.6
0.7 7.2
0.7 7.2
0.7 7.2

 | 0.6
0.6
0.6
0.6
1.3
1.3
1.3 | WC
0.6 1.0
0.6 1.0
0.6 1.0
0.6 1.0
0.6 1.0
1.3 2.0
1.3 2.0
1.3 2.0
 | LE
LH
2.9
2.9
2.9
2.9
2.9
5.9
5.9
5.9
5.9 | LC
2.9
2.9
2.9
2.9
2.9
5.9
5.9
5.9
5.9
 | EH 13.6 0.0 3.6 0.0 3.6 0.0 3.6 0.0 3.6 0.0 3.6 0.0 3.6 0.0 7.2 0.0
7.2 0.0 7.2 0.0 7.2 0.0 7.2 0.0 7.2 0.0 7.2 0.0 7.2 0.0 7.2 0.0 7.2 0.0 7.2 0.0 7.2 0.0 7.2 0.0 7.2 0.0 7.2 0.0 7.2 0.0 7.
 | C HC
0.4
0.4
0.4
0.4
0.4
0.7
0.7
0.7
 | WLE 0.3 3.6 0.3 3.6 0.3 3.6 0.3 3.6 0.3 3.6 0.4 7.2 0.7 7.2 0.7 7.2 0.7 7.2
 | WLH WLC 3.6 4 3.6 4 3.6 4 3.6 4 3.6 4 3.6 4 7.2 8 7.2 8
 | WEH 0.6
4.3 0.6
4.3 0.6
4.3 0.6
4.3 0.6
4.3 0.6
8.6 1.3
8.6 1.3
8.6 1.3
 | WEC WHC 1.1 1 1.1 1 1.1 1 1.1 1 1.1 1 1.1 1 1.1 2 2.2 2 2.2 2
 | LEH L .0 2.9 .0 2.9 .0 2.9 .0 2.9 .0 2.9 .0 2.9 .0 2.9 .0 2.9 .0 5.9 .0 5.9 .0 5.9 | EC 4
3.8
3.8
3.8
3.8
3.8
7.5
7.5
7.5
7.5
 | HC 3.6
3.6
3.6
3.6
3.6
7.2
7.2
7.2
7.2 | HC W
0.4
0.4
0.4
0.4
0.4
0.4
0.7
0.7
0.7
0.7 | LEH W
3.6
3.6
3.6
3.6
3.6
7.2
7.2
7.2
7.2
 | /LEC V
4.5
4.5
4.5
4.5
9.0
9.0
9.0 | NLHC V
4.3
4.3
4.3
4.3
4.3
8.6
8.6
8.6
8.6
 | VEHC LE
1.1
1.1
1.1
1.1
1.1
2.2
2.2
2.2 | HC WI
3.8
3.8
3.8
3.8
3.8
7.5
7.5
7.5 | LEHC
4.5
4.5
4.5
4.5
9.0
9.0
9.0 |
| | 6 394,600
1
Baseline
2 225
3 225
4 225
5 225
6 45.0
7 45.0
9 45.0

 | Per day
1081.1
2
W
0.6
0.6
0.6
0.6
0.6
0.6
1.3
1.3
1.3
1.3
1.3 | 45.05 4
3 29 0
2.9 0
2.9 0
2.9 0
2.9 0
5.9 0
5.9 0
5.9 0
5.5 0
5.5 0

 | att bulb equivel 30

 | 6 7
WL
0.3 3.6
0.3 3.6
0.3 3.6
0.3 3.6
0.3 3.6
0.3 3.6
0.3 3.6
0.7
7.2
0.7 7.2
0.7 7.2
0.7 7.2

 | 0.6
0.6
0.6
0.6
1.3
1.3
1.3
1.3
1.3 | WC 0.6 1.0 0.6 1.0 0.6 1.0 0.6 1.0 0.6 1.0 1.3 2.0 1.3 2.0 1.3 2.0 1.3 2.0
 | LE
LH
2.9
2.9
2.9
2.9
2.9
5.9
5.9
5.9
5.9 | LC
2.9
2.9
2.9
2.9
5.9
5.9
5.9
5.9
5.9
5.9
 | EH I 3.6 0.0 3.6 0.0 3.6 0.0 3.6 0.0 3.6 0.0 7.2 0.0 7.2 0.0 7.2 0.0 7.2 0.0 7.2 0.0

 | C HC
0.4
0.4
0.4
0.4
0.4
0.7
0.7
0.7
0.7
 | WLE 0.3 3.6 0.3 3.6 0.3 3.6 0.3 3.6 0.3 3.6 0.7 7.2 0.7 7.2 0.7 7.2 0.7 7.2 0.7 7.2 0.7 7.2
 | WLH WLC 3.6 4 3.6 4 3.6 4 3.6 4 3.6 4 3.6 4 7.2 8 7.2 8 7.2 8 7.2 8
 | WEH 4.3 0.6
4.3 0.6
5.6 1.3
8.6 1.3
 | WEC WHC 1.1 1 1.1 1 1.1 1 1.1 1 1.1 1 1.1 1 1.1 1 1.1 2 2.2 2 2.2 2 2.2 2 2.2 2
 | LEH L .0 2.9 .0 2.9 .0 2.9 .0 2.9 .0 2.9 .0 2.9 .0 2.9 .0 2.9 .0 5.9 .0 5.9 .0 5.9 .0 5.9 | EC 4
3.8
3.8
3.8
3.8
3.8
7.5
7.5
7.5
7.5
7.5
 | HC 3.6
3.6
3.6
3.6
3.6
7.2
7.2
7.2
7.2
7.2
7.2 | HC W
0.4
0.4
0.4
0.4
0.4
0.7
0.7
0.7
0.7
0.7 | LEH W
3.6
3.6
3.6
3.6
7.2
7.2
7.2
7.2
7.2
 | /LEC V
4.5
4.5
4.5
9.0
9.0
9.0
9.0
9.0 | NLHC 4.3
4.3
4.3
4.3
4.3
8.6
8.6
8.6
8.6
8.6
 | VEHC LE
1.1
1.1
1.1
1.1
1.1
2.2
2.2
2.2 | HC WI
3.8
3.8
3.8
3.8
7.5
7.5
7.5
7.5
7.5 | LEHC
4.5
4.5
4.5
4.5
9.0
9.0
9.0
9.0
9.0 |
| | 6 394,600
1
Baseline
1 22.5
3 22.5
4 22.5
5 22.5
6 45.0
7 45.0
8 45.0
9 45.0
0 67.6
1 67.6

 | Per day
1081.1
2
W
0.6
0.6
0.6
0.6
0.6
0.6
1.3
1.3
1.3
1.3
1.3
1.3
1.9
1.9 | 45.05 4
3 3
4 5.05 4
5 2.9 0
5 2.9

 | att bulb equivel 50 H C H C 0.0 0.0 0.0 0.0 0.0 0.0 0.0 0.0 0.0 0.0 0.0 0.0 0.0 0.0 0.0 0.0 0.0 0.0 0.0 0.0 0.0 0.0 0.0 0.0 0.0 0.0 0.0 0.0

 | 6 7 WL 3.6 0.3 3.6 0.3 3.6 0.3 3.6 0.3 3.6 0.7 7.2 0.7 7.2 0.7 7.2 0.7 7.2 0.7 7.2 0.7 7.2 0.7 1.0

 | 0.6
0.6
0.6
0.6
1.3
1.3
1.3
1.3
1.3
1.3
1.9
1.9 | WC 0.6 1.0 0.6 1.0 0.6 1.0 0.6 1.0 1.3 2.0 1.3 2.0 1.3 2.0 1.3 2.0 1.3 2.0 1.3 2.0 1.3 2.0 1.4 2.0 1.5 2.0 1.6 2.0
 | LE LH
2.9
2.9
2.9
2.9
5.9
5.9
5.9
5.9
5.9
5.9
5.9
8.8
8.8 | LC
2.9
2.9
2.9
2.9
5.9
5.9
5.9
5.9
5.9
5.9
5.9
5.9
8.8
1
8.8

 | EH I 3.6 0.0 3.6 0.0 3.6 0.0 3.6 0.0 3.6 0.0 7.2 0.0 7.2 0.0 7.2 0.0 7.2 0.0 7.2 0.0 0.8 0.0
 | C HC
0.4
0.4
0.4
0.4
0.7
0.7
0.7
0.7
0.7
0.7
1.1

 | WLE 0.3 3.6 0.3 3.6 0.3 3.6 0.3 3.6 0.7 7.2 0.7 7.2 0.7 7.2 1.0 10.7
 | WLH WLC 3.6 4 3.6 4 3.6 4 3.6 4 7.2 8 7.2 8 7.2 8 10.7 12 10.7 12
 | WEH
4.3 0.6
4.3 0.6
4.3 0.6
4.3 0.6
4.3 0.6
6
4.3 0.6
6
4.3 0.6
4.3 0.6
4.5 0.5 0.5 0.5 0.5 0.5 0.5 0.5 0.5 0.5 0
 | WEC WHC 1.1 1 1.1 1 1.1 1 1.1 1 1.1 1 1.1 1 1.1 1 1.1 1 1.1 1 1.1 1 2.2 2 2.2 2 3.2 2 3.2 2 | LEH L .0 2.9 .0 2.9 .0 2.9 .0 2.9 .0 2.9 .0 2.9 .0 2.9 .0 5.9 .0 5.9 .0 5.9 .0 5.9 .0 5.9 .0 5.9 .0 5.9 .0 5.9 .0 8.8
 | EC L
3.8
3.8
3.8
3.8
7.5
7.5
7.5
7.5
11.3
11.3
 | HC 5.6
3.6
3.6
3.6
3.6
7.2
7.2
7.2
7.2
7.2
10.8
10.8 | HC W
0.4
0.4
0.4
0.4
0.4
0.7
0.7
0.7
0.7
0.7
1.1
1.1 | LEH W
3.6
3.6
3.6
3.6
7.2
7.2
7.2
7.2
7.2
7.2
10.7
10.7 | ALEC V
4.5
4.5
4.5
4.5
9.0
9.0
9.0
9.0
13.5
13.5
 | WLHC V
4.3
4.3
4.3
4.3
4.3
8.6
8.6
8.6
8.6
8.6
12.9
12.9 | VEHC LE
1.1
1.1
1.1
1.1
1.1
2.2
2.2
2.2 | HC WI
3.8
3.8
3.8
3.8
3.8
7.5
7.5
7.5
7.5
7.5
11.3
11.3
 | LEHC
4.5
4.5
4.5
4.5
9.0
9.0
9.0
9.0
13.5
13.5 |
| | 6 394,600
1 22.5
8 22.5
3 22.5
5 22.5
6 45.0
7 45.0
9 45.0
9 45.0
0 67.6
2 67.6

 | Per day
1081.1
2
W
0.6
0.6
0.6
0.6
0.6
0.6
1.3
1.3
1.3
1.3
1.3
1.9
1.9
1.9 | 45.05 4 2.9 0 2.9 0 2.9 0 2.9 0 2.9 0 2.9 0 3.29 0 3.29 0 3.59 0 3.59 0 3.59 0 3.59 0 3.59 0 3.59 0 8.8 0 8.8 0 8.8 0

 | att bulb equivel 50

 | K 0.3 3.6 0.3 3.6 0.3 3.6 0.3 3.6 0.3 3.6 0.3 7.2 0.7 7.2 0.7 7.2 0.7 1.0 1.0 10.7 1.0 10.7

 | 0.6
0.6
0.6
1.3
1.3
1.3
1.3
1.3
1.3
1.9
1.9
1.9 | WC
0.6 1.0
0.6 1.0
0.6 1.0
0.6 1.0
1.0
0.6 1.0
1.3 2.0
1.3 2.0
1.3 2.0
1.3 2.0
1.3 2.0
1.9 2.9
1.9 2.9
 | LE
LH
2.9
2.9
2.9
2.9
5.9
5.9
5.9
5.9
5.9
8.8
8.8
8.8 | LC
2.9
2.9
2.9
2.9
5.9
5.9
5.9
5.9
5.9
5.9
8.8
1
8.8
1
8.8
 | EH 1
3.6 0.0
3.6 0.0
3.6 0.0
3.6 0.0
3.6 0.0
7.2 0.0
7.2 0.0
7.2 0.0
7.2 0.0
8 0.0
0.8 0.0
0.8 0.0

 | C HC
0.4
0.4
0.4
0.4
0.7
0.7
0.7
0.7
1.1
1.1
1.1
 | WLE 0.3 3.6 0.3 3.6 0.3 3.6 0.3 3.6 0.7 7.2 0.7 7.2 0.7 7.2 0.7 7.2 1.0 10.7 1.0 10.7
 | WLH WLC 3.6 4 3.6 4 3.6 4 3.6 4 3.6 4 7.2 8 7.2 8 7.2 8 10.7 12 10.7 12
 | WEH
4.3 0.6
4.3 0.6
4.3 0.6
4.3 0.6
4.3 0.6
6
4.3 0.6
6
4.3 0.6
1.3
8.6
1.3
8.6 1.3
8.6 1.3
8.6 1.3
2.9 1.9
2.9 1.9
 | WEC WHC 1.1 1 1.1 1 1.1 1 1.1 1 1.1 1 1.1 1 1.1 1 1.2 2 2.2 2 2.2 2 2.2 2 3.2 2 3.2 2 3.2 2
 | LEH L .0 2.9 .0 2.9 .0 2.9 .0 2.9 .0 2.9 .0 2.9 .0 2.9 .0 5.9 .0 5.9 .0 5.9 .0 5.9 .0 5.9 .0 5.9 .0 5.9 .0 5.9 .0 5.9 .0 5.9 .0 5.9 .0 5.9 .0 5.9 .0 5.9 .0 5.9 .0 5.9 .0 5.9 .0 5.9 .0 8.8 .0 8.8 .0 8.8 | EC L
3.8
3.8
3.8
3.8
3.8
3.8
7.5
7.5
7.5
7.5
7.5
11.3
11.3
11.3
 | HC 3.6
3.6
3.6
3.6
7.2
7.2
7.2
7.2
7.2
10.8
10.8
10.8 | HC W
0.4
0.4
0.4
0.4
0.4
0.7
0.7
0.7
0.7
1.1
1.1
1.1 | LEH W
3.6
3.6
3.6
3.6
7.2
7.2
7.2
7.2
10.7
10.7
10.7
 | ALEC V
4.5
4.5
4.5
9.0
9.0
9.0
9.0
13.5
13.5
13.5 | MUHC 4.3
4.3
4.3
4.3
4.3
8.6
8.6
8.6
8.6
8.6
12.9
12.9
12.9
 | VEHC LE
1.1
1.1
1.1
1.1
2.2
2.2
2.2
2.2 | HC WI
3.8
3.8
3.8
3.8
3.8
7.5
7.5
7.5
7.5
11.3
11.3
11.3 | LEHC
4.5
4.5
4.5
9.0
9.0
9.0
9.0
9.0
13.5
13.5
13.5 |
| | 6 394,600
1 1
Baseline
1 22.5
2 225
5 225
6 45.0
9 45.0
9 45.0
9 45.0
9 45.0
9 67.6
1 67.6
2 67.6
4 67.6

 | Per day
1081.1
2
W
0.6
0.6
0.6
0.6
0.6
0.6
1.3
1.3
1.3
1.3
1.3
1.9
1.9
1.9
1.9
1.9
1.9
1.9
1.9 | 45.05 4 2.9 0 2.9 0 2.9 0 2.9 0 2.9 0 2.9 0 5.29 0 5.9 0 5.9 0 5.9 0 8.8 0 8.8 0 8.8 0 8.8 0 8.8 0

 | att bulb equivel S0

 | WL 0.3 3.6 0.3 3.6 0.3 3.6 0.3 3.6 0.3 3.6 0.7 7.2 0.7 7.2 0.7 7.2 0.7 1.0 0.10 10.7 1.0 0.10.7 1.0 0.10.7 1.0 0.10.7 1.0 0.10.7

 | 0.6
0.6
0.6
1.3
1.3
1.3
1.3
1.3
1.3
1.9
1.9
1.9
1.9
1.9 | WC
0.6 1.0
0.6 1.0
0.6 1.0
0.6 1.0
1.0
1.3 2.0
1.3 2.0
1.9 2.9
1.9 2.9
1.9 2.9
1.9 2.9
1.9 2.9
1.9 2.9
1.9 2.9
1.9 2.9
1.9 2.9
1.9 2.9
 | LE LH
2.9
2.9
2.9
2.9
5.9
5.9
5.9
5.9
5.9
8.8
8.8
8.8
8.8
8.8
8.8
 | LC
2.9
2.9
2.9
2.9
2.9
5.9
5.9
5.9
5.9
5.9
5.9
8.8
1
8.8
1
8.8
1
8.8
1
8.8
1
8.8
1
8.8
 | EH I 3.6 0.0 3.6 0.0 3.6 0.0 3.6 0.0 3.6 0.0 3.6 0.0 3.6 0.0 3.6 0.0 3.6 0.0 3.6 0.0 7.2 0.0 7.2 0.0 0.8 0.0 0.8 0.0 0.8 0.0 0.8 0.0

 | C HC
0.4
0.4
0.4
0.4
0.7
0.7
0.7
0.7
0.7
1.1
1.1
1.1
1.1
1.1
1.1
 | WLE 0.3 3.6 0.3 3.6 0.3 3.6 0.3 3.6 0.3 3.6 0.7 7.2 0.7 7.2 0.7 7.2 1.0 10.7 1.0 10.7 1.0 10.7 1.0 10.7 1.0 10.7 1.0 10.7
 | WLH WLC 3.6 4 3.6 4 3.6 4 3.6 4 3.6 4 3.6 4 3.6 4 3.6 4 3.6 4 3.6 4 7.2 8 7.2 8 7.2 8 10.7 12 10.7 12 10.7 12 10.7 12 10.7 12 10.7 12 10.7 12
 | WEH
4.3 0.6
4.3 0.6
4.3 0.6
4.3 0.6
4.3 0.6
4.3 0.6
4.3 0.6
1.3
8.6 1.3
8.6 1.3
8.6 1.3
8.6 1.3
9.9 1.9
2.9 1.9
2.9 1.9
2.9 1.9
3.9 1.9
1.9
1.9 1.9
1.9 1.9
1.9 1.9
1.9 1.9
1.9 1.9 1.9
1.9 1.9 1.9 1.9 1.9 1.9 1.9 1.9 1.9 1.9
 | WEC WHC 1.1 1 1.1 1 1.1 1 1.1 1 1.1 1 1.1 1 1.1 1 1.1 2 2.2 2 2.2 2 3.2 2 3.2 2 3.2 2 3.2 2 | LEH L
0 2.9
0 2.9
0 2.9
0 2.9
0 2.9
0 5.9
0 5.9
0 5.9
0 5.9
0 5.9
0 8.8
9 8.8
9 8.8
 | EC L
3.8
3.8
3.8
3.8
3.8
7.5
7.5
7.5
7.5
7.5
11.3
11.3
11.3
11.3
11.3
 | HC 5
3.6
3.6
3.6
3.6
7.2
7.2
7.2
7.2
7.2
7.2
10.8
10.8
10.8
10.8
10.8 | HC W
0.4
0.4
0.4
0.4
0.7
0.7
0.7
0.7
0.7
1.1
1.1
1.1
1.1
1.1
1.1 | LEH W
3.6
3.6
3.6
3.6
7.2
7.2
7.2
7.2
7.2
10.7
10.7
10.7
10.7
10.7 | ALEC 4.5
4.5
4.5
4.5
9.0
9.0
9.0
9.0
9.0
13.5
13.5
13.5
13.5
 | MLHC 4.3
4.3
4.3
4.3
4.3
4.3
8.6
8.6
8.6
8.6
8.6
12.9
12.9
12.9
12.9
12.9 | VEHC LE
1.1
1.1
1.1
1.1
1.1
2.2
2.2
2.2 | HC WI
3.8
3.8
3.8
3.8
3.8
7.5
7.5
7.5
7.5
7.5
11.3
11.3
11.3
11.3
 | LEHC
4.5
4.5
4.5
4.5
9.0
9.0
9.0
9.0
9.0
13.5
13.5
13.5
13.5
13.5 |
| | 6 394,600 1 1 1 22.5 2 22.5 5 22.5 5 22.5 6 45.0 9 45.0 0 67.6 1 67.6 2 67.6 3 67.6 4 67.6 5 67.6

 | Per day
1081.1
2
W
0.66
0.66
0.66
0.66
1.33
1.33
1.33
1.33
1.9
1.9
1.9
1.9
1.9
1.9
1.9
1.9 |
45.05
45.05
45.09
40.29
40.29
40.29
40.29
40.29
40.29
40.29
40.29
40.29
40.29
40.29
40.29
40.29
40.29
40.29
40.29
40.29
40.29
40.29
40.29
40.29
40.29
40.29
40.29
40.29
40.29
40.29
40.29
40.29
40.29
40.29
40.29
40.29
40.29
40.29
40.29
40.29
40.29
40.29
40.29
40.29
40.29
40.29
40.29
40.29
40.29
40.29
40.29
40.29
40.29
40.29
40.29
40.29
40.29
40.29
40.29
40.29
40.29
40.29
40.29
40.29
40.29
40.29
40.29
40.29
40.29
40.29
40.29
40.29
40.29
40.29
40.29
40.29
40.29
40.29
40.29
40.29
40.29
40.29
40.29
40.29
40.29
40.29
40.29
40.29
40.29
40.29
40.29
40.29
40.29
40.29
40.29
40.29
40.29
40.29
40.29
40.29
40.29
40.29
40.29
40.29
40.29
40.29
40.29
40.29
40.29
40.29
40.29
40.29
40.29
40.29
40.29
40.29
40.29
40.29
40.29
40.29
40.29
40.29
40.29
40.29
40.29
40.29
40.29
40.29
40.29
40.29
40.29
40.29
40.29
40.29
40.29
40.29
40.29
40.29
40.29
40.29
40.29
40.29
40.29
40.29
40.29
40.29
40.29
40.29
40.29
40.29
40.29
40.29
40.29
40.29
40.29
40.29
40.29
40.29
40.29
40.29
40.29
40.29
40.29
40.29
40.29
40.29
40.29
40.29
40.29
40.29
40.29
40.29
40.29
40.29
40.29
40.29
40.29
40.29
40.29
40.29
40.29
40.29
40.29
40.29
40.29
40.29
40.29
40.29
40.29
40.29
40.29
40.29
40.29
40.29
40.29
40.29
40.29
40.29
40.29
40.29
40.29
40.29
40.29
40.29
40.29
40.29
40.29
40.29
40.29
40.29
40.29
40.29
40.29
40.29
40.29
40.29
40.29
40.29
40.29
40.29
40.29
40.29
40.29
40.29
40.29
40.29
40.29
40.29
40.29
40.29
40.29
40.29
40.29
40.29
40.29
40.29
40.29
40.29
40.29
40.29
40.29
40.29
40.29
40.29
40.29
40.29
40.29
40.29
40.29
40.29
40.29
40.29
40.29
40.29
40.29
40.29
40.29
40.29
40.29
40.29
40.29
40.29
40.29
40.29
40.29
40.29
40.29
40.29
40.29
40.29
40.29
40.29
40.29
40.29
40.29
40.29
40.29
40.29
40.29
40.29
40.29
40.29
40.29
40.29
40.29
40.29
40.29
40.29
40.29
40.29
40.29
40.29
40
 | att bub equivel 50 4 5 H C 0 0.0 0.0 0.0 0.0 0.0 0.0 0.0 0.0 0.0 0.0 0.0 0.0 0.0 0.0 0.0 0.0 0.0 0.0 0.0 0.0 0.0 0.0 0.0 0.0 0.0 0.0 0.0 0.0 0.0 0.0 0.0 0.0 0.0

 | Hermitian 0.3 3.6 0.3 3.6 0.3 3.6 0.3 3.6 0.3 3.6 0.7 7.2 0.7 7.2 0.7 7.2 1.0 10.7 1.0 10.7 1.0 10.7 1.0 10.7 1.0 10.7 1.0 10.7 1.0 10.7 1.0 10.7 1.0 10.7 1.0 10.7 1.0 10.7 1.0 10.7

 | 0.6
0.6
0.6
1.3
1.3
1.3
1.3
1.3
1.3
1.9
1.9
1.9
1.9
1.9
1.9
1.9
1.9 | WC 0.6 1.0 0.6 1.0 0.6 1.0 0.6 1.0 0.6 1.0 1.1 2.0 1.3 2.0 1.3 2.0 1.3 2.0 1.3 2.0 1.3 2.0 1.3 2.0 1.3 2.0 1.3 2.0 1.3 2.0 1.4 2.0 1.5 2.0 1.6 2.0 1.7 2.9 1.9 2.9 1.9 2.9 1.9 2.9

 | LE LH
2.9
2.9
2.9
2.9
2.9
5.9
5.9
5.9
5.9
5.9
8.8
8.8
8.8
8.8
8.8
8.8
8.8
8.8
8.8 | LC
2.9
2.9
2.9
2.9
5.9
5.9
5.9
5.9
5.9
5.9
5.9
5.9
8.8
1
8.8
1
8.8
1
8.8
1
8.8
1
8.8
1
8.8
1
8.8
 | EH 1 3.6 0.0 3.6 0.0 3.6 0.0 3.6 0.0
3.6 0.0 3.6 0.0 3.6 0.0 3.6 0.0 3.6 0.0 7.2 0.0 7.2 0.0 0.8 0.0 0.8 0.0 0.8 0.0 0.8 0.0 0.8 0.0 0.8 0.0
 | C HC
0.4
0.4
0.4
0.4
0.4
0.7
0.7
0.7
0.7
0.7
1.1
1.1
1.1
1.1
1.1
1.1
 | WLE 0.3 3.6 0.3 3.6 0.3 3.6 0.3 3.6 0.3 3.6 0.7 7.2 0.7 7.2 1.0 10.7 1.0 10.7 1.0 10.7 1.0 10.7 1.0 10.7 1.0 10.7 1.0 10.7
 | WLH WLC 3.6 4 3.6 4 3.6 4 3.6 4 3.6 4 3.6 4 3.6 4 3.6 4 3.6 4 3.6 4 7.2 8 7.2 8 10.7 12 10.7
 12 10.7 12 10.7 12 10.7 12
 | WEH Yes 4.3 0.6 4.3 0.6 4.3 0.6 4.3 0.6 4.3 0.6 4.3 0.6 4.3 0.6 4.3 0.6 4.3 0.6 4.3 0.6 3.6 1.3 3.6 1.3 3.6 1.3 3.6 1.3 2.9 1.9 2.9 1.9 2.9 1.9 2.9 1.9 2.9 1.9 2.9 1.9 2.9 1.9
 | WEC WHC 1.1 1 1.1 1 1.1 1 1.1 1 1.1 1 1.1 1 1.1 1 1.1 1 2.2 2 2.2 2 2.2 2 3.2 2 3.2 2 3.2 2 3.2 2 | LEH L 0 2.9 0 2.9 0 2.9 0 2.9 0 2.9 0 2.9 0 2.9 0 2.9 0 5.9 0 5.9 0 5.9 0 5.9 0 5.9 0 5.8 9 8.8 9 8.8 9 8.8 9 8.8 | EC L
3.8
3.8
3.8
3.8
3.8
7.5
7.5
7.5
7.5
7.5
11.3
11.3
11.3
11.3
11.3
11.3
 | HC 5
3.6
3.6
3.6
3.6
7.2
7.2
7.2
7.2
7.2
10.8
10.8
10.8
10.8
10.8
10.8 | HC W
0.4
0.4
0.4
0.7
0.7
0.7
0.7
1.1
1.1
1.1
1.1
1.1
1.1
 | LEH W
3.6
3.6
3.6
3.6
7.2
7.2
7.2
7.2
10.7
10.7
10.7
10.7
10.7
10.7 | ALEC V
4.5
4.5
4.5
4.5
9.0
9.0
9.0
9.0
9.0
9.0
13.5
13.5
13.5
13.5
13.5 | MLHC 4.3
4.3
4.3
4.3
4.3
4.3
4.3
8.6
8.6
8.6
8.6
12.9
12.9
12.9
12.9
12.9
12.9
12.9
 | VEHC 1.1
1.1
1.1
1.1
1.1
2.2
2.2
2.2 | HC WI
3.8
3.8
3.8
3.8
3.8
7.5
7.5
7.5
11.3
11.3
11.3
11.3
11.3
11.3 | LEHC
4.5
4.5
4.5
9.0
9.0
9.0
9.0
9.0
13.5
13.5
13.5
13.5
13.5
13.5 |
| | 394,600 1 Baseline 1 22,52 2 22,253 22,253 22,254 22,556 4 22,556 6 45,000 0 67,676 1 67,676 2 67,676 4 67,676 5 67,676 6 67,676 7 67,676

 | per day
1081.1
2
W
0.66
0.66
0.66
0.66
1.33
1.33
1.33
1.33
1.99
1.99
1.99
1.99
1.99
1.99
1.99
1.99
1.99
1.99
1.99
1.99
1.99
1.99
1.99
1.99
1.99
1.99
1.99
1.99
1.99
1.99
1.99
1.99
1.99
1.99
1.99
1.99
1.99
1.99
1.99
1.99
1.99
1.99
1.99
1.99
1.99
1.99
1.99
1.99
1.99
1.99
1.99
1.99
1.99
1.99
1.99
1.99
1.99
1.99
1.99
1.99
1.99
1.99
1.99
1.99
1.99
1.99
1.99
1.99
1.99
1.99
1.99
1.99
1.99
1.99
1.99
1.99
1.99
1.99
1.99
1.99
1.99
1.99
1.99
1.99
1.99
1.99
1.99
1.99
1.99
1.99
1.99
1.99
1.99
1.99
1.99
1.99
1.99
1.99
1.99
1.99
1.99
1.99
1.99
1.99
1.99
1.99
1.99
1.99
1.99
1.99
1.99
1.99
1.99
1.99
1.99
1.99
1.99
1.99
1.99
1.99
1.99
1.99
1.99
1.99
1.99
1.99
1.99
1.99
1.99
1.99
1.99
1.99
1.99
1.99
1.99
1.99
1.99
1.99
1.99
1.99
1.99
1.99
1.99
1.99
1.99
1.99
1.99
1.99
1.99
1.99
1.99
1.99
1.99
1.99
1.99
1.99
1.99
1.99
1.99
1.99
1.99
1.99
1.99
1.99
1.99
1.99
1.99
1.99
1.99
1.99
1.99
1.99
1.99
1.99
1.99
1.99
1.99
1.99
1.99
1.99
1.99
1.99
1.99
1.99
1.99
1.99
1.99
1.99
1.99
1.99
1.99
1.99
1.99
1.99
1.99
1.99
1.99
1.99
1.99
1.99
1.99
1.99
1.99
1.99
1.99
1.99
1.99
1.99
1.99
1.99
1.99
1.99
1.99
1.99
1.99
1.99
1.99
1.99
1.99
1.99
1.99
1.99
1.99
1.99
1.99
1.99
1.99
1.99
1.99
1.99
1.99
1.99
1.99
1.99
1.99
1.99
1.99
1.99
1.99
1.99
1.99
1.99
1.99
1.99
1.99
1.99
1.99
1.99
1.99
1.99
1.99
1.99
1.99
1.99
1.99
1.99
1.99
1.99
1.99
1.99
1.99
1.99
1.99
1.99
1.99
1.99
1.99
1.99
1.99
1.99
1.99
1.99
1.99
1.99
1.99
1.99
1.99
1.99
1.99
1.99
1.99
1.99
1.99
1.99
1.99
1.99
1.99
1.99
1.99
1.99
1.99
1.99
1.99
1.99
1.99
1.99
1.99
1.99
1.99
1.99
1.99
1.99
1.99
1.99
1.99
1.99
1.99
1.99
1.99
1.99
1.99
1.99
1.99
1.99
1.99
1.99 | 45.05 4 3 3 4 5 2.9 5 2.9 6 2.9 6 5.9 6 5.9 6 5.9 6 5.9 6 8.8 6 8.8 6 8.8 6 8.8 6 8.8 6 8.8 6 8.8 6 8.8 6 8.8 6 8 8 8 6 8 8 8 6 8 8 8 6 8 8 8 6 8 8 8 6 8 8 8 8 6 8

 | att bulb equivel 4 5 H C 0 0.0 10 0.0 10 0.0 10 0.0 10 0.0 10 0.0 10 0.0 10 0.0 10 0.0 10 0.0 10 0.0 10 0.0 10 0.0 10 0.0 10 0.0 10 0.0 10 0.0 10 0.0 10 0.0 10 0.0

 | WL 03 3.6 0.3 3.6 0.3 3.6 0.3 3.6 0.7 7.2 0.7 7.2 0.7 7.2 0.7 7.2 0.7 7.2 0.7 7.2 0.10 10.7 1.0 10.7 1.0 10.7 1.0 10.7 1.0 10.7 1.0 10.7 1.0 10.7 1.0 10.7 1.0 10.7 1.0 10.7 1.0 10.7

 | 0.6
0.6
0.6
1.3
1.3
1.3
1.3
1.3
1.9
1.9
1.9
1.9
1.9
1.9
1.9
1.9
1.9
1.9 | WC 0.6 1.0 0.6 1.0 0.6 1.0 0.6 1.0 0.6 1.0 1.3 2.0 1.3 2.0 1.3 2.0 1.3 2.0 1.3 2.0 1.9 2.9 1.9 2.9 1.9 2.9 1.9 2.9 1.9 2.9 1.9 2.9 1.9 2.9 1.9 2.9 1.9 2.9 1.9 2.9 1.9 2.9 1.9 2.9 1.9 2.9 1.9 2.9 1.9 2.9 1.9 2.9
 | LE
LH
2.9
2.9
2.9
2.9
5.9
5.9
5.9
5.9
5.9
8.8
8.8
8.8
8.8
8.8
8.8
8.8
8 | LC
2.9
2.9
2.9
2.9
5.9
5.9
5.9
5.9
5.9
5.9
5.9
8.8
1
8.8
1
8.8
1
8.8
1
8.8
1
8.8
1
8.8
1
8.8
1
8.8
1
8.8
1
8.8
1
8.8
1
8.8
1
8.8
1
8.8
1
8.8
1
8.8
1
8.8
1
8.8
1
8.8
1
8.8
1
8.8
1
8.8
1
8.8
1
8.8
1
8.8
1
8.8
1
8.8
1
8.8
1
8.8
1
8.8
1
8.8
1
8.8
1
8.8
1
8.8
1
8.8
1
8.8
1
8.8
1
8.8
1
8.8
1
8.8
1
8.8
1
8.8
1
8.8
1
8.8
1
8.8
1
8.8
1
8.8
1
8.8
1
8.8
1
8.8
1
8.8
1
8.8
1
8.8
1
8.8
1
8.8
1
8.8
1
8.8
1
8.8
1
8.8
1
8.8
1
8.8
1
8.8
1
8.8
1
8.8
1
8.8
1
8.8
1
8.8
1
8.8
1
8.8
1
8.8
1
8.8
1
8.8
1
8.8
1
8.8
1
8.8
1
8.8
1
8.8
1
8.8
1
8.8
1
8.8
1
8.8
1
8.8
1
8.8
1
8.8
1
8.8
1
8.8
1
8.8
1
8.8
1
8.8
1
8.8
1
8.8
1
8.8
1
8.8
1
8.8
1
8.8
1
8.8
1
8.8
1
8.8
1
8.8
1
8.8
1
8.8
1
8.8
1
8.8
1
8.8
1
8.8
1
8.8
1
8.8
1
8.8
1
8.8
1
8.8
1
8.8
1
8.8
1
8.8
1
8.8
1
8.8
1
8.8
1
8.8
1
8.8
1
8.8
1
8.8
1
8.8
1
8.8
1
8.8
1
8.8
1
8.8
1
8.8
1
8.8
1
8.8
1
8.8
1
8.8
1
8.8
1
8.8
1
8.8
1
8.8
1
8.8
1
8.8
1
8.8
1
8.8
1
8.8
1
8.8
1
8.8
1
8.8
1
8.8
1
8.8
1
8.8
1
8.8
1
8.8
1
8.8
1
8.8
1
8.8
1
8.8
1
8.8
1
8.8
1
8.8
1
8.8
1
8.8
1
8.8
1
8.8
1
8.8
1
8.8
1
8.8
1
8.8
1
8
1
 | EH 0.0 3.6 0.0 3.6 0.0 3.6 0.0 3.6 0.0 3.6 0.0 3.6 0.0 7.2 0.0 7.2 0.0 7.2 0.0 0.8 0.0 0.8 0.0 0.8 0.0 0.8 0.0 0.8 0.0 0.8 0.0 0.8 0.0 0.8 0.0 0.8 0.0 0.8 0.0 0.8 0.0 0.8 0.0

 | C HC
0.4
0.4
0.4
0.4
0.4
0.7
0.7
0.7
0.7
0.7
1.1
1.1
1.1
1.1
1.1
1.1
1.1
1.1
 | WLE 0.3 3.6 0.3 3.6 0.3 3.6 0.3 3.6 0.3 3.6 0.3 7.2 0.7 7.2 0.7 7.2 0.7 7.2 0.7 7.2 0.7 7.2 0.7 7.2 0.7 7.2 0.7 7.2 0.7 7.2 0.0 10.7 1.0 0.10.7 1.0 0.10.7 1.0 0.10.7 1.0 0.10.7 1.0 0.10.7 1.0 0.10.7 1.0 0.10.7
 | VLH VLC 3.6 4 3.6 4 3.6 4 3.6 4 3.6 4 3.6 4 3.6 4 3.6 4 7.2 8 7.2 8 7.2 10 10.7 12 10.7 12 10.7 12 10.7 12 10.7 12 10.7 12 10.7 12 10.7 12
 | WEH 4.3 0.6 4.3 0.6 4.3 0.6 4.3 0.6 4.3 0.6 4.3 0.6 1.3 3.6 4.3 0.6 1.3 3.6 3.6 1.3 3.6 1.3 3.6 1.3 3.6 1.9 2.9 1.9 2.9 1.9 2.9 1.9 2.9 1.9 2.9 1.9 2.9 1.9 2.9 1.9 2.9 1.9 2.9 1.9 2.9 1.9 2.9 1.9 2.9 1.9 2.9 1.9 2.9 1.9
 | VEC WHC 1.1 1 1.1 1 1.1 1 1.1 1 1.1 1 1.1 1 1.1 1 1.1 1 1.1 1 1.1 1 1.1 1 2.2 2 2.2 2 2.2 2 3.2 2 3.2 2 3.2 2 3.2 2 3.2 2
 | LEH L 0 2.9 0 2.9 0 2.9 0 2.9 0 2.9 0 2.9 0 2.9 0 2.9 0 5.9 0 5.9 9 8.8 9 8.8 9 8.8 9 8.8 9 8.8 9 8.8 9 8.8 9 8.8 9 8.8 9 8.8 9 8.8 9 8.8 | EC L
3.8
3.8
3.8
3.8
3.8
7.5
7.5
7.5
7.5
11.3
11.3
11.3
11.3
11.3
11.3
11.3
11.3
11.3
 | HC 5
3.6
3.6
3.6
3.6
7.2
7.2
7.2
7.2
7.2
7.2
10.8
10.8
10.8
10.8
10.8
10.8
10.8
10.8 | HC W
0.4
0.4
0.4
0.4
0.7
0.7
0.7
0.7
1.1
1.1
1.1
1.1
1.1
1.1
1.1
1.1
1.1 | LEH W
3.6
3.6
3.6
7.2
7.2
7.2
7.2
10.7
10.7
10.7
10.7
10.7
10.7
10.7
10.7
10.7
 | ALEC V
4.5
4.5
4.5
4.5
9.0
9.0
9.0
9.0
9.0
13.5
13.5
13.5
13.5
13.5
13.5
13.5
13.5 | MLHC 4.3
4.3
4.3
4.3
4.3
4.3
4.3
4.3
8.6
8.6
8.6
8.6
12.9
12.9
12.9
12.9
12.9
12.9
12.9
12.9
 | VEHC LE
1.1
1.1
1.1
1.1
2.2
2.2
2.2
2.2 | HC WI
3.8
3.8
3.8
3.8
3.8
3.8
7.5
7.5
7.5
7.5
11.3
11.3
11.3
11.3
11.3
11.3
11.3
11.3
11.3
11.3 | LEHC
4.5
4.5
4.5
4.5
9.0
9.0
9.0
9.0
9.0
9.0
9.0
9.0
9.0
9.0 |
| | 394,600 Baseline 1 22.5 3 22.5 4 22.5 5 5 6 9 45.00 0 67.65 6 67.66 67.66 67.67.67 68 40.07.67.67

 | Per day
1081.1
2
W
0.66
0.66
0.66
0.66
0.33
1.33
1.33
1.33
1.33
1.9
1.99
1.99
1.99
1.99
1.99
1.99
1.9
1. | 45.05 4 L E 2.9 1 2.9 1 2.9 1 2.9 1 2.9 1 2.9 1 3.9 1 5.9 1 5.9 1 8.8

 | att bulb equivel 4 5 4 5 1 0 0 0.0 0.0 0.0 0.0 0.0 0.0 0.0 0.0 0.0 0.0 0.0 0.0 0.0 0.0 0.0 0.0 0.0 0.0 0.0 0.0 0.0 0.0 0.0 0.0 0.0 0.0 0.0 0.0 0.0 0.0 0.0 0.0 0.0 0.0 0.0

 | WL 0.3 3.6 0.3 3.6 0.3 3.6 0.3 3.6 0.3 3.6 0.7 7.2 0.7 7.2 1.0 10.7 1.0 10.7 1.0 10.7 1.0 10.7 1.0 10.7 1.0 10.7 1.0 10.7 1.0 10.7 1.0 10.7 1.0 10.7 1.0 10.7 1.0 10.7 1.0 10.7

 | 0.6
0.6
0.6
0.6
1.3
1.3
1.3
1.3
1.3
1.3
1.3
1.3
1.9
1.9
1.9
1.9
1.9
1.9
1.9
1.9
1.9
1.9 | WC 0.6 1.0 0.6 1.0 0.6 1.0 0.6 1.0 0.6 1.0 1.3 2.0 1.3 2.0 1.3 2.0 1.3 2.0 1.3 2.0 1.9 2.9 1.9 2.9 1.9 2.9 1.9 2.9 1.9 2.9 1.9 2.9 1.9 2.9 1.9 2.9 1.9 2.9 1.9 2.9 1.9 2.9 1.9 2.9 1.9 2.9 1.9 2.9 1.9 2.9 1.9 2.9
 | LE
LH
2.9
2.9
2.9
2.9
5.9
5.9
5.9
5.9
8.8
8.8
8.8
8.8
8.8
8.8
8.8
8.8
8.8
8 | LC
2.9
2.9
2.9
5.9
5.9
5.9
5.9
5.9
5.9
8.8
1
8.8
1
8.8
1
8.8
1
8.8
1
8.8
1
8.8
1
8.8
1
8.8
1
8.8
1
8.8
1
8.8
1
8.8
1
8.8
1
8.8
1
8.8
1
8.8
1
8.8
1
8.8
1
8.8
1
8.8
1
8.8
1
8.8
1
8.8
1
8.8
1
8.8
1
8.8
1
8.8
1
8.8
1
8.8
1
8.8
1
8.8
1
8.8
1
8.8
1
8.8
1
8.8
1
8.8
1
8.8
1
8.8
1
8.8
1
8.8
1
8.8
1
8.8
1
8.8
1
8.8
1
8.8
1
8.8
1
8.8
1
8.8
1
8.8
1
8.8
1
8.8
1
8.8
1
8.8
1
8.8
1
8.8
1
8.8
1
8.8
1
8.8
1
8.8
1
8.8
1
8.8
1
8.8
1
8.8
1
8.8
1
8.8
1
8.8
1
8.8
1
8.8
1
8.8
1
8.8
1
8.8
1
8.8
1
8.8
1
8.8
1
8.8
1
8.8
1
8.8
1
8.8
1
8.8
1
8.8
1
8.8
1
8.8
1
8.8
1
8.8
1
8.8
1
8.8
1
8.8
1
8.8
1
8.8
1
8.8
1
8.8
1
8.8
1
8.8
1
8.8
1
8.8
1
8.8
1
8.8
1
8.8
1
8.8
1
8.8
1
8.8
1
8.8
1
8.8
1
8.8
1
8.8
1
8.8
1
8.8
1
8.8
1
8.8
1
8.8
1
8.8
1
8.8
1
8.8
1
8.8
1
8.8
1
8.8
1
8.8
1
8.8
1
8.8
1
8.8
1
8.8
1
8.8
1
8.8
1
8.8
1
8.8
1
8.8
1
8.8
1
8.8
1
8.8
1
8.8
1
8.8
1
8.8
1
8.8
1
8.8
1
8.8
1
8.8
1
8.8
1
8.8
1
8.8
1
8.8
1
8.8
1
8.8
1
8.8
1
8.8
1
8.8
1
8.8
1
8.8
1
8.8
1
8.8
1
8.8
1
8.8
1
8.8
1
8.8
19
1
8.9
1
8.9
1
8.9
1
8.9
1
8.9
1
8.9
1
8.9
1
8.9
1
8.9
1
8.9
18.9
1
 | EH 0.0 3.6 0.0 3.6 0.0 3.6 0.0 3.6 0.0 3.6 0.0 3.7 0.0 7.2 0.0 7.2 0.0 7.2 0.0 0.8 0.0 0.8 0.0 0.8 0.0 0.8 0.0 0.8 0.0 0.8 0.0 0.8 0.0 0.8 0.0 0.8 0.0 0.8 0.0 0.8 0.0 0.8 0.0

 | C HC
0.4
0.4
0.4
0.4
0.4
0.7
0.7
0.7
0.7
0.7
1.1
1.1
1.1
1.1
1.1
1.1
 | WLE 0.3 3.6 0.3 3.6 0.3 3.6 0.3 3.6 0.7 7.2 0.7 7.2 0.7 7.2 0.7 7.2 0.7 7.2 0.7 0.7 1.0 10.7 1.0 10.7 1.0 10.7 1.0 10.7 1.0 10.7 1.0 10.7 1.0 10.7 1.0 10.7 1.0 10.7 1.0 10.7 1.0 10.7
 | VLH VLC 3.6 4 3.6 4 3.6 4 3.6 4 3.6 4 3.6 4 3.6 4 3.6 4 3.6 4 3.6 4 3.6 4 7.2 8 7.2 8 10.7 12 10.7 12 10.7 12 10.7 12 10.7 12 10.7 12 10.7 12 10.7 12 10.7 12 10.7 12 10.7 12 10.7 12 10.7 12 10.7 12 10.7 12
 | WEH 4.3 0.6 4.3 0.6 4.3 0.6 4.3 0.6 4.3 0.6 4.3 0.6 4.3 0.6 4.3 0.6 4.3 0.6 4.3 0.6 6 1.3 3.6 6 1.3 3.6 6 1.3 3.6 1.3 3.6 9 1.9 2.9 9 1.9 2.9 1.9
 | WEC WHC 1.1 1 1.1 1 1.1 1 1.1 1 1.1 1 1.1 1 1.1 1 1.1 1 1.2 2 2.2 2 2.2 2 2.2 2 2.2 2 2.2 2 2.2 2 2.2 2 2.2 2 2.3.2 2 3.2 2 3.2 2 3.2 2 3.2 2 3.2 2 3.2 2 3.2 2 3.2 2 3.2 2 3.2 2 3.2 2 3.2 2 3.2 2 3.2 2 3.2 2 3.3
 | LEH L 0 2.9 0 2.9 0 2.9 0 2.9 0 2.9 0 0.9 0 0.9 0 5.9 0 5.9 0 5.9 9 8.8 9 8.8 9 8.8 9 8.8 9 8.8 9 8.8 9 8.8 9 8.8 9 8.8 9 8.8 | EC L
3.8
3.8
3.8
3.8
3.8
3.8
7.5
7.5
7.5
7.5
11.3
11.3
11.3
11.3
11.3
11.3
11.3
 | HC 5
3.6
3.6
3.6
3.6
7.2
7.2
7.2
7.2
7.2
7.2
7.2
10.8
10.8
10.8
10.8
10.8
10.8 | HC W
0.4
0.4
0.4
0.4
0.7
0.7
0.7
0.7
1.1
1.1
1.1
1.1
1.1
1.1
1.1
1.1 | LEH W
3.6
3.6
3.6
3.6
7.2
7.2
7.2
7.2
10.7
10.7
10.7
10.7
10.7
10.7
10.7
10.7
 | ALEC V
4.5
4.5
4.5
4.5
9.0
9.0
9.0
9.0
9.0
13.5
13.5
13.5
13.5
13.5
13.5
13.5 | MLHC 4.3
4.3
4.3
4.3
4.3
4.3
4.3
8.6
8.6
8.6
8.6
12.9
12.9
12.9
12.9
12.9
12.9
12.9
12.9
 | VEHC LE
1.1
1.1
1.1
1.1
1.1
2.2
2.2
2.2 | HC WI
3.8
3.8
3.8
3.8
3.8
7.5
7.5
7.5
11.3
11.3
11.3
11.3
11.3
11.3
11.3
11.3 | LEHC
4.5
4.5
4.5
4.5
9.0
9.0
9.0
9.0
9.0
13.5
13.5
13.5
13.5
13.5
13.5 |
| i
t
1
1
1
1
1
1
1
1
1
1
1
1
1
1
1
1
1
1 | 6 394,600 Baseline 1 Baseline 22.5 1 22.5 2 22.5 5 22.5 6 45.00 0 67.67 3 67.67 4 67.67 5 67.68 6 67.67 6 67.67 7 67.68 8 45.00 0 67.63 0 67.64 0 7 0 7 0 45.00 0 45.00

 | per day
1081.1
2
W
0.6
0.6
0.6
0.6
0.6
0.6
1.3
1.3
1.3
1.3
1.3
1.3
1.3
1.9
1.9
1.9
1.9
1.9
1.9
1.9
1.9 | 45.05 4 L E 2.9 0 2.9 0 2.9 0 2.9 0 5.9 0 5.9 0 8.8 0 8.8 0 8.8 0 8.8 0 8.8 0 8.8 0 8.8 0 8.8 0 8.8 0 8.8 0 8.8 0 8.8 0 8.8 0 8.8 0 8.8 0 9.9 0 9.9 0 9.9 0 9.9 0 9.9 0 9.9 0 9.9 0 9.9 0 9.9 0 9.9 0 9.9 0 9.9

 | att bub equivel 4 5 H C 0 H C 0 D 0.0 0

 | Image: constraint of the system 0.3 3.6 0.3 3.6 0.3 3.6 0.3 3.6 0.3 3.6 0.7 7.2 0.7 7.2 0.7 7.2 0.10 10.7 1.0 10.7 1.0 10.7 1.0 10.7 1.0 10.7 1.0 10.7 1.0 10.7 1.0 10.7 1.0 10.7 1.0 10.7 1.0 10.7 1.0 10.7 1.0 10.7 1.0 10.7 0.7 7.2 0.7 7.2

 | 0.6
0.6
0.6
0.6
1.3
1.3
1.3
1.3
1.3
1.3
1.3
1.3
1.9
1.9
1.9
1.9
1.9
1.9
1.9
1.9
1.9
1.9 | WC 0.6 1.0 0.6 1.0 0.6 1.0 0.6 1.0 0.6 1.0 1.3 2.0 1.3 2.0 1.3 2.0 1.3 2.0 1.3 2.0 1.9 2.9 1.9 2.9 1.9 2.9 1.9 2.9 1.9 2.9 1.9 2.9 1.9 2.9 1.9 2.9 1.9 2.9 1.9 2.9 1.9 2.9 1.9 2.9 1.9 2.9 1.3 2.0 1.3 2.0
 | LE LH
2.9
2.9
2.9
2.9
5.9
5.9
5.9
5.9
8.8
8.8
8.8
8.8
8.8
8.8
8.8
8
 | LC
2.9
2.9
2.9
5.9
5.9
5.9
5.9
8.8
1
8.8
1
8.8
1
8.8
1
8.8
1
8.8
1
8.8
1
8.8
1
8.8
1
8.8
1
8.8
1
8.8
1
8.8
1
8.8
1
5.9
5.9
5.9
5.9
5.9
5.9
5.9
5.9
5.9
5.9
 | EH 0.0 3.6 0.0 3.6 0.0 3.6 0.0 3.6 0.0 3.6 0.0 3.6 0.0 7.2 0.0 7.2 0.0 7.2 0.0 0.8 0.0 0.8 0.0 0.8 0.0 0.8 0.0 0.8 0.0 0.8 0.0 0.8 0.0 0.8 0.0 0.8 0.0 0.8 0.0 0.8 0.0 0.8 0.0 0.8 0.0 0.8 0.0 0.8 0.0 0.7 0.0 72 0.0 72 0.0 72 0.0

 | C HC
0.4
0.4
0.4
0.4
0.7
0.7
0.7
0.7
1.1
1.1
1.1
1.1
1.1
1.1
1.1
1.1
1.1
0.7
0.7
0.7
0.7
 | WLE 03 3.6 03 3.6 03 3.6 03 3.6 07 7.2 07 7.2 07 7.2 07 7.2 07 7.2 0 0.07 10 0.07 10 0.07 10 0.07 10 0.07 10 0.07 10 0.07 10 0.7 0.7 7.2 0.7 7.2 0.7 0.7
 | VLH VLC 3.6 4 3.6 4 3.6 4 3.6 4 3.6 4 3.6 4 3.6 4 3.6 4 7.2 8 7.2 8 7.2 8 7.2 8 7.10.7 12 10.7 12 10.7 12 10.7 12 10.7 12 10.7 12 10.7 12 10.7 12 10.7 12 10.7 12 10.7 12 7.2 8 7.2 8 7.2 8 7.2 8 7.2 8 7.2 8
 | WEH WEH 4.3 0.6 4.3 0.6 4.3 0.6 4.3 0.6 4.3 0.6 8.6 1.3 8.6 1.3 8.6 1.3 9 1.9 2.9 1.9 2.9 1.9 2.9 1.9 2.9 1.9 2.9 1.9 2.9 1.9 3.6 1.3 3.6 1.3 3.6 1.3 3.6 1.3 3.6 1.3 3.6 1.3 3.6 1.3 3.6 1.3 3.6 1.3
 | WEC WHC 1.1 1 1.1 1 1.1 1 1.1 1 1.1 1 1.1 1 1.1 1 1.1 1 1.2 2 2.2 2 2.2 2 2.2 2 3.2 2 3.2 2 3.2 2 3.2 2 3.2 2 3.2 2 3.2 2 3.2 2 3.2 2 3.2 2 3.2 2 3.2 2 2.2 2 2.2 2 2.2 2
 | LEH L 0 2.9 0 2.9 0 2.9 0 2.9 0 2.9 0 5.9 0 5.9 0 5.9 0 5.9 9 8.8 10 9.9 | EC L
3.8
3.8
3.8
3.8
3.8
3.8
7.5
7.5
11.3
11.3
11.3
11.3
11.3
11.3
11.3
11.3
11.3
11.3
11.3
11.3
11.3
11.3
11.3
11.3
11.3
11.3
11.3
11.3
11.3
11.3
11.3
11.3
11.3
11.3
11.3
11.3
11.3
11.3
11.3
11.3
11.3
11.3
11.3
11.3
11.3
11.3
11.3
11.3
11.3
11.3
11.3
11.3
11.3
11.3
11.3
11.3
11.3
11.3
11.3
11.3
11.3
11.3
11.3
11.3
11.3
11.3
11.3
11.3
11.3
11.3
11.3
11.3
11.3
11.3
11.3
11.3
11.3
11.3
11.3
11.3
11.3
11.3
11.3
11.3
11.3
11.3
11.3
11.3
11.3
11.3
11.3
11.3
11.3
11.3
11.3
11.3
11.3
11.3
11.3
11.3
11.3
11.3
11.3
11.3
11.3
11.3
11.3
11.3
11.3
11.3
11.3
11.3
11.3
11.3
11.3
11.3
11.3
11.3
11.3
11.3
11.3
11.3
11.3
11.3
11.3
11.3
11.3
11.3
11.3
11.3
11.3
11.3
11.3
11.3
11.3
11.3
11.3
11.3
11.3
11.3
11.3
11.3
11.3
11.3
11.3
11.3
11.3
11.3
11.3
11.3
11.3
11.3
11.3
11.3
11.3
11.3
11.3
11.3
11.3
11.3
11.3
11.3
11.3
11.3
11.3
11.3
11.3
11.3
11.3
11.3
11.3
11.3
11.3
11.3
11.3
11.3
11.3
11.3
11.3
11.3
11.3
11.3
11.3
11.3
11.3
11.3
11.3
11.3
11.3
11.3
11.3
11.3
11.3
11.3
11.3
11.3
11.3
11.3
11.3
11.3
11.3
11.3
11.3
11.3
11.3
11.3
11.3
11.3
11.3
11.3
11.3
11.3
11.3
11.3
11.3
11.3
11.3
11.3
11.3
11.3
11.3
11.3
11.3
11.3
11.3
11.3
11.3
11.3
11.3
11.3
11.3
11.3
11.3
11.3
11.3
11.3
11.3
11.3
11.3
11.3
11.3
11.3
11.3
11.3
11.3
11.3
11.3
11.3
11.3
11.3
11.3
11.3
11.3
11.3
11.3
11.3
11.3
11.3
11.3
11.3
11.3
11.3
11.3
11.3
11.3
11.3
11.3
11.3
11.3
11.3
11.3
11.3
11.3
11.3
11.3
11.3
11.3
11.3
11.3
11.3
11.3
11.3
11.3
11.3
11.3
11.3
11.3
11.3
11.3
11.3
11.3
11.3
11.3
11.3
11.3
11.3
11.3
11.3
11.3
11.3
11.3
11.3
11.3
11.3
11.3
11.3
11.3
11.3
11.3
11.3
11.3
11.3
11.3
11.3
11.3
11.3
11.3
11.3
11.3
11.3
11.3
11.3
11.3
11.3
11.3
11.3
11.3
11.3
11.3
11.3
11.3
11.3
11.3
11.3
11.3
11.3
11.3
11.3
11.3
11.3
11.3
1.
 | HC 3.6
3.6
3.6
3.6
7.2
7.2
7.2
7.2
10.8
10.8
10.8
10.8
10.8
10.8
10.8
10.8 | EHC W
0.4
0.4
0.4
0.4
0.7
0.7
0.7
0.7
1.1
1.1
1.1
1.1
1.1
1.1
1.1
1.1
1.1
0.7
0.7
0.7 | Number W 3.6 3.6 3.6 3.6 3.6 3.6 7.2 7.2 10.7 10.7 10.7 10.7 10.7 10.7 10.7 7.2 10.7 7.2 10.7 7.2 10.7 7.2 10.7 7.2 7.2 7.2 7.2 7.2 7.2 7.2
 | ALEC 4.5
4.5
4.5
4.5
9.0
9.0
9.0
9.0
13.5
13.5
13.5
13.5
13.5
13.5
13.5
13.5 | MUHC 4.3
4.3
4.3
4.3
4.3
4.3
4.3
4.3
6.6
8.6
12.9
12.9
12.9
12.9
12.9
12.9
12.9
12.9
 | VEHC LE
1.1
1.1
1.1
1.1
1.1
1.1
2.2
2.2 | HC WI
3.8
3.8
3.8
3.8
3.8
3.8
3.8
7.5
7.5
7.5
11.3
11.3
11.3
11.3
11.3
11.3
11.3
11.3
11.3
11.3
11.3
11.3
11.3
11.3
11.3
11.3
11.3
11.3
11.3
11.3
11.3
11.3
11.3
11.3
11.3
11.3
11.3
11.3
11.3
11.3
11.3
11.3
11.3
11.3
11.3
11.3
11.3
11.3
11.3
11.3
11.3
11.3
11.3
11.3
11.3
11.3
11.3
11.3
11.3
11.3
11.3
11.3
11.3
11.3
11.3
11.3
11.3
11.3
11.3
11.3
11.3
11.3
11.3
11.3
11.3
11.3
11.3
11.3
11.3
11.3
11.3
11.3
11.3
11.3
11.3
11.3
11.3
11.3
11.3
11.3
11.3
11.3
11.3
11.3
11.3
11.3
11.3
11.3
11.3
11.3
11.3
11.3
11.3
11.3
11.3
11.3
11.3
11.3
11.3
11.3
11.3
11.3
11.3
11.3
11.3
11.3
11.3
11.3
11.3
11.3
11.3
11.3
11.3
11.3
11.3
11.3
11.3
11.3
11.3
11.3
11.3
11.3
11.3
11.3
11.3
11.3
11.3
11.3
11.3
11.3
11.3
11.3
11.3
11.3
11.3
11.3
11.3
11.3
11.3
11.3
11.3
11.3
11.3
11.3
11.3
11.3
11.3
11.3
11.3
11.3
11.3
11.3
11.3
11.3
11.3
11.3
11.3
11.3
11.3
11.3
11.3
11.3
11.3
11.3
11.3
11.3
11.3
11.3
11.3
11.3
11.3
11.3
11.3
11.3
11.3
11.3
11.3
11.3
11.3
11.3
11.3
11.3
11.3
11.3
11.3
11.3
11.3
11.3
11.3
11.3
11.3
11.3
11.3
11.3
11.3
11.3
11.3
11.3
11.3
11.3
11.3
11.3
11.3
11.3
11.3
11.3
11.3
11.3
11.3
11.3
11.3
11.3
11.3
11.3
11.3
11.3
11.3
11.3
11.3
11.3
11.3
11.3
11.3
11.3
11.3
11.3
11.3
11.3
11.3
11.3
11.3
11.3
11.3
11.3
11.3
11.3
11.3
11.3
11.3
11.3
11.3
11.3
11.3
11.3
11.3
11.3
11.3
11.3
11.3
11.3
11.3
11.3
11.3
11.3
11.3
11.3
11.3
11.3
11.3
11.3
11.3
11.3
11.3
11.3
11.3
11.3
11.3
11.3
11.3
11.3
11.3
11.3
11.3
11.3
11.3
11.3
11.3
11.3
11.3
11.3
11.3
11.3
11.3
11.3
11.3
11.3
11.3
11.3
11.3
11.3
11.3
11.3
11.3
11.3
11.3
11.3
11.3
11.3
11.3
11.3
11.3
11.3
11.3
11.3
11.3
11.3
11.3
11.3
11.3
11.3
11.3
11.3
11.3
11.3
11.3
11.3
11.3
11.3
11.3
11.3
11.3
11.3
11.3
11.3
11.3
11.3
11.3
11.3
11.3
11.3
11.3
11. | LEHC
4.5
4.5
4.5
4.5
9.0
9.0
9.0
9.0
9.0
9.0
13.5
13.5
13.5
13.5
13.5
13.5
13.5
13.5 |
| i
t
 | 6 394,600 1 Baseline 2 22:5:3 2 22:5:5 5 22:5:5 6 45:0:6 9 45:0:0 0 6:7:6:7 4 6:7:6:5 5 6:7:6:6 6 6:6:6:6:6 6 6:7:6:6 6 6:7:6:6 6 6:7:6:6 7 7:6:6:7 6 6:7:6:6 9 45:0:0 0 4:5:0 0 4:5:0

 | per day
108.1.1
V
V
V
V
V
V
V
V
V
V
V
V
V | 45.05 4 2 3 L 2 2.9 1 2.9 1 2.9 1 2.9 1 3.9 1 5.9 1 5.9 1 8.8 1 8.8 1 8.8 1 8.8 1 8.8 1 8.8 1 8.8 1 8.8 1 8.8 1 8.8 1 9 8.8 1 5.9 1 5.9 1 5.9 1 5.9 1 5.9 1 5.9

 | att bulb equivel att bulb equivel b H C b 0 0 0.0 0.0 0.0 0.0 0.0

 | WL 03 3.6 0.3 3.6 0.3 3.6 0.3 3.6 0.7 7.2 0.7 7.2 0.7 7.2 1.0 10.7 1.0 7.2

 | 0.6
0.6
0.6
0.6
1.3
1.3
1.3
1.3
1.3
1.3
1.3
1.3
1.9
1.9
1.9
1.9
1.9
1.9
1.9
1.9
1.9
1.9 | WC 0.6 1.0 0.6 1.0 0.6 1.0 0.6 1.0 0.7 1.0 1.3 2.0 1.3 2.0 1.3 2.0 1.9 2.9 1.9 2.9 1.9 2.9 1.9 2.9 1.9 2.9 1.9 2.9 1.9 2.9 1.9 2.9 1.9 2.9 1.9 2.9 1.9 2.9 1.9 2.9 1.9 2.9 1.3 2.0
 | LE
LH
2.9
2.9
2.9
2.9
5.9
5.9
5.9
5.9
5.9
8.8
8.8
8.8
8.8
8.8
8.8
8.8
8.8
8.8
8 | LC
2.9
2.9
2.9
5.9
5.9
5.9
5.9
5.9
5.9
5.9
8.8
1
8.8
1
8.8
1
8.8
1
8.8
1
8.8
1
8.8
1
8.8
1
8.8
1
8.8
1
8.8
1
8.8
1
8.8
1
8.8
1
8.8
1
5.9
5.9
5.9
5.9
5.9
5.9
5.9
5.9
5.9
5.9
 | EH 0.0 3.6 0.0 3.6 0.0 3.6 0.0 3.6 0.0 3.6 0.0 3.7 0.0 7.2 0.0 7.2 0.0 0.8 0.0 0.72 0.0

 | C HC
0.4
0.4
0.4
0.4
0.7
0.7
0.7
0.7
1.1
1.1
1.1
1.1
1.1
1.1
1.1
1.1
1.1
0.7
0.7
 | WLE 0.3 3.6 0.3 3.6 0.3 3.6 0.3 3.6 0.3 3.6 0.3 7.72 0.7 7.22 0.7 7.22 1.0 10.7 1.0 10.7 1.0 0.10.7 1.0 0.10.7 1.0 0.10.7 1.0 0.10.7 1.0 0.10.7 1.0 0.10.7 1.0 0.10.7 1.0 0.10.7 1.0 0.10.7 1.0 0.10.7 1.0 0.10.7 1.0 0.10.7 1.0 0.10.7 1.0 0.10.7 1.0 0.10.7 1.0 0.10.7
 | WLH WLC 3.6 4 3.6 4 3.6 4 3.6 4 3.6 4 3.6 4 3.6 4 3.6 4 3.6 4 3.6 4 3.6 4 3.6 4 3.6 4 3.6 4 3.6 4 7.2 8 7.0.7 12 10.7 12 10.7 12 10.7 12 10.7 12 10.7 12 10.7 12 10.7 12 10.7 12 10.7 12 10.7 12 10.7 12 10.7 12 10.7 12 10.7 12 10.7 12 10.7 12
 | WEH NEH 4.3 0.6 4.3 0.6 4.3 0.6 4.3 0.6 4.3 0.6 4.3 0.6 3.6 1.3 3.6 1.3 3.6 1.3 2.9 1.9 2.9 1.9 2.9 1.9 2.9 1.9 2.9 1.9 2.9 1.9 2.9 1.9 2.9 1.9 2.9 1.9 2.9 1.9 2.9 1.9 2.9 1.9 2.9 1.9 2.9 1.9 2.9 1.9 2.9 1.9 3.6 1.3
 | WEC WHC 1.1 1 1.1 1 1.1 1 1.1 1 1.1 1 1.1 1 1.1 1 1.1 1 1.1 1 1.2 2 2.2 2 2.2 2 2.2 2 3.2 2 3.2 2 3.2 2 3.2 2 3.2 2 3.2 2 2.2 2 2.2 2 3.2 2 2.2 2 2.2 2 2.2 2 2.2 2 2.2 2 2.2 2 2.2 2 2.2 2 2.2 2 2.2 2 2.2 2 2.2
 | LEH L 0 2.9 0 0 2.9 0 0 2.9 0 0 2.9 0 0 5.9 0 0 5.9 0 0 5.9 0 9 8.8 0 9 8.8 0 9 8.8 0 9 8.8 0 9 8.8 0 9 8.8 0 9 8.8 0 9 8.8 0 9 8.8 0 9 8.8 0 | EC 4
3.8
3.8
3.8
3.8
3.8
7.5
7.5
7.5
11.3
11.3
11.3
11.3
11.3
11.3
11.3
11
 | HC 5
3.6
3.6
3.6
3.6
7.2
7.2
7.2
7.2
7.2
7.2
10.8
10.8
10.8
10.8
10.8
10.8
10.8
10.8 | EHC W
0.4
0.4
0.4
0.4
0.7
0.7
0.7
0.7
0.7
1.1
1.1
1.1
1.1
1.1
1.1
1.1
1.1
0.7
0.7
0.7 | LEH
W
3.6
3.6
3.6
3.6
7.2
7.2
7.2
7.2
10.7
10.7
10.7
10.7
10.7
10.7
10.7
10.7
10.7
10.7
10.7
10.7
10.7
10.7
10.7
10.7
10.7
10.7
10.7
10.7
10.7
10.7
10.7
10.7
10.7
10.7
10.7
10.7
10.7
10.7
10.7
10.7
10.7
10.7
10.7
10.7
10.7
10.7
10.7
10.7
10.7
10.7
10.7
10.7
10.7
10.7
10.7
10.7
10.7
10.7
10.7
10.7
10.7
10.7
10.7
10.7
10.7
10.7
10.7
10.7
10.7
10.7
10.7
10.7
10.7
10.7
10.7
10.7
10.7
10.7
10.7
10.7
10.7
10.7
10.7
10.7
10.7
10.7
10.7
10.7
10.7
10.7
10.7
10.7
10.7
10.7
10.7
10.7
10.7
10.7
10.7
10.7
10.7
10.7
10.7
10.7
10.7
10.7
10.7
10.7
10.7
10.7
10.7
10.7
10.7
10.7
10.7
10.7
10.7
10.7
10.7
10.7
10.7
10.7
10.7
10.7
10.7
10.7
10.7
10.7
10.7
10.7
10.7
10.7
10.7
10.7
10.7
10.7
10.7
10.7
10.7
10.7
10.7
10.7
10.7
10.7
10.7
10.7
10.7
10.7
10.7
10.7
10.7
10.7
10.7
10.7
10.7
10.7
10.7
10.7
10.7
10.7
10.7
10.7
10.7
10.7
10.7
10.7
10.7
10.7
10.7
10.7
10.7
10.7
10.7
10.7
10.7
10.7
10.7
10.7
10.7
10.7
10.7
10.7
10.7
10.7
10.7
10.7
10.7
10.7
10.7
10.7
10.7
10.7
10.7
10.7
10.7
10.7
10.7
10.7
10.7
10.7
10.7
10.7
10.7
10.7
10.7
10.7
10.7
10.7
10.7
10.7
10.7
10.7
10.7
10.7
10.7
10.7
10.7
10.7
10.7
10.7
10.7
10.7
10.7
10.7
10.7
10.7
10.7
10.7
10.7
10.7
10.7
10.7
10.7
10.7
10.7
10.7
10.7
10.7
10.7
10.7
10.7
10.7
10.7
10.7
10.7
10.7
10.7
10.7
10.7
10.7
10.7
10.7
10.7
10.7
10.7
10.7
10.7
10.7
10.7
10.7
10.7
10.7
10.7
10.7
10.7
10.7
10.7
10.7
10.7
10.7
10.7
10.7
10.7
10.7
10.7
10.7
10.7
10.7
10.7
10.7
10.7
10.7
10.7
10.7
10.7
10.7
10.7
10.7
10.7
10.7
10.7
10.7
10.7
10.7
10.7
10.7
10.7
10.7
10.7
10.7
10.7
10.7
10.7
10.7
10.7
10.7
10.7
10.7
10.7
10.7
10.7
10.7
10.7
10.7
10.7
10.7
10.7
10.7
10.7
10.7
10.7
10.7
10.7
10.7
10.7
10.7
10.7
10.7
10.7
10.7
10.7
10.7
10.7
10.7
10.7
10.7
10.7
10.7
10.7
10.7
10.7
1 | ALEC 4.5
4.5
4.5
4.5
9.0
9.0
9.0
9.0
9.0
9.0
13.5
13.5
13.5
13.5
13.5
13.5
13.5
13.5 | MLHC 4.3
4.3
4.3
4.3
4.3
4.3
4.3
4.3
4.3
6.6
8.6
12.9
12.9
12.9
12.9
12.9
12.9
12.9
12.9
 | VEHC LE
1.1
1.1
1.1
1.1
1.1
1.1
2.2
2.2 | HC WI
3.8
3.8
3.8
3.8
3.8
3.8
3.8
7.5
7.5
7.5
11.3
11.3
11.3
11.3
11.3
11.3
11.3
11.3
11.3
11.3
11.3
11.3
11.3
11.3
11.3
11.3
11.3
11.3
11.3
11.3
11.3
11.3
11.3
11.3
11.3
11.3
11.3
11.3
11.3
11.3
11.3
11.3
11.3
11.3
11.3
11.3
11.3
11.3
11.3
11.3
11.3
11.3
11.3
11.3
11.3
11.3
11.3
11.3
11.3
11.3
11.3
11.3
11.3
11.3
11.3
11.3
11.3
11.3
11.3
11.3
11.3
11.3
11.3
11.3
11.3
11.3
11.3
11.3
11.3
11.3
11.3
11.3
11.3
11.3
11.3
11.3
11.3
11.3
11.3
11.3
11.3
11.3
11.3
11.3
11.3
11.3
11.3
11.3
11.3
11.3
11.3
11.3
11.3
11.3
11.3
11.3
11.3
11.3
11.3
11.3
11.3
11.3
11.3
11.3
11.3
11.3
11.3
11.3
11.3
11.3
11.3
11.3
11.3
11.3
11.3
11.3
11.3
11.3
11.3
11.3
11.3
11.3
11.3
11.3
11.3
11.3
11.3
11.3
11.3
11.3
11.3
11.3
11.3
11.3
11.3
11.3
11.3
11.3
11.3
11.3
11.3
11.3
11.3
11.3
11.3
11.3
11.3
11.3
11.3
11.3
11.3
11.3
11.3
11.3
11.3
11.3
11.3
11.3
11.3
11.3
11.3
11.3
11.3
11.3
11.3
11.3
11.3
11.3
11.3
11.3
11.3
11.3
11.3
11.3
11.3
11.3
11.3
11.3
11.3
11.3
11.3
11.3
11.3
11.3
11.3
11.3
11.3
11.3
11.3
11.3
11.3
11.3
11.3
11.3
11.3
11.3
11.3
11.3
11.3
11.3
11.3
11.3
11.3
11.3
11.3
11.3
11.3
11.3
11.3
11.3
11.3
11.3
11.3
11.3
11.3
11.3
11.3
11.3
11.3
11.3
11.3
11.3
11.3
11.3
11.3
11.3
11.3
11.3
11.3
11.3
11.3
11.3
11.3
11.3
11.3
11.3
11.3
11.3
11.3
11.3
11.3
11.3
11.3
11.3
11.3
11.3
11.3
11.3
11.3
11.3
11.3
11.3
11.3
11.3
11.3
11.3
11.3
11.3
11.3
11.3
11.3
11.3
11.3
11.3
11.3
11.3
11.3
11.3
11.3
11.3
11.3
11.3
11.3
11.3
11.3
11.3
11.3
11.3
11.3
11.3
11.3
11.3
11.3
11.3
11.3
11.3
11.3
11.3
11.3
11.3
11.3
11.3
11.3
11.3
11.3
11.3
11.3
11.3
11.3
11.3
11.3
11.3
11.3
11.3
11.3
11.3
11.3
11.3
11.3
11.3
11.3
11.3
11.3
11.3
11.3
11.3
11.3
11.3
11.3
11.3
11.3
11.3
11.3
11.3
11.3
11.3
11.3
11.3
11.3
11.3
11.3
11. | LEHC
4.5
4.5
4.5
4.5
9.0
9.0
9.0
9.0
9.0
9.0
13.5
13.5
13.5
13.5
13.5
13.5
13.5
13.5 |
| | 6 394,600 1 Baseline 2 22.52 3 22.55 5 22.55 5 22.55 6 45.00 0 6.67.67 6 6.67.66 6 6.67.67 6 6.67.61 6 6.67.61 7 45.02 8 45.02 9 45.03 9 45.03 1 67.67.61 1 45.02 1 45.03 1 45.03 1 45.03 1 45.03 2 25.93 3 22.53

 | perday
1081.11
2
W
0.6.6.0.66
0.6.6
0.6.6
0.6.6
1.3
1.3
1.3
1.3
1.3
1.3
1.9
1.9
1.9
1.9
1.9
1.9
1.9
1.9
1.9
1.9 | 45.05 4 2 3 L E 2.9 0 2.9 0 2.9 0 2.9 0 2.9 0 5.9 0 5.9 0 8.8 0 8.8 0 8.8 0 8.8 0 8.8 0 8.8 0 8.8 0 8.8 0 8.8 0 8.8 0 8.8 0 8.8 0 8.8 0 8.8 0 8.8 0 8.9 0 9.9 0 5.9 0 5.9 0 5.9 0 5.9 0 5.9 0 5.9 0 5.9 0 5.9 <t< th=""><th>ttuble equivel 4 5 4 6 0 0</th><th>6 7.7 WL WL 0.3 3.6 0.3 3.6 0.3 3.6 0.3 3.6 0.7 7.2 0.7 7.2 1.0 10.7 1.0
 10.7 1.0 10.7</th><th>0.6
0.6
0.6
1.3
1.3
1.3
1.3
1.3
1.3
1.3
1.3
1.9
1.9
1.9
1.9
1.9
1.9
1.9
1.9
1.9
1.9</th><th>WC 0.6 1.0 0.6 1.0 0.6 1.0 0.6 1.0 0.6 1.0 1.3 2.0 1.3 2.0 1.3 2.0 1.3 2.0 1.3 2.0 1.9 2.9 1.9 2.9 1.9 2.9 1.9 2.9 1.9 2.9 1.3 2.0 1.3 2.0 1.3 2.0 1.3 2.0 1.3 2.0 1.3 2.0 1.3 2.0 1.3 2.0 1.3 2.0 1.3 2.0 1.3 2.0 0.6 1.0</th><th>LE (H
29)
29
29
29
29
59
59
59
59
88
88
88
88
88
88
88
88
88
88
88
88
88</th><th>LC
2.9
2.9
2.9
5.9
5.9
5.9
5.9
8.8
10
8.8
11
8.8
12
8.8
12
8.8
13
8.8
14
8.8
14
8.8
14
8.8
15.9
5.9
5.9
5.9
5.9
5.9
5.9
5.9
5.9</th><th>EH 0.0 36 0.0 36 0.0 36 0.0 36 0.0 37 0.0 72 0.0 72 0.0 72 0.0 72 0.0 72 0.0 0.8 0.0 0.8 0.0 0.8 0.0 0.8 0.0 0.8 0.0 0.8 0.0 0.8 0.0 0.8 0.0 0.8 0.0 0.8 0.0 0.8 0.0 0.8 0.0 0.7 0.0 7.2 0.0 7.2 0.0 7.2 0.0 3.6 0.0</th><th>C HC
0.4
0.4
0.4
0.7
0.7
0.7
0.7
0.7
1.1
1.1
1.1
1.1
1.1
1.1
1.1
1.1
0.7
0.7
0.7
0.7
0.7
0.7
0.7
0.7
0.7
0.7</th><th>WLE 0.3 3.6 0.3 3.6 0.3 3.6 0.3 3.6 0.3 3.6 0.3 3.6 0.3 3.6 0.3 3.6 0.7 7.2 0.7 7.2 0.7 7.2 0.7 7.2 0.7 7.2 0.7 7.2 1.0 10.7 1.0 10.7 1.0 10.7 1.0 10.7 1.0 10.7 1.0 10.7 1.0 10.7 1.0 10.7 1.0 10.7 0.0 7.2 0.7 7.2 0.7 7.2 0.3 3.6</th><th>WLH WLC 3.6 4 3.6 4 3.6 4 3.6 4 3.6 4 3.6 4 3.6 4 3.6 4 3.6 4 3.6 4 3.6 4 3.6 4 7.2 8 7.2 8 10.7 12 10.7 12 10.7 12 10.7 12 10.7 12 10.7 12 10.7 12 10.7 12 7.2 8 7.2 8 7.2 8 7.2 8 7.2 8 7.2 8 7.2 8 7.2 8 7.2 8 7.2 8 7.3 8 <td< th=""><th>WEH WEH 4.3 0.6 4.3 0.6 4.3 0.6 4.3 0.6 4.3 0.6 4.3 0.6 4.3 0.6 4.3 0.6 4.3 0.6 4.3 0.6 5.6 1.3 3.6 1.3 3.6 1.3 2.9 1.9 2.9 1.9 2.9 1.9 2.9 1.9 3.6 1.3 3.6 1.3 3.6 1.3 3.6 1.3 3.6 1.3 3.6 1.3 3.6 1.3 3.6 1.3 3.6 1.3 3.1 0.6</th><th>WEC WHC 1.1 1 1.1 1 1.1 1 1.1 1 1.1 1 1.1 1 1.1 1 1.1 1 1.1 1 1.1 1 1.1 1 1.2 2 2.2 2 2.2 2 2.2 2 3.2 2 3.2 2 3.2 2 3.2 2 3.2 2 2.2 2 2.2 2 2.2 2 2.2 2 2.2 2 2.2 2 2.2 2 2.2 2 2.2 2 2.2 2 2.2 2 2.2 2 2.2 2 2.2</th><th>LEH L 0 2.9 0 0 2.9 0 0 2.9 0 0 2.9 0 0 2.9 0 0 2.9 0 0 5.9 0 0 5.9 0 0 8.8 0 9 8.8 0 9 8.8 0 9 8.8 0 9 8.8 0 9 8.8 0 9 8.8 0 0 5.9 0 0 5.9 0 0 5.9 0 0 5.9 0 0 5.9 0 0 5.9 0 0 5.9 0 0 5.9 0 0 5.9 0 0 5.9 0 0</th><th>EC L
3.8
3.8
3.8
3.8
3.8
3.8
7.5
7.5
7.5
7.5
11.3
11.3
11.3
11.3
11.3
11.3
11.3
11.3
11.3
11.3
11.3
11.3
11.3
11.3
11.3
11.3
11.3
11.3
11.3
11.3
11.3
11.3
11.3
11.3
11.3
11.3
11.3
11.3
11.3
11.3
11.3
11.3
11.3
11.3
11.3
11.3
11.3
11.3
11.3
11.3
11.3
11.3
11.3
11.3
11.3
11.3
11.3
11.3
11.3
11.3
11.3
11.3
11.3
11.3
11.3
11.3
11.3
11.3
11.3
11.3
11.3
11.3
11.3
11.3
11.3
11.3
11.3
11.3
11.3
11.3
11.3
11.3
11.3
11.3
11.3
11.3
11.3
11.3
11.3
13.3
13.3
13.3
13.3
13.3
13.3
13.3
13.3
13.3
13.3
13.3
13.3
13.3
13.3
13.3
13.3
13.3
13.3
13.3
13.3
13.3
13.3
13.3
13.3
13.3
13.3
13.3
13.3
13.3
13.3
13.3
13.3
13.3
13.3
13.3
13.3
13.3
13.3
13.3
13.3
13.3
13.3
13.3
13.3
13.3
13.3
13.3
13.3
13.3
13.3
13.3
13.3
13.3
13.3
13.3
13.3
13.3
13.3
13.3
13.3
13.3
13.3
13.3
13.3
13.3
13.3
13.3
13.3
13.3
13.3
13.3
13.3
13.3
13.3
13.3
13.3
13.3
13.3
13.3
13.3
13.3
13.3
13.3
13.3
13.3
13.3
13.3
13.3
13.3
13.3
13.3
13.3
13.3
13.3
13.3
13.3
13.3
13.3
13.3
13.3
13.3
13.3
13.3
13.3
13.3
13.3
13.3
13.3
13.3
13.3
13.3
13.3
13.3
13.3
13.3
13.3
13.3
13.3
13.5
13.5
13.5
13.5
13.5
13.5
13.5
13.5
13.5
13.5
13.5
13.5
13.5
13.5
13.5
13.5
13.5
13.5
13.5
13.5
13.5
13.5
13.5
13.5
13.5
13.5
13.5
13.5
13.5
13.5
13.5
13.5
13.5
13.5
13.5
13.5
13.5
13.5
13.5
13.5
13.5
13.5
13.5
13.5
13.5
13.5
13.5
13.5
13.5
13.5
13.5
13.5
13.5
13.5
13.5
13.5
13.5
13.5
13.5
13.5
13.5
13.5
13.5
13.5
13.5
13.5
13.5
13.5
13.5
13.5
13.5
13.5
13.5
13.5
13.5
13.5
13.5
13.5
13.5
13.5
13.5
13.5
13.5
13.5
13.5
13.5
13.5
13.5
13.5
13.5
13.5
13.5
13.5
13.5
13.5
13.5
13.5
13.5
13.5
13.5
13.5
13.5
13.5
13.5
13.5
13.5
13.5
13.5
13.5
13.5
13.5
13.5
13.5
13.5
13.5
13.5
13.5
13.5
13.5
13.5
13.5
13.5
13.5
13.5
13.5
13.5
13.5
13.5
13.5
13.5
13.5
13.5
13.5
13.5
13.5</th><th>HC
3.6
3.6
3.6
3.6
3.6
7.2
7.2
7.2
7.2
10.8
10.8
10.8
10.8
10.8
10.8
10.8
10.8</th><th>EHC W 0.4 0.4 0.4 0.4 0.4 0.4 0.7 0.7 1.1 1.1 1.1 1.1 1.1 1.1 1.1 0.7 0.7 0.7 0.7 0.7 0.7 0.7 0.7 0.7 0.7 0.7 0.7 0.7 0.7 0.7 0.7 0.4</th><th>Number With 3.6 3.6 3.6 3.6 3.6 3.6 7.2 7.2 7.2 7.2 10.7 10.7 10.7 10.7 10.7 7.2 7.2 7.2 7.2 7.2 7.2 7.2 7.2 7.2 7.2 7.2 7.2 7.2 7.2 7.2 7.3 6 3.6 3.6</th><th>NLEC V 4.5 4.5 4.5 4.5 4.5 4.5 9.0 9.0 9.0 9.0 9.0 9.0 9.0 13.5 13.5 13.5 13.5 13.5 13.5 9.0 9.0<!--</th--><th>MLHC 4.3
4.3
4.3
4.3
4.3
4.3
4.3
4.3
6.6
8.6
8.6
8.6
8.6
12.9
12.9
12.9
12.9
12.9
12.9
12.9
12.9</th><th>VEHC LE
1.1
1.1
1.1
1.1
1.1
1.1
2.2
2.2</th><th>HC WI
3.8
3.8
3.8
3.8
3.8
3.8
7.5
7.5
11.3
11.3
11.3
11.3
11.3
11.3
11.3
11.3
11.3
11.3
11.3
11.3
11.3
11.3
11.3
11.3
11.3
11.3
11.3
11.3
11.3
11.3
11.3
11.3
11.3
11.3
11.3
11.3
11.3
11.3
11.3
11.3
11.3
11.3
11.3
11.3
11.3
11.3
11.3
11.3
11.3
11.3
11.3
11.3
11.3
11.3
11.3
11.3
11.3
11.3
11.3
11.3
11.3
11.3
11.3
11.3
11.3
11.3
11.3
11.3
11.3
11.3
11.3
11.3
11.3
11.3
11.3
11.3
11.3
11.3
11.3
11.3
11.3
11.3
11.3
11.3
11.3
11.3
11.3
11.3
11.3
11.3
11.3
11.3
11.3
11.3
11.3
11.3
11.3
11.3
11.3
11.3
11.3
11.3
11.3
11.3
11.3
11.3
11.3
11.3
11.3
11.3
11.3
11.3
11.3
11.3
11.3
11.3
11.3
11.3
11.3
11.3
11.3
11.3
11.3
11.3
11.3
11.3
11.3
11.3
11.3
11.3
11.3
11.3
11.3
11.3
11.3
11.3
11.3
11.3
11.3
11.3
11.3
11.3
11.3
11.3
11.3
11.3
11.3
11.3
11.3
11.3
11.3
11.3
11.3
11.3
11.3
11.3
11.3
11.3
11.3
11.3
11.3
11.3
11.3
11.3
11.3
11.3
11.3
11.3
11.3
11.3
11.3
1.5
1.5
1.5
1.5
1.5
1.5
1.5
1.5</th><th>LEHC 4.5 4.5 4.5 4.5 4.5 9.0 9.0 9.0 9.0 9.0 9.0 13.5 13.5 13.5 13.5 13.5 13.5 13.5 13.5 13.5 13.5 13.5 13.5 13.5 4.5</th></th></td<></th></t<> | ttuble equivel 4 5 4 6 0 0

 | 6 7.7 WL WL 0.3 3.6 0.3 3.6 0.3 3.6 0.3 3.6 0.7 7.2 0.7 7.2 1.0 10.7

 | 0.6
0.6
0.6
1.3
1.3
1.3
1.3
1.3
1.3
1.3
1.3
1.9
1.9
1.9
1.9
1.9
1.9
1.9
1.9
1.9
1.9 | WC 0.6 1.0 0.6 1.0 0.6 1.0 0.6 1.0 0.6 1.0 1.3 2.0 1.3 2.0 1.3 2.0 1.3 2.0 1.3 2.0 1.9 2.9 1.9 2.9 1.9 2.9 1.9 2.9 1.9 2.9 1.3 2.0 1.3 2.0 1.3 2.0 1.3 2.0 1.3 2.0 1.3 2.0 1.3 2.0 1.3 2.0 1.3 2.0 1.3 2.0 1.3 2.0 0.6 1.0
 | LE
(H
29)
29
29
29
29
59
59
59
59
88
88
88
88
88
88
88
88
88
88
88
88
88 | LC
2.9
2.9
2.9
5.9
5.9
5.9
5.9
8.8
10
8.8
11
8.8
12
8.8
12
8.8
13
8.8
14
8.8
14
8.8
14
8.8
15.9
5.9
5.9
5.9
5.9
5.9
5.9
5.9
5.9
 | EH 0.0 36 0.0 36 0.0 36 0.0 36 0.0 37 0.0 72 0.0 72 0.0 72 0.0 72 0.0 72 0.0 0.8 0.0 0.8 0.0 0.8 0.0 0.8 0.0 0.8 0.0 0.8 0.0 0.8 0.0 0.8 0.0 0.8 0.0 0.8 0.0 0.8 0.0 0.8 0.0 0.7 0.0 7.2 0.0 7.2 0.0 7.2 0.0 3.6 0.0

 | C HC
0.4
0.4
0.4
0.7
0.7
0.7
0.7
0.7
1.1
1.1
1.1
1.1
1.1
1.1
1.1
1.1
0.7
0.7
0.7
0.7
0.7
0.7
0.7
0.7
0.7
0.7
 | WLE 0.3 3.6 0.3 3.6 0.3 3.6 0.3 3.6 0.3 3.6 0.3 3.6 0.3 3.6 0.3 3.6 0.7 7.2 0.7 7.2 0.7 7.2 0.7 7.2 0.7 7.2 0.7 7.2 1.0 10.7 1.0 10.7 1.0 10.7 1.0 10.7 1.0 10.7 1.0 10.7 1.0 10.7 1.0 10.7 1.0 10.7 0.0 7.2 0.7 7.2 0.7 7.2 0.3 3.6
 | WLH WLC 3.6 4 3.6 4 3.6 4 3.6 4 3.6 4 3.6 4 3.6 4 3.6 4 3.6 4 3.6 4 3.6 4 3.6 4 7.2 8 7.2 8 10.7 12 10.7 12 10.7 12 10.7 12 10.7 12 10.7 12 10.7 12 10.7 12 7.2 8 7.2 8 7.2 8 7.2 8 7.2 8 7.2 8 7.2 8 7.2 8 7.2 8 7.2 8 7.3 8 <td< th=""><th>WEH WEH 4.3 0.6 4.3 0.6 4.3 0.6 4.3 0.6 4.3 0.6 4.3 0.6 4.3 0.6 4.3 0.6 4.3 0.6 4.3 0.6 5.6 1.3 3.6 1.3 3.6 1.3 2.9 1.9 2.9 1.9 2.9 1.9 2.9 1.9 3.6 1.3 3.6 1.3 3.6 1.3 3.6 1.3 3.6 1.3 3.6 1.3 3.6 1.3 3.6 1.3 3.6 1.3 3.1 0.6</th><th>WEC WHC 1.1 1 1.1 1 1.1 1 1.1 1 1.1 1 1.1 1 1.1 1 1.1 1 1.1 1 1.1 1 1.1 1 1.2 2 2.2 2 2.2 2 2.2 2 3.2 2 3.2 2 3.2 2 3.2 2 3.2 2 2.2 2 2.2 2 2.2 2
 2.2 2 2.2 2 2.2 2 2.2 2 2.2 2 2.2 2 2.2 2 2.2 2 2.2 2 2.2 2 2.2</th><th>LEH L 0 2.9 0 0 2.9 0 0 2.9 0 0 2.9 0 0 2.9 0 0 2.9 0 0 5.9 0 0 5.9 0 0 8.8 0 9 8.8 0 9 8.8 0 9 8.8 0 9 8.8 0 9 8.8 0 9 8.8 0 0 5.9 0 0 5.9 0 0 5.9 0 0 5.9 0 0 5.9 0 0 5.9 0 0 5.9 0 0 5.9 0 0 5.9 0 0 5.9 0 0</th><th>EC L
3.8
3.8
3.8
3.8
3.8
3.8
7.5
7.5
7.5
7.5
11.3
11.3
11.3
11.3
11.3
11.3
11.3
11.3
11.3
11.3
11.3
11.3
11.3
11.3
11.3
11.3
11.3
11.3
11.3
11.3
11.3
11.3
11.3
11.3
11.3
11.3
11.3
11.3
11.3
11.3
11.3
11.3
11.3
11.3
11.3
11.3
11.3
11.3
11.3
11.3
11.3
11.3
11.3
11.3
11.3
11.3
11.3
11.3
11.3
11.3
11.3
11.3
11.3
11.3
11.3
11.3
11.3
11.3
11.3
11.3
11.3
11.3
11.3
11.3
11.3
11.3
11.3
11.3
11.3
11.3
11.3
11.3
11.3
11.3
11.3
11.3
11.3
11.3
11.3
13.3
13.3
13.3
13.3
13.3
13.3
13.3
13.3
13.3
13.3
13.3
13.3
13.3
13.3
13.3
13.3
13.3
13.3
13.3
13.3
13.3
13.3
13.3
13.3
13.3
13.3
13.3
13.3
13.3
13.3
13.3
13.3
13.3
13.3
13.3
13.3
13.3
13.3
13.3
13.3
13.3
13.3
13.3
13.3
13.3
13.3
13.3
13.3
13.3
13.3
13.3
13.3
13.3
13.3
13.3
13.3
13.3
13.3
13.3
13.3
13.3
13.3
13.3
13.3
13.3
13.3
13.3
13.3
13.3
13.3
13.3
13.3
13.3
13.3
13.3
13.3
13.3
13.3
13.3
13.3
13.3
13.3
13.3
13.3
13.3
13.3
13.3
13.3
13.3
13.3
13.3
13.3
13.3
13.3
13.3
13.3
13.3
13.3
13.3
13.3
13.3
13.3
13.3
13.3
13.3
13.3
13.3
13.3
13.3
13.3
13.3
13.3
13.3
13.3
13.3
13.3
13.3
13.3
13.5
13.5
13.5
13.5
13.5
13.5
13.5
13.5
13.5
13.5
13.5
13.5
13.5
13.5
13.5
13.5
13.5
13.5
13.5
13.5
13.5
13.5
13.5
13.5
13.5
13.5
13.5
13.5
13.5
13.5
13.5
13.5
13.5
13.5
13.5
13.5
13.5
13.5
13.5
13.5
13.5
13.5
13.5
13.5
13.5
13.5
13.5
13.5
13.5
13.5
13.5
13.5
13.5
13.5
13.5
13.5
13.5
13.5
13.5
13.5
13.5
13.5
13.5
13.5
13.5
13.5
13.5
13.5
13.5
13.5
13.5
13.5
13.5
13.5
13.5
13.5
13.5
13.5
13.5
13.5
13.5
13.5
13.5
13.5
13.5
13.5
13.5
13.5
13.5
13.5
13.5
13.5
13.5
13.5
13.5
13.5
13.5
13.5
13.5
13.5
13.5
13.5
13.5
13.5
13.5
13.5
13.5
13.5
13.5
13.5
13.5
13.5
13.5
13.5
13.5
13.5
13.5
13.5
13.5
13.5
13.5
13.5
13.5
13.5
13.5
13.5
13.5
13.5
13.5
13.5
13.5
13.5
13.5
13.5
13.5</th><th>HC 3.6
3.6
3.6
3.6
3.6
7.2
7.2
7.2
7.2
10.8
10.8
10.8
10.8
10.8
10.8
10.8
10.8</th><th>EHC W 0.4 0.4 0.4 0.4 0.4 0.4 0.7 0.7 1.1 1.1 1.1 1.1 1.1 1.1 1.1 0.7 0.7 0.7 0.7 0.7 0.7 0.7 0.7 0.7 0.7 0.7 0.7 0.7 0.7 0.7 0.7 0.4</th><th>Number With 3.6 3.6 3.6 3.6 3.6 3.6 7.2 7.2 7.2 7.2 10.7 10.7 10.7 10.7 10.7 7.2 7.2 7.2 7.2 7.2 7.2 7.2 7.2 7.2 7.2 7.2 7.2 7.2 7.2 7.2 7.3 6 3.6 3.6</th><th>NLEC V 4.5 4.5 4.5 4.5 4.5 4.5 9.0 9.0 9.0 9.0 9.0 9.0 9.0 13.5 13.5 13.5 13.5 13.5 13.5 9.0 9.0<!--</th--><th>MLHC 4.3
4.3
4.3
4.3
4.3
4.3
4.3
4.3
6.6
8.6
8.6
8.6
8.6
12.9
12.9
12.9
12.9
12.9
12.9
12.9
12.9</th><th>VEHC LE
1.1
1.1
1.1
1.1
1.1
1.1
2.2
2.2</th><th>HC WI
3.8
3.8
3.8
3.8
3.8
3.8
7.5
7.5
11.3
11.3
11.3
11.3
11.3
11.3
11.3
11.3
11.3
11.3
11.3
11.3
11.3
11.3
11.3
11.3
11.3
11.3
11.3
11.3
11.3
11.3
11.3
11.3
11.3
11.3
11.3
11.3
11.3
11.3
11.3
11.3
11.3
11.3
11.3
11.3
11.3
11.3
11.3
11.3
11.3
11.3
11.3
11.3
11.3
11.3
11.3
11.3
11.3
11.3
11.3
11.3
11.3
11.3
11.3
11.3
11.3
11.3
11.3
11.3
11.3
11.3
11.3
11.3
11.3
11.3
11.3
11.3
11.3
11.3
11.3
11.3
11.3
11.3
11.3
11.3
11.3
11.3
11.3
11.3
11.3
11.3
11.3
11.3
11.3
11.3
11.3
11.3
11.3
11.3
11.3
11.3
11.3
11.3
11.3
11.3
11.3
11.3
11.3
11.3
11.3
11.3
11.3
11.3
11.3
11.3
11.3
11.3
11.3
11.3
11.3
11.3
11.3
11.3
11.3
11.3
11.3
11.3
11.3
11.3
11.3
11.3
11.3
11.3
11.3
11.3
11.3
11.3
11.3
11.3
11.3
11.3
11.3
11.3
11.3
11.3
11.3
11.3
11.3
11.3
11.3
11.3
11.3
11.3
11.3
11.3
11.3
11.3
11.3
11.3
11.3
11.3
11.3
11.3
11.3
11.3
11.3
11.3
11.3
11.3
11.3
11.3
11.3
1.5
1.5
1.5
1.5
1.5
1.5
1.5
1.5</th><th>LEHC 4.5 4.5 4.5 4.5 4.5 9.0 9.0 9.0 9.0 9.0 9.0 13.5 13.5 13.5 13.5 13.5 13.5 13.5 13.5 13.5 13.5 13.5 13.5 13.5 4.5</th></th></td<> | WEH WEH 4.3 0.6 4.3 0.6 4.3 0.6 4.3 0.6 4.3 0.6 4.3 0.6 4.3 0.6 4.3 0.6 4.3 0.6 4.3 0.6 5.6 1.3 3.6 1.3 3.6 1.3 2.9 1.9 2.9 1.9 2.9 1.9 2.9 1.9 3.6 1.3 3.6 1.3 3.6 1.3 3.6 1.3 3.6 1.3 3.6 1.3 3.6 1.3 3.6 1.3 3.6 1.3 3.1 0.6
 | WEC WHC 1.1 1 1.1 1 1.1 1 1.1 1 1.1 1 1.1 1 1.1 1 1.1 1 1.1 1 1.1 1 1.1 1 1.2 2 2.2 2 2.2 2 2.2 2 3.2 2 3.2 2 3.2 2 3.2 2 3.2 2 2.2 2 2.2 2 2.2 2 2.2 2 2.2 2 2.2 2 2.2 2 2.2 2 2.2 2 2.2 2 2.2 2 2.2 2 2.2 2 2.2
 | LEH L 0 2.9 0 0 2.9 0 0 2.9 0 0 2.9 0 0 2.9 0 0 2.9 0 0 5.9 0 0 5.9 0 0 8.8 0 9 8.8 0 9 8.8 0 9 8.8 0 9 8.8 0 9 8.8 0 9 8.8 0 0 5.9 0 0 5.9 0 0 5.9 0 0 5.9 0 0 5.9 0 0 5.9 0 0 5.9 0 0 5.9 0 0 5.9 0 0 5.9 0 0 | EC L
3.8
3.8
3.8
3.8
3.8
3.8
7.5
7.5
7.5
7.5
11.3
11.3
11.3
11.3
11.3
11.3
11.3
11.3
11.3
11.3
11.3
11.3
11.3
11.3
11.3
11.3
11.3
11.3
11.3
11.3
11.3
11.3
11.3
11.3
11.3
11.3
11.3
11.3
11.3
11.3
11.3
11.3
11.3
11.3
11.3
11.3
11.3
11.3
11.3
11.3
11.3
11.3
11.3
11.3
11.3
11.3
11.3
11.3
11.3
11.3
11.3
11.3
11.3
11.3
11.3
11.3
11.3
11.3
11.3
11.3
11.3
11.3
11.3
11.3
11.3
11.3
11.3
11.3
11.3
11.3
11.3
11.3
11.3
11.3
11.3
11.3
11.3
11.3
11.3
13.3
13.3
13.3
13.3
13.3
13.3
13.3
13.3
13.3
13.3
13.3
13.3
13.3
13.3
13.3
13.3
13.3
13.3
13.3
13.3
13.3
13.3
13.3
13.3
13.3
13.3
13.3
13.3
13.3
13.3
13.3
13.3
13.3
13.3
13.3
13.3
13.3
13.3
13.3
13.3
13.3
13.3
13.3
13.3
13.3
13.3
13.3
13.3
13.3
13.3
13.3
13.3
13.3
13.3
13.3
13.3
13.3
13.3
13.3
13.3
13.3
13.3
13.3
13.3
13.3
13.3
13.3
13.3
13.3
13.3
13.3
13.3
13.3
13.3
13.3
13.3
13.3
13.3
13.3
13.3
13.3
13.3
13.3
13.3
13.3
13.3
13.3
13.3
13.3
13.3
13.3
13.3
13.3
13.3
13.3
13.3
13.3
13.3
13.3
13.3
13.3
13.3
13.3
13.3
13.3
13.3
13.3
13.3
13.3
13.3
13.3
13.3
13.3
13.3
13.3
13.3
13.3
13.3
13.5
13.5
13.5
13.5
13.5
13.5
13.5
13.5
13.5
13.5
13.5
13.5
13.5
13.5
13.5
13.5
13.5
13.5
13.5
13.5
13.5
13.5
13.5
13.5
13.5
13.5
13.5
13.5
13.5
13.5
13.5
13.5
13.5
13.5
13.5
13.5
13.5
13.5
13.5
13.5
13.5
13.5
13.5
13.5
13.5
13.5
13.5
13.5
13.5
13.5
13.5
13.5
13.5
13.5
13.5
13.5
13.5
13.5
13.5
13.5
13.5
13.5
13.5
13.5
13.5
13.5
13.5
13.5
13.5
13.5
13.5
13.5
13.5
13.5
13.5
13.5
13.5
13.5
13.5
13.5
13.5
13.5
13.5
13.5
13.5
13.5
13.5
13.5
13.5
13.5
13.5
13.5
13.5
13.5
13.5
13.5
13.5
13.5
13.5
13.5
13.5
13.5
13.5
13.5
13.5
13.5
13.5
13.5
13.5
13.5
13.5
13.5
13.5
13.5
13.5
13.5
13.5
13.5
13.5
13.5
13.5
13.5
13.5
13.5
13.5
13.5
13.5
13.5
13.5
13.5
13.5
13.5
13.5
13.5
13.5
 | HC 3.6
3.6
3.6
3.6
3.6
7.2
7.2
7.2
7.2
10.8
10.8
10.8
10.8
10.8
10.8
10.8
10.8 | EHC W 0.4 0.4 0.4 0.4 0.4 0.4 0.7 0.7 1.1 1.1 1.1 1.1 1.1 1.1 1.1 0.7 0.7 0.7 0.7 0.7 0.7 0.7 0.7 0.7 0.7 0.7 0.7 0.7 0.7 0.7 0.7 0.4 | Number With 3.6 3.6 3.6 3.6 3.6 3.6 7.2 7.2 7.2 7.2 10.7 10.7 10.7 10.7 10.7 7.2 7.2 7.2 7.2 7.2 7.2 7.2 7.2 7.2 7.2 7.2 7.2 7.2 7.2 7.2 7.3 6 3.6 3.6
 | NLEC V 4.5 4.5 4.5 4.5 4.5 4.5 9.0 9.0 9.0 9.0 9.0 9.0 9.0 13.5 13.5 13.5 13.5 13.5 13.5 9.0 9.0 </th <th>MLHC 4.3
4.3
4.3
4.3
4.3
4.3
4.3
4.3
6.6
8.6
8.6
8.6
8.6
12.9
12.9
12.9
12.9
12.9
12.9
12.9
12.9</th> <th>VEHC LE
1.1
1.1
1.1
1.1
1.1
1.1
2.2
2.2</th> <th>HC WI
3.8
3.8
3.8
3.8
3.8
3.8
7.5
7.5
11.3
11.3
11.3
11.3
11.3
11.3
11.3
11.3
11.3
11.3
11.3
11.3
11.3
11.3
11.3
11.3
11.3
11.3
11.3
11.3
11.3
11.3
11.3
11.3
11.3
11.3
11.3
11.3
11.3
11.3
11.3
11.3
11.3
11.3
11.3
11.3
11.3
11.3
11.3
11.3
11.3
11.3
11.3
11.3
11.3
11.3
11.3
11.3
11.3
11.3
11.3
11.3
11.3
11.3
11.3
11.3
11.3
11.3
11.3
11.3
11.3
11.3
11.3
11.3
11.3
11.3
11.3
11.3
11.3
11.3
11.3
11.3
11.3
11.3
11.3
11.3
11.3
11.3
11.3
11.3
11.3
11.3
11.3
11.3
11.3
11.3
11.3
11.3
11.3
11.3
11.3
11.3
11.3
11.3
11.3
11.3
11.3
11.3
11.3
11.3
11.3
11.3
11.3
11.3
11.3
11.3
11.3
11.3
11.3
11.3
11.3
11.3
11.3
11.3
11.3
11.3
11.3
11.3
11.3
11.3
11.3
11.3
11.3
11.3
11.3
11.3
11.3
11.3
11.3
11.3
11.3
11.3
11.3
11.3
11.3
11.3
11.3
11.3
11.3
11.3
11.3
11.3
11.3
11.3
11.3
11.3
11.3
11.3
11.3
11.3
11.3
11.3
11.3
11.3
11.3
11.3
11.3
11.3
11.3
11.3
11.3
11.3
11.3
1.5
1.5
1.5
1.5
1.5
1.5
1.5
1.5</th> <th>LEHC 4.5 4.5 4.5 4.5 4.5 9.0 9.0 9.0 9.0 9.0 9.0 13.5 13.5 13.5 13.5 13.5 13.5 13.5 13.5 13.5 13.5 13.5 13.5 13.5 4.5</th> | MLHC 4.3
4.3
4.3
4.3
4.3
4.3
4.3
4.3
6.6
8.6
8.6
8.6
8.6
12.9
12.9
12.9
12.9
12.9
12.9
12.9
12.9
 | VEHC LE
1.1
1.1
1.1
1.1
1.1
1.1
2.2
2.2 | HC WI
3.8
3.8
3.8
3.8
3.8
3.8
7.5
7.5
11.3
11.3
11.3
11.3
11.3
11.3
11.3
11.3
11.3
11.3
11.3
11.3
11.3
11.3
11.3
11.3
11.3
11.3
11.3
11.3
11.3
11.3
11.3
11.3
11.3
11.3
11.3
11.3
11.3
11.3
11.3
11.3
11.3
11.3
11.3
11.3
11.3
11.3
11.3
11.3
11.3
11.3
11.3
11.3
11.3
11.3
11.3
11.3
11.3
11.3
11.3
11.3
11.3
11.3
11.3
11.3
11.3
11.3
11.3
11.3
11.3
11.3
11.3
11.3
11.3
11.3
11.3
11.3
11.3
11.3
11.3
11.3
11.3
11.3
11.3
11.3
11.3
11.3
11.3
11.3
11.3
11.3
11.3
11.3
11.3
11.3
11.3
11.3
11.3
11.3
11.3
11.3
11.3
11.3
11.3
11.3
11.3
11.3
11.3
11.3
11.3
11.3
11.3
11.3
11.3
11.3
11.3
11.3
11.3
11.3
11.3
11.3
11.3
11.3
11.3
11.3
11.3
11.3
11.3
11.3
11.3
11.3
11.3
11.3
11.3
11.3
11.3
11.3
11.3
11.3
11.3
11.3
11.3
11.3
11.3
11.3
11.3
11.3
11.3
11.3
11.3
11.3
11.3
11.3
11.3
11.3
11.3
11.3
11.3
11.3
11.3
11.3
11.3
11.3
11.3
11.3
11.3
11.3
11.3
11.3
11.3
11.3
11.3
1.5
1.5
1.5
1.5
1.5
1.5
1.5
1.5 | LEHC 4.5 4.5 4.5 4.5 4.5 9.0 9.0 9.0 9.0 9.0 9.0 13.5 13.5 13.5 13.5 13.5 13.5 13.5 13.5 13.5 13.5 13.5 13.5 13.5 4.5 |
| i
t
1
1
1
1
1
1
1
1
1
1
1
1
1
1
1
1
1
1 | 6 394,600 1 Isseline Isseline 1 Isseline 2 2 2 3 2 4 2 5 2 5 5 6 45.05 7 45.06 6 67.67 6 67.67 6 67.67 7 67.67 8 45.05 9 45.00 1 67.67 6 67.67.67 7 67.67.67 8 45.00 1 45.00 2 22.53 3 22.53 4 22.53

 | perday
1081.11
W
0.6.6
0.6.6
0.6.6
0.6.6
0.6.6
0.6.6
0.6.6
1.3
1.3
1.3
1.3
1.3
1.3
1.3
1.9
1.9
1.9
1.9
1.9
1.9
1.9
1.9
1.9
1.9 | 45.05 4 3 E E 2.9 1 2.9 1 2.9 2.9 1 2.9 1 2.9 2.9 1 2.9 1 3.9 5.9 1 3.9 1 5.9 1.0 5.9 1 3.8 1 8.8 1.0 8.8 1 8.8 1 8.8 1.0 8.8 1 8.8 1 8.8 1.0 5.9 1.0 5.9 1 5.9 1.0 5.9 1.0 5.9 1 6.8.8 1.0 5.9 1.0 5.9 1 5.9 1.0 5.9 1.0 5.9 1 5.9 1.0 5.9 1.0 5.9 1 5.9 1.0 5.9 1.0 5.9 1 5.9 1.0 5.9 1.0 5.9 1.0 <td< th=""><th>att bubb equivel bquvel 4 5 4 5 10 0.0 10
 0.0 10 0.0</th><th>6 7.7 0.3 3.6 0.3 3.6 0.3 3.6 0.3 3.6 0.3 3.6 0.7 7.2 0.7 7.2 0.7 7.2 1.0 10.7</th><th>0.6
0.6
0.6
1.3
1.3
1.3
1.3
1.3
1.3
1.3
1.3
1.9
1.9
1.9
1.9
1.9
1.9
1.9
1.9
1.9
1.9</th><th>WC 0.6 1.0 0.6 1.0 0.6 1.0 0.6 1.0 1.1 2.0 1.3 2.0 1.3 2.0 1.3 2.0 1.3 2.0 1.3 2.0 1.9 2.9 1.9 2.9 1.9 2.9 1.9 2.9 1.9 2.9 1.9 2.9 1.9 2.9 1.3 2.0 1.3 2.0 1.3 2.0 1.3 2.0 1.3 2.0 1.3 2.0 1.3 2.0 1.3 2.0 1.3 2.0 1.3 2.0 1.3 2.0 1.3 2.0 1.3 2.0 1.3 2.0</th><th>LE (H)
2.9
2.9
2.9
2.9
5.9
5.9
5.9
5.9
5.9
5.9
8.8
8.8
8.8
8.8
8.8
8.8
8.8
8.8
8.8
8</th><th>LC
2.9
2.9
2.9
5.9
5.9
5.9
5.9
8.8
10
8.8
11
8.8
12
8.8
12
8.8
13
8.8
14
8.8
14
8.8
14
8.8
15.9
5.9
5.9
5.9
5.9
5.9
5.9
5.9
5.9</th><th>EH 0 36 0.0 36 0.0 36 0.0 36 0.0 36 0.0 72 0.0 72 0.0 72 0.0 72 0.0 0.8 0.0 0.8 0.0 0.8 0.0 0.8 0.0 0.8 0.0 0.8 0.0 0.8 0.0 7.2 0.0 7.2 0.0 7.2 0.0 7.2 0.0 7.2 0.0 7.2 0.0 7.2 0.0 7.2 0.0 7.2 0.0 7.2 0.0 7.2 0.0 7.2 0.0 7.2 0.0 7.2 0.0 7.2 0.0 7.4 0.0 </th><th>C HC
0.4
0.4
0.4
0.4
0.7
0.7
0.7
0.7
0.7
1.1
1.1
1.1
1.1
1.1
1.1
1.1
1.1
1.1
1</th><th>WLE 0.3 3.6 0.3 3.6 0.3 3.6 0.3 3.6 0.3 3.6 0.7 7.2 0.7 7.2 0.7 7.2 1.0 10.7 1.0 10.7 1.0 10.7 1.0 10.7 1.0 10.7 1.0 10.7 1.0 10.7 1.0 10.7 1.0 10.7 1.0 10.7 1.0 10.7 1.0 10.7 1.0 10.7 1.0 10.7 1.0 10.7 1.0 10.7 0.7 7.2 0.7 7.2 0.7 7.2 0.7 7.2 0.7 7.2 0.7 7.2 0.7 7.2 0.7 7.2 0.7</th><th>WLH WLC 3.6 4 3.6 4 3.6 4 3.6 4 3.6 4 3.6 4 3.6 4 3.6 4 3.6 4 3.6 4 3.6 4 3.6 4 7.2 8 7.2 8 10.7 12 10.7 12 10.7 12 10.7 12 10.7 12 10.7 12 10.7 12 10.7 12 7.2 8 7.2 8 7.2 8 7.2 8 7.2 8 7.2 8 7.2 8 7.2 8 7.2 8 7.2 8 7.3 8 <td< th=""><th>WEH WEH 4.3 0.6 4.3 0.6 4.3 0.6 4.3 0.6 4.3 0.6 3.6 1.3 3.6 1.3 3.6 1.3 3.6 1.3 3.6 1.3 2.9 1.9 2.9 1.9 2.9 1.9 2.9 1.9 2.9 1.9 2.9 1.9 3.6 1.3 3.6 1.3 3.6 1.3 3.6 1.3 3.6 1.3 3.6 1.3 3.6 1.3 3.6 1.3</th><th>WEC WHC 1.1 1 1.1 1 1.1 1 1.1 1 1.1 1 1.1 1 1.1 1 1.1 1 1.1 1 1.1 1 1.1 1 1.2 2 2.2 2 2.2 2 2.2 2 3.2 2 3.2 2 3.2 2 3.2 2 3.2 2 2.2 2 2.2 2 2.2 2 2.2 2 2.2 2 2.2 2 2.2 2 2.2 2 2.2 2 2.2 2 2.2 2 2.2 2 2.2 2 2.2</th><th>LEH L 0 2.9 0 0 2.9 0 0 2.9 0 0 2.9 0 0 2.9 0 0 2.9 0 0 5.9 0 0 5.9 9 0 5.9 9 9 8.8 9 9 8.8 9 9 8.8 9 9 8.8 9 9 8.8 9 0 5.9 9 0 5.9 9 0 5.9 9 0 5.9 9 0 5.9 9</th><th>EC 4
3.8
3.8
3.8
7.5
7.5
7.5
7.5
7.5
11.3
11.3
11.3
11.3
11.3
11.3
11.3
11</th><th>HC 3.6
3.6
3.6
3.6
7.2
7.2
7.2
7.2
7.2
10.8
10.8
10.8
10.8
10.8
10.8
10.8
10.8</th><th>HC W
0.4
0.4
0.4
0.7
0.7
0.7
0.7
1.1
1.1
1.1
1.1
1.1
1.1
1.1
1.1
1.1
0.7
0.7
0.7
0.7
0.7
0.7
0.7
0.7
0.7</th><th>Number W 3.6 3.6 3.6 3.6 3.6 3.6 7.2 7.2 7.2 7.2 10.7 10.7 10.7 10.7 10.7 7.2 7.2 7.2 7.2 7.2 3.6 7.2 7.2 7.2 7.2 7.2 7.2 7.2 7.2 3.6</th><th>LLEC V 4.5 4.5 4.5 4.5 4.5 9.0 9.0 9.0 9.0 9.0 9.0 9.0 13.5 13.5 13.5 13.5 13.5 13.5 13.5 9.0 9.0 9.0 9.0 9.0 9.0 9.0 9.0 9.0 9.0 9.0</th><th>MUHC 4.3
4.3
4.3
4.3
4.3
4.3
4.3
8.6
8.6
8.6
8.6
12.9
12.9
12.9
12.9
12.9
12.9
12.9
12.9</th><th>VEHC LE
1.1
1.1
1.1
1.1
1.1
2.2
2.2
2.2</th><th>HC WI
3.8
3.8
3.8
3.8
3.8
3.8
3.8
3.8</th><th>LEHC 4.5 4.5 4.5 4.5 4.5 9.0 9.0 9.0 9.0 9.0 9.0 9.0 13.5 13.5 13.5 13.5 13.5 13.5 13.5 13.5 13.5 9.0 9.0 9.0 9.0 9.0 9.0 9.0 9.0 9.0 9.0</th></td<></th></td<>
 | att bubb equivel bquvel 4 5 4 5 10 0.0

 | 6 7.7 0.3 3.6 0.3 3.6 0.3 3.6 0.3 3.6 0.3 3.6 0.7 7.2 0.7 7.2 0.7 7.2 1.0 10.7

 | 0.6
0.6
0.6
1.3
1.3
1.3
1.3
1.3
1.3
1.3
1.3
1.9
1.9
1.9
1.9
1.9
1.9
1.9
1.9
1.9
1.9 | WC 0.6 1.0 0.6 1.0 0.6 1.0 0.6 1.0 1.1 2.0 1.3 2.0 1.3 2.0 1.3 2.0 1.3 2.0 1.3 2.0 1.9 2.9 1.9 2.9 1.9 2.9 1.9 2.9 1.9 2.9 1.9 2.9 1.9 2.9 1.3 2.0 1.3 2.0 1.3 2.0 1.3 2.0 1.3 2.0 1.3 2.0 1.3 2.0 1.3 2.0 1.3 2.0 1.3 2.0 1.3 2.0 1.3 2.0 1.3 2.0 1.3 2.0
 | LE
(H)
2.9
2.9
2.9
2.9
5.9
5.9
5.9
5.9
5.9
5.9
8.8
8.8
8.8
8.8
8.8
8.8
8.8
8.8
8.8
8 | LC
2.9
2.9
2.9
5.9
5.9
5.9
5.9
8.8
10
8.8
11
8.8
12
8.8
12
8.8
13
8.8
14
8.8
14
8.8
14
8.8
15.9
5.9
5.9
5.9
5.9
5.9
5.9
5.9
5.9
 | EH 0 36 0.0 36 0.0 36 0.0 36 0.0 36 0.0 72 0.0 72 0.0 72 0.0 72 0.0 0.8 0.0 0.8 0.0 0.8 0.0 0.8 0.0 0.8 0.0 0.8 0.0 0.8 0.0 7.2 0.0 7.2 0.0 7.2 0.0 7.2 0.0 7.2 0.0 7.2 0.0 7.2 0.0 7.2 0.0 7.2 0.0 7.2 0.0 7.2 0.0 7.2 0.0 7.2 0.0 7.2 0.0 7.2 0.0 7.4 0.0

 | C HC
0.4
0.4
0.4
0.4
0.7
0.7
0.7
0.7
0.7
1.1
1.1
1.1
1.1
1.1
1.1
1.1
1.1
1.1
1
 | WLE 0.3 3.6 0.3 3.6 0.3 3.6 0.3 3.6 0.3 3.6 0.7 7.2 0.7 7.2 0.7 7.2 1.0 10.7 1.0 10.7 1.0 10.7 1.0 10.7 1.0 10.7 1.0 10.7 1.0 10.7 1.0 10.7 1.0 10.7 1.0 10.7 1.0 10.7 1.0 10.7 1.0 10.7 1.0 10.7 1.0 10.7 1.0 10.7 0.7 7.2 0.7 7.2 0.7 7.2 0.7 7.2 0.7 7.2 0.7 7.2 0.7 7.2 0.7 7.2 0.7
 | WLH WLC 3.6 4 3.6 4 3.6 4 3.6 4 3.6 4 3.6 4 3.6 4 3.6 4 3.6 4 3.6 4 3.6 4 3.6 4 7.2 8 7.2 8 10.7 12 10.7 12 10.7 12 10.7 12 10.7 12 10.7 12 10.7 12 10.7 12 7.2 8 7.2 8 7.2 8 7.2 8 7.2 8 7.2 8 7.2 8 7.2 8 7.2 8 7.2 8 7.3 8 <td< th=""><th>WEH WEH 4.3 0.6 4.3 0.6 4.3 0.6 4.3 0.6 4.3 0.6 3.6 1.3 3.6 1.3 3.6 1.3 3.6 1.3 3.6 1.3 2.9 1.9 2.9 1.9 2.9 1.9 2.9 1.9 2.9 1.9 2.9 1.9 3.6 1.3 3.6 1.3 3.6 1.3 3.6 1.3 3.6 1.3 3.6 1.3 3.6 1.3 3.6 1.3</th><th>WEC WHC 1.1 1 1.1 1 1.1 1 1.1 1 1.1 1 1.1 1 1.1 1 1.1 1 1.1 1 1.1 1 1.1 1 1.2 2 2.2 2 2.2 2 2.2 2 3.2 2 3.2 2 3.2 2 3.2 2 3.2 2 2.2 2 2.2 2 2.2 2 2.2 2 2.2 2 2.2 2 2.2
 2 2.2 2 2.2 2 2.2 2 2.2 2 2.2 2 2.2 2 2.2</th><th>LEH L 0 2.9 0 0 2.9 0 0 2.9 0 0 2.9 0 0 2.9 0 0 2.9 0 0 5.9 0 0 5.9 9 0 5.9 9 9 8.8 9 9 8.8 9 9 8.8 9 9 8.8 9 9 8.8 9 0 5.9 9 0 5.9 9 0 5.9 9 0 5.9 9 0 5.9 9</th><th>EC 4
3.8
3.8
3.8
7.5
7.5
7.5
7.5
7.5
11.3
11.3
11.3
11.3
11.3
11.3
11.3
11</th><th>HC 3.6
3.6
3.6
3.6
7.2
7.2
7.2
7.2
7.2
10.8
10.8
10.8
10.8
10.8
10.8
10.8
10.8</th><th>HC W
0.4
0.4
0.4
0.7
0.7
0.7
0.7
1.1
1.1
1.1
1.1
1.1
1.1
1.1
1.1
1.1
0.7
0.7
0.7
0.7
0.7
0.7
0.7
0.7
0.7</th><th>Number W 3.6 3.6 3.6 3.6 3.6 3.6 7.2 7.2 7.2 7.2 10.7 10.7 10.7 10.7 10.7 7.2 7.2 7.2 7.2 7.2 3.6 7.2 7.2 7.2 7.2 7.2 7.2 7.2 7.2 3.6</th><th>LLEC V 4.5 4.5 4.5 4.5 4.5 9.0 9.0 9.0 9.0 9.0 9.0 9.0 13.5 13.5 13.5 13.5 13.5 13.5 13.5 9.0 9.0 9.0 9.0 9.0 9.0 9.0 9.0 9.0 9.0 9.0</th><th>MUHC 4.3
4.3
4.3
4.3
4.3
4.3
4.3
8.6
8.6
8.6
8.6
12.9
12.9
12.9
12.9
12.9
12.9
12.9
12.9</th><th>VEHC LE
1.1
1.1
1.1
1.1
1.1
2.2
2.2
2.2</th><th>HC WI
3.8
3.8
3.8
3.8
3.8
3.8
3.8
3.8</th><th>LEHC 4.5 4.5 4.5 4.5 4.5 9.0 9.0 9.0 9.0 9.0 9.0 9.0 13.5 13.5 13.5 13.5 13.5 13.5 13.5 13.5 13.5 9.0 9.0 9.0 9.0 9.0 9.0 9.0 9.0 9.0 9.0</th></td<> | WEH WEH 4.3 0.6 4.3 0.6 4.3 0.6 4.3 0.6 4.3 0.6 3.6 1.3 3.6 1.3 3.6 1.3 3.6 1.3 3.6 1.3 2.9 1.9 2.9 1.9 2.9 1.9 2.9 1.9 2.9 1.9 2.9 1.9 3.6 1.3 3.6 1.3 3.6 1.3 3.6 1.3 3.6 1.3 3.6 1.3 3.6 1.3 3.6 1.3
 | WEC WHC 1.1 1 1.1 1 1.1 1 1.1 1 1.1 1 1.1 1 1.1 1 1.1 1 1.1 1 1.1 1 1.1 1 1.2 2 2.2 2 2.2 2 2.2 2 3.2 2 3.2 2 3.2 2 3.2 2 3.2 2 2.2 2 2.2 2 2.2 2 2.2 2 2.2 2 2.2 2 2.2 2 2.2 2 2.2 2 2.2 2 2.2 2 2.2 2 2.2 2 2.2
 | LEH L 0 2.9 0 0 2.9 0 0 2.9 0 0 2.9 0 0 2.9 0 0 2.9 0 0 5.9 0 0 5.9 9 0 5.9 9 9 8.8 9 9 8.8 9 9 8.8 9 9 8.8 9 9 8.8 9 0 5.9 9 0 5.9 9 0 5.9 9 0 5.9 9 0 5.9 9 | EC 4
3.8
3.8
3.8
7.5
7.5
7.5
7.5
7.5
11.3
11.3
11.3
11.3
11.3
11.3
11.3
11
 | HC 3.6
3.6
3.6
3.6
7.2
7.2
7.2
7.2
7.2
10.8
10.8
10.8
10.8
10.8
10.8
10.8
10.8 | HC W
0.4
0.4
0.4
0.7
0.7
0.7
0.7
1.1
1.1
1.1
1.1
1.1
1.1
1.1
1.1
1.1
0.7
0.7
0.7
0.7
0.7
0.7
0.7
0.7
0.7 | Number W 3.6 3.6 3.6 3.6 3.6 3.6 7.2 7.2 7.2 7.2 10.7 10.7 10.7 10.7 10.7 7.2 7.2 7.2 7.2 7.2 3.6 7.2 7.2 7.2 7.2 7.2 7.2 7.2 7.2 3.6
 | LLEC V 4.5 4.5 4.5 4.5 4.5 9.0 9.0 9.0 9.0 9.0 9.0 9.0 13.5 13.5 13.5 13.5 13.5 13.5 13.5 9.0 9.0 9.0 9.0 9.0 9.0 9.0 9.0 9.0 9.0 9.0 | MUHC 4.3
4.3
4.3
4.3
4.3
4.3
4.3
8.6
8.6
8.6
8.6
12.9
12.9
12.9
12.9
12.9
12.9
12.9
12.9
 | VEHC LE
1.1
1.1
1.1
1.1
1.1
2.2
2.2
2.2 | HC WI
3.8
3.8
3.8
3.8
3.8
3.8
3.8
3.8 | LEHC 4.5 4.5 4.5 4.5 4.5 9.0 9.0 9.0 9.0 9.0 9.0 9.0 13.5 13.5 13.5 13.5 13.5 13.5 13.5 13.5 13.5 9.0 9.0 9.0 9.0 9.0 9.0 9.0 9.0 9.0 9.0 |
| i
t | 6 394,600 1 Isseline 1 Isseline 2 22.52 2 22.52 3 22.52 5 22.55 5 42.05 7 45.06 9 45.05 0 67.67 8 45.05 6 67.66 6 67.67 8 45.05 9 45.05 9 45.05 1 67.67 8 45.05 9 45.05 1 45.05 1 45.05 2 1 2 1 4 5.05 2 2 2 2 3 2 3 2 4 4 4 5.05 5 2 2 1 4 5.05

 | perday.1
108.1.1
2
W
0.6.6
0.6.6
0.6.6
0.6.6
0.6.6
0.6.6
0.6.6
0.6.6
0.6.6
0.6.6
0.6.6
0.6.6
0.6.6
0.6.6
0.6.6
0.6.6
0.6
0 | 45.05 4 3 E 2.9 0 2.9 0 2.9 0 2.9 0 2.9 0 5.9 0 5.9 0 5.9 0 8.8 0 8.8 0 8.8 0 8.8 0 8.8 0 8.8 0 8.8 0 8.8 0 8.8 0 8.8 0 8.8 0 9.9 0 5.9 0 5.9 0 2.9 0 2.9 0 2.9 0 2.9 0 2.9 0 2.9 0 2.9 0 2.9 0 4.4dmin plus fc

 | thubbe equivelation the equivelation 4 4 5 4 6 5 5 6 6 6 0 0 10

 | 6 7 UL WL 0.3 3.6 0.3 3.6 0.3 3.6 0.3 3.6 0.7 7.2 0.7 7.2 0.7 7.2 1.0 10.7 1.0 10.7 1.0 10.7 1.0 10.7 1.0 10.7 1.0 10.7 1.0 10.7 1.0 10.7 1.0 10.7 1.0 10.7 1.0 10.7 1.0 10.7 1.0 10.7 1.0 10.7 1.0 10.7 1.0 10.7 1.0 10.7 1.0 10.7 1.0 10.7 1.0 3.36 0.3 3.6 0.3 3.6

 | 0.6
0.6
0.6
1.3
1.3
1.3
1.3
1.3
1.3
1.3
1.3
1.9
1.9
1.9
1.9
1.9
1.9
1.9
1.9
1.9
1.9 | WC 0.6 1.0 0.6 1.0 0.6 1.0 0.6 1.0 0.6 1.0 1.3 2.0 1.3 2.0 1.3 2.0 1.3 2.0 1.3 2.0 1.9 2.9 1.9 2.9 1.9 2.9 1.9 2.9 1.9 2.9 1.3 2.0 1.3 2.0 1.3 2.0 1.3 2.0 1.3 2.0 1.3 2.0 1.3 2.0 1.3 2.0 1.3 2.0 1.3 2.0 1.3 2.0 0.6 1.0
 | LE
(H
29)
29
29
29
29
59
59
59
59
88
88
88
88
88
88
88
88
88
88
88
88
88 | LC
2.9
2.9
2.9
5.9
5.9
5.9
5.9
8.8
10
8.8
11
8.8
12
8.8
12
8.8
13
8.8
14
8.8
14
8.8
14
8.8
15.9
5.9
5.9
5.9
5.9
5.9
5.9
5.9
5.9
 | EH 0.0 36 0.0 36 0.0 36 0.0 36 0.0 37 0.0 72 0.0 72 0.0 72 0.0 72 0.0 72 0.0 0.8 0.0 0.8 0.0 0.8 0.0 0.8 0.0 0.8 0.0 0.8 0.0 0.8 0.0 0.8 0.0 0.8 0.0 0.8 0.0 0.8 0.0 0.8 0.0 0.7 0.0 7.2 0.0 7.2 0.0 7.2 0.0 3.6 0.0

 | C HC
0.4
0.4
0.4
0.7
0.7
0.7
0.7
0.7
1.1
1.1
1.1
1.1
1.1
1.1
1.1
1.1
0.7
0.7
0.7
0.7
0.7
0.7
0.7
0.7
0.7
0.7
 | WLE 0.3 3.6 0.3 3.6 0.3 3.6 0.3 3.6 0.3 3.6 0.3 3.6 0.3 3.6 0.3 3.6 0.3 3.6 0.3 3.6 0.7 7.2 0.7 7.2 0.7 7.2 0.7 7.2 1.0 10.7 1.0 10.7 1.0 10.7 1.0 10.7 1.0 10.7 1.0 10.7 1.0 10.7 1.0 10.7 1.0 10.7 1.0 10.7 0.7 7.2 0.7 7.2 0.7 7.2 0.3 3.6
 | WLH WLC 3.6 4 3.6 4 3.6 4 3.6 4 3.6 4 3.6 4 3.6 4 3.6 4 3.6 4 3.6 4 3.6 4 3.6 4 7.2 8 7.2 8 10.7 12 10.7 12 10.7 12 10.7 12 10.7 12 10.7 12 10.7 12 10.7 12 7.2 8 7.2 8 7.2 8 7.2 8 7.2 8 7.2 8 7.2 8 7.2 8 7.2 8 7.2 8 7.3 8 <td< th=""><th>WEH WEH 4.3 0.6 4.3 0.6 4.3 0.6 4.3 0.6 4.3 0.6 4.3 0.6 4.3 0.6 4.3 0.6 4.3 0.6 4.3 0.6 5.6 1.3 3.6 1.3 3.6 1.3 2.9 1.9 2.9 1.9 2.9 1.9 2.9 1.9 3.6 1.3 3.6 1.3 3.6 1.3 3.6 1.3 3.6 1.3 3.6 1.3 3.6 1.3 3.6 1.3 3.6 1.3 3.1 0.6</th><th>WEC WHC 1.1 1 1.1 1 1.1 1 1.1 1 1.1 1 1.1 1 1.1 1 1.1 1 1.1 1 1.1 1 1.1 1 1.2 2 2.2 2 2.2 2 2.3 2 3.2 2 3.2 2 3.2 2 3.2 2 2.2 2 2.2 2 2.2 2 2.2 2
 2.2 2 2.2 2 2.2 2 2.2 2 2.2 2 2.2 2 2.2 2 2.2 2 2.2 2 2.2 2 2.2</th><th>LEH L 0 2.9 0 0 2.9 0 0 2.9 0 0 2.9 0 0 2.9 0 0 2.9 0 0 5.9 0 0 5.9 0 0 8.8 0 9 8.8 0 9 8.8 0 9 8.8 0 9 8.8 0 9 8.8 0 9 8.8 0 0 5.9 0 0 5.9 0 0 5.9 0 0 5.9 0 0 5.9 0 0 5.9 0 0 5.9 0 0 5.9 0 0 5.9 0 0 5.9 0 0</th><th>EC L
3.8
3.8
3.8
3.8
3.8
3.8
7.5
7.5
7.5
7.5
11.3
11.3
11.3
11.3
11.3
11.3
11.3
11.3
11.3
11.3
11.3
11.3
11.3
11.3
11.3
11.3
11.3
11.3
11.3
11.3
11.3
11.3
11.3
11.3
11.3
11.3
11.3
11.3
11.3
11.3
11.3
11.3
11.3
11.3
11.3
11.3
11.3
11.3
11.3
11.3
11.3
11.3
11.3
11.3
11.3
11.3
11.3
11.3
11.3
11.3
11.3
11.3
11.3
11.3
11.3
11.3
11.3
11.3
11.3
11.3
11.3
11.3
11.3
11.3
11.3
11.3
11.3
11.3
11.3
11.3
11.3
11.3
11.3
11.3
11.3
11.3
11.3
11.3
11.3
13.3
13.3
13.3
13.3
13.3
13.3
13.3
13.3
13.3
13.3
13.3
13.3
13.3
13.3
13.3
13.3
13.3
13.3
13.3
13.3
13.3
13.3
13.3
13.3
13.3
13.3
13.3
13.3
13.3
13.3
13.3
13.3
13.3
13.3
13.3
13.3
13.3
13.3
13.3
13.3
13.3
13.3
13.3
13.3
13.3
13.3
13.3
13.3
13.3
13.3
13.3
13.3
13.3
13.3
13.3
13.3
13.3
13.3
13.3
13.3
13.3
13.3
13.3
13.3
13.3
13.3
13.3
13.3
13.3
13.3
13.3
13.3
13.3
13.3
13.3
13.3
13.3
13.3
13.3
13.3
13.3
13.3
13.3
13.3
13.3
13.3
13.3
13.3
13.3
13.3
13.3
13.3
13.3
13.3
13.3
13.3
13.3
13.3
13.3
13.3
13.3
13.3
13.3
13.3
13.3
13.3
13.3
13.3
13.3
13.3
13.3
13.3
13.3
13.3
13.3
13.3
13.3
13.3
13.5
13.5
13.5
13.5
13.5
13.5
13.5
13.5
13.5
13.5
13.5
13.5
13.5
13.5
13.5
13.5
13.5
13.5
13.5
13.5
13.5
13.5
13.5
13.5
13.5
13.5
13.5
13.5
13.5
13.5
13.5
13.5
13.5
13.5
13.5
13.5
13.5
13.5
13.5
13.5
13.5
13.5
13.5
13.5
13.5
13.5
13.5
13.5
13.5
13.5
13.5
13.5
13.5
13.5
13.5
13.5
13.5
13.5
13.5
13.5
13.5
13.5
13.5
13.5
13.5
13.5
13.5
13.5
13.5
13.5
13.5
13.5
13.5
13.5
13.5
13.5
13.5
13.5
13.5
13.5
13.5
13.5
13.5
13.5
13.5
13.5
13.5
13.5
13.5
13.5
13.5
13.5
13.5
13.5
13.5
13.5
13.5
13.5
13.5
13.5
13.5
13.5
13.5
13.5
13.5
13.5
13.5
13.5
13.5
13.5
13.5
13.5
13.5
13.5
13.5
13.5
13.5
13.5
13.5
13.5
13.5
13.5
13.5
13.5
13.5
13.5
13.5
13.5
13.5
13.5
13.5
13.5
13.5
13.5
13.5</th><th>HC 3.6
3.6
3.6
3.6
3.6
7.2
7.2
7.2
7.2
10.8
10.8
10.8
10.8
10.8
10.8
10.8
10.8</th><th>EHC W 0.4 0.4 0.4 0.4 0.4 0.4 0.7 0.7 1.1 1.1 1.1 1.1 1.1 1.1 1.1 0.7 0.7 0.7 0.7 0.7 0.7 0.7 0.7 0.7 0.7 0.7 0.7 0.7 0.7 0.7 0.7 0.4</th><th>Number With 3.6 3.6 3.6 3.6 3.6 3.6 7.2 7.2 7.2 7.2 10.7 10.7 10.7 10.7 10.7 7.2 7.2 7.2 7.2 7.2 7.2 7.2 7.2 7.2 7.2 7.2 7.2 7.2 7.2 7.2 7.3 6 3.6 3.6</th><th>NLEC V 4.5 4.5 4.5 4.5 4.5 4.5 9.0 9.0 9.0 9.0 9.0 9.0 9.0 13.5 13.5 13.5 13.5 13.5 13.5 9.0 9.0<!--</th--><th>MLHC 4.3
4.3
4.3
4.3
4.3
4.3
4.3
4.3
6.6
8.6
8.6
8.6
8.6
12.9
12.9
12.9
12.9
12.9
12.9
12.9
12.9</th><th>VEHC LE
1.1
1.1
1.1
1.1
1.1
1.1
2.2
2.2</th><th>HC WI
3.8
3.8
3.8
3.8
3.8
3.8
7.5
7.5
11.3
11.3
11.3
11.3
11.3
11.3
11.3
11.3
11.3
11.3
11.3
11.3
11.3
11.3
11.3
11.3
11.3
11.3
11.3
11.3
11.3
11.3
11.3
11.3
11.3
11.3
11.3
11.3
11.3
11.3
11.3
11.3
11.3
11.3
11.3
11.3
11.3
11.3
11.3
11.3
11.3
11.3
11.3
11.3
11.3
11.3
11.3
11.3
11.3
11.3
11.3
11.3
11.3
11.3
11.3
11.3
11.3
11.3
11.3
11.3
11.3
11.3
11.3
11.3
11.3
11.3
11.3
11.3
11.3
11.3
11.3
11.3
11.3
11.3
11.3
11.3
11.3
11.3
11.3
11.3
11.3
11.3
11.3
11.3
11.3
11.3
11.3
11.3
11.3
11.3
11.3
11.3
11.3
11.3
11.3
11.3
11.3
11.3
11.3
11.3
11.3
11.3
11.3
11.3
11.3
11.3
11.3
11.3
11.3
11.3
11.3
11.3
11.3
11.3
11.3
11.3
11.3
11.3
11.3
11.3
11.3
11.3
11.3
11.3
11.3
11.3
11.3
11.3
11.3
11.3
11.3
11.3
11.3
11.3
11.3
11.3
11.3
11.3
11.3
11.3
11.3
11.3
11.3
11.3
11.3
11.3
11.3
11.3
11.3
11.3
11.3
11.3
11.3
11.3
11.3
11.3
11.3
11.3
11.3
11.3
11.3
11.3
11.3
1.5
1.5
1.5
1.5
1.5
1.5
1.5
1.5</th><th>LEHC 4.5 4.5 4.5 4.5 4.5 4.5 9.0 4.5</th></th></td<> | WEH WEH 4.3 0.6 4.3 0.6 4.3 0.6 4.3 0.6 4.3 0.6 4.3 0.6 4.3 0.6 4.3 0.6 4.3 0.6 4.3 0.6 5.6 1.3 3.6 1.3 3.6 1.3 2.9 1.9 2.9 1.9 2.9 1.9 2.9 1.9 3.6 1.3 3.6 1.3 3.6 1.3 3.6 1.3 3.6 1.3 3.6 1.3 3.6 1.3 3.6 1.3 3.6 1.3 3.1 0.6
 | WEC WHC 1.1 1 1.1 1 1.1 1 1.1 1 1.1 1 1.1 1 1.1 1 1.1 1 1.1 1 1.1 1 1.1 1 1.2 2 2.2 2 2.2 2 2.3 2 3.2 2 3.2 2 3.2 2 3.2 2 2.2 2 2.2 2 2.2 2 2.2 2 2.2 2 2.2 2 2.2 2 2.2 2 2.2 2 2.2 2 2.2 2 2.2 2 2.2 2 2.2 2 2.2
 | LEH L 0 2.9 0 0 2.9 0 0 2.9 0 0 2.9 0 0 2.9 0 0 2.9 0 0 5.9 0 0 5.9 0 0 8.8 0 9 8.8 0 9 8.8 0 9 8.8 0 9 8.8 0 9 8.8 0 9 8.8 0 0 5.9 0 0 5.9 0 0 5.9 0 0 5.9 0 0 5.9 0 0 5.9 0 0 5.9 0 0 5.9 0 0 5.9 0 0 5.9 0 0 | EC L
3.8
3.8
3.8
3.8
3.8
3.8
7.5
7.5
7.5
7.5
11.3
11.3
11.3
11.3
11.3
11.3
11.3
11.3
11.3
11.3
11.3
11.3
11.3
11.3
11.3
11.3
11.3
11.3
11.3
11.3
11.3
11.3
11.3
11.3
11.3
11.3
11.3
11.3
11.3
11.3
11.3
11.3
11.3
11.3
11.3
11.3
11.3
11.3
11.3
11.3
11.3
11.3
11.3
11.3
11.3
11.3
11.3
11.3
11.3
11.3
11.3
11.3
11.3
11.3
11.3
11.3
11.3
11.3
11.3
11.3
11.3
11.3
11.3
11.3
11.3
11.3
11.3
11.3
11.3
11.3
11.3
11.3
11.3
11.3
11.3
11.3
11.3
11.3
11.3
13.3
13.3
13.3
13.3
13.3
13.3
13.3
13.3
13.3
13.3
13.3
13.3
13.3
13.3
13.3
13.3
13.3
13.3
13.3
13.3
13.3
13.3
13.3
13.3
13.3
13.3
13.3
13.3
13.3
13.3
13.3
13.3
13.3
13.3
13.3
13.3
13.3
13.3
13.3
13.3
13.3
13.3
13.3
13.3
13.3
13.3
13.3
13.3
13.3
13.3
13.3
13.3
13.3
13.3
13.3
13.3
13.3
13.3
13.3
13.3
13.3
13.3
13.3
13.3
13.3
13.3
13.3
13.3
13.3
13.3
13.3
13.3
13.3
13.3
13.3
13.3
13.3
13.3
13.3
13.3
13.3
13.3
13.3
13.3
13.3
13.3
13.3
13.3
13.3
13.3
13.3
13.3
13.3
13.3
13.3
13.3
13.3
13.3
13.3
13.3
13.3
13.3
13.3
13.3
13.3
13.3
13.3
13.3
13.3
13.3
13.3
13.3
13.3
13.3
13.3
13.3
13.3
13.3
13.5
13.5
13.5
13.5
13.5
13.5
13.5
13.5
13.5
13.5
13.5
13.5
13.5
13.5
13.5
13.5
13.5
13.5
13.5
13.5
13.5
13.5
13.5
13.5
13.5
13.5
13.5
13.5
13.5
13.5
13.5
13.5
13.5
13.5
13.5
13.5
13.5
13.5
13.5
13.5
13.5
13.5
13.5
13.5
13.5
13.5
13.5
13.5
13.5
13.5
13.5
13.5
13.5
13.5
13.5
13.5
13.5
13.5
13.5
13.5
13.5
13.5
13.5
13.5
13.5
13.5
13.5
13.5
13.5
13.5
13.5
13.5
13.5
13.5
13.5
13.5
13.5
13.5
13.5
13.5
13.5
13.5
13.5
13.5
13.5
13.5
13.5
13.5
13.5
13.5
13.5
13.5
13.5
13.5
13.5
13.5
13.5
13.5
13.5
13.5
13.5
13.5
13.5
13.5
13.5
13.5
13.5
13.5
13.5
13.5
13.5
13.5
13.5
13.5
13.5
13.5
13.5
13.5
13.5
13.5
13.5
13.5
13.5
13.5
13.5
13.5
13.5
13.5
13.5
13.5
13.5
13.5
13.5
13.5
13.5
 | HC 3.6
3.6
3.6
3.6
3.6
7.2
7.2
7.2
7.2
10.8
10.8
10.8
10.8
10.8
10.8
10.8
10.8 | EHC W 0.4 0.4 0.4 0.4 0.4 0.4 0.7 0.7 1.1 1.1 1.1 1.1 1.1 1.1 1.1 0.7 0.7 0.7 0.7 0.7 0.7 0.7 0.7 0.7 0.7 0.7 0.7 0.7 0.7 0.7 0.7 0.4 | Number With 3.6 3.6 3.6 3.6 3.6 3.6 7.2 7.2 7.2 7.2 10.7 10.7 10.7 10.7 10.7 7.2 7.2 7.2 7.2 7.2 7.2 7.2 7.2 7.2 7.2 7.2 7.2 7.2 7.2 7.2 7.3 6 3.6 3.6
 | NLEC V 4.5 4.5 4.5 4.5 4.5 4.5 9.0 9.0 9.0 9.0 9.0 9.0 9.0 13.5 13.5 13.5 13.5 13.5 13.5 9.0 9.0 </th <th>MLHC 4.3
4.3
4.3
4.3
4.3
4.3
4.3
4.3
6.6
8.6
8.6
8.6
8.6
12.9
12.9
12.9
12.9
12.9
12.9
12.9
12.9</th> <th>VEHC LE
1.1
1.1
1.1
1.1
1.1
1.1
2.2
2.2</th> <th>HC WI
3.8
3.8
3.8
3.8
3.8
3.8
7.5
7.5
11.3
11.3
11.3
11.3
11.3
11.3
11.3
11.3
11.3
11.3
11.3
11.3
11.3
11.3
11.3
11.3
11.3
11.3
11.3
11.3
11.3
11.3
11.3
11.3
11.3
11.3
11.3
11.3
11.3
11.3
11.3
11.3
11.3
11.3
11.3
11.3
11.3
11.3
11.3
11.3
11.3
11.3
11.3
11.3
11.3
11.3
11.3
11.3
11.3
11.3
11.3
11.3
11.3
11.3
11.3
11.3
11.3
11.3
11.3
11.3
11.3
11.3
11.3
11.3
11.3
11.3
11.3
11.3
11.3
11.3
11.3
11.3
11.3
11.3
11.3
11.3
11.3
11.3
11.3
11.3
11.3
11.3
11.3
11.3
11.3
11.3
11.3
11.3
11.3
11.3
11.3
11.3
11.3
11.3
11.3
11.3
11.3
11.3
11.3
11.3
11.3
11.3
11.3
11.3
11.3
11.3
11.3
11.3
11.3
11.3
11.3
11.3
11.3
11.3
11.3
11.3
11.3
11.3
11.3
11.3
11.3
11.3
11.3
11.3
11.3
11.3
11.3
11.3
11.3
11.3
11.3
11.3
11.3
11.3
11.3
11.3
11.3
11.3
11.3
11.3
11.3
11.3
11.3
11.3
11.3
11.3
11.3
11.3
11.3
11.3
11.3
11.3
11.3
11.3
11.3
11.3
11.3
11.3
11.3
11.3
11.3
11.3
11.3
1.5
1.5
1.5
1.5
1.5
1.5
1.5
1.5</th> <th>LEHC 4.5 4.5 4.5 4.5 4.5 4.5 9.0 4.5</th> | MLHC 4.3
4.3
4.3
4.3
4.3
4.3
4.3
4.3
6.6
8.6
8.6
8.6
8.6
12.9
12.9
12.9
12.9
12.9
12.9
12.9
12.9
 | VEHC LE
1.1
1.1
1.1
1.1
1.1
1.1
2.2
2.2 | HC WI
3.8
3.8
3.8
3.8
3.8
3.8
7.5
7.5
11.3
11.3
11.3
11.3
11.3
11.3
11.3
11.3
11.3
11.3
11.3
11.3
11.3
11.3
11.3
11.3
11.3
11.3
11.3
11.3
11.3
11.3
11.3
11.3
11.3
11.3
11.3
11.3
11.3
11.3
11.3
11.3
11.3
11.3
11.3
11.3
11.3
11.3
11.3
11.3
11.3
11.3
11.3
11.3
11.3
11.3
11.3
11.3
11.3
11.3
11.3
11.3
11.3
11.3
11.3
11.3
11.3
11.3
11.3
11.3
11.3
11.3
11.3
11.3
11.3
11.3
11.3
11.3
11.3
11.3
11.3
11.3
11.3
11.3
11.3
11.3
11.3
11.3
11.3
11.3
11.3
11.3
11.3
11.3
11.3
11.3
11.3
11.3
11.3
11.3
11.3
11.3
11.3
11.3
11.3
11.3
11.3
11.3
11.3
11.3
11.3
11.3
11.3
11.3
11.3
11.3
11.3
11.3
11.3
11.3
11.3
11.3
11.3
11.3
11.3
11.3
11.3
11.3
11.3
11.3
11.3
11.3
11.3
11.3
11.3
11.3
11.3
11.3
11.3
11.3
11.3
11.3
11.3
11.3
11.3
11.3
11.3
11.3
11.3
11.3
11.3
11.3
11.3
11.3
11.3
11.3
11.3
11.3
11.3
11.3
11.3
11.3
11.3
11.3
11.3
11.3
11.3
11.3
11.3
11.3
11.3
11.3
11.3
1.5
1.5
1.5
1.5
1.5
1.5
1.5
1.5 | LEHC 4.5 4.5 4.5 4.5 4.5 4.5 9.0 4.5 |
| i
t | 9 94,600 1 22.52,92 2 22.52,92 3 22.52,92 4 32.52,92 5 22.52,92 6 45,05,02 7 45,05,02 6 45,05,02 6 67,65 7 67,66 6 67,66 6 67,66 9 45,00 0 45,00 0 45,00 1 67,66 4 67,66 4 50,02 1 45,02 2 22,55 2 22,55 2 21,256,773 2 12,256,773

 | perday1
108:11
2
W
0.66
0.66
0.66
0.66
0.66
0.66
0.66
0. | 45.05 4 3 E 2.9 0 2.9 0 2.9 0 2.9 0 2.9 0 2.9 0 3.9 0 5.9 0 5.9 0 8.8 0 8.8 0 8.8 0 8.8 0 8.8 0 8.8 0 9.9 0 4.40mir pUse 9 1.59 0 2.9 0 2.9 0 2.9 0 2.9 0 2.9 0 2.9 0 2.9 0 2.9 0 2.9 0 2.9 0 2.9 0 2.9 0 2.9 0 2.9 0 2.9 <th>the bub equively the bub equively 4 4 5 4 6 5 4 0 0 0 0 <t< th=""><th>WL 03 3.6 0.3 3.6 0.3 3.6 0.3
 3.6 0.7 7.2 0.7 7.2 0.7 7.2 0.7 7.2 0.10 10.7 1.0 10.7 1.0 10.7 1.0 10.7 1.0 10.7 0.7 7.2 0.7 7.2 0.7 7.2 0.3 3.6 0.3 3.6 0.3 3.6 0.3 3.6 0.3 3.6 0.3 3.6 0.3 3.6 0.3 3.6 0.3 3.6 0.3 3.6 0.3 3.6 0.3 3.6 0.3 3.6 0.3 3.6 0.3 3.6 0.3 3.6 0.3 3.6</th></t<><th>0.6
0.6
0.6
0.6
1.3
1.3
1.3
1.3
1.3
1.3
1.3
1.3
1.3
1.3</th><th>WC 0.6 1.0 0.6 1.0 0.6 1.0 0.6 1.0 1.3 2.0 1.3 2.0 1.3 2.0 1.3 2.0 1.9 2.9 1.9 2.9 1.9 2.9 1.9 2.9 1.3 2.0 1.3 2.0 1.3 2.0 1.3 2.0 1.3 2.0 1.3 2.0 1.3 2.0 1.3 2.0 1.3 2.0 1.3 2.0 1.3 2.0 1.3 2.0 1.3 2.0 1.3 2.0 1.3 2.0 1.4 2.0 0.6 1.0 0.6 1.0 0.6 1.0 0.6 1.0 0.7 1.0</th><th>LE (H
29)
29
29
29
29
59
59
59
59
88
88
88
88
88
88
88
88
88
88
88
88
88</th><th>LC
2.9
2.9
2.9
5.9
5.9
5.9
5.9
5.9
5.9
5.9
5.9
8.8
1
8.8
1
8.8
1
8.8
1
8.8
1
8.8
1
8.8
1
8.8
1
8.8
1
8.8
1
8.8
1
8.8
1
8.8
1
8.8
1
8.8
1
8.8
1
8.8
1
8.8
1
8.8
1
8.8
1
8.8
1
8.8
1
8.8
1
8.8
1
8.8
1
8.8
1
8.8
1
8.8
1
8.8
1
8.8
1
8.8
1
8.8
1
8.8
1
8.8
1
8.8
1
8.8
1
8.8
1
8.8
1
8.8
1
8.8
1
8.8
1
8.8
1
8.8
1
8.8
1
8.8
1
8.8
1
8.8
1
8.8
1
8.8
1
8.8
1
8.8
1
8.8
1
8.8
1
8.8
1
8.8
1
8.8
1
8.8
1
8.8
1
8.8
1
8.8
1
8.8
1
8.8
1
8.8
1
8.8
1
8.8
1
8.8
1
8.8
1
8.8
1
8.8
1
8.8
1
8.8
1
8.8
1
8.8
1
8.8
1
8.8
1
8.8
1
8.8
1
8.8
1
8.8
1
8.8
1
8.8
1
8.8
1
8.8
1
8.8
1
8.8
1
8.8
1
8.8
1
8.8
1
8.8
1
8.8
1
8.8
1
8.8
1
8.8
1
8.8
1
8.8
1
8.8
1
8.8
1
8.8
1
8.8
1
8.8
1
8.8
1
8.8
1
8.8
1
8.8
1
8.8
1
8.8
1
8.8
1
8.8
1
8.8
1
8.8
1
8.9
5.9
5.9
5.9
5.9
5.9
5.9
5.9
5.9
5.9
5</th><th>H 1 36 0.0 36 0.0 36 0.0 36 0.0 36 0.0 36 0.0 37 0.0 7.2 0.0 7.2 0.0 0.8 0.0 0.8 0.0 0.8 0.0 0.8 0.0 0.8 0.0 0.8 0.0 0.8 0.0 0.8 0.0 36 0.0 36 0.0 36 0.0 36 0.0 36 0.0 36 0.0 36 0.0 36 0.0 36 0.0 36 0.0 36 0.0</th><th>C HC
0.4
0.4
0.4
0.7
0.7
0.7
0.7
0.7
1.1
1.1
1.1
1.1
1.1
1.1
1.1
1.1
0.7
0.7
0.7
0.7
0.7
0.7
0.7
0.7
0.7
0.7</th><th>WLE 0.3 3.6 0.3 3.6 0.3 3.6 0.3 3.6 0.3 3.6 0.3 3.6 0.3 3.6 0.3 3.6 0.3 3.6 0.3 3.6 0.7 7.2 0.7 7.2 0.7 7.2 0.7 7.2 1.0 10.7 1.0 10.7 1.0 10.7 1.0 10.7 1.0 10.7 1.0 10.7 1.0 10.7 1.0 10.7 1.0 10.7 1.0 10.7 0.7 7.2 0.7 7.2 0.7 7.2 0.3 3.6</th><th>NUH WUC
3.6 4
3.6 4
3.6 4
3.6 4
3.6 4
3.6 4
7.2 8
7.2 8
7.4 8
7.4 8
7.4 8
7.4 8
7.4 8
7.4 8
7.4 8</th><th>WEH 4.3 0.66 4.3 0.66 4.3 0.66 4.3 0.66 4.3 0.66 4.3 0.66 4.3 0.66 4.3 0.66 4.3 0.66 4.3 0.66 4.3 0.66 4.3 0.66 4.3 0.66 4.3 0.66 4.3 0.66 4.3 0.66 4.3 0.6 4.3 0.6 4.3 0.6 4.3 0.6 1.3 2.9 1.9 2.9 1.9 2.9 1.9 2.9 1.9 2.9 1.9 2.9 1.9 3.6 1.3 3.6 1.3 3.6 1.3 3.6 1.3 3.6 1.3 3.3 0.66 1.3 3.3 0.66 1.3 3.3 0.66 1.3 3.3 0.66 1.3 3.3 0.66 1.3 3.3 0.66 1.3 3.3 0.66 1.3 3.3 0.66 1.3 3.3 0.66 1.3 3.3 0.66 1.3 3.3 0.</th><th>VEC WHC
1.1 M
1.1 1
1.1 2
2.2 2
2.2 2
2.2 2
3.2 2
2.2 2
2.2 2
3.2 2
2.2 2
3.2 2
2.2 2
3.2 2
2.2 2
3.2 2
2.2 2
3.2 2
2.2 2
3.2 2
2.2 2 2
2.2 2
2.2 2
2.2 2</th><th>EH I 0 2.9 0 2.9 0 2.9 0 2.9 0 0 2.9 0 0 2.9 0</th><th>EC L
3.8
3.8
3.8
3.8
3.8
3.8
7.5
7.5
7.5
7.5
11.3
11.3
11.3
11.3
11.3
11.3
11.3
11.3
11.3
11.3
11.3
11.3
11.3
11.3
11.3
11.3
11.3
11.3
11.3
11.3
11.3
11.3
11.3
11.3
11.3
11.3
11.3
11.3
11.3
11.3
11.3
11.3
11.3
11.3
11.3
11.3
11.3
11.3
11.3
11.3
11.3
11.3
11.3
11.3
11.3
11.3
11.3
11.3
11.3
11.3
11.3
11.3
11.3
11.3
11.3
11.3
11.3
11.3
11.3
11.3
11.3
11.3
11.3
11.3
11.3
11.3
11.3
11.3
11.3
11.3
11.3
11.3
11.3
11.3
11.3
11.3
11.3
11.3
13.3
13.5
7.5
7.5
7.5
7.5
7.5
7.5
7.5
7</th><th>HC 3.6
3.6
3.6
3.6
3.6
7.2
7.2
7.2
7.2
10.8
10.8
10.8
10.8
10.8
10.8
10.8
10.8</th><th>EHC W 0.4 0.4 0.4 0.4 0.4 0.4 0.7 0.7 0.7 0.7 1.1 1.1 1.1 1.1 1.1 0.7 0.7 0.7 0.7 0.7 0.7 0.7 0.7 0.7 0.7 0.7 0.7 0.7 0.4 0.4 0.4 0.4 0.4 0.4</th><th>LEH 4 4
3.6
3.6
3.6
3.6
7.2
7.2
7.2
10.7
10.7
10.7
10.7
10.7
10.7
10.7
10.7</th><th>ALEC V 4.5 4.5 4.5 4.5 4.5 4.5 4.5 9.0 9.0 9.0 9.0 9.0 13.5 13.5 13.5 13.5 13.5 13.5 9.0 9.0 9.0 9.0 9.0 9.0
 9.0 9.0 9.0<!--</th--><th>NULLC V 4.3 4.3 4.3 4.3 4.3 3 4.3 3 4.3 3 4.3 3 4.3 3 4.3 3 4.3 3 4.3 3 4.3 3 12.9 12.9 12.9 12.9 12.9 12.9 12.9 12.9 12.9 12.9 12.9 12.9 12.9 12.9 12.9 12.9 12.9 3 4.3 4.3 4.3 4.3 4.3 4.3 4.3 4.3</th><th>VEHC II
1.1
1.1
1.1
1.1
1.1
1.1
1.1
2.2
2.2</th><th>HC W1
3.8
3.8
3.8
3.8
3.8
3.8
7.5
7.5
7.5
7.5
11.3
11.3
11.3
11.3
11.3
11.3
11.3
11</th><th>EHC
4.5
4.5
4.5
4.5
4.5
4.5
9.0
9.0
9.0
9.0
9.0
9.0
9.0
9.0
9.0
9.0</th></th></th> | the bub equively the bub equively 4 4 5 4 6 5 4 0 0 0 0 <t< th=""><th>WL 03 3.6 0.3 3.6 0.3 3.6 0.3 3.6 0.7 7.2 0.7 7.2 0.7 7.2 0.7 7.2 0.10 10.7 1.0 10.7 1.0 10.7 1.0 10.7 1.0 10.7 0.7 7.2 0.7 7.2 0.7 7.2 0.3 3.6 0.3 3.6 0.3 3.6 0.3 3.6 0.3 3.6 0.3 3.6 0.3 3.6 0.3 3.6 0.3 3.6 0.3 3.6 0.3 3.6 0.3 3.6 0.3 3.6 0.3 3.6 0.3 3.6 0.3 3.6 0.3 3.6</th></t<> <th>0.6
0.6
0.6
0.6
1.3
1.3
1.3
1.3
1.3
1.3
1.3
1.3
1.3
1.3</th> <th>WC 0.6 1.0 0.6 1.0 0.6 1.0 0.6 1.0 1.3 2.0 1.3 2.0 1.3 2.0 1.3 2.0 1.9 2.9 1.9 2.9 1.9 2.9 1.9 2.9 1.3 2.0 1.3 2.0 1.3 2.0 1.3 2.0 1.3 2.0 1.3 2.0 1.3 2.0 1.3 2.0 1.3 2.0 1.3 2.0 1.3 2.0 1.3 2.0 1.3 2.0 1.3 2.0 1.3 2.0 1.4 2.0 0.6 1.0 0.6 1.0 0.6 1.0 0.6 1.0 0.7 1.0</th> <th>LE (H
29)
29
29
29
29
59
59
59
59
88
88
88
88
88
88
88
88
88
88
88
88
88</th> <th>LC
2.9
2.9
2.9
5.9
5.9
5.9
5.9
5.9
5.9
5.9
5.9
8.8
1
8.8
1
8.8
1
8.8
1
8.8
1
8.8
1
8.8
1
8.8
1
8.8
1
8.8
1
8.8
1
8.8
1
8.8
1
8.8
1
8.8
1
8.8
1
8.8
1
8.8
1
8.8
1
8.8
1
8.8
1
8.8
1
8.8
1
8.8
1
8.8
1
8.8
1
8.8
1
8.8
1
8.8
1
8.8
1
8.8
1
8.8
1
8.8
1
8.8
1
8.8
1
8.8
1
8.8
1
8.8
1
8.8
1
8.8
1
8.8
1
8.8
1
8.8
1
8.8
1
8.8
1
8.8
1
8.8
1
8.8
1
8.8
1
8.8
1
8.8
1
8.8
1
8.8
1
8.8
1
8.8
1
8.8
1
8.8
1
8.8
1
8.8
1
8.8
1
8.8
1
8.8
1
8.8
1
8.8
1
8.8
1
8.8
1
8.8
1
8.8
1
8.8
1
8.8
1
8.8
1
8.8
1
8.8
1
8.8
1
8.8
1
8.8
1
8.8
1
8.8
1
8.8
1
8.8
1
8.8
1
8.8
1
8.8
1
8.8
1
8.8
1
8.8
1
8.8
1
8.8
1
8.8
1
8.8
1
8.8
1
8.8
1
8.8
1
8.8
1
8.8
1
8.8
1
8.8
1
8.8
1
8.8
1
8.8
1
8.8
1
8.8
1
8.8
1
8.8
1
8.8
1
8.8
1
8.8
1
8.8
1
8.8
1
8.8
1
8.9
5.9
5.9
5.9
5.9
5.9
5.9
5.9
5.9
5.9
5</th> <th>H 1 36 0.0 36 0.0 36 0.0 36 0.0 36 0.0 36 0.0 37 0.0 7.2 0.0 7.2 0.0 0.8 0.0 0.8 0.0 0.8 0.0 0.8 0.0 0.8 0.0 0.8 0.0 0.8 0.0 0.8 0.0 36 0.0 36 0.0 36 0.0 36 0.0 36 0.0 36 0.0 36 0.0 36 0.0 36 0.0 36 0.0 36 0.0</th> <th>C HC
0.4
0.4
0.4
0.7
0.7
0.7
0.7
0.7
1.1
1.1
1.1
1.1
1.1
1.1
1.1
1.1
0.7
0.7
0.7
0.7
0.7
0.7
0.7
0.7
0.7
0.7</th> <th>WLE 0.3 3.6 0.3 3.6 0.3 3.6 0.3 3.6 0.3 3.6 0.3 3.6 0.3 3.6 0.3 3.6 0.3 3.6 0.3 3.6 0.7 7.2 0.7 7.2 0.7 7.2 0.7 7.2 1.0 10.7 1.0 10.7 1.0 10.7 1.0 10.7 1.0 10.7 1.0 10.7 1.0 10.7 1.0 10.7 1.0 10.7 1.0 10.7 0.7 7.2 0.7 7.2 0.7 7.2 0.3 3.6</th> <th>NUH WUC
3.6 4
3.6 4
3.6 4
3.6 4
3.6 4
3.6 4
7.2 8
7.2 8
7.4 8
7.4 8
7.4 8
7.4 8
7.4 8
7.4 8
7.4 8</th> <th>WEH 4.3 0.66 4.3 0.66 4.3 0.66 4.3 0.66 4.3 0.66 4.3 0.66 4.3 0.66 4.3 0.66 4.3 0.66 4.3 0.66 4.3 0.66 4.3 0.66 4.3 0.66 4.3 0.66 4.3 0.66 4.3 0.66 4.3 0.6 4.3 0.6 4.3 0.6 4.3 0.6 1.3 2.9 1.9 2.9 1.9 2.9 1.9 2.9 1.9 2.9 1.9 2.9 1.9 3.6 1.3 3.6 1.3 3.6 1.3 3.6 1.3 3.6 1.3 3.3 0.66 1.3 3.3 0.66 1.3 3.3 0.66 1.3 3.3 0.66 1.3 3.3 0.66 1.3 3.3 0.66 1.3 3.3 0.66 1.3 3.3 0.66 1.3 3.3 0.66 1.3 3.3 0.66 1.3 3.3 0.</th> <th>VEC WHC
1.1 M
1.1 1
1.1 2
2.2 2
2.2 2
2.2 2
3.2 2
2.2 2
2.2 2
3.2 2
2.2 2
3.2 2
2.2 2
3.2 2
2.2 2
3.2 2
2.2 2
3.2 2
2.2 2
3.2 2
2.2 2 2
2.2 2
2.2 2
2.2 2</th> <th>EH I 0 2.9 0 2.9 0 2.9 0 2.9 0 0 2.9 0 0 2.9 0
 0 0</th> <th>EC L
3.8
3.8
3.8
3.8
3.8
3.8
7.5
7.5
7.5
7.5
11.3
11.3
11.3
11.3
11.3
11.3
11.3
11.3
11.3
11.3
11.3
11.3
11.3
11.3
11.3
11.3
11.3
11.3
11.3
11.3
11.3
11.3
11.3
11.3
11.3
11.3
11.3
11.3
11.3
11.3
11.3
11.3
11.3
11.3
11.3
11.3
11.3
11.3
11.3
11.3
11.3
11.3
11.3
11.3
11.3
11.3
11.3
11.3
11.3
11.3
11.3
11.3
11.3
11.3
11.3
11.3
11.3
11.3
11.3
11.3
11.3
11.3
11.3
11.3
11.3
11.3
11.3
11.3
11.3
11.3
11.3
11.3
11.3
11.3
11.3
11.3
11.3
11.3
13.3
13.5
7.5
7.5
7.5
7.5
7.5
7.5
7.5
7</th> <th>HC 3.6
3.6
3.6
3.6
3.6
7.2
7.2
7.2
7.2
10.8
10.8
10.8
10.8
10.8
10.8
10.8
10.8</th> <th>EHC W 0.4 0.4 0.4 0.4 0.4 0.4 0.7 0.7 0.7 0.7 1.1 1.1 1.1 1.1 1.1 0.7 0.7 0.7 0.7 0.7 0.7 0.7 0.7 0.7 0.7 0.7 0.7 0.7 0.4 0.4 0.4 0.4 0.4 0.4</th> <th>LEH 4 4
3.6
3.6
3.6
3.6
7.2
7.2
7.2
10.7
10.7
10.7
10.7
10.7
10.7
10.7
10.7</th> <th>ALEC V 4.5 4.5 4.5 4.5 4.5 4.5 4.5 9.0 9.0 9.0 9.0 9.0 13.5 13.5 13.5 13.5 13.5 13.5 9.0 9.0 9.0<!--</th--><th>NULLC V 4.3 4.3 4.3 4.3 4.3 3 4.3 3 4.3 3 4.3 3 4.3 3 4.3 3 4.3 3 4.3 3 4.3 3 12.9 12.9 12.9 12.9 12.9 12.9 12.9 12.9 12.9 12.9 12.9 12.9 12.9 12.9 12.9 12.9 12.9 3 4.3 4.3 4.3 4.3 4.3 4.3 4.3 4.3</th><th>VEHC II
1.1
1.1
1.1
1.1
1.1
1.1
1.1
2.2
2.2</th><th>HC W1
3.8
3.8
3.8
3.8
3.8
3.8
7.5
7.5
7.5
7.5
11.3
11.3
11.3
11.3
11.3
11.3
11.3
11</th><th>EHC
4.5
4.5
4.5
4.5
4.5
4.5
9.0
9.0
9.0
9.0
9.0
9.0
9.0
9.0
9.0
9.0</th></th> | WL 03 3.6 0.3 3.6 0.3 3.6 0.3 3.6 0.7 7.2 0.7 7.2 0.7 7.2 0.7 7.2 0.10 10.7 1.0 10.7 1.0 10.7 1.0 10.7 1.0 10.7 0.7 7.2 0.7 7.2 0.7 7.2 0.3 3.6 0.3 3.6 0.3 3.6 0.3 3.6 0.3 3.6 0.3 3.6 0.3 3.6 0.3 3.6 0.3 3.6 0.3 3.6 0.3 3.6 0.3 3.6 0.3 3.6 0.3 3.6 0.3 3.6 0.3 3.6 0.3 3.6

 | 0.6
0.6
0.6
0.6
1.3
1.3
1.3
1.3
1.3
1.3
1.3
1.3
1.3
1.3 | WC 0.6 1.0 0.6 1.0 0.6 1.0 0.6 1.0 1.3 2.0 1.3 2.0 1.3 2.0 1.3 2.0 1.9 2.9 1.9 2.9 1.9 2.9 1.9 2.9 1.3 2.0 1.3 2.0 1.3 2.0 1.3 2.0 1.3 2.0 1.3 2.0 1.3 2.0 1.3 2.0 1.3 2.0 1.3 2.0 1.3 2.0 1.3 2.0 1.3 2.0 1.3 2.0 1.3 2.0 1.4 2.0 0.6 1.0 0.6 1.0 0.6 1.0 0.6 1.0 0.7 1.0
 | LE (H
29)
29
29
29
29
59
59
59
59
88
88
88
88
88
88
88
88
88
88
88
88
88
 | LC
2.9
2.9
2.9
5.9
5.9
5.9
5.9
5.9
5.9
5.9
5.9
8.8
1
8.8
1
8.8
1
8.8
1
8.8
1
8.8
1
8.8
1
8.8
1
8.8
1
8.8
1
8.8
1
8.8
1
8.8
1
8.8
1
8.8
1
8.8
1
8.8
1
8.8
1
8.8
1
8.8
1
8.8
1
8.8
1
8.8
1
8.8
1
8.8
1
8.8
1
8.8
1
8.8
1
8.8
1
8.8
1
8.8
1
8.8
1
8.8
1
8.8
1
8.8
1
8.8
1
8.8
1
8.8
1
8.8
1
8.8
1
8.8
1
8.8
1
8.8
1
8.8
1
8.8
1
8.8
1
8.8
1
8.8
1
8.8
1
8.8
1
8.8
1
8.8
1
8.8
1
8.8
1
8.8
1
8.8
1
8.8
1
8.8
1
8.8
1
8.8
1
8.8
1
8.8
1
8.8
1
8.8
1
8.8
1
8.8
1
8.8
1
8.8
1
8.8
1
8.8
1
8.8
1
8.8
1
8.8
1
8.8
1
8.8
1
8.8
1
8.8
1
8.8
1
8.8
1
8.8
1
8.8
1
8.8
1
8.8
1
8.8
1
8.8
1
8.8
1
8.8
1
8.8
1
8.8
1
8.8
1
8.8
1
8.8
1
8.8
1
8.8
1
8.8
1
8.8
1
8.8
1
8.8
1
8.8
1
8.8
1
8.8
1
8.8
1
8.8
1
8.8
1
8.8
1
8.8
1
8.8
1
8.8
1
8.8
1
8.8
1
8.9
5.9
5.9
5.9
5.9
5.9
5.9
5.9
5.9
5.9
5
 | H 1 36 0.0 36 0.0 36 0.0 36 0.0 36 0.0 36 0.0 37 0.0 7.2 0.0 7.2 0.0 0.8 0.0 0.8 0.0 0.8 0.0 0.8 0.0 0.8 0.0 0.8 0.0 0.8 0.0 0.8 0.0 36 0.0 36 0.0 36 0.0 36 0.0 36 0.0 36 0.0 36 0.0 36 0.0 36 0.0 36 0.0 36 0.0

 | C HC
0.4
0.4
0.4
0.7
0.7
0.7
0.7
0.7
1.1
1.1
1.1
1.1
1.1
1.1
1.1
1.1
0.7
0.7
0.7
0.7
0.7
0.7
0.7
0.7
0.7
0.7
 | WLE 0.3 3.6 0.3 3.6 0.3 3.6 0.3 3.6 0.3 3.6 0.3 3.6 0.3 3.6 0.3 3.6 0.3 3.6 0.3 3.6 0.7 7.2 0.7 7.2 0.7 7.2 0.7 7.2 1.0 10.7 1.0 10.7 1.0 10.7 1.0 10.7 1.0 10.7 1.0 10.7 1.0 10.7 1.0 10.7 1.0 10.7 1.0 10.7 0.7 7.2 0.7 7.2 0.7 7.2 0.3 3.6
 | NUH WUC
3.6 4
3.6 4
3.6 4
3.6 4
3.6 4
3.6 4
7.2 8
7.2 8
7.4 8
7.4 8
7.4 8
7.4 8
7.4 8
7.4 8
7.4 8
 | WEH 4.3 0.66 4.3 0.66 4.3 0.66 4.3 0.66 4.3 0.66 4.3 0.66 4.3 0.66 4.3 0.66 4.3 0.66 4.3 0.66 4.3 0.66 4.3 0.66 4.3 0.66 4.3 0.66 4.3 0.66 4.3 0.66 4.3 0.6 4.3 0.6 4.3 0.6 4.3 0.6 1.3 2.9 1.9 2.9 1.9 2.9 1.9 2.9 1.9 2.9 1.9 2.9 1.9 3.6 1.3 3.6 1.3 3.6 1.3 3.6 1.3 3.6 1.3 3.3 0.66 1.3 3.3 0.66 1.3 3.3 0.66 1.3 3.3 0.66 1.3 3.3 0.66 1.3 3.3 0.66 1.3 3.3 0.66 1.3 3.3 0.66 1.3 3.3 0.66 1.3 3.3 0.66 1.3 3.3 0.
 | VEC WHC
1.1 M
1.1 1
1.1 2
2.2 2
2.2 2
2.2 2
3.2 2
2.2 2
2.2 2
3.2 2
2.2 2
3.2 2
2.2 2
3.2 2
2.2 2
3.2 2
2.2 2
3.2 2
2.2 2
3.2 2
2.2 2 2
2.2 2
2.2 2
2.2 2 | EH I 0 2.9 0 2.9 0 2.9 0 2.9 0 0 2.9 0 0 2.9 0
 | EC L
3.8
3.8
3.8
3.8
3.8
3.8
7.5
7.5
7.5
7.5
11.3
11.3
11.3
11.3
11.3
11.3
11.3
11.3
11.3
11.3
11.3
11.3
11.3
11.3
11.3
11.3
11.3
11.3
11.3
11.3
11.3
11.3
11.3
11.3
11.3
11.3
11.3
11.3
11.3
11.3
11.3
11.3
11.3
11.3
11.3
11.3
11.3
11.3
11.3
11.3
11.3
11.3
11.3
11.3
11.3
11.3
11.3
11.3
11.3
11.3
11.3
11.3
11.3
11.3
11.3
11.3
11.3
11.3
11.3
11.3
11.3
11.3
11.3
11.3
11.3
11.3
11.3
11.3
11.3
11.3
11.3
11.3
11.3
11.3
11.3
11.3
11.3
11.3
13.3
13.5
7.5
7.5
7.5
7.5
7.5
7.5
7.5
7 | HC 3.6
3.6
3.6
3.6
3.6
7.2
7.2
7.2
7.2
10.8
10.8
10.8
10.8
10.8
10.8
10.8
10.8
 | EHC W 0.4 0.4 0.4 0.4 0.4 0.4 0.7 0.7 0.7 0.7 1.1 1.1 1.1 1.1 1.1 0.7 0.7 0.7 0.7 0.7 0.7 0.7 0.7 0.7 0.7 0.7 0.7 0.7 0.4 0.4 0.4 0.4 0.4 0.4 | LEH 4 4
3.6
3.6
3.6
3.6
7.2
7.2
7.2
10.7
10.7
10.7
10.7
10.7
10.7
10.7
10.7 | ALEC V 4.5 4.5 4.5 4.5 4.5 4.5 4.5 9.0 9.0 9.0 9.0 9.0 13.5 13.5 13.5 13.5 13.5 13.5 9.0 9.0 9.0 </th <th>NULLC V 4.3 4.3 4.3 4.3 4.3 3 4.3 3 4.3 3 4.3 3 4.3 3 4.3 3 4.3 3 4.3 3 4.3 3 12.9 12.9 12.9 12.9 12.9 12.9 12.9 12.9 12.9 12.9 12.9 12.9 12.9 12.9 12.9 12.9 12.9 3 4.3 4.3 4.3 4.3 4.3 4.3 4.3 4.3</th> <th>VEHC II
1.1
1.1
1.1
1.1
1.1
1.1
1.1
2.2
2.2</th> <th>HC W1
3.8
3.8
3.8
3.8
3.8
3.8
7.5
7.5
7.5
7.5
11.3
11.3
11.3
11.3
11.3
11.3
11.3
11</th> <th>EHC
4.5
4.5
4.5
4.5
4.5
4.5
9.0
9.0
9.0
9.0
9.0
9.0
9.0
9.0
9.0
9.0</th>
 | NULLC V 4.3 4.3 4.3 4.3 4.3 3 4.3 3 4.3 3 4.3 3 4.3 3 4.3 3 4.3 3 4.3 3 4.3 3 12.9 12.9 12.9 12.9 12.9 12.9 12.9 12.9 12.9 12.9 12.9 12.9 12.9 12.9 12.9 12.9 12.9 3 4.3 4.3 4.3 4.3 4.3 4.3 4.3 4.3 | VEHC II
1.1
1.1
1.1
1.1
1.1
1.1
1.1
2.2
2.2 | HC W1
3.8
3.8
3.8
3.8
3.8
3.8
7.5
7.5
7.5
7.5
11.3
11.3
11.3
11.3
11.3
11.3
11.3
11 | EHC
4.5
4.5
4.5
4.5
4.5
4.5
9.0
9.0
9.0
9.0
9.0
9.0
9.0
9.0
9.0
9.0 |
| i t
t | 6 394,600 1 22.52 1 22.52 2 22.52 3 22.52 4 22.55 5 22.52 5 22.52 6 45.03 9 45.03 0 6.67.67 6 6.67.67 6 6.67.67 7 6.76.63 9 45.03 0 4.50.02 2 2.52.53 4 2.52.52 4 2.52.52 4 2.52.52 5 2.73.52 4 2.75.52 5 2.75.52 4 2.75.52 5 2.75.52 5 2.75.52 6 2.75.52 7 1.256.773 1.256.773 1.256.773

 | perdays
10811
2
W
0.660
666
66
13
3
13
13
13
13
13
19
19
19
19
19
19
19
19
19
19
19
19
19 | 45.05 4 3 E 2.9 0 2.9 10 2.9 10 2.9 10 5.9 10 5.9 10 5.9 10 8.8 10 8.8 10 8.8 10 8.8 10 9.9 10 9.9 10 8.8 10 8.8 10 9.9 10 5.9 10 5.9 10 9.9 10 10.9 10 2.9 10 2.9 10 2.9 10 2.9 10 2.9 10 2.9 10 2.9 10 2.9 10 13.3 11 3 11

 | att bub equivel b 4 5 4 5 4 5 4 6 5 6 6 0 0

 | 6 7 WL 3 3 6 0.3 3.6 0.3 3 6 0.3 3.6 0.3 3 6 0.3 3.6 0.7 7.2 0.7 7.2 0.7 7.2 0.7 7.2 0.10.7 1.0 10.07 1.0 10.07 1.0 10.07 1.0 10.07 1.0 10.07 1.0 10.07 7.2 0.7 7.2 0.7 7.2 0.7 7.2 0.7 7.2 0.7 7.2 0.7 7.2 0.7 7.2 0.7 7.2 0.7 7.2 0.7 7.2 0.7 7.2 0.7 7.2 0.7 7.2 0.3 3.6 0.3 3.6 0.3 3.6 0.3 3.6 0.3 3.6 0.3 3.6 0.3 3.6 0.3 3.6 0.3 3.6 0.3 3.6 0.3 3.6 0.3 3.6 0.3 3.6 0.3 <t< th=""><th>0.66
0.60
0.60
1.31
1.31
1.31
1.31
1.31
1.31
1.31
1.91
1.9</th><th>WC 0.6 1.0 0.6 1.0 0.6 1.0 0.6 1.0 0.6 1.0 1.3 2.0 1.3 2.0 1.3 2.0 1.9 2.9 1.9 2.9 1.9 2.9 1.9 2.9 1.9 2.9 1.9 2.9 1.3 2.0 1.3 2.0 1.3 2.0 1.3 2.0 1.3 2.0 1.3 2.0 1.3 2.0 1.3 2.0 1.3 2.0 0.6 1.0 0.6 1.0 0.6 1.0 0.6 1.0 0.6 1.0 0.6 1.0 0.6 1.0 0.7 1.0 0.8 1.0 0.9 1.0</th><th>LE
UH
2.9
2.9
2.9
2.9
5.9
5.9
5.9
5.9
5.9
5.9
8.8
8.8
8.8
8.8
8.8
8.8
8.8
8.8
8.8
8</th><th>LC
2.9
2.9
2.9
5.9
5.9
5.9
5.9
5.9
5.9
8.8
1
8.8
1
8.8
1
8.8
1
8.8
1
8.8
1
8.8
1
8.8
1
8.8
1
8.8
1
8.8
1
8.8
1
8.8
1
8.8
1
8.8
1
8.8
1
8.8
1
8.8
1
8.8
1
8.8
1
8.8
1
8.8
1
8.8
1
8.8
1
8.8
1
8.8
1
8.8
1
8.8
1
8.8
1
8.8
1
8.8
1
8.8
1
8.8
1
8.8
1
8.8
1
8.8
1
8.8
1
8.8
1
8.8
1
8.8
1
8.8
1
8.8
1
8.8
1
8.8
1
8.8
1
8.8
1
8.8
1
8.8
1
8.8
1
8.8
1
8.8
1
8.8
1
8.8
1
8.8
1
8.8
1
8.8
1
8.8
1
8.8
1
8.8
1
8.8
1
8.8
1
8.8
1
8.8
1
8.8
1
8.8
1
8.8
1
8.8
1
8.8
1
8.8
1
8.8
1
8.8
1
8.8
1
8.8
1
8.8
1
8.8
1
8.8
1
8.8
1
8.8
1
8.8
1
8.8
1
8.8
1
8.8
1
8.8
1
8.8
1
8.8
1
8.8
1
8.8
1
8.8
1
8.8
1
8.8
1
8.8
1
8.8
1
8.8
1
8.8
1
8.8
1
8.8
1
8.8
1
8.8
1
8.8
1
8.8
1
8.8
1
8.8
1
8.8
1
8.8
1
8.8
1
8.8
1
8.8
1
8.8
1
8.8
1
8.8
1
8.9
1
8.9
1
8.9
1
8.9
1
8.9
1
8.9
1
8.9
1
8.9
1
8.9
1
8.9
1
8.9
1
8.9
1
8.9
1
8.9
1
8.9
1
8.9
1
8.9
1
8.9
1
8.9
1
8.9
1
8.9
1
8.9
1
8.9
1
8.9
1
8.9
1
8.9
1
8.9
1
8.9
1
8.9
1
8.9
1
8.9
1
8.9
1
8.9
1
8.9
1
8.9
1
8.9
1
8.9
1
8.9
1
8.9
1
8.9
1
8.9
1
8.9
1
8.9
1
8.9
1
8.9
1
8.9
1
8.9
1
8.9
1
8.9
1
8.9
1
8.9
1
8.9
1
8.9
1
8.9
1
8.9
1
8.9
1
8.8
1
8.8
1
8.8
1
8.8
1
8.8
1
8.8
1
8.8
1
8.9
1
8.9
1
8.8
1
8.8
1
8.9
1
8.9
1
8.9
1
8.9
1
8.9
1
8.9
1
8.9
1
8.9
1
8.9
1
8.9
1
8.9
1
8.9
1
8.9
1
8.9
1
8.9
1
8.9
1
8.9
1
8.9
1
8.9
1
8.9
1
8.9
1
8.9
1
8.9
1
8.9
1
8.9
1
8.9
1
8.9
1
8.9
1
8.9
1
8.9
1
8.9
1
8.9
1
8.9
1
8.9
1
8.9
1
8.9
1
8.9
1
8.9
1
8.9
1
8.9
1
8.9
1
8.9
1
8.9
1
8.9
1
8.9
1
8.9
1
8.9
1
8.9
1
8.9
1
8.9
1
8.9
1
8.9
1
8.9
1
8.9
1
8.9
1
8.9
1
8.9
1
8.9
1
8.9
1
8.9
1
8.9
1
8.9
1
8.9
1
8.9
1
8.9
1
8.9
1
8.9
1
8.9
1
8.9
1
8.9
1
8.9
1
8.9
1
8.9
1
8.9
1
8.9
1
8.9
1
8.9
1
8.9
1
8.9
1
8.9
1
8.9
1
8.9
1
8.9
1
8.9
1
8.9
1
8.9
1
8.9
1
8.9
1
8.9
1
8.9
1
8.9
1
8.9
1
8.9
1
8.9
1
8.9
1
8.9
1
8.9
1
8.9
1
8.9
1
8.9
1
8.9
1
8.9
1
8.9
1
8.9
1
8.9
1
8.9
1
8.9
1
8.9
1
8.9
1
8.9
1
8.9
1
8.9
1
8.9
1
8.9
1
8.9
1
8.9
1
8.9
1
8.9
1
8.9
1
8.9
1
8.9
1
8.9
1
8.9
1
8.9
1
8.9
1
8.9
1
8.9
1
8.9
18
1
8
1
8
1
8
1
8
1
8
1
8
1
8
1
8
1
8</th><th>H Id 3.6 0.0 3.6 0.0 3.6 0.0 3.6 0.0 3.6 0.0 3.6 0.0 3.6 0.0 7.2 0.0 7.2 0.0 7.2 0.0 0.8 0.0 0.0 0.0 0.8 0.0 0.0 0.0 0.8 0.0 0.0 0.0 0.8 0.0 0.0 0.0 0.8 0.0 0.0 0.0 0.8 0.0 0.0 0.0 0.8 0.0 0.0 0.0 0.8 0.0 0.0 0.0 0.8 0.0 0.0 0.0 3.6 0.0 3.6 0.0 3.6 0.0 0.0 0.0 13 H H 1.0</th><th>C 0.4
0.4
0.4
0.4
0.4
0.7
0.7
0.7
0.7
0.7
0.7
0.7
0.7
1.1
1.1
1.1
1.1
1.1
1.1
1.1
1.1
1.1
0.7
0.7
0.7
0.7
0.7
0.7
0.7
0.7
0.7
0.7</th><th>WEE 0.3 3.6 0.3 3.6 0.3 3.6 0.3 3.6 0.3 3.6 0.3 3.6 0.3 3.6 0.3 3.6 0.7 7.2 0.7 7.2 0.10 10.7 1.0 10.7 1.0 10.7 1.0 10.7 1.0 10.7 1.0 10.7 0.3 3.6 0.3 3.6 0.3 3.6 0.3 3.6 0.3 3.6 0.3 3.6 0.3 3.6 0.3 3.6 0.3 3.6 0.3 3.6 0.3 3.6 0.3 3.6 0.3 3.6 0.3 3.6 0.3 3.6 0.3 3.6 0.3 3.6</th><th>WLH WLC 3.6 4 3.6 4 3.6 4 3.6 4 3.6 4 3.6 4 3.6 4 3.6 4 7.2 8 7.2 8 7.2 8 10.7 12 10.7 12 10.7 12 10.7 12 10.7 12 10.7 12 10.7 12 10.7 12 10.7 12 10.7 12 10.7 12 10.7 12 10.7 12 10.7 12 10.7 12 10.7 12 10.7 12 10.6 4 3.6 4 3.6 4 3.6 4 18 WLH</th><th>WE 0 4.3 0.6 4.3 0.6 4.3 0.6 4.3 0.6 4.3 0.6 4.3 0.6 4.3 0.6 3.3 0.6 3.4 0.6 3.5 1.3 3.6 1.3 3.6 1.9 2.9 1.9 2.9 1.9 2.9 1.9 2.9 1.9 3.6 1.3 3.6 1.3 3.6 1.3 3.6 1.3 3.6 1.3 3.6 1.3 3.0 0.6 1.3 0.6 1.3 0.6 1.3 0.6 1.3 0.6 1.3 0.6 1.3 0.6 1.3 0.6 1.3 0.6</th><th>WEC WHC 1.1 1.1 1.1 1.1 1.1 1.1 1.1 1.1 1.1 1.1 1.1 1.1 1.1 1.1 1.1 1.1 1.1 1.1 1.1 1.1 1.1 1.1 1.1 1.1 1.1 1.1 1.2 2.2 2.2 2.2 2.2 2.2 2.2 2.2 2.2 2.2 2.2 2.2 2.2 2.2 2.2 2.2 2.2 2.2 2.2 2.2 2.2 2.2 2.2 2.2 2.2 2.2 2.2 2.2 2.2 2.2 2.2 2.2 2.2 2.2 2.2 2.2 2.2 2.2 2.3</th><th>LEH I 0 2.9 0 2.9 0 2.9 0 5.9 0 5.9 0 8.8 9 8.8 9 8.8 9 8.8 9 8.8 9 8.8 9 8.8 9 8.8 9 8.8 0 5.9 0 5.9 0 5.9 0 5.9 0 5.9 0 5.9 0 5.9 0 2.9 0 2.9 0 2.9 0 2.9 0 2.9 0 2.9 0 2.9 0 2.9 0 2.9 0 2.9 0 2.9</th><th>EC L
3.8 3.8 3.8 3.8 3.8 3.8 3.8 3.8 3.8 3.8 7.5 7.5 7.5 7.5 7.5 11.3 11.3 11.3 11.3 11.3 7.5 7.5 7.5 8.8 3.8 3.8 3.8 3.8 3.8 3.8 2.4 EC L</th><th>HC 6
3.6 6
3.6 6
3.6 6
3.6 6
3.6 6
7.2 7.2
7.2 7.2
7.2 7.2
7.2 7.2
7.2 7.2
10.8
10.8
10.8
10.8
10.8
10.8
10.8
10.8</th><th>HHC 04
0.4
0.4
0.4
0.4
0.7
0.7
0.7
0.7
0.7
0.7
0.7
0.7
0.7
0.7</th><th>LEH W
3.6
3.6
3.6
3.6
3.6
3.6
7.2
7.2
7.2
7.2
7.2
7.2
7.2
7.2</th><th>ALEC V 4.5 4.5 4.5 4.5 4.5 4.5 4.5 9.0 9.0 9.0 9.0 9.0 13.5 13.5 13.5 13.5 13.5 13.5 13.5 4.5 4.5 4.5 4.5 4.5 4.5 4.5 4.5 4.5 4.5 4.5 4.5 4.5 2.8 VLEC</th><th>4.3
4.3
4.3
4.3
4.3
4.3
4.3
4.3
4.3
4.3</th><th>VEHC U
1.1
1.1
1.1
1.1
1.1
1.1
1.1
2.2
2.2</th><th>HHC WI
3.8
3.8
3.8
3.8
3.8
3.8
3.8
3.8</th><th>LEHC
4.5
4.5
4.5
4.5
9.0
9.0
9.0
9.0
9.0
9.0
9.0
9.0
9.0
9.0</th></t<> | 0.66
0.60
0.60
1.31
1.31
1.31
1.31
1.31
1.31
1.31
1.91
1.9 | WC 0.6 1.0 0.6 1.0 0.6 1.0 0.6 1.0 0.6 1.0 1.3 2.0 1.3 2.0 1.3 2.0 1.9 2.9 1.9 2.9 1.9 2.9 1.9 2.9 1.9 2.9 1.9 2.9 1.3 2.0 1.3 2.0 1.3 2.0 1.3 2.0 1.3 2.0 1.3 2.0 1.3 2.0 1.3 2.0 1.3 2.0 0.6 1.0 0.6 1.0 0.6 1.0 0.6 1.0 0.6 1.0 0.6 1.0 0.6 1.0 0.7 1.0 0.8 1.0 0.9 1.0

 | LE UH
2.9
2.9
2.9
2.9
5.9
5.9
5.9
5.9
5.9
5.9
8.8
8.8
8.8
8.8
8.8
8.8
8.8
8.8
8.8
8 | LC
2.9
2.9
2.9
5.9
5.9
5.9
5.9
5.9
5.9
8.8
1
8.8
1
8.8
1
8.8
1
8.8
1
8.8
1
8.8
1
8.8
1
8.8
1
8.8
1
8.8
1
8.8
1
8.8
1
8.8
1
8.8
1
8.8
1
8.8
1
8.8
1
8.8
1
8.8
1
8.8
1
8.8
1
8.8
1
8.8
1
8.8
1
8.8
1
8.8
1
8.8
1
8.8
1
8.8
1
8.8
1
8.8
1
8.8
1
8.8
1
8.8
1
8.8
1
8.8
1
8.8
1
8.8
1
8.8
1
8.8
1
8.8
1
8.8
1
8.8
1
8.8
1
8.8
1
8.8
1
8.8
1
8.8
1
8.8
1
8.8
1
8.8
1
8.8
1
8.8
1
8.8
1
8.8
1
8.8
1
8.8
1
8.8
1
8.8
1
8.8
1
8.8
1
8.8
1
8.8
1
8.8
1
8.8
1
8.8
1
8.8
1
8.8
1
8.8
1
8.8
1
8.8
1
8.8
1
8.8
1
8.8
1
8.8
1
8.8
1
8.8
1
8.8
1
8.8
1
8.8
1
8.8
1
8.8
1
8.8
1
8.8
1
8.8
1
8.8
1
8.8
1
8.8
1
8.8
1
8.8
1
8.8
1
8.8
1
8.8
1
8.8
1
8.8
1
8.8
1
8.8
1
8.8
1
8.8
1
8.8
1
8.8
1
8.8
1
8.8
1
8.8
1
8.8
1
8.8
1
8.8
1
8.8
1
8.8
1
8.9
1
8.9
1
8.9
1
8.9
1
8.9
1
8.9
1
8.9
1
8.9
1
8.9
1
8.9
1
8.9
1
8.9
1
8.9
1
8.9
1
8.9
1
8.9
1
8.9
1
8.9
1
8.9
1
8.9
1
8.9
1
8.9
1
8.9
1
8.9
1
8.9
1
8.9
1
8.9
1
8.9
1
8.9
1
8.9
1
8.9
1
8.9
1
8.9
1
8.9
1
8.9
1
8.9
1
8.9
1
8.9
1
8.9
1
8.9
1
8.9
1
8.9
1
8.9
1
8.9
1
8.9
1
8.9
1
8.9
1
8.9
1
8.9
1
8.9
1
8.9
1
8.9
1
8.9
1
8.9
1
8.9
1
8.9
1
8.8
1
8.8
1
8.8
1
8.8
1
8.8
1
8.8
1
8.8
1
8.9
1
8.9
1
8.8
1
8.8
1
8.9
1
8.9
1
8.9
1
8.9
1
8.9
1
8.9
1
8.9
1
8.9
1
8.9
1
8.9
1
8.9
1
8.9
1
8.9
1
8.9
1
8.9
1
8.9
1
8.9
1
8.9
1
8.9
1
8.9
1
8.9
1
8.9
1
8.9
1
8.9
1
8.9
1
8.9
1
8.9
1
8.9
1
8.9
1
8.9
1
8.9
1
8.9
1
8.9
1
8.9
1
8.9
1
8.9
1
8.9
1
8.9
1
8.9
1
8.9
1
8.9
1
8.9
1
8.9
1
8.9
1
8.9
1
8.9
1
8.9
1
8.9
1
8.9
1
8.9
1
8.9
1
8.9
1
8.9
1
8.9
1
8.9
1
8.9
1
8.9
1
8.9
1
8.9
1
8.9
1
8.9
1
8.9
1
8.9
1
8.9
1
8.9
1
8.9
1
8.9
1
8.9
1
8.9
1
8.9
1
8.9
1
8.9
1
8.9
1
8.9
1
8.9
1
8.9
1
8.9
1
8.9
1
8.9
1
8.9
1
8.9
1
8.9
1
8.9
1
8.9
1
8.9
1
8.9
1
8.9
1
8.9
1
8.9
1
8.9
1
8.9
1
8.9
1
8.9
1
8.9
1
8.9
1
8.9
1
8.9
1
8.9
1
8.9
1
8.9
1
8.9
1
8.9
1
8.9
1
8.9
1
8.9
1
8.9
1
8.9
1
8.9
1
8.9
1
8.9
1
8.9
1
8.9
1
8.9
1
8.9
1
8.9
1
8.9
1
8.9
1
8.9
1
8.9
1
8.9
1
8.9
1
8.9
1
8.9
1
8.9
1
8.9
1
8.9
1
8.9
1
8.9
18
1
8
1
8
1
8
1
8
1
8
1
8
1
8
1
8
1
8

 | H Id 3.6 0.0 3.6 0.0 3.6 0.0 3.6 0.0 3.6 0.0 3.6 0.0 3.6 0.0 7.2 0.0 7.2 0.0 7.2 0.0 0.8 0.0 0.0 0.0 0.8 0.0 0.0 0.0 0.8 0.0 0.0 0.0 0.8 0.0 0.0 0.0 0.8 0.0 0.0 0.0 0.8 0.0 0.0 0.0 0.8 0.0 0.0 0.0 0.8 0.0 0.0 0.0 0.8 0.0 0.0 0.0 3.6 0.0 3.6 0.0 3.6 0.0 0.0 0.0 13 H H 1.0
 | C 0.4
0.4
0.4
0.4
0.4
0.7
0.7
0.7
0.7
0.7
0.7
0.7
0.7
1.1
1.1
1.1
1.1
1.1
1.1
1.1
1.1
1.1
0.7
0.7
0.7
0.7
0.7
0.7
0.7
0.7
0.7
0.7
 | WEE 0.3 3.6 0.3 3.6 0.3 3.6 0.3 3.6 0.3 3.6 0.3 3.6 0.3 3.6 0.3 3.6 0.7 7.2 0.7 7.2 0.10 10.7 1.0 10.7 1.0 10.7 1.0 10.7 1.0 10.7 1.0 10.7 0.3 3.6 0.3 3.6 0.3 3.6 0.3 3.6 0.3 3.6 0.3 3.6 0.3 3.6 0.3 3.6 0.3 3.6 0.3 3.6 0.3 3.6 0.3 3.6 0.3 3.6 0.3 3.6 0.3 3.6 0.3 3.6 0.3 3.6

 | WLH WLC 3.6 4 3.6 4 3.6 4 3.6 4 3.6 4 3.6 4 3.6 4 3.6 4 7.2 8 7.2 8 7.2 8 10.7 12 10.7 12 10.7 12 10.7 12 10.7 12 10.7 12 10.7 12 10.7 12 10.7 12 10.7 12 10.7 12 10.7 12 10.7 12 10.7 12 10.7 12 10.7 12 10.7 12 10.6 4 3.6 4 3.6 4 3.6 4 18 WLH
 | WE 0 4.3 0.6 4.3 0.6 4.3 0.6 4.3 0.6 4.3 0.6 4.3 0.6 4.3 0.6 3.3 0.6 3.4 0.6 3.5 1.3 3.6 1.3 3.6 1.9 2.9 1.9 2.9 1.9 2.9 1.9 2.9 1.9 3.6 1.3 3.6 1.3 3.6 1.3 3.6 1.3 3.6 1.3 3.6 1.3 3.0 0.6 1.3 0.6 1.3 0.6 1.3 0.6 1.3 0.6 1.3 0.6 1.3 0.6 1.3 0.6 1.3 0.6
 | WEC WHC 1.1 1.1 1.1 1.1 1.1 1.1 1.1 1.1 1.1 1.1 1.1 1.1 1.1 1.1 1.1 1.1 1.1 1.1 1.1 1.1 1.1 1.1 1.1 1.1 1.1 1.1 1.2 2.2 2.2 2.2 2.2 2.2 2.2 2.2 2.2 2.2 2.2 2.2 2.2 2.2 2.2 2.2 2.2 2.2 2.2 2.2 2.2 2.2 2.2 2.2 2.2 2.2 2.2 2.2 2.2 2.2 2.2 2.2 2.2 2.2 2.2 2.2 2.2 2.2 2.3 | LEH I 0 2.9 0 2.9 0 2.9 0 5.9 0 5.9 0 8.8 9 8.8 9 8.8 9 8.8 9 8.8 9 8.8 9 8.8 9 8.8 9 8.8 0 5.9 0 5.9 0 5.9 0 5.9 0 5.9 0 5.9 0 5.9 0 2.9 0 2.9 0 2.9 0 2.9 0 2.9 0 2.9 0 2.9 0 2.9 0 2.9 0 2.9 0 2.9 | EC L 3.8 3.8 3.8 3.8 3.8 3.8 3.8 3.8 3.8 3.8 7.5 7.5 7.5 7.5 7.5 11.3 11.3 11.3 11.3 11.3 7.5 7.5 7.5 8.8 3.8 3.8 3.8 3.8 3.8 3.8 2.4 EC L
 | HC 6
3.6 6
3.6 6
3.6 6
3.6 6
3.6 6
7.2 7.2
7.2 7.2
7.2 7.2
7.2 7.2
7.2 7.2
10.8
10.8
10.8
10.8
10.8
10.8
10.8
10.8 | HHC 04
0.4
0.4
0.4
0.4
0.7
0.7
0.7
0.7
0.7
0.7
0.7
0.7
0.7
0.7
 | LEH W
3.6
3.6
3.6
3.6
3.6
3.6
7.2
7.2
7.2
7.2
7.2
7.2
7.2
7.2 | ALEC V 4.5 4.5 4.5 4.5 4.5 4.5 4.5 9.0 9.0 9.0 9.0 9.0 13.5 13.5 13.5 13.5 13.5 13.5 13.5 4.5 4.5 4.5 4.5 4.5 4.5 4.5 4.5 4.5 4.5 4.5 4.5 4.5 2.8 VLEC
 | 4.3
4.3
4.3
4.3
4.3
4.3
4.3
4.3
4.3
4.3 | VEHC U
1.1
1.1
1.1
1.1
1.1
1.1
1.1
2.2
2.2 | HHC WI
3.8
3.8
3.8
3.8
3.8
3.8
3.8
3.8 | LEHC
4.5
4.5
4.5
4.5
9.0
9.0
9.0
9.0
9.0
9.0
9.0
9.0
9.0
9.0 |
| i
t
1
1
1
1
1
1
1
1
1
1
1
1
1
1
1
1
1
1 | 9 94,600 1 22.52,92 2 22.52,92 3 22.52,92 4 32.52,92 5 22.52,92 6 45,05,02 7 45,05,02 6 45,05,02 6 67,65 7 67,66 6 67,66 6 67,66 9 45,00 0 45,00 0 45,00 1 67,66 4 67,66 4 50,02 1 45,02 2 22,55 2 22,55 2 21,256,773 2 12,256,773

 | perdays
10811
2
W
0.66
0.66
0.66
0.66
0.66
0.66
0.66
0. | 45.05 4 1 E 2.9 0. 2.9 0. 2.9 0. 2.9 0. 2.9 0. 2.9 0. 3.9 0. 5.9 0. 5.9 0. 8.8 0. 8.8 0. 8.8 0. 8.8 0. 9.9 0. 9.9 0. 9.9 0. 9.9 0. 9.9 0. 9.9 0. 9.9 0. 9.9 0. 9.9 0. 2.9 0. 2.9 0. 2.9 0. 2.9 0. 2.9 0. 2.9 0. 2.9 0. 4.4dmin plus fc 9.8 0. 3.8 0.

 | the bub equively the bub equively 4 4 5 4 6 5 4 0 0 0 0 <t< th=""><th>6 7 WL 3 0.3 3.6 0.3 3.6 0.3 3.6 0.3 3.6 0.3 3.6 0.7 7.2 0.7 7.2 10 10.7 10.3 3.6 0.3 3.6 10.7 10.2 10.8</th><th>0.6
0.6
0.6
1.3
1.3
1.3
1.3
1.3
1.3
1.3
1.9
1.9
1.9
1.9
1.9
1.9
1.9
1.9
1.9
1.9</th><th>WC 0.6 1.0 0.6 1.0 0.6 1.0 0.6 1.0 1.3 2.0 1.3 2.0 1.3 2.0 1.3 2.0 1.9 2.9 1.9 2.9 1.9 2.9 1.9 2.9 1.3 2.0 1.3 2.0 1.3 2.0 1.3 2.0 1.3 2.0 1.3 2.0 1.3 2.0 1.3 2.0 1.3 2.0 1.3 2.0 1.3 2.0 1.3 2.0 1.3 2.0 1.3 2.0 1.3 2.0 1.4 2.0 0.6 1.0 0.6 1.0 0.6 1.0 0.6 1.0 0.7 1.0</th><th>LE UH
2.9
2.9
2.9
2.9
5.9
5.9
5.9
5.9
5.9
8.8
8.8
8.8
8.8
8.8
8.8
8.8
8</th><th>IC 2.9 2.9 2.9
 2.9 5.9 5.9 8.8 1 8.8 1 8.8 1 8.8 1 8.8 1 8.8 1 8.8 1 9.9 2.9 2.9 12 12 12 </th><th>H 1 36 0.0 36 0.0 36 0.0 36 0.0 36 0.0 36 0.0 37 0.0 7.2 0.0 7.2 0.0 0.8 0.0 0.8 0.0 0.8 0.0 0.8 0.0 0.8 0.0 0.8 0.0 0.8 0.0 0.8 0.0 36 0.0 36 0.0 36 0.0 36 0.0 36 0.0 36 0.0 36 0.0 36 0.0 36 0.0 36 0.0 36 0.0</th><th>C 0.4
0.4
0.4
0.4
0.7
0.7
0.7
0.7
0.7
0.7
1.1
1.1
1.1
1.1
1.1
1.1
1.1
1.1
0.7
0.7
0.7
0.7
0.7
0.7
0.7
0.7
0.7
0.7</th><th>WE 0.3 3.6 0.3 3.6 0.3 3.6 0.3 3.6 0.3 3.6 0.7 7.2 0.7 7.2 0.7 7.2 0.7 7.2 0.7 7.2 0.7 7.2 0.0 10.7 1.0 10.7 1.0 10.7 1.0 10.7 0.7 7.2 0.7 7.2 0.7 7.2 0.7 7.2 0.7 7.2 0.7 7.2 0.7 7.2 0.7 7.2 0.7 7.2 0.3 3.6 0.3 3.6 0.3 3.6 0.3 3.6 0.3 3.6 0.3 3.6 0.3 3.6 0.3 3.6 0.3 3.6<th>WLH WLC 3.6 4 3.6 4 3.6 4 3.6 4 3.6 4 3.6 4 3.6 4 3.6 4 3.6 4 3.6 4 7.2 8 7.2 8 10.7 12 10.7 12 10.7 12 10.7 12 7.2 8 3.6 4 3.6 4 3.6 4 3.6 4 3.6 4 3.6 4 3.6 4 3.6 4 3.6 4 3.6 4 3.6 4 3.6 4 3.6 4 3.6 4 3.6 4</th><th>WEH 4.3 0.66 4.3 0.66 4.3 0.66 4.3 0.66 4.3 0.66 4.3 0.66 4.3 0.66 4.3 0.66 4.3 0.66 4.3 0.66 4.3 0.66 4.3 0.66 4.3 0.66 4.3 0.66 4.3 0.66 4.3 0.66 4.3 0.6 4.3 0.6 4.3 0.6 4.3 0.6 1.3 2.9 1.9 2.9 1.9 2.9 1.9 2.9 1.9 2.9 1.9 2.9 1.9 3.6 1.3 3.6 1.3 3.6 1.3 3.6 1.3 3.6 1.3 3.3 0.66 1.3 3.3 0.66 1.3 3.3 0.66 1.3 3.3 0.66 1.3 3.3 0.66 1.3 3.3 0.66 1.3 3.3 0.66 1.3 3.3 0.66 1.3 3.3 0.66 1.3 3.3 0.66 1.3 3.3 0.</th><th>VEC WHC
1.1 1
1.1 1
1.1 1
1.1 1
1.1 1
1.1 1
1.1 1
1.1 1
1.2 2
2.2 2
2.2 2
2.2 2
2.2 2
3.2 2
2.2 2
2.2 2
2.2 2
2.2 2
3.2 3
3.2 3</th><th>LEH L 0 2.9 0 2.9 0 2.9 0 5.9 0 5.9 0 5.9 0 8.8 9 8.8 9 8.8 9 8.8 9 8.8 9 8.8 9 8.8 9 8.8 9 8.8 0 5.9 0 5.9 0 5.9 0 5.9 0 5.9 0 2.9 0 2.9 0 2.9 0 2.9 0 2.9 0 2.9 0 2.9 0 2.9 0 2.9 0 2.9 1 8.5</th><th>EC L 3.8 3.8 3.8 3.8 3.8 3.8 3.8 3.8 3.8 3.8 3.8 3.8 3.8 3.8 3.8 3.8 3.8 3.8 3.8 3.8 11.3 11.3 11.3 11.3 11.3 11.3 11.3 11.3 11.3 11.3 11.3 3.8 3.8 3.8 3.8 3.8 3.8 3.8 3.8 3.8 3.8 3.8</th><th>HC 6 4 5 5 5 5 5 5 5 5 5 5 5 5 5 5 5 5 5 5</th><th>EHC W 0.4 0.4 0.4 0.4 0.4 0.4 0.7 0.7 0.7 0.7 1.1 1.1 1.1 1.1 1.1 0.7 0.7 0.7 0.7 0.7 0.7 0.7 0.7 0.7 0.7 0.7 0.7 0.7 0.4 0.4 0.4 0.4 0.4 0.4</th><th>LEH 4 4
3.6
3.6
3.6
3.6
7.2
7.2
7.2
10.7
10.7
10.7
10.7
10.7
10.7
10.7
10.7</th><th>ALEC V 4.5 4.5 4.5 4.5 4.5 4.5 4.5 9.0 9.0 9.0 9.0 9.0 13.5 13.5 13.5 13.5 13.5 13.5 9.0 9.0 9.0<!--</th--><th>NULLC V 4.3 4.3 4.3 4.3 4.3 3 4.3 3 4.3 3 4.3 3 4.3 3 4.3 3 4.3 3 4.3 3 4.3 3 12.9 12.9 12.9 12.9 12.9 12.9 12.9 12.9 12.9 12.9 12.9 12.9 12.9 12.9 12.9 12.9 12.9 3 4.3 4.3 4.3 4.3 4.3 4.3 4.3 4.3</th><th>VEHC II
1.1
1.1
1.1
1.1
1.1
1.1
1.1
2.2
2.2</th><th>HC W1
3.8
3.8
3.8
3.8
3.8
3.8
7.5
7.5
7.5
7.5
11.3
11.3
11.3
11.3
11.3
11.3
11.3
11</th><th>EHC
4.5
4.5
4.5
4.5
4.5
4.5
9.0
9.0
9.0
9.0
9.0
9.0
9.0
9.0
9.0
9.0</th></th></th></t<>
 | 6 7 WL 3 0.3 3.6 0.3 3.6 0.3 3.6 0.3 3.6 0.3 3.6 0.7 7.2 0.7 7.2 10 10.7 10.3 3.6 0.3 3.6 10.7 10.2 10.8

 | 0.6
0.6
0.6
1.3
1.3
1.3
1.3
1.3
1.3
1.3
1.9
1.9
1.9
1.9
1.9
1.9
1.9
1.9
1.9
1.9 | WC 0.6 1.0 0.6 1.0 0.6 1.0 0.6 1.0 1.3 2.0 1.3 2.0 1.3 2.0 1.3 2.0 1.9 2.9 1.9 2.9 1.9 2.9 1.9 2.9 1.3 2.0 1.3 2.0 1.3 2.0 1.3 2.0 1.3 2.0 1.3 2.0 1.3 2.0 1.3 2.0 1.3 2.0 1.3 2.0 1.3 2.0 1.3 2.0 1.3 2.0 1.3 2.0 1.3 2.0 1.4 2.0 0.6 1.0 0.6 1.0 0.6 1.0 0.6 1.0 0.7 1.0
 | LE UH
2.9
2.9
2.9
2.9
5.9
5.9
5.9
5.9
5.9
8.8
8.8
8.8
8.8
8.8
8.8
8.8
8 | IC 2.9 2.9 2.9 2.9 5.9 5.9 8.8 1 8.8 1 8.8 1 8.8 1 8.8 1 8.8 1 8.8 1 9.9 2.9 2.9 12 12 12

 | H 1 36 0.0 36 0.0 36 0.0 36 0.0 36 0.0 36 0.0 37 0.0 7.2 0.0 7.2 0.0 0.8 0.0 0.8 0.0 0.8 0.0 0.8 0.0 0.8 0.0 0.8 0.0 0.8 0.0 0.8 0.0 36 0.0 36 0.0 36 0.0 36 0.0 36 0.0 36 0.0 36 0.0 36 0.0 36 0.0 36 0.0 36 0.0
 | C 0.4
0.4
0.4
0.4
0.7
0.7
0.7
0.7
0.7
0.7
1.1
1.1
1.1
1.1
1.1
1.1
1.1
1.1
0.7
0.7
0.7
0.7
0.7
0.7
0.7
0.7
0.7
0.7

 | WE 0.3 3.6 0.3 3.6 0.3 3.6 0.3 3.6 0.3 3.6 0.7 7.2 0.7 7.2 0.7 7.2 0.7 7.2 0.7 7.2 0.7 7.2 0.0 10.7 1.0 10.7 1.0 10.7 1.0 10.7 0.7 7.2 0.7 7.2 0.7 7.2 0.7 7.2 0.7 7.2 0.7 7.2 0.7 7.2 0.7 7.2 0.7 7.2 0.3 3.6 0.3 3.6 0.3 3.6 0.3 3.6 0.3 3.6 0.3 3.6 0.3 3.6 0.3 3.6 0.3 3.6 <th>WLH WLC 3.6 4 3.6 4 3.6 4 3.6 4 3.6 4 3.6 4 3.6 4 3.6 4 3.6 4 3.6 4 7.2 8 7.2 8 10.7 12 10.7 12 10.7 12 10.7 12 7.2 8 3.6 4 3.6 4 3.6 4 3.6 4 3.6 4 3.6 4 3.6 4 3.6 4 3.6 4 3.6 4 3.6 4 3.6 4 3.6 4 3.6 4 3.6 4</th> <th>WEH 4.3 0.66 4.3 0.66 4.3 0.66 4.3 0.66 4.3 0.66 4.3 0.66 4.3 0.66 4.3 0.66 4.3 0.66 4.3 0.66 4.3 0.66 4.3 0.66 4.3 0.66 4.3 0.66 4.3 0.66 4.3 0.66 4.3 0.6 4.3 0.6 4.3 0.6 4.3 0.6 1.3 2.9 1.9 2.9 1.9 2.9 1.9 2.9 1.9 2.9 1.9 2.9 1.9 3.6 1.3 3.6 1.3 3.6 1.3 3.6 1.3 3.6 1.3 3.3 0.66 1.3 3.3 0.66 1.3 3.3 0.66 1.3 3.3 0.66 1.3 3.3 0.66 1.3 3.3 0.66 1.3 3.3 0.66 1.3 3.3 0.66 1.3 3.3 0.66 1.3 3.3 0.66 1.3 3.3 0.</th> <th>VEC WHC
1.1 1
1.1 1
1.1 1
1.1 1
1.1 1
1.1 1
1.1 1
1.1 1
1.2 2
2.2 2
2.2 2
2.2 2
2.2 2
3.2 2
2.2 2
2.2 2
2.2 2
2.2 2
3.2 3
3.2 3</th> <th>LEH L 0 2.9 0 2.9 0 2.9 0 5.9 0 5.9 0 5.9 0 8.8 9 8.8 9 8.8 9 8.8 9 8.8 9 8.8 9 8.8 9 8.8 9 8.8 0 5.9 0 5.9 0 5.9 0 5.9 0 5.9 0 2.9 0 2.9 0 2.9 0 2.9 0 2.9 0 2.9 0 2.9 0 2.9 0 2.9 0 2.9 1 8.5</th> <th>EC L 3.8 3.8 3.8 3.8 3.8 3.8 3.8 3.8 3.8 3.8 3.8 3.8 3.8 3.8 3.8 3.8 3.8 3.8 3.8 3.8 11.3 11.3 11.3 11.3 11.3 11.3 11.3 11.3 11.3 11.3 11.3 3.8 3.8 3.8 3.8 3.8 3.8 3.8 3.8 3.8 3.8 3.8</th> <th>HC 6 4 5 5 5 5 5 5 5 5 5 5 5 5 5 5 5 5 5 5</th> <th>EHC W 0.4 0.4 0.4 0.4 0.4 0.4 0.7 0.7 0.7 0.7 1.1 1.1 1.1 1.1 1.1 0.7 0.7 0.7 0.7 0.7 0.7 0.7 0.7 0.7 0.7 0.7 0.7 0.7 0.4 0.4 0.4 0.4 0.4 0.4</th> <th>LEH 4 4
3.6
3.6
3.6
3.6
7.2
7.2
7.2
10.7
10.7
10.7
10.7
10.7
10.7
10.7
10.7</th> <th>ALEC V 4.5 4.5 4.5 4.5 4.5 4.5 4.5 9.0 9.0 9.0 9.0 9.0 13.5 13.5 13.5 13.5 13.5 13.5 9.0 9.0 9.0<!--</th--><th>NULLC V 4.3 4.3 4.3 4.3 4.3 3 4.3 3 4.3 3 4.3 3 4.3 3 4.3 3 4.3 3 4.3 3 4.3 3 12.9 12.9 12.9 12.9 12.9 12.9 12.9 12.9 12.9 12.9 12.9 12.9 12.9 12.9 12.9 12.9 12.9 3 4.3 4.3 4.3 4.3 4.3 4.3 4.3 4.3</th><th>VEHC II
1.1
1.1
1.1
1.1
1.1
1.1
1.1
2.2
2.2</th><th>HC W1
3.8
3.8
3.8
3.8
3.8
3.8
7.5
7.5
7.5
7.5
11.3
11.3
11.3
11.3
11.3
11.3
11.3
11</th><th>EHC
4.5
4.5
4.5
4.5
4.5
4.5
9.0
9.0
9.0
9.0
9.0
9.0
9.0
9.0
9.0
9.0</th></th>
 | WLH WLC 3.6 4 3.6 4 3.6 4 3.6 4 3.6 4 3.6 4 3.6 4 3.6 4 3.6 4 3.6 4 7.2 8 7.2 8 10.7 12 10.7 12 10.7 12 10.7 12 7.2 8 3.6 4 3.6 4 3.6 4 3.6 4 3.6 4 3.6 4 3.6 4 3.6 4 3.6 4 3.6 4 3.6 4 3.6 4 3.6 4 3.6 4 3.6 4
 | WEH 4.3 0.66 4.3 0.66 4.3 0.66 4.3 0.66 4.3 0.66 4.3 0.66 4.3 0.66 4.3 0.66 4.3 0.66 4.3 0.66 4.3 0.66 4.3 0.66 4.3 0.66 4.3 0.66 4.3 0.66 4.3 0.66 4.3 0.6 4.3 0.6 4.3 0.6 4.3 0.6 1.3 2.9 1.9 2.9 1.9 2.9 1.9 2.9 1.9 2.9 1.9 2.9 1.9 3.6 1.3 3.6 1.3 3.6 1.3 3.6 1.3 3.6 1.3 3.3 0.66 1.3 3.3 0.66 1.3 3.3 0.66 1.3 3.3 0.66 1.3 3.3 0.66 1.3 3.3 0.66 1.3 3.3 0.66 1.3 3.3 0.66 1.3 3.3 0.66 1.3 3.3 0.66 1.3 3.3 0.
 | VEC WHC
1.1 1
1.1 1
1.1 1
1.1 1
1.1 1
1.1 1
1.1 1
1.1 1
1.2 2
2.2 2
2.2 2
2.2 2
2.2 2
3.2 2
2.2 2
2.2 2
2.2 2
2.2 2
3.2 3
3.2 3 | LEH L 0 2.9 0 2.9 0 2.9 0 5.9 0 5.9 0 5.9 0 8.8 9 8.8 9 8.8 9 8.8 9 8.8 9 8.8 9 8.8 9 8.8 9 8.8 0 5.9 0 5.9 0 5.9 0 5.9 0 5.9 0 2.9 0 2.9 0 2.9 0 2.9 0 2.9 0 2.9 0 2.9 0 2.9 0 2.9 0 2.9 1 8.5 | EC L 3.8 3.8 3.8 3.8 3.8 3.8 3.8 3.8 3.8 3.8 3.8 3.8 3.8 3.8 3.8 3.8 3.8 3.8 3.8 3.8 11.3 11.3 11.3 11.3 11.3 11.3 11.3 11.3 11.3 11.3 11.3 3.8 3.8 3.8 3.8 3.8 3.8 3.8 3.8 3.8 3.8 3.8
 | HC 6 4 5 5 5 5 5 5 5 5 5 5 5 5 5 5 5 5 5 5 | EHC W 0.4 0.4 0.4 0.4 0.4 0.4 0.7 0.7 0.7 0.7 1.1 1.1 1.1 1.1 1.1 0.7 0.7 0.7 0.7 0.7 0.7 0.7 0.7 0.7 0.7 0.7 0.7 0.7 0.4 0.4 0.4 0.4 0.4 0.4
 | LEH 4 4
3.6
3.6
3.6
3.6
7.2
7.2
7.2
10.7
10.7
10.7
10.7
10.7
10.7
10.7
10.7 | ALEC V 4.5 4.5 4.5 4.5 4.5 4.5 4.5 9.0 9.0 9.0 9.0 9.0 13.5 13.5 13.5 13.5 13.5 13.5 9.0 9.0 9.0 </th <th>NULLC V 4.3 4.3 4.3 4.3 4.3 3 4.3 3 4.3 3 4.3 3 4.3 3 4.3 3 4.3 3 4.3 3 4.3 3 12.9 12.9 12.9 12.9 12.9 12.9 12.9 12.9 12.9 12.9 12.9 12.9 12.9 12.9 12.9 12.9 12.9 3 4.3 4.3 4.3 4.3 4.3 4.3 4.3 4.3</th> <th>VEHC II
1.1
1.1
1.1
1.1
1.1
1.1
1.1
2.2
2.2</th> <th>HC W1
3.8
3.8
3.8
3.8
3.8
3.8
7.5
7.5
7.5
7.5
11.3
11.3
11.3
11.3
11.3
11.3
11.3
11</th> <th>EHC
4.5
4.5
4.5
4.5
4.5
4.5
9.0
9.0
9.0
9.0
9.0
9.0
9.0
9.0
9.0
9.0</th> | NULLC V 4.3 4.3 4.3 4.3 4.3 3 4.3 3 4.3 3 4.3 3 4.3 3 4.3 3 4.3 3 4.3 3 4.3 3 12.9 12.9 12.9 12.9 12.9 12.9
 12.9 12.9 12.9 12.9 12.9 12.9 12.9 12.9 12.9 12.9 12.9 3 4.3 4.3 4.3 4.3 4.3 4.3 4.3 4.3 | VEHC II
1.1
1.1
1.1
1.1
1.1
1.1
1.1
2.2
2.2 | HC W1
3.8
3.8
3.8
3.8
3.8
3.8
7.5
7.5
7.5
7.5
11.3
11.3
11.3
11.3
11.3
11.3
11.3
11 | EHC
4.5
4.5
4.5
4.5
4.5
4.5
9.0
9.0
9.0
9.0
9.0
9.0
9.0
9.0
9.0
9.0 |
| i
t
1
1
1
1
1
1
1
1
1
1
1
1
1
1
1
1
1
1 | 6 394,600 0 1 Baseline 1 0 2 2 22.5.2 3 22.5.2 4 22.5.2 5 2.2.5.2 5 2.2.5.2 6 4.5.0 0

 | perday 10811
2
10811
0.6.6.0
0.6.0
0.6.0
0.6.0
0.6.0
0.6.0
0.6.0
0.6.0
0.6.0
0.6.0
0.6.0
0.6.0
0.6.0
0.6.0
0.6.0
0.6.0
0.6.0
0.6.0
0.6.0
0.6.0
0.6.0
0.6.0
0.6.0
0.6.0
0.6.0
0.6.0
0.6.0
0.6.0
0.6.0
0.6.0
0.6.0
0.6.0
0.6.0
0.6.0
0.6.0
0.6.0
0.6.0
0.6.0
0.6.0
0.6.0
0.6.0
0.6.0
0.6.0
0.6.0
0.6.0
0.6.0
0.6.0
0.6.0
0.6.0
0.6.0
0.6.0
0.6.0
0.6.0
0.6.0
0.6.0
0.6.0
0.6.0
0.6.0
0.6.0
0.6.0
0.6.0
0.6.0
0.6.0
0.6.0
0.6.0
0.6.0
0.6.0
0.6.0
0.6.0
0.6.0
0.6.0
0.6.0
0.6.0
0.6.0
0.6.0
0.6.0
0.6.0
0.6.0
0.6.0
0.6.0
0.6.0
0.6.0
0.6.0
0.6.0
0.6.0
0.6.0
0.6.0
0.0
0 | 45.05 4 1 E 2.9 0.0 2.9 0.0 2.9 0.0 2.9 0.0 2.9 0.0 3 0.0 3 0.0 3 0.0 4.00 0.0 5.9 0.0 8.8 0 8.8 0 8.8 0 8.8 0 8.8 0 8.8 0 8.8 0 8.8 0 8.8 0 8.8 0 9.9 0.0 9.9 0.0 9.9 0.0 9.9 0.0 4.4dmin plus fc 9.8 0.0 3.8 0.0

 | the bub equivel. the bub equivel. 4 6 6 6 0 0 <t< th=""><th>NUL 3 3.66 0.3 3.66 0.3 3.66 0.3 3.66 0.3 3.66 0.7 7.22 0.7 7.22 0.7 7.22 1.0 10.7 1.0 10.7 1.0 10.7 1.0 10.7 1.0 10.7 1.0 10.7 0.7 7.22 0.7 7.22 0.3 3.66 0.3 3.66 0.3 3.66 0.3 3.66 0.3 3.66 0.3 3.66 0.3 3.66 0.3 3.66 0.3 3.66 0.3 3.66 0.3 3.66 0.3 3.66 0.3 3.66 0.3 3.66 0.3 3.67 0.4 7.2 0.</th><th>0.6
0.6
0.6
1.3
1.3
1.3
1.3
1.3
1.3
1.3
1.3
1.9
1.9
1.9
1.9
1.9
1.9
1.9
1.9
1.9
1.9</th><th>WC 0.6 1.0 0.6 1.0 0.6 1.0 0.6 1.0 0.6 1.0 1.3 2.0 1.3 2.0 1.3 2.0 1.3 2.0 1.3 2.0 1.9 2.9 1.9 2.9 1.9 2.9 1.3 2.0 1.3 2.0 1.3 2.0 1.3 2.0 1.3 2.0 1.3 2.0 1.3 2.0 1.3 2.0 1.3 2.0 1.3 2.0 1.3 2.0 1.3 2.0 1.3 2.0 1.3 2.0 1.3 2.0 0.6 1.0 0.6 1.0 0.6 1.0 9 WC 1.1 3.1 <</th><th>LE UH
2.9
2.9
2.9
2.9
5.9
5.9
5.9
5.9
5.8
8.8
8.8
8.8
8.8
8.8
8.8
8.8</th><th>ICC 2.9 2.9 2.9 2.9 2.9 2.9 2.9
 5.9 5.9 5.9 5.9 5.9 5.9 5.9 5.9 5.9 5.9 5.9 5.9 5.9 5.9 5.9 5.9 5.9 5.9 5.9 5.9 5.9 5.9 2.9 2.9 2.9 2.9 2.9 2.9 2.9 12 12 13.8 1 14.8 1 15.9 1.0 16.0 1.0 17.0 1.0 18 1.0 18 1.0 18 1.0 19.0 1.0</th><th>H 1 36 0.0 36 0.0 36 0.0 36 0.0 36 0.0 36 0.0 37 0.0 7.2 0.0 7.2 0.0 0.8 0.0 0.8 0.0 0.8 0.0 0.8 0.0 0.8 0.0 0.8 0.0 0.8 0.0 0.8 0.0 0.8 0.0 0.8 0.0 0.8 0.0 0.8 0.0 0.8 0.0 0.8 0.0 0.8 0.0 0.8 0.0 0.8 0.0 0.8 0.0 3.6 0.0 13 44 6.3 4.7</th><th>c 0.4 0.4 0.4 0.4 0.4 0.4 0.4 0.7 7 0.7 7 0.7 1.1 1.1</th><th>WEE 0.3 3.6 0.3 3.6 0.3 3.6 0.3 3.6 0.7 7.2 0.7 7.2 0.7 7.2 0.7 7.2 0.7 7.2 1.0 10.7 1.0 10.7 1.0 10.7 1.0 10.7 1.0 10.7 0.7 7.2 0.7 7.2 0.3 3.6 0.3 3.6 0.3 3.6 0.3 3.6 0.3 3.6 0.3 3.6 0.3 3.6 0.3 3.6 2.0 9.6 2.0 9.6</th><th>WLH WLC
3.6 4
3.6 4
3.6 4
3.6 4
3.6 4
7.2 8
7.2 8
7.2 8
7.2 8
7.2 8
7.2 8
7.2 8
7.2 8
7.2 8
10.7 12
10.7 12
10.7</th><th>WEH 1 13 0.6 13 0.6 13 0.6 13 0.6 13 0.6 13 0.6 13 0.6 13 0.6 13 0.6 13 0.6 13 0.6 13 0.6 13 0.6 13 0.6 14 0.7 19 1.9 13 0.6 13 0.6 13 0.6 13 0.6 13 0.6 13 0.6 13 0.6 13 0.6 13 0.6 14 0.6 15 5.8 7.5 5.8</th><th>VEC WHC
1.1 1
1.1 1
1.1 1
1.1 1
1.1 1
1.1 1
2.2 2
2.2 2
2.2 2
2.2 2
3.2 3
4.2 3
5.2 4
5.4 5.6 5.6 5.8 5.6 5.8 5.6 5.8 5.7 5.7 5.7 5.7 5.7 5.7 5.7 5.7 5.7 5.7</th><th>LEH L 0 2.9 0 2.9 0 2.9 0 5.9 0 5.9 0 5.9 0 5.9 0 5.9 0 5.9 9 8.8 9 2.9 0 2.9 0 <t< th=""><th>EC L 3.8 3.8 3.8 3.8 3.8 3.8 3.8 3.8 3.8 3.8 3.8 3.8 3.8 3.8 3.8 3.8 3.8 3.8 11.3 11.3 11.3 11.3 11.3 11.3 11.3 3.8 3.8 3.8 3.8 3.8 2.0 12.0 12.0 12.0</th><th>HC 1
3.6
3.6
3.6
4.7
7.2
7.2
7.2
7.2
7.2
7.2
7.2
7</th><th>HHC 04
0.4
0.4
0.4
0.4
0.4
0.4
0.4
0.4
0.4
0</th><th>LEH W
3.6
3.6
3.6
3.6
3.6
3.6
3.6
4.7
2.7
2.7
10.7
10.7
10.7
10.7
10.7
10.7
10.7
10.7
10.7
10.7
10.7
10.7
10.7
10.7
10.7
10.7
10.7
10.7
10.7
10.7
10.7
10.7
10.7
10.7
10.7
10.7
10.7
10.7
10.7
10.7
10.7
10.7
10.7
10.7
10.7
10.7
10.7
10.7
10.7
10.7
10.7
10.7
10.7
10.7
10.7
10.7
10.7
10.7
10.7
10.7
10.7
10.7
10.7
10.7
10.7
10.7
10.7
10.7
10.7
10.7
10.7
10.7
10.7
10.7
10.7
10.7
10.7
10.7
10.7
10.7
10.7
10.7
10.7
10.7
10.7
10.7
10.7
10.7
10.7
10.7
10.7
10.7
10.7
10.7
10.7
10.7
10.7
10.7
10.7
10.7
10.7
10.7
10.7
10.7
10.7
10.7
10.7
10.7
10.7
10.7
10.7
10.7
10.7
10.7
10.7
10.7
10.7
10.7
10.7
10.7
10.7
10.7
10.7
10.7
10.7
10.7
10.7
10.7
10.7
10.7
10.7
10.7
10.7
10.7
10.7
10.7
10.7
10.7
10.7
10.7
10.7
10.7
10.7
10.7
10.7
10.7
10.7
10.7
10.7
10.7
10.7
10.7
10.7
10.7
10.7
10.7
10.7
10.7
10.7
10.6
10.7
10.6
10.6
10.6
10.6
10.6
10.6
10.6
10.6
10.6
10.6
10.6
10.6
10.6
10.6
10.6
10.6
10.6
10.6
10.6
10.6
10.6
10.6
10.6
10.6
10.6
10.6
10.6
10.6
10.6
10.6
10.6
10.6
10.6
10.6
10.6
10.6
10.6
10.6
10.6
10.6
10.6
10.6
10.6
10.6
10.6
10.6
10.6
10.6
10.6
10.6
10.6
10.6
10.6
10.6
10.6
10.6
10.6
10.6
10.6
10.6
10.6
10.6
10.6
10.6
10.6
10.6
10.6
10.6
10.6
10.6
10.6
10.6
10.6
10.6
10.6
10.6
10.6
10.6
10.6
10.6
10.6
10.6
10.6
10.6
10.6
10.6
10.6
10.6
10.6
10.6
10.6
10.6
10.6
10.6
10.6
10.6
10.6
10.6
10.6
10.6
10.6
10.6
10.6
10.6
10.6
10.6
10.6
10.6
10.6
10.6
10.6
10.6
10.6
10.6
10.6
10.6
10.6
10.6
10.6
10.6
10.6
10.6
10.6
10.6
10.6
10.6
10.6
10.6
10.6
10.6
10.6
10.6
10.6
10.6
10.6
10.6
10.6
10.6
10.6
10.6
10.6
10.6
10.6
10.6
10.6
10.6
10.6
10.6
10.6
10.6
10.6
10.6
10.6
10.6
10.6
10.6
10.6
10.6
10.6
10.6
10.6
10.6
10.6
10.6
10.6
10.6
10.6
10.6
10.6
10.6
10.6
10.6
10.6
10.6
10.6
10.6
10.6
10.6
10.6
10.6
10.</th><th>ALEC V
4.5
4.5
4.5
4.5
9.0
9.0
9.0
9.0
9.0
9.0
9.0
9.0
9.0
9.0</th><th>4.3
4.3
4.3
4.3
4.3
4.3
4.3
4.3
4.3
4.3</th><th>VEHC II
1.1
1.1
1.1
1.1
1.1
1.1
1.1
1</th><th>HC W1
3.8
3.8
3.8
3.8
3.8
3.8
3.8
3.8
3.8
7.5
7.5
7.5
7.5
11.3
11.3
11.3
11.3
11.3
11.3
11.3
11</th><th>LEHC
4.5
4.5
4.5
4.5
9.0
9.0
9.0
9.0
9.0
9.0
9.0
9.0
9.0
9.0</th></t<></th></t<>
 | NUL 3 3.66 0.3 3.66 0.3 3.66 0.3 3.66 0.3 3.66 0.7 7.22 0.7 7.22 0.7 7.22 1.0 10.7 1.0 10.7 1.0 10.7 1.0 10.7 1.0 10.7 1.0 10.7 0.7 7.22 0.7 7.22 0.3 3.66 0.3 3.66 0.3 3.66 0.3 3.66 0.3 3.66 0.3 3.66 0.3 3.66 0.3 3.66 0.3 3.66 0.3 3.66 0.3 3.66 0.3 3.66 0.3 3.66 0.3 3.66 0.3 3.67 0.4 7.2 0.
 | 0.6
0.6
0.6
1.3
1.3
1.3
1.3
1.3
1.3
1.3
1.3
1.9
1.9
1.9
1.9
1.9
1.9
1.9
1.9
1.9
1.9 | WC 0.6 1.0 0.6 1.0 0.6 1.0 0.6 1.0 0.6 1.0 1.3 2.0 1.3 2.0 1.3 2.0 1.3 2.0 1.3 2.0 1.9 2.9 1.9 2.9 1.9 2.9 1.3 2.0 1.3 2.0 1.3 2.0 1.3 2.0 1.3 2.0 1.3 2.0 1.3 2.0 1.3 2.0 1.3
 2.0 1.3 2.0 1.3 2.0 1.3 2.0 1.3 2.0 1.3 2.0 1.3 2.0 0.6 1.0 0.6 1.0 0.6 1.0 9 WC 1.1 3.1 <
 | LE UH
2.9
2.9
2.9
2.9
5.9
5.9
5.9
5.9
5.8
8.8
8.8
8.8
8.8
8.8
8.8
8.8 | ICC 2.9 2.9 2.9 2.9 2.9 2.9 2.9 5.9 5.9 5.9 5.9 5.9 5.9 5.9 5.9 5.9 5.9 5.9 5.9 5.9 5.9 5.9 5.9 5.9 5.9 5.9 5.9 5.9 5.9 2.9 2.9 2.9 2.9 2.9 2.9 2.9 12 12 13.8 1 14.8 1 15.9 1.0 16.0 1.0 17.0 1.0 18 1.0 18 1.0 18 1.0 19.0 1.0

 | H 1 36 0.0 36 0.0 36 0.0 36 0.0 36 0.0 36 0.0 37 0.0 7.2 0.0 7.2 0.0 0.8 0.0 0.8 0.0 0.8 0.0 0.8 0.0 0.8 0.0 0.8 0.0 0.8 0.0 0.8 0.0 0.8 0.0 0.8 0.0 0.8 0.0 0.8 0.0 0.8 0.0 0.8 0.0 0.8 0.0 0.8 0.0 0.8 0.0 0.8 0.0 3.6 0.0 13 44 6.3 4.7
 | c 0.4 0.4 0.4 0.4 0.4 0.4 0.4 0.7 7 0.7 7 0.7 1.1 1.1

 | WEE 0.3 3.6 0.3 3.6 0.3 3.6 0.3 3.6 0.7 7.2 0.7 7.2 0.7 7.2 0.7 7.2 0.7 7.2 1.0 10.7 1.0 10.7 1.0 10.7 1.0 10.7 1.0 10.7 0.7 7.2 0.7 7.2 0.3 3.6 0.3 3.6 0.3 3.6 0.3 3.6 0.3 3.6 0.3 3.6 0.3 3.6 0.3 3.6 2.0 9.6 2.0 9.6
 | WLH WLC
3.6 4
3.6 4
3.6 4
3.6 4
3.6 4
7.2 8
7.2 8
7.2 8
7.2 8
7.2 8
7.2 8
7.2 8
7.2 8
7.2 8
10.7 12
10.7
 | WEH 1 13 0.6 13 0.6 13 0.6 13 0.6 13 0.6 13 0.6 13 0.6 13 0.6 13 0.6 13 0.6 13 0.6 13 0.6 13 0.6 13 0.6 14 0.7 19 1.9 13 0.6 13 0.6 13 0.6 13 0.6 13 0.6 13 0.6 13 0.6 13 0.6 13 0.6 14 0.6 15 5.8 7.5 5.8
 | VEC WHC
1.1 1
1.1 1
1.1 1
1.1 1
1.1 1
1.1 1
2.2 2
2.2 2
2.2 2
2.2 2
3.2 3
4.2 3
5.2 4
5.4 5.6 5.6 5.8 5.6 5.8 5.6 5.8 5.7 5.7 5.7 5.7 5.7 5.7 5.7 5.7 5.7 5.7 | LEH L 0 2.9 0 2.9 0 2.9 0 5.9 0 5.9 0 5.9 0 5.9 0 5.9 0 5.9 9 8.8 9 2.9 0 2.9 0 <t< th=""><th>EC L 3.8 3.8 3.8 3.8 3.8 3.8 3.8 3.8 3.8 3.8 3.8 3.8 3.8 3.8 3.8 3.8 3.8 3.8 11.3 11.3 11.3 11.3 11.3 11.3 11.3 3.8 3.8 3.8 3.8 3.8 2.0 12.0 12.0 12.0</th><th>HC 1
3.6
3.6
3.6
4.7
7.2
7.2
7.2
7.2
7.2
7.2
7.2
7</th><th>HHC 04
0.4
0.4
0.4
0.4
0.4
0.4
0.4
0.4
0.4
0</th><th>LEH W
3.6
3.6
3.6
3.6
3.6
3.6
3.6
4.7
2.7
2.7
10.7
10.7
10.7
10.7
10.7
10.7
10.7
10.7
10.7
10.7
10.7
10.7
10.7
10.7
10.7
10.7
10.7
10.7
10.7
10.7
10.7
10.7
10.7
10.7
10.7
10.7
10.7
10.7
10.7
10.7
10.7
10.7
10.7
10.7
10.7
10.7
10.7
10.7
10.7
10.7
10.7
10.7
10.7
10.7
10.7
10.7
10.7
10.7
10.7
10.7
10.7
10.7
10.7
10.7
10.7
10.7
10.7
10.7
10.7
10.7
10.7
10.7
10.7
10.7
10.7
10.7
10.7
10.7
10.7
10.7
10.7
10.7
10.7
10.7
10.7
10.7
10.7
10.7
10.7
10.7
10.7
10.7
10.7
10.7
10.7
10.7
10.7
10.7
10.7
10.7
10.7
10.7
10.7
10.7
10.7
10.7
10.7
10.7
10.7
10.7
10.7
10.7
10.7
10.7
10.7
10.7
10.7
10.7
10.7
10.7
10.7
10.7
10.7
10.7
10.7
10.7
10.7
10.7
10.7
10.7
10.7
10.7
10.7
10.7
10.7
10.7
10.7
10.7
10.7
10.7
10.7
10.7
10.7
10.7
10.7
10.7
10.7
10.7
10.7
10.7
10.7
10.7
10.7
10.7
10.7
10.7
10.7
10.7
10.7
10.6
10.7
10.6
10.6
10.6
10.6
10.6
10.6
10.6
10.6
10.6
10.6
10.6
10.6
10.6
10.6
10.6
10.6
10.6
10.6
10.6
10.6
10.6
10.6
10.6
10.6
10.6
10.6
10.6
10.6
10.6
10.6
10.6
10.6
10.6
10.6
10.6
10.6
10.6
10.6
10.6
10.6
10.6
10.6
10.6
10.6
10.6
10.6
10.6
10.6
10.6
10.6
10.6
10.6
10.6
10.6
10.6
10.6
10.6
10.6
10.6
10.6
10.6
10.6
10.6
10.6
10.6
10.6
10.6
10.6
10.6
10.6
10.6
10.6
10.6
10.6
10.6
10.6
10.6
10.6
10.6
10.6
10.6
10.6
10.6
10.6
10.6
10.6
10.6
10.6
10.6
10.6
10.6
10.6
10.6
10.6
10.6
10.6
10.6
10.6
10.6
10.6
10.6
10.6
10.6
10.6
10.6
10.6
10.6
10.6
10.6
10.6
10.6
10.6
10.6
10.6
10.6
10.6
10.6
10.6
10.6
10.6
10.6
10.6
10.6
10.6
10.6
10.6
10.6
10.6
10.6
10.6
10.6
10.6
10.6
10.6
10.6
10.6
10.6
10.6
10.6
10.6
10.6
10.6
10.6
10.6
10.6
10.6
10.6
10.6
10.6
10.6
10.6
10.6
10.6
10.6
10.6
10.6
10.6
10.6
10.6
10.6
10.6
10.6
10.6
10.6
10.6
10.6
10.6
10.6
10.6
10.6
10.6
10.6
10.6
10.6
10.6
10.6
10.6
10.6
10.6
10.6
10.</th><th>ALEC V
4.5
4.5
4.5
4.5
9.0
9.0
9.0
9.0
9.0
9.0
9.0
9.0
9.0
9.0</th><th>4.3
4.3
4.3
4.3
4.3
4.3
4.3
4.3
4.3
4.3</th><th>VEHC II
1.1
1.1
1.1
1.1
1.1
1.1
1.1
1</th><th>HC W1
3.8
3.8
3.8
3.8
3.8
3.8
3.8
3.8
3.8
7.5
7.5
7.5
7.5
11.3
11.3
11.3
11.3
11.3
11.3
11.3
11</th><th>LEHC
4.5
4.5
4.5
4.5
9.0
9.0
9.0
9.0
9.0
9.0
9.0
9.0
9.0
9.0</th></t<> | EC L 3.8 3.8 3.8 3.8 3.8 3.8 3.8 3.8 3.8 3.8 3.8 3.8 3.8 3.8 3.8 3.8 3.8 3.8 11.3 11.3 11.3 11.3 11.3 11.3 11.3 3.8 3.8 3.8 3.8 3.8 2.0 12.0 12.0 12.0
 | HC 1
3.6
3.6
3.6
4.7
7.2
7.2
7.2
7.2
7.2
7.2
7.2
7 | HHC 04
0.4
0.4
0.4
0.4
0.4
0.4
0.4
0.4
0.4
0
 | LEH W
3.6
3.6
3.6
3.6
3.6
3.6
3.6
4.7
2.7
2.7
10.7
10.7
10.7
10.7
10.7
10.7
10.7
10.7
10.7
10.7
10.7
10.7
10.7
10.7
10.7
10.7
10.7
10.7
10.7
10.7
10.7
10.7
10.7
10.7
10.7
10.7
10.7
10.7
10.7
10.7
10.7
10.7
10.7
10.7
10.7
10.7
10.7
10.7
10.7
10.7
10.7
10.7
10.7
10.7
10.7
10.7
10.7
10.7
10.7
10.7
10.7
10.7
10.7
10.7
10.7
10.7
10.7
10.7
10.7
10.7
10.7
10.7
10.7
10.7
10.7
10.7
10.7
10.7
10.7
10.7
10.7
10.7
10.7
10.7
10.7
10.7
10.7
10.7
10.7
10.7
10.7
10.7
10.7
10.7
10.7
10.7
10.7
10.7
10.7
10.7
10.7
10.7
10.7
10.7
10.7
10.7
10.7
10.7
10.7
10.7
10.7
10.7
10.7
10.7
10.7
10.7
10.7
10.7
10.7
10.7
10.7
10.7
10.7
10.7
10.7
10.7
10.7
10.7
10.7
10.7
10.7
10.7
10.7
10.7
10.7
10.7
10.7
10.7
10.7
10.7
10.7
10.7
10.7
10.7
10.7
10.7
10.7
10.7
10.7
10.7
10.7
10.7
10.7
10.7
10.7
10.7
10.7
10.7
10.7
10.6
10.7
10.6
10.6
10.6
10.6
10.6
10.6
10.6
10.6
10.6
10.6
10.6
10.6
10.6
10.6
10.6
10.6
10.6
10.6
10.6
10.6
10.6
10.6
10.6
10.6
10.6
10.6
10.6
10.6
10.6
10.6
10.6
10.6
10.6
10.6
10.6
10.6
10.6
10.6
10.6
10.6
10.6
10.6
10.6
10.6
10.6
10.6
10.6
10.6
10.6
10.6
10.6
10.6
10.6
10.6
10.6
10.6
10.6
10.6
10.6
10.6
10.6
10.6
10.6
10.6
10.6
10.6
10.6
10.6
10.6
10.6
10.6
10.6
10.6
10.6
10.6
10.6
10.6
10.6
10.6
10.6
10.6
10.6
10.6
10.6
10.6
10.6
10.6
10.6
10.6
10.6
10.6
10.6
10.6
10.6
10.6
10.6
10.6
10.6
10.6
10.6
10.6
10.6
10.6
10.6
10.6
10.6
10.6
10.6
10.6
10.6
10.6
10.6
10.6
10.6
10.6
10.6
10.6
10.6
10.6
10.6
10.6
10.6
10.6
10.6
10.6
10.6
10.6
10.6
10.6
10.6
10.6
10.6
10.6
10.6
10.6
10.6
10.6
10.6
10.6
10.6
10.6
10.6
10.6
10.6
10.6
10.6
10.6
10.6
10.6
10.6
10.6
10.6
10.6
10.6
10.6
10.6
10.6
10.6
10.6
10.6
10.6
10.6
10.6
10.6
10.6
10.6
10.6
10.6
10.6
10.6
10.6
10.6
10.6
10.6
10.6
10.6
10.6
10.6
10.6
10.6
10. | ALEC V
4.5
4.5
4.5
4.5
9.0
9.0
9.0
9.0
9.0
9.0
9.0
9.0
9.0
9.0
 | 4.3
4.3
4.3
4.3
4.3
4.3
4.3
4.3
4.3
4.3 | VEHC II
1.1
1.1
1.1
1.1
1.1
1.1
1.1
1 | HC W1
3.8
3.8
3.8
3.8
3.8
3.8
3.8
3.8
3.8
7.5
7.5
7.5
7.5
11.3
11.3
11.3
11.3
11.3
11.3
11.3
11 | LEHC
4.5
4.5
4.5
4.5
9.0
9.0
9.0
9.0
9.0
9.0
9.0
9.0
9.0
9.0 |
| i
t
3
3
1
1
3
1
3
1
1
3
3
1
1
3
3
3
1
1
3
3
3
1
3
1
3
3
3
1
3
1
3
3
1
3
1
3
1
3
1
3
1
3
1
3
1
3
1
3
1
3
1
3
1
3
1
3
1
3
1
3
1
3
1
3
1
3
1
3
1
3
1
3
1
3
1
3
1
3
1
3
1
3
1
3
1
3
1
3
1
3
1
3
1
3
1
3
1
3
1
3
1
3
1
3
1
3
1
3
1
3
1
3
1
3
1
3
1
3
1
3
1
3
1
3
1
3
1
3
1
3
1
3
1
3
1
3
1
3
1
3
1
3
1
3
1
3
1
3
1
3
1
3
1
3
1
3
1
3
1
3
1
3
1
3
1
3
1
3
1
3
1
3
1
3
1
3
1
3
1
3
1
3
1
3
1
3
1
3
1
3
1
3
1
3
1
3
1
3
1
3
1
3
1
3
1
3
1
3
1
3
1
3
1
3
1
3
1
3
1
3
1
3
1
3
1
3
1
3
1
3
1
3
1
3
1
3
1
3
1
3
1
3
1
3
1
3
1
1
3
1
3
1
3
1
3
1
3
1
3
1
3
1
3
1
3
1
3
1
3
1
3
1
3
1
3
1
3
1
3
1
3
1
3
1
3
1
3
1
3
1
3
1
3
1
3
1
3
1
3
1
3
1
3
1
3
1
3
1
3
1
3
1
3
1
3
1
3
1
3
1
1
3
1
3
1
3
1
3
1
3
1
3
1
1
3
1
1
3
1
1
3
1
1
1
1
1
1
1
1
1
1
1
1
1
1
1
1
1
1
1
1 | 6 394,600 1 225,52 2 225,52 3 225,52 4 225,52 5 225,52 6 45,00 9 45,00 0 45,00 0 6,67,67 6 6,67,67 6 6,67,67 7 6,76,78 8 45,00 9 45,00 9 45,00 1 45,07 9 45,00 1 45,07 1 45,07 1 45,07 1 45,07 1 45,07 1 25,57 1 21,25,73 1 1,25,737 1 1,25,737 1 1,25,737 1 1,25,737 1 1,25,737 1 2,72,74

 | perday 10811 2 W 0.6.6.0 0.6.6 0.6.7.1 3.13 1.3 1.3 1.9 1.9 1.9 1.9 1.9 1.9 1.9 1.9 1.9 1.9 1.9 1.9 1.9 1.9 1.9 1.9 1.9 1.9 1.9 1.9 1.9 1.9 1.9 1.9 1.9 1.9 1.9 1.9 1.9 1.9 1.1 1.1 1.1 1.1 | 45.05 4 3 E 2.9 0 2.9 10 2.9 10 2.9 10 2.9 10 5.9 10 5.9 10 8.8 10 8.8 10 8.8 10 8.8 10 9.9 10 4.4dmin public 2.9 13.47 13 3.8 -3.8

 | att bub equivelation bub equivelation 4 5 4 6 0 0

 | 6 7 WL 3 0.3 3.6 0.3 3.6 0.3 3.6 0.3 3.6 0.3 3.6 0.7 7.2 0.7 7.2 10 10.7 10.3 3.6 0.3 3.6 10.7 10.2 10.8

 | 0.6
0.6
0.6
0.6
1.3
1.3
1.3
1.3
1.3
1.3
1.3
1.9
1.9
1.9
1.9
1.9
1.9
1.9
1.9
1.9
1.9 | WC 0.6 1.0 0.6 1.0 0.6 1.0 0.6 1.0 0.6 1.0 1.3 2.0 1.3 2.0 1.3 2.0 1.3 2.0 1.9 2.9 1.9 2.9 1.9 2.9 1.9 2.0 1.3 2.0 1.3 2.0 1.3 2.0 1.3 2.0 1.3 2.0 1.3 2.0 1.3 2.0 1.3 2.0 1.3 2.0 1.3 2.0 1.3 2.0 1.3 2.0 1.3 2.0 1.4 3.1 1.5 3.1 1.6 3.1
 | LE
UH
2.9
2.9
2.9
2.9
5.9
5.9
5.9
5.9
5.9
8.8
8.8
8.8
8.8
8.8
8.8
8.8
8 | IC IC 2.9 2.9 2.9 2.9 2.9 2.9 2.9 5.9 5.9 5.9 5.9 5.9 5.8 1 8.8 8.8 1 8.8 8.8 1 8.8 9.5 5.9 5.9 9.5 5.9 5.9 9.5 5.9 5.9 2.9 2.9 2.9 2.9 2.9 2.9 12 C 3.8 3.8 3.8 3.8
 | H I 36 0.0 36 0.0 36 0.0 36 0.0 36 0.0 36 0.0 37 0.0 72 0.0 72 0.0 72 0.0 0.8 0.0 0.8 0.0 0.8 0.0 0.8 0.0 0.8 0.0 0.8 0.0 0.8 0.0 0.8 0.0 0.8 0.0 3.6 0.0 3.6 0.0 3.6 0.0 3.6 0.0 3.6 0.0 3.6 0.0 3.6 0.0 3.6 0.0 3.6 0.0 3.6 0.0 3.6 0.0 3.6 0.0 3.6 0.0 3.6 0.0

 | C 4
0.4
0.4
0.4
0.4
0.7
0.7
0.7
0.7
0.7
0.7
1.1
1.1
1.1
1.1
1.1
1.1
1.1
1.1
0.7
0.7
0.7
0.7
0.7
0.7
0.7
0.7
0.7
0.7
 | WEE 0.3 3.6 0.3 3.6 0.3 3.6 0.3 3.6 0.3 3.6 0.3 3.6 0.3 3.6 0.3 3.6 0.3 7 0.7 7.2 0.7 7.2 1.0 10.7 1.0 10.7 1.0 10.7 1.0 10.7 1.0 10.7 0.7 7.2 0.7 7.2 0.7 7.2 0.7 7.2 0.7 7.2 0.7 7.2 0.7 7.2 0.7 7.2 0.7 7.2 0.3 3.6 0.3 3.6 0.3 3.6 0.3 3.6 0.3 3.6 0.3 3.6 0.3 3.6 0.3 3.6 <th>WLH WLC 3.6 -4 3.6 -4 3.6 -4 3.6 -4 3.6 -4 3.6 -4 3.6 -4 3.6 -4 3.6 -4 3.6 -4 7.2 8 7.2 8 10.7 12 10.7 12 10.7 12 10.7 12 10.7 12 10.7 12 10.7 12 10.7 12 10.7 12 10.7 12 10.7 12 10.7 12 3.6 -4 3.6 -4 3.6 -4 3.6 -4 4.9 -7 4.9 -7 4.9 -7</th> <th>WEH 4.3 0.6 6.4 1.3 0.6 6.4 1.3 0.6 6.4 1.3 0.6 6.4 1.3 0.6 6.4 1.3 0.6 6.4 1.3 0.6 6.4 1.3 0.6 6.5 7.5 5.8 7.5 5.8 7.5 5.8 7.5 5.8 7.5 7.5 5.8<!--</th--><th>VEC WHC
1.1 1.1 1
1.1 1.1 1
1.1 1.1 1
1.1 1.1 1
1.2 2 2 2
2.2 2
2.2 2
2.2 2
2.2 2
2.2 2
2.2 2
3.2 2
2.2 2
3.2 3
3.2 3
3.2 3
3.2 2
3.3 3
3.2 3
3.3 3
3.3 3
3.5 6 3
3.6 6 7
3.6 7</th><th>LEH L 0 2.9 0 2.9 0 2.9 0 5.9 0 5.9 0 5.9 0 8.8 9 8.8 9 8.8 9 8.8 9 8.8 9 8.8 9 8.8 9 8.8 9 8.8 0 5.9 0 5.9 0 5.9 0 5.9 0 5.9 0 2.9 0 2.9 0 2.9 0 2.9 0 2.9 0 2.9 0 2.9 0 2.9 0 2.9 0 2.9 1 8.5</th><th>EC L 3.8 3.8 3.8 3.8 3.8 3.8 3.8 3.8 7.5 7.5 7.5 7.5 11.3 11.3 11.3 11.3 11.3 11.3 11.3 3.8 3.8 3.8 3.8 3.8 2.0 L 2.0 L</th><th>HC 6
3.6
3.6
3.6
3.6
7.2
7.2
7.2
7.2
7.2
7.2
7.2
10.8
10.8
10.8
10.8
10.8
10.8
10.8
10.8</th><th>HHC 04
0.4
0.4
0.4
0.4
0.4
0.7
0.7
0.7
0.7
0.7
0.7
0.7
0.7
1.1
1.1
1.1
1.1
1.1
1.1
1.1
1.1
1.1
1</th><th>LEH
W
3.6
3.6
3.6
3.6
3.6
3.6
7.2
7.2
7.2
7.2
10.7
10.7
10.7
10.7
10.7
10.7
10.7
10.7
10.7
10.7
10.7
10.7
10.7
10.7
10.7
10.7
10.7
10.7
10.7
10.7
10.7
10.7
10.7
10.7
10.7
10.7
10.7
10.7
10.7
10.7
10.7
10.7
10.7
10.7
10.7
10.7
10.7
10.7
10.7
10.7
10.7
10.7
10.7
10.7
10.7
10.7
10.7
10.7
10.7
10.7
10.7
10.7
10.7
10.7
10.7
10.7
10.7
10.7
10.7
10.7
10.7
10.7
10.7
10.7
10.7
10.7
10.7
10.7
10.7
10.7
10.7
10.7
10.7
10.7
10.7
10.7
10.7
10.7
10.7
10.7
10.7
10.7
10.7
10.7
10.7
10.7
10.7
10.7
10.7
10.7
10.7
10.7
10.7
10.7
10.7
10.7
10.7
10.7
10.7
10.7
10.7
10.7
10.7
10.7
10.7
10.7
10.7
10.7
10.7
10.7
10.7
10.7
10.7
10.7
10.7
10.7
10.7
10.7
10.7
10.7
10.7
10.7
10.7
10.7
10.7
10.7
10.7
10.7
10.7
10.7
10.7
10.7
10.7
10.7
10.7
10.7
10.7
10.7
10.7
10.7
10.7
10.7
10.7
10.7
10.7
10.7
10.7
10.7
10.7
10.7
10.7
10.7
10.7
10.7
10.7
10.7
10.7
10.7
10.7
10.7
10.7
10.7
10.7
10.7
10.7
10.7
10.7
10.7
10.7
10.7
10.7
10.7
10.7
10.7
10.7
10.7
10.7
10.7
10.7
10.7
10.7
10.7
10.7
10.7
10.7
10.7
10.7
10.7
10.7
10.7
10.7
10.7
10.7
10.7
10.7
10.7
10.7
10.7
10.7
10.7
10.7
10.7
10.7
10.7
10.7
10.7
10.7
10.7
10.7
10.7
10.7
10.7
10.7
10.7
10.7
10.7
10.7
10.7
10.7
10.7
10.7
10.7
10.7
10.7
10.7
10.7
10.7
10.7
10.7
10.7
10.7
10.7
10.7
10.7
10.7
10.7
10.7
10.7
10.7
10.7
10.7
10.7
10.7
10.7
10.7
10.7
10.7
10.7
10.7
10.7
10.7
10.7
10.7
10.7
10.7
10.7
10.7
10.7
10.7
10.7
10.7
10.7
10.7
10.7
10.7
10.7
10.7
10.7
10.7
10.7
10.7
10.7
10.7
10.7
10.7
10.7
10.7
10.7
10.7
10.7
10.7
10.7
10.7
10.7
10.7
10.7
10.7
10.7
10.7
10.7
10.7
10.7
10.7
10.7
10.7
10.7
10.7
10.7
10.7
10.7
10.7
10.7
10.7
10.7
10.7
10.7
10.7
10.7
10.7
10.7
10.7
10.7
10.7
10.7
10.7
10.7
10.7
10.7
10.7
10.7
10.7
10.7
10.7
10.7
10.7
10.7
10.7
10.7
10.7
10.7
10.7
10.</th><th>ALEC V 4.5 4.5 4.5 4.5 4.5 9.0 9.0 9.0 9.0 9.0 13.5 13.5 13.5 13.5 13.5 4.5 4.5 4.5 4.5 4.5 4.5 4.5 4.5 4.5 4.5 4.5 4.5 4.5 4.5 4.5 4.5 4.5 4.5 4.5 4.5 4.5 4.5 4.5 4.5 4.5 4.5 4.5 13.3 13.3</th><th>A.3
A.3
A.3
A.3
A.3
A.3
A.3
A.3
A.3
A.3</th><th>VEHC II
1.1
1.1
1.1
1.1
1.1
1.1
1.1
1</th><th>HHC WI
3.8
3.8
3.8
3.8
3.8
3.8
3.8
3.8</th><th>EHC 4.5 4.5 4.5 4.5 4.5 9.0</th></th> | WLH WLC 3.6 -4 3.6 -4 3.6 -4 3.6 -4 3.6 -4 3.6 -4 3.6 -4 3.6 -4 3.6 -4 3.6 -4 7.2 8 7.2 8 10.7 12 10.7 12 10.7 12 10.7 12 10.7 12 10.7 12 10.7 12 10.7 12 10.7 12 10.7 12 10.7 12 10.7 12 3.6 -4 3.6 -4 3.6 -4 3.6 -4 4.9 -7 4.9 -7 4.9 -7
 | WEH 4.3 0.6 6.4 1.3 0.6 6.4 1.3 0.6 6.4 1.3 0.6 6.4 1.3 0.6 6.4 1.3 0.6 6.4 1.3 0.6 6.4 1.3 0.6 6.5 7.5 5.8 7.5 5.8 7.5 5.8 7.5 5.8 7.5 7.5 5.8 </th <th>VEC WHC
1.1 1.1 1
1.1 1.1 1
1.1 1.1 1
1.1 1.1 1
1.2 2 2 2
2.2 2
2.2 2
2.2 2
2.2 2
2.2 2
2.2 2
3.2 2
2.2 2
3.2 3
3.2 3
3.2 3
3.2 2
3.3 3
3.2 3
3.3 3
3.3 3
3.5 6 3
3.6 6 7
3.6 7</th> <th>LEH L 0 2.9 0 2.9 0 2.9 0 5.9 0 5.9 0 5.9 0 8.8 9 8.8 9 8.8 9 8.8 9 8.8 9 8.8 9 8.8 9 8.8 9 8.8 0 5.9 0 5.9 0 5.9 0 5.9 0 5.9 0 2.9 0 2.9 0 2.9 0 2.9 0 2.9 0 2.9 0 2.9 0 2.9 0 2.9 0 2.9 1 8.5</th> <th>EC L 3.8 3.8 3.8 3.8 3.8 3.8 3.8 3.8 7.5 7.5 7.5 7.5 11.3 11.3 11.3 11.3 11.3 11.3 11.3 3.8 3.8 3.8 3.8 3.8 2.0 L 2.0 L</th> <th>HC 6
3.6
3.6
3.6
3.6
7.2
7.2
7.2
7.2
7.2
7.2
7.2
10.8
10.8
10.8
10.8
10.8
10.8
10.8
10.8</th> <th>HHC 04
0.4
0.4
0.4
0.4
0.4
0.7
0.7
0.7
0.7
0.7
0.7
0.7
0.7
1.1
1.1
1.1
1.1
1.1
1.1
1.1
1.1
1.1
1</th> <th>LEH
W
3.6
3.6
3.6
3.6
3.6
3.6
7.2
7.2
7.2
7.2
10.7
10.7
10.7
10.7
10.7
10.7
10.7
10.7
10.7
10.7
10.7
10.7
10.7
10.7
10.7
10.7
10.7
10.7
10.7
10.7
10.7
10.7
10.7
10.7
10.7
10.7
10.7
10.7
10.7
10.7
10.7
10.7
10.7
10.7
10.7
10.7
10.7
10.7
10.7
10.7
10.7
10.7
10.7
10.7
10.7
10.7
10.7
10.7
10.7
10.7
10.7
10.7
10.7
10.7
10.7
10.7
10.7
10.7
10.7
10.7
10.7
10.7
10.7
10.7
10.7
10.7
10.7
10.7
10.7
10.7
10.7
10.7
10.7
10.7
10.7
10.7
10.7
10.7
10.7
10.7
10.7
10.7
10.7
10.7
10.7
10.7
10.7
10.7
10.7
10.7
10.7
10.7
10.7
10.7
10.7
10.7
10.7
10.7
10.7
10.7
10.7
10.7
10.7
10.7
10.7
10.7
10.7
10.7
10.7
10.7
10.7
10.7
10.7
10.7
10.7
10.7
10.7
10.7
10.7
10.7
10.7
10.7
10.7
10.7
10.7
10.7
10.7
10.7
10.7
10.7
10.7
10.7
10.7
10.7
10.7
10.7
10.7
10.7
10.7
10.7
10.7
10.7
10.7
10.7
10.7
10.7
10.7
10.7
10.7
10.7
10.7
10.7
10.7
10.7
10.7
10.7
10.7
10.7
10.7
10.7
10.7
10.7
10.7
10.7
10.7
10.7
10.7
10.7
10.7
10.7
10.7
10.7
10.7
10.7
10.7
10.7
10.7
10.7
10.7
10.7
10.7
10.7
10.7
10.7
10.7
10.7
10.7
10.7
10.7
10.7
10.7
10.7
10.7
10.7
10.7
10.7
10.7
10.7
10.7
10.7
10.7
10.7
10.7
10.7
10.7
10.7
10.7
10.7
10.7
10.7
10.7
10.7
10.7
10.7
10.7
10.7
10.7
10.7
10.7
10.7
10.7
10.7
10.7
10.7
10.7
10.7
10.7
10.7
10.7
10.7
10.7
10.7
10.7
10.7
10.7
10.7
10.7
10.7
10.7
10.7
10.7
10.7
10.7
10.7
10.7
10.7
10.7
10.7
10.7
10.7
10.7
10.7
10.7
10.7
10.7
10.7
10.7
10.7
10.7
10.7
10.7
10.7
10.7
10.7
10.7
10.7
10.7
10.7
10.7
10.7
10.7
10.7
10.7
10.7
10.7
10.7
10.7
10.7
10.7
10.7
10.7
10.7
10.7
10.7
10.7
10.7
10.7
10.7
10.7
10.7
10.7
10.7
10.7
10.7
10.7
10.7
10.7
10.7
10.7
10.7
10.7
10.7
10.7
10.7
10.7
10.7
10.7
10.7
10.7
10.7
10.7
10.7
10.7
10.7
10.7
10.7
10.7
10.7
10.7
10.7
10.7
10.7
10.7
10.7
10.7
10.7
10.7
10.7
10.7
10.7
10.7
10.</th> <th>ALEC V 4.5 4.5 4.5 4.5 4.5 9.0 9.0 9.0 9.0 9.0 13.5 13.5 13.5 13.5 13.5 4.5 4.5 4.5 4.5 4.5 4.5 4.5 4.5 4.5 4.5 4.5 4.5 4.5 4.5 4.5 4.5 4.5 4.5 4.5 4.5 4.5 4.5 4.5 4.5 4.5 4.5 4.5 13.3 13.3</th> <th>A.3
A.3
A.3
A.3
A.3
A.3
A.3
A.3
A.3
A.3</th> <th>VEHC II
1.1
1.1
1.1
1.1
1.1
1.1
1.1
1</th> <th>HHC WI
3.8
3.8
3.8
3.8
3.8
3.8
3.8
3.8</th> <th>EHC 4.5 4.5 4.5 4.5 4.5 9.0</th> | VEC WHC
1.1 1.1 1
1.1 1.1 1
1.1 1.1 1
1.1 1.1 1
1.2 2 2 2
2.2 2
2.2 2
2.2 2
2.2 2
2.2 2
2.2 2
3.2 2
2.2 2
3.2 3
3.2 3
3.2 3
3.2 2
3.3 3
3.2 3
3.3 3
3.3 3
3.5 6 3
3.6 6 7
3.6 7 | LEH L 0 2.9 0 2.9 0 2.9 0 5.9 0 5.9 0 5.9 0 8.8 9 8.8 9 8.8 9 8.8 9 8.8 9 8.8 9 8.8 9 8.8 9 8.8 0 5.9 0 5.9 0 5.9 0 5.9 0 5.9 0 2.9 0 2.9 0 2.9 0 2.9 0 2.9 0 2.9 0 2.9 0 2.9 0 2.9 0 2.9 1 8.5
 | EC L 3.8 3.8 3.8 3.8 3.8 3.8 3.8 3.8 7.5 7.5 7.5 7.5 11.3 11.3 11.3 11.3 11.3 11.3 11.3 3.8 3.8 3.8 3.8 3.8 2.0 L 2.0 L | HC 6
3.6
3.6
3.6
3.6
7.2
7.2
7.2
7.2
7.2
7.2
7.2
10.8
10.8
10.8
10.8
10.8
10.8
10.8
10.8
 | HHC 04
0.4
0.4
0.4
0.4
0.4
0.7
0.7
0.7
0.7
0.7
0.7
0.7
0.7
1.1
1.1
1.1
1.1
1.1
1.1
1.1
1.1
1.1
1 | LEH W
3.6
3.6
3.6
3.6
3.6
3.6
7.2
7.2
7.2
7.2
10.7
10.7
10.7
10.7
10.7
10.7
10.7
10.7
10.7
10.7
10.7
10.7
10.7
10.7
10.7
10.7
10.7
10.7
10.7
10.7
10.7
10.7
10.7
10.7
10.7
10.7
10.7
10.7
10.7
10.7
10.7
10.7
10.7
10.7
10.7
10.7
10.7
10.7
10.7
10.7
10.7
10.7
10.7
10.7
10.7
10.7
10.7
10.7
10.7
10.7
10.7
10.7
10.7
10.7
10.7
10.7
10.7
10.7
10.7
10.7
10.7
10.7
10.7
10.7
10.7
10.7
10.7
10.7
10.7
10.7
10.7
10.7
10.7
10.7
10.7
10.7
10.7
10.7
10.7
10.7
10.7
10.7
10.7
10.7
10.7
10.7
10.7
10.7
10.7
10.7
10.7
10.7
10.7
10.7
10.7
10.7
10.7
10.7
10.7
10.7
10.7
10.7
10.7
10.7
10.7
10.7
10.7
10.7
10.7
10.7
10.7
10.7
10.7
10.7
10.7
10.7
10.7
10.7
10.7
10.7
10.7
10.7
10.7
10.7
10.7
10.7
10.7
10.7
10.7
10.7
10.7
10.7
10.7
10.7
10.7
10.7
10.7
10.7
10.7
10.7
10.7
10.7
10.7
10.7
10.7
10.7
10.7
10.7
10.7
10.7
10.7
10.7
10.7
10.7
10.7
10.7
10.7
10.7
10.7
10.7
10.7
10.7
10.7
10.7
10.7
10.7
10.7
10.7
10.7
10.7
10.7
10.7
10.7
10.7
10.7
10.7
10.7
10.7
10.7
10.7
10.7
10.7
10.7
10.7
10.7
10.7
10.7
10.7
10.7
10.7
10.7
10.7
10.7
10.7
10.7
10.7
10.7
10.7
10.7
10.7
10.7
10.7
10.7
10.7
10.7
10.7
10.7
10.7
10.7
10.7
10.7
10.7
10.7
10.7
10.7
10.7
10.7
10.7
10.7
10.7
10.7
10.7
10.7
10.7
10.7
10.7
10.7
10.7
10.7
10.7
10.7
10.7
10.7
10.7
10.7
10.7
10.7
10.7
10.7
10.7
10.7
10.7
10.7
10.7
10.7
10.7
10.7
10.7
10.7
10.7
10.7
10.7
10.7
10.7
10.7
10.7
10.7
10.7
10.7
10.7
10.7
10.7
10.7
10.7
10.7
10.7
10.7
10.7
10.7
10.7
10.7
10.7
10.7
10.7
10.7
10.7
10.7
10.7
10.7
10.7
10.7
10.7
10.7
10.7
10.7
10.7
10.7
10.7
10.7
10.7
10.7
10.7
10.7
10.7
10.7
10.7
10.7
10.7
10.7
10.7
10.7
10.7
10.7
10.7
10.7
10.7
10.7
10.7
10.7
10.7
10.7
10.7
10.7
10.7
10.7
10.7
10.7
10.7
10.7
10.7
10.7
10.7
10.7
10.7
10.7
10.7
10.7
10.7
10.7
10.7
10.7
10. | ALEC V 4.5 4.5 4.5 4.5 4.5 9.0 9.0 9.0 9.0 9.0 13.5 13.5 13.5 13.5 13.5 4.5 4.5 4.5 4.5 4.5 4.5 4.5 4.5 4.5 4.5 4.5 4.5 4.5 4.5 4.5 4.5 4.5 4.5 4.5 4.5 4.5 4.5 4.5 4.5 4.5 4.5 4.5 13.3 13.3
 | A.3
A.3
A.3
A.3
A.3
A.3
A.3
A.3
A.3
A.3 | VEHC II
1.1
1.1
1.1
1.1
1.1
1.1
1.1
1 | HHC WI
3.8
3.8
3.8
3.8
3.8
3.8
3.8
3.8 | EHC 4.5 4.5 4.5 4.5 4.5 9.0 |
| i
t | 6 394,600 1 22.52 1 22.52 2 22.52 3 22.52 4 22.55 6 45.00 9 45.00 0 45.00 0 45.00 0 45.00 0 45.00 0 45.00 0 45.00 0 45.00 0 45.00 0 45.00 0 45.00 0 45.00 0 45.00 0 45.00 0 45.00 0 45.00 0 45.00 0 45.00 0 45.00 0 45.00 1 45.00 1 1.25.77.30 1 71.72 0 143.50 0 1.45.00

 | perday 1081.1 2 2 1 2 2 2 2 2 2 2 2 2 2 2 2 2 2 2 | 45.05 4 3 E 2.9 0 2.9 10 2.9 10 2.9 10 2.9 10 3.9 10 5.9 10 5.9 10 8.8 10 8.8 10 8.8 10 8.8 10 9.9 10 4.4dmin puter 10 13.47 13 3.8 -3.8 -3.8 -7.6

 | att bub equivelation bub equivelation 4 5 4 6 0 0

 | 6 7.2 WL 3 3.6 0.3 3.6 3.3 3.6 0.3 3.6 0.7 7.2 0.7 7.2 0.7 7.2 1.0 10.7 10.7 10.7 1.0 10.7 10.7 10.7 1.0 10.7 7.2 0.7 7.2 0.7 7.2 0.7 7.2 0.7 7.2 0.7 7.2 0.7 7.2 0.3 3.6 0.3 3.6 0.3 3.6 0.3 3.6 0.3 3.6 0.3 3.6 0.3 3.6 0.3 3.6 0.3 3.6 0.3 3.6 0.3 3.6 0.3 3.6 0.3 3.6 0.3 3.6 0.3 3.6 0.3 3.6 0.3 3.6 0.4 9. 0.4 9. 0.4 9. 0.4 9. 0.4 9. 0.4 9. 0.4

 | 0.6
0.6
0.6
1.3
1.3
1.3
1.3
1.9
1.9
1.9
1.9
1.9
1.9
1.9
1.9
1.9
1.9 | WC C 66 10.0
 | LE
29
29
29
29
29
29
29
29
59
59
59
59
59
59
59
59
59
59
59
59
59 | LC 2.9 2.9 2.9 2.9 2.9 2.9 2.9 2.9 5.9 <
 | H I 3.6 0.0 3.6 0.0 3.6 0.0 3.6 0.0 3.6 0.0 3.6 0.0 3.6 0.0 3.6 0.0 7.2 0.0 7.2 0.0 0.8 0.0 0.8 0.0 0.8 0.0 0.8 0.0 0.8 0.0 0.8 0.0 0.8 0.0 0.8 0.0 0.8 0.0 0.8 0.0 0.8 0.0 0.8 0.0 0.8 0.0 1.2 0.0 7.2 0.0 7.2 0.0 3.6 0.0 3.6 0.0 3.6 0.0 3.6 0.0 3.6 0.0 3.6 0.0 3.6

 | c 0.4 0.4 0.4 0.4 0.4 0.4 0.4 0.4 0.4 0.4 0.7 0.7 1 1.1 1 1.1 1 1.1 1 1.1 1 1.1 1 1.1 1 1.1 1 1.1 1 1.1 1 1.1 1 1.1 1 1.1 1 1.1 1 1.2 1 1.3 1 1.4 1 1.5 1 1.6 1 1.7 1 1.8 1 1.1 1 1.1 1 1.2 1 1.3 1 1.4 1 1.5 1 1.6 1 1.7 <th>WEE 0.3 3.6 0.3 3.6 0.3 3.6 0.3 3.6 0.3 3.6 0.3 3.6 0.7 7.2 0.7 7.2 0.7 7.2 1.0 10.7 1.0 10.7 1.0 10.7 1.0 10.7 1.0 0.7 0.7 7.2 0.3 3.6 0.3 3.6 0.3 3.6 0.3 3.6 0.3 3.6 0.3 3.6 0.3 3.6 0.3 3.6 0.3 3.6 0.3 3.6 0.3 3.6 0.2 9.6 2.0 9.6 2.0 9.6 2.0 9.6 2.0 9.6 2.0 9.6 2.0 9.6<th>WLH WLC
3.6 4
3.6 4
3.6 4
3.6 4
3.6 4
7.2 8
7.2 8
7.4 9
7.5 7
7.4 9
7.5 7
7.5 7
7.5 7
7.5 7
7.5 8
7.5 8</th><th>UFH Officiency 3 0.6 3 0.6 3 0.6 43 0.6 5 1.3 6 1.3 6 1.3 6 1.3 6 1.3 6 1.3 6 1.3 7 9 9 1.9 9 1.9 9 1.9 9 1.9 9 1.9 9 1.9 9 1.9 9 1.9 9 1.9 1.3 0.6 6 1.3 6.6 1.3 6.6 1.3 1.3 0.6 1.3 0.6 1.3 0.6 1.3 0.6 1.3 0.6 1.4 0.5 1.5 5 1.5 5</th><th>VEC WHC
1.1 1.1 1
1.1 1.1 1
1.1 1.1 1
1.1 1.1 1
1.2 2 2 2
2.2 2
2.2 2
2.2 2
2.2 2
2.2 2
3.2 2
2.2 2
3.2 2
3.2 2
3.2 2
3.2 2
2.2 2
3.8 6 3
8.6 3
8.6 3
8.6 3
8.6 5
8.6 5</th><th>EHT 0 29 0 29 0 29 0 29 0 29 0 0 29 0 59 0 59 0 59 0 59 0 59 0 59 0 59 0 59 0 59 9 8.8 0 8.8 0 8.9 9 8.8 9 8.8 0 59 0</th><th>EC L 3.8 3.8 3.8 3.8 3.8 3.8 3.8 3.8 3.8 3.8 3.8 3.8 3.8 3.8 3.8 3.8 3.8 3.8 3.8 3.8 3.11.3 11.3 11.3 11.3 11.3 7.5 7.5 7.5 7.5 7.5 8.8 3.8 3.8 3.8 2.4 1.0 1.2 1.0 1.2 1.0 1.2.0 1.2.0 1.2.0 1.2.0</th><th>HC 4
3.6
3.6
3.6
3.6
3.6
3.6
3.6
3.6
3.6
3.6</th><th>HC 04
0.4
0.4
0.4
0.4
0.4
0.7
0.7
0.7
0.7
0.7
0.7
1.1
1.1
1.1
1.1
1.1
1.1
1.1
1.1
1.1
1</th><th>LEH W
3.6
3.6
3.6
3.6
3.6
3.6
3.6
7.2
7.2
7.2
10.7
10.7
10.7
10.7
10.7
10.7
10.7
10.7</th><th>ALEC V
4.5
4.5
4.5
4.5
9.0
9.0
9.0
9.0
9.0
9.0
9.0
9.0
9.0
9.0</th><th>A.3
4.3
4.3
4.3
4.3
4.3
4.3
4.3
4</th><th>VEHC 11
11
11
11
11
11
11
11
11
11</th><th>HC W1
3.8
3.8
3.8
3.8
3.8
3.8
7.5
7.5
7.5
7.5
7.5
7.5
7.5
7.5
7.5
7.5</th><th>LEHC 4.5 4.5 4.5 4.5 4.5 9.0</th></th> | WEE 0.3 3.6 0.3 3.6 0.3 3.6 0.3 3.6 0.3 3.6 0.3 3.6 0.7 7.2 0.7 7.2 0.7 7.2 1.0 10.7 1.0 10.7 1.0 10.7 1.0 10.7 1.0 0.7 0.7 7.2 0.3 3.6 0.3 3.6 0.3 3.6 0.3 3.6 0.3 3.6 0.3 3.6 0.3 3.6 0.3 3.6 0.3 3.6 0.3 3.6 0.3 3.6 0.2 9.6 2.0 9.6 2.0 9.6 2.0 9.6 2.0 9.6 2.0 9.6 2.0 9.6 <th>WLH WLC
3.6 4
3.6 4
3.6 4
3.6 4
3.6 4
7.2 8
7.2 8
7.4 9
7.5 7
7.4 9
7.5
7
7.5 7
7.5 7
7.5 7
7.5 8
7.5 8</th> <th>UFH Officiency 3 0.6 3 0.6 3 0.6 43 0.6 5 1.3 6 1.3 6 1.3 6 1.3 6 1.3 6 1.3 6 1.3 7 9 9 1.9 9 1.9 9 1.9 9 1.9 9 1.9 9 1.9 9 1.9 9 1.9 9 1.9 1.3 0.6 6 1.3 6.6 1.3 6.6 1.3 1.3 0.6 1.3 0.6 1.3 0.6 1.3 0.6 1.3 0.6 1.4 0.5 1.5 5 1.5 5</th> <th>VEC WHC
1.1 1.1 1
1.1 1.1 1
1.1 1.1 1
1.1 1.1 1
1.2 2 2 2
2.2 2
2.2 2
2.2 2
2.2 2
2.2 2
3.2 2
2.2 2
3.2 2
3.2 2
3.2 2
3.2 2
2.2 2
3.8 6 3
8.6 3
8.6 3
8.6 3
8.6 5
8.6 5</th> <th>EHT 0 29 0 29 0 29 0 29 0 29 0 0 29 0 59 0 59 0 59 0 59 0 59 0 59 0 59 0 59 0 59 9 8.8 0 8.8 0 8.9 9 8.8 9 8.8 0 59 0</th> <th>EC L 3.8 3.8 3.8 3.8 3.8 3.8 3.8 3.8 3.8 3.8 3.8 3.8 3.8 3.8 3.8 3.8 3.8 3.8 3.8 3.8 3.11.3 11.3 11.3 11.3 11.3 7.5 7.5 7.5 7.5 7.5 8.8 3.8 3.8 3.8 2.4 1.0 1.2 1.0 1.2 1.0 1.2.0 1.2.0 1.2.0 1.2.0</th> <th>HC 4
3.6
3.6
3.6
3.6
3.6
3.6
3.6
3.6
3.6
3.6</th> <th>HC 04
0.4
0.4
0.4
0.4
0.4
0.7
0.7
0.7
0.7
0.7
0.7
1.1
1.1
1.1
1.1
1.1
1.1
1.1
1.1
1.1
1</th> <th>LEH W
3.6
3.6
3.6
3.6
3.6
3.6
3.6
7.2
7.2
7.2
10.7
10.7
10.7
10.7
10.7
10.7
10.7
10.7</th> <th>ALEC V
4.5
4.5
4.5
4.5
9.0
9.0
9.0
9.0
9.0
9.0
9.0
9.0
9.0
9.0</th> <th>A.3
4.3
4.3
4.3
4.3
4.3
4.3
4.3
4</th> <th>VEHC 11
11
11
11
11
11
11
11
11
11</th> <th>HC W1
3.8
3.8
3.8
3.8
3.8
3.8
7.5
7.5
7.5
7.5
7.5
7.5
7.5
7.5
7.5
7.5</th> <th>LEHC 4.5 4.5 4.5 4.5 4.5 9.0</th> | WLH WLC
3.6 4
3.6 4
3.6 4
3.6 4
3.6 4
7.2 8
7.2 8
7.4 9
7.5 7
7.4 9
7.5 7
7.5 7
7.5 7
7.5 7
7.5 8
7.5 8
 | UFH Officiency 3 0.6 3 0.6 3 0.6 43 0.6 5 1.3 6 1.3 6 1.3 6 1.3 6 1.3 6 1.3 6 1.3 7 9 9 1.9 9 1.9 9 1.9 9 1.9 9 1.9 9 1.9 9 1.9 9 1.9 9 1.9 1.3 0.6 6 1.3 6.6 1.3 6.6 1.3 1.3 0.6 1.3 0.6 1.3 0.6 1.3 0.6 1.3 0.6 1.4 0.5 1.5 5 1.5 5
 | VEC WHC
1.1 1.1 1
1.1 1.1 1
1.1 1.1 1
1.1 1.1 1
1.2 2 2 2
2.2 2
2.2 2
2.2 2
2.2 2
2.2 2
3.2 2
2.2 2
3.2 2
3.2 2
3.2 2
3.2 2
2.2 2
3.8 6 3
8.6 3
8.6 3
8.6 3
8.6 5
8.6 5 | EHT 0 29 0 29 0 29 0 29 0 29 0 0 29 0 59 0 59 0 59 0 59 0 59 0 59 0 59 0 59 0 59 9 8.8 0 8.8 0 8.9 9 8.8 9 8.8 0 59 0
 | EC L 3.8 3.8 3.8 3.8 3.8 3.8 3.8 3.8 3.8 3.8 3.8 3.8 3.8 3.8 3.8 3.8 3.8 3.8 3.8 3.8 3.11.3 11.3 11.3 11.3 11.3 7.5 7.5 7.5 7.5 7.5 8.8 3.8 3.8 3.8 2.4 1.0 1.2 1.0 1.2 1.0 1.2.0 1.2.0 1.2.0 1.2.0 | HC 4
3.6
3.6
3.6
3.6
3.6
3.6
3.6
3.6
3.6
3.6
 | HC 04
0.4
0.4
0.4
0.4
0.4
0.7
0.7
0.7
0.7
0.7
0.7
1.1
1.1
1.1
1.1
1.1
1.1
1.1
1.1
1.1
1 | LEH W
3.6
3.6
3.6
3.6
3.6
3.6
3.6
7.2
7.2
7.2
10.7
10.7
10.7
10.7
10.7
10.7
10.7
10.7 | ALEC V
4.5
4.5
4.5
4.5
9.0
9.0
9.0
9.0
9.0
9.0
9.0
9.0
9.0
9.0
 | A.3
4.3
4.3
4.3
4.3
4.3
4.3
4.3
4 | VEHC 11
11
11
11
11
11
11
11
11
11 | HC W1
3.8
3.8
3.8
3.8
3.8
3.8
7.5
7.5
7.5
7.5
7.5
7.5
7.5
7.5
7.5
7.5 | LEHC 4.5 4.5 4.5 4.5 4.5 9.0 |
| i
t
1
1
1
1
1
1
1
1
1
1
1
1
1
1
1
1
1
1 | 6 394,600 1 Baseline 1 Baseline 2 22.5.2 3 22.5.2 4 22.5.2 5 22.5.2 6 45.0 7 45.00 0 45.00 0 45.00 0 67.6 0 67.6 0 67.6 0 67.6 0 45.00 0 45.00 0 45.00 0 45.00 0 45.00 0 45.00 0 45.00 0 45.00 0 45.00 0 45.00 0 45.00 0 45.00 0 45.00 0 45.00 0 45.00 0 45.00 0 45.00 0 45.00 0 </th <th>perdays
10811
2
W
W
0.6.6
0.6.6
0.6.6
0.6.6
1.3
1.3
1.3
1.3
1.3
1.3
1.3
1.3</th> <th>$\begin{array}{c c c c c c c c c c c c c c c c c c c$</th> <th>table belower sequence 4 S 4 S 0 0 0</th> <th>6 WL WL 3 0.3 3.66 0.3 3.66 0.3 3.66 0.7 7.22 0.7 7.22 0.7 7.22 1.0 10.7 1.0 10.7 1.0 10.7 1.0 10.7 1.0 10.7 1.0 10.7 0.1 10.7 1.0 10.7 1.0 10.7 1.0 10.7 1.0 10.7 0.1 10.7 0.3 3.66 0.3 3.66 0.3 3.66 0.3 3.66 0.3 3.66 0.3 3.66 0.3 3.66 0.3 3.66 0.3 3.66 0.3 3.62 0.4 9.2 0.4 9.2 0.4 9.2 0</th> <th>0.6
0.6
0.6
1.3
1.3
1.3
1.3
1.9
1.9
1.9
1.9
1.9
1.9
1.9
1.9
1.9
1.9</th> <th>WC 0.6 1.0 0.6 1.0 0.6 1.0 0.6 1.0 1.3 2.0 1.3 2.0 1.3 2.0 1.9 2.9 1.9 2.9 1.9 2.9 1.9 2.9 1.3 2.0 1.3 2.0 1.3 2.0 1.3 2.0 1.3 2.0 1.3 2.0 1.3 2.0 1.3 2.0 1.3 2.0 1.3 2.0 1.3 2.0 1.3 2.0 1.3 2.0 1.3 2.0 1.3 2.0 1.4 2.0 1.1 3.1 1.1 3.1 1.1 3.1 1.1 3.1</th> <th>LE 29
29
29
29
29
29
29
29
59
59
59
59
59
59
59
59
59
59
59
59
59</th> <th>LC2 2.9 2.9 2.9 2.9 2.9 2.9 2.9 2.9 2.9 5.9 5.9 5.9 6.8 1 8.8 1<!--</th--><th>H I 3.6 0.0 3.6 0.0 3.6 0.0 3.6 0.0 3.6 0.0 3.6 0.0 3.6 0.0 3.6 0.0 7.2 0.0 7.2 0.0 0.8 0.0 0.8 0.0 0.8 0.0 0.8 0.0 0.8 0.0 0.8 0.0 0.8 0.0 0.8 0.0 0.8 0.0 0.8 0.0 0.8 0.0 0.8 0.0 0.8 0.0 0.8 0.0 0.8 0.0 0.8 0.0 0.8 0.0 0.3 0.0 1.3 1.4 0.4 6.3 0.3 4.7 0.3 4.7 0.3</th><th>c 04 0.4 0.4 0.4 0.4 0.4 0.4 0.4 0.4 0.4 0.4 0.7 0.7 0.7 0.7 0.7 1.1 1.1 1.1 1.1 1.1 1.1 1.1 0.7 0.7 0.7 0.7 0.7 0.4 0.7 0.4 0.4 0.4 0.7 0.4 0.7 0.4 0.7 0.4 0.7 0.4 0.7 0.4 0.7 0.4 0.7 0.4 0.7 0.4 0.7 0.4 0.7 0.4 0.7 0.4 0.7 0.4 0.7 0.4 0.7 7.3 0.7 7.3</th><th>WE 0.3 3.6 0.3 3.6 0.3 3.6 0.3 3.6 0.7 7.2 0.3 3.6 0.3 3.6 0.2 9.6 2.0 9.6 2.0 9.6 2.0 9.6 2.0 9.6</th><th>WLH WLC 3.6 4 3.6 4 3.6 4 3.6 4 3.6 4 3.6 4 3.6 4 3.6 4 3.6 4 3.6 4 7.2 8 7.2 8 10.7 11 10.7 12 10.7 12 7.2 8 7.2 8 3.6 4 3.6 4 3.6 4 3.6 4 3.6 4 3.6 4 3.6 4 3.6 4 3.6 4 9.8 12 9.8 12</th><th>WEH 0.65 3.0 0.65 4.3 0.66 4.3 0.66 4.3 0.66 5.6 1.3 5.6 1.3 5.6 1.3 5.6 1.3
 5.6 1.3 5.7 1.9 9.9 1.9 9.0<!--</th--><th>VMEC WHC 1.1 1.1 1.1 1.1 1.1 1.1 1.1 1.1 1.1 1.1 1.1 1.1 1.1 1.1 1.1 1.1 1.1 1.1 1.1 1.1 1.1 1.1 2.2 2.2 2.2 2.2 2.2 2.2 2.2 2.2 2.2 2.2 2.2 2.2 2.2 2.2 2.2 2.2 2.2 2.2 2.2 2.2 2.2 2.2 2.2 2.2 2.2 2.2 2.2 2.2 2.2 2.2 2.2 2.2 2.1 1.1 1.1 1.1 1.1 1.1 1.1 1.1 1.1 1.1 1.1</th><th>ICH IC 0 20 0 20 0 20 0 20 0 20 0 20 0 20 0 20 0 50</th><th>EC L 3.8 3.8 3.8 3.8 3.8 3.8 3.8 3.8 3.8 3.8 3.8 3.8 3.8 3.8 3.8 3.8 3.8 3.8 3.8 3.8 11.3 11.3 11.4 11.2</th><th>HC </th><th>HC 04
04
04
04
04
04
04
04
04
04
04
07
07
07
07
07
07
07
07
07
07
07
07
07</th><th>LEH W
3.6
3.6
3.6
3.6
3.6
3.6
7.2
7.2
7.2
7.2
7.2
7.2
7.2
7.2</th><th>ALEC V 4.5 4.5 4.5 4.5 4.5 4.5 9.0 9.0 9.0 9.0 9.0 9.0 9.13.5 13.5 13.5 13.5 13.5 13.5 13.5 13.5 9.0 9.0 9.0 9.0 9.0 9.0 9.0 9.0 9.0 9.0 9.0 9.0 9.0 9.0 9.0 9.0 9.0 9.0 9.0 9.0 9.0 9.0 9.0 9.0 9.0 9.0 9.0 9.0 9.0 9.0 9.0 9.0 9.0 9.0 9.13.3 13.3 13.3 13.3 13.3 13.3 13.3 13.3</th><th>A.3
4.3
4.3
4.3
4.3
4.3
4.3
4.3
4.3
4.3
4</th><th>VEHC II
1.1
1.1
1.1
1.1
1.1
1.1
1.1
1</th><th>HC W1
3.8
3.8
3.8
3.8
7.5
7.5
7.5
7.5
7.5
11.3
11.3
11.3
11.3
11.3
11.3
11.3
11</th><th>LEHC 4.5 4.5 4.5 4.5 4.5 9.0</th></th></th>
 | perdays
10811
2
W
W
0.6.6
0.6.6
0.6.6
0.6.6
1.3
1.3
1.3
1.3
1.3
1.3
1.3
1.3 | $\begin{array}{c c c c c c c c c c c c c c c c c c c $

 | table belower sequence 4 S 4 S 0 0 0

 | 6 WL WL 3 0.3 3.66 0.3 3.66 0.3 3.66 0.7 7.22 0.7 7.22 0.7 7.22 1.0 10.7 1.0 10.7 1.0 10.7 1.0 10.7 1.0 10.7 1.0 10.7 0.1 10.7 1.0 10.7 1.0 10.7 1.0 10.7 1.0 10.7 0.1 10.7 0.3 3.66 0.3 3.66 0.3 3.66 0.3 3.66 0.3 3.66 0.3 3.66 0.3 3.66 0.3 3.66 0.3 3.66 0.3 3.62 0.4 9.2 0.4 9.2 0.4 9.2 0

 | 0.6
0.6
0.6
1.3
1.3
1.3
1.3
1.9
1.9
1.9
1.9
1.9
1.9
1.9
1.9
1.9
1.9 | WC 0.6 1.0 0.6 1.0 0.6 1.0 0.6 1.0 1.3 2.0 1.3 2.0 1.3 2.0 1.9 2.9 1.9 2.9 1.9 2.9 1.9 2.9 1.3 2.0 1.3 2.0 1.3 2.0 1.3 2.0 1.3 2.0 1.3 2.0 1.3 2.0 1.3 2.0 1.3 2.0 1.3 2.0 1.3 2.0 1.3 2.0 1.3 2.0 1.3 2.0 1.3 2.0 1.4 2.0 1.1 3.1 1.1 3.1 1.1 3.1 1.1 3.1
 | LE
29
29
29
29
29
29
29
29
59
59
59
59
59
59
59
59
59
59
59
59
59 | LC2 2.9 2.9 2.9 2.9 2.9 2.9 2.9 2.9 2.9 5.9 5.9 5.9 6.8 1 8.8 1 </th <th>H I 3.6 0.0 3.6 0.0 3.6 0.0 3.6 0.0 3.6 0.0 3.6 0.0 3.6 0.0 3.6 0.0 7.2 0.0 7.2 0.0 0.8 0.0 0.8 0.0 0.8 0.0 0.8 0.0 0.8 0.0 0.8 0.0 0.8 0.0 0.8 0.0 0.8 0.0 0.8 0.0 0.8 0.0 0.8 0.0 0.8 0.0 0.8 0.0 0.8 0.0 0.8 0.0 0.8 0.0 0.3 0.0 1.3 1.4 0.4 6.3 0.3 4.7 0.3 4.7 0.3</th> <th>c 04 0.4 0.4 0.4 0.4 0.4 0.4 0.4 0.4 0.4 0.4 0.7 0.7 0.7 0.7 0.7 1.1 1.1 1.1 1.1 1.1 1.1 1.1 0.7 0.7 0.7 0.7 0.7 0.4 0.7 0.4 0.4 0.4 0.7 0.4 0.7 0.4 0.7 0.4 0.7 0.4 0.7 0.4 0.7 0.4 0.7 0.4 0.7 0.4 0.7 0.4 0.7 0.4 0.7 0.4 0.7 0.4 0.7 0.4 0.7 7.3 0.7 7.3</th> <th>WE 0.3 3.6 0.3 3.6 0.3 3.6 0.3 3.6 0.7 7.2 0.3 3.6 0.3 3.6 0.2 9.6 2.0 9.6 2.0 9.6 2.0 9.6 2.0 9.6</th> <th>WLH WLC 3.6 4 3.6 4 3.6 4 3.6 4 3.6 4 3.6 4 3.6 4 3.6 4 3.6 4 3.6 4 7.2 8 7.2 8 10.7 11 10.7 12 10.7 12 7.2 8 7.2 8 3.6 4 3.6 4 3.6 4 3.6 4 3.6 4 3.6 4 3.6 4 3.6 4 3.6 4 9.8 12 9.8 12</th> <th>WEH 0.65 3.0 0.65 4.3 0.66 4.3 0.66 4.3 0.66 5.6 1.3 5.6 1.3 5.6 1.3 5.6 1.3 5.6 1.3 5.7 1.9 9.9 1.9 9.0<!--</th--><th>VMEC WHC 1.1 1.1 1.1 1.1 1.1 1.1 1.1 1.1 1.1 1.1 1.1 1.1 1.1 1.1 1.1 1.1 1.1 1.1 1.1 1.1 1.1 1.1 2.2 2.2 2.2 2.2 2.2 2.2 2.2 2.2 2.2 2.2 2.2 2.2 2.2 2.2 2.2 2.2 2.2 2.2 2.2 2.2 2.2 2.2 2.2 2.2 2.2 2.2 2.2 2.2 2.2 2.2 2.2 2.2 2.1 1.1 1.1 1.1 1.1 1.1 1.1 1.1 1.1 1.1 1.1</th><th>ICH IC 0 20 0 20 0 20 0 20 0 20 0 20 0 20 0 20 0 50</th><th>EC L 3.8 3.8 3.8 3.8 3.8 3.8 3.8 3.8 3.8 3.8 3.8 3.8 3.8 3.8 3.8 3.8 3.8 3.8 3.8 3.8 11.3 11.3 11.4 11.2</th><th>HC </th><th>HC 04
04
04
04
04
04
04
04
04
04
04
07
07
07
07
07
07
07
07
07
07
07
07
07</th><th>LEH W
3.6
3.6
3.6
3.6
3.6
3.6
7.2
7.2
7.2
7.2
7.2
7.2
7.2
7.2</th><th>ALEC V 4.5 4.5 4.5 4.5
4.5 4.5 9.0 9.0 9.0 9.0 9.0 9.0 9.13.5 13.5 13.5 13.5 13.5 13.5 13.5 13.5 9.0 9.0 9.0 9.0 9.0 9.0 9.0 9.0 9.0 9.0 9.0 9.0 9.0 9.0 9.0 9.0 9.0 9.0 9.0 9.0 9.0 9.0 9.0 9.0 9.0 9.0 9.0 9.0 9.0 9.0 9.0 9.0 9.0 9.0 9.13.3 13.3 13.3 13.3 13.3 13.3 13.3 13.3</th><th>A.3
4.3
4.3
4.3
4.3
4.3
4.3
4.3
4.3
4.3
4</th><th>VEHC II
1.1
1.1
1.1
1.1
1.1
1.1
1.1
1</th><th>HC W1
3.8
3.8
3.8
3.8
7.5
7.5
7.5
7.5
7.5
11.3
11.3
11.3
11.3
11.3
11.3
11.3
11</th><th>LEHC 4.5 4.5 4.5 4.5 4.5 9.0</th></th> | H I 3.6 0.0 3.6 0.0 3.6 0.0 3.6 0.0 3.6 0.0 3.6 0.0 3.6 0.0 3.6 0.0 7.2 0.0 7.2 0.0 0.8 0.0 0.8 0.0 0.8 0.0 0.8 0.0 0.8 0.0 0.8 0.0 0.8 0.0 0.8 0.0 0.8 0.0 0.8 0.0 0.8 0.0 0.8 0.0 0.8 0.0 0.8 0.0 0.8 0.0 0.8 0.0 0.8 0.0 0.3 0.0 1.3 1.4 0.4 6.3 0.3 4.7 0.3 4.7 0.3

 | c 04 0.4 0.4 0.4 0.4 0.4 0.4 0.4 0.4 0.4 0.4 0.7 0.7 0.7 0.7 0.7 1.1 1.1 1.1 1.1 1.1 1.1 1.1 0.7 0.7 0.7 0.7 0.7 0.4 0.7 0.4 0.4 0.4 0.7 0.4 0.7 0.4 0.7 0.4 0.7 0.4 0.7 0.4 0.7 0.4 0.7 0.4 0.7 0.4 0.7 0.4 0.7 0.4 0.7 0.4 0.7 0.4 0.7 0.4 0.7 7.3 0.7 7.3
 | WE 0.3 3.6 0.3 3.6 0.3 3.6 0.3 3.6 0.7 7.2 0.3 3.6 0.3 3.6 0.2 9.6 2.0 9.6 2.0 9.6 2.0 9.6 2.0 9.6
 | WLH WLC 3.6 4 3.6 4 3.6 4 3.6 4 3.6 4 3.6 4 3.6 4 3.6 4 3.6 4 3.6 4 7.2 8 7.2 8 10.7 11 10.7 12 10.7 12 7.2 8 7.2 8 3.6 4 3.6 4 3.6 4 3.6 4 3.6 4 3.6 4 3.6 4 3.6 4 3.6 4 9.8 12 9.8 12
 | WEH 0.65 3.0 0.65 4.3 0.66 4.3 0.66 4.3 0.66 5.6 1.3 5.6 1.3 5.6 1.3 5.6 1.3 5.6 1.3 5.7 1.9 9.9 1.9 9.0 </th <th>VMEC WHC 1.1 1.1 1.1 1.1 1.1 1.1 1.1 1.1 1.1 1.1 1.1 1.1 1.1 1.1 1.1 1.1 1.1 1.1 1.1 1.1 1.1 1.1 2.2 2.2 2.2 2.2 2.2 2.2 2.2 2.2 2.2 2.2 2.2 2.2 2.2 2.2
 2.2 2.2 2.2 2.2 2.2 2.2 2.2 2.2 2.2 2.2 2.2 2.2 2.2 2.2 2.2 2.2 2.2 2.2 2.1 1.1 1.1 1.1 1.1 1.1 1.1 1.1 1.1 1.1 1.1</th> <th>ICH IC 0 20 0 20 0 20 0 20 0 20 0 20 0 20 0 20 0 50</th> <th>EC L 3.8 3.8 3.8 3.8 3.8 3.8 3.8 3.8 3.8 3.8 3.8 3.8 3.8 3.8 3.8 3.8 3.8 3.8 3.8 3.8 11.3 11.3 11.4 11.2</th> <th>HC </th> <th>HC 04
04
04
04
04
04
04
04
04
04
04
07
07
07
07
07
07
07
07
07
07
07
07
07</th> <th>LEH W
3.6
3.6
3.6
3.6
3.6
3.6
7.2
7.2
7.2
7.2
7.2
7.2
7.2
7.2</th> <th>ALEC V 4.5 4.5 4.5 4.5 4.5 4.5 9.0 9.0 9.0 9.0 9.0 9.0 9.13.5 13.5 13.5 13.5 13.5 13.5 13.5 13.5 9.0 9.0 9.0 9.0 9.0 9.0 9.0 9.0 9.0 9.0 9.0 9.0 9.0 9.0 9.0 9.0 9.0 9.0 9.0 9.0 9.0 9.0 9.0 9.0 9.0 9.0 9.0 9.0 9.0 9.0 9.0 9.0 9.0 9.0 9.13.3 13.3 13.3 13.3 13.3 13.3 13.3 13.3</th> <th>A.3
4.3
4.3
4.3
4.3
4.3
4.3
4.3
4.3
4.3
4</th> <th>VEHC II
1.1
1.1
1.1
1.1
1.1
1.1
1.1
1</th> <th>HC W1
3.8
3.8
3.8
3.8
7.5
7.5
7.5
7.5
7.5
11.3
11.3
11.3
11.3
11.3
11.3
11.3
11</th> <th>LEHC 4.5 4.5 4.5 4.5 4.5 9.0</th> | VMEC WHC 1.1 1.1 1.1 1.1 1.1 1.1 1.1 1.1 1.1 1.1 1.1 1.1 1.1 1.1 1.1 1.1 1.1 1.1 1.1 1.1 1.1 1.1 2.2 2.2 2.2 2.2 2.2 2.2 2.2 2.2 2.2 2.2 2.2 2.2 2.2 2.2 2.2 2.2 2.2 2.2 2.2 2.2 2.2 2.2 2.2 2.2 2.2 2.2 2.2 2.2 2.2 2.2 2.2 2.2 2.1 1.1 1.1 1.1 1.1 1.1 1.1 1.1 1.1 1.1 1.1
 | ICH IC 0 20 0 20 0 20 0 20 0 20 0 20 0 20 0 20 0 50 | EC L 3.8 3.8 3.8 3.8 3.8 3.8 3.8 3.8 3.8 3.8 3.8 3.8 3.8 3.8 3.8 3.8 3.8 3.8 3.8 3.8 11.3 11.3 11.4 11.2
 | HC | HC 04
04
04
04
04
04
04
04
04
04
04
07
07
07
07
07
07
07
07
07
07
07
07
07 | LEH W
3.6
3.6
3.6
3.6
3.6
3.6
7.2
7.2
7.2
7.2
7.2
7.2
7.2
7.2
 | ALEC V 4.5 4.5 4.5 4.5 4.5 4.5 9.0 9.0 9.0 9.0 9.0 9.0 9.13.5 13.5 13.5 13.5 13.5 13.5 13.5 13.5 9.0 9.0 9.0 9.0 9.0 9.0 9.0 9.0 9.0 9.0 9.0 9.0 9.0 9.0 9.0 9.0 9.0 9.0 9.0 9.0 9.0 9.0 9.0 9.0 9.0 9.0 9.0 9.0 9.0 9.0 9.0 9.0 9.0 9.0 9.13.3 13.3 13.3 13.3 13.3 13.3 13.3 13.3 | A.3
4.3
4.3
4.3
4.3
4.3
4.3
4.3
4.3
4.3
4
 | VEHC II
1.1
1.1
1.1
1.1
1.1
1.1
1.1
1 | HC W1
3.8
3.8
3.8
3.8
7.5
7.5
7.5
7.5
7.5
11.3
11.3
11.3
11.3
11.3
11.3
11.3
11 | LEHC 4.5 4.5 4.5 4.5 4.5 9.0 |
| i
t
1
1
1
1
1
1
1
1
1
1
1
1
1
1
1
1
1
1 | 6 394,600 1 212.52 1 22.52.52 2 22.52.52 3 22.52.52 4 22.52.52 5 22.52.52 5 22.52.52 6 45.03 9 45.03 0 45.06 1 67.66 2 67.66 2 67.66 2 62.67.66 2 62.67.67 2 22.52.32 2 0.04.05.01 0 45.02 0 45.02 0 45.02 0 45.02 0 45.02 0 45.02 0 45.02 0 45.02 0 45.02 0 45.02 0 45.02 0 45.02 0 45.02 0 45.02 0 77.72 </th <th>perdays
1081.1
2
W
0.6.6
0.6.6
0.6.6
0.6.6
0.6.6
0.6.6
0.6.6
1.3
1.3
1.3
1.3
1.3
1.3
1.3
1.3
1.3
1.3</th> <th>45.05 4 2 8 2.9 0.0 2.9 0.0 2.9 0.0 2.9 0.0 2.9 0.0 3.9 0.0 5.9 0.0 8.8 0 8.8 0 8.8 0 8.8 0 8.8 0 8.8 0 8.8 0 8.8 0 8.8 0 8.8 0 8.8 0 8.8 0 8.8 0 8.8 0 8.8 0 9.9 0 2.9 0 4.4dmin plus fo 0 3.8 -0 3.8 -0 3.8 -0 3.8 -0 7.6 1</th> <th>table bequired: S 4 S 4 S 0 0 0</th> <th>6 WL WL 3 0.3 3.66 0.3 3.66 0.3 3.66 0.3 3.66 0.7 7.22 0.7 7.22 1.0 10.7 1.0 10.7 1.0 10.7 1.0 10.7 1.0 10.7 1.0 10.7 1.0 10.7 1.0 10.7 1.0 10.7 1.0 10.7 1.0 10.7 1.0 10.7 1.0 10.7 1.0 10.7 0.3 3.66 0.3 3.66 0.3 3.66 0.3 3.66 0.3 3.66 0.3 3.66 0.3 3.66 0.3 3.66 0.3 3.62 0.4 4.9 2.0 4.49 <tr< th=""><th>0.6
0.6
0.6
1.3
1.3
1.3
1.3
1.9
1.9
1.9
1.9
1.9
1.9
1.9
1.9
1.9
1.9</th><th>WC 06 10 06 10 06 10 13 20 13 20 14 29 19 29 19 29 19 29 19 29 13 20 14 21 15 20 16 21 17 21 18 20 19 29 10 21 11 20 12 21 13 20 14 31 15 20 16 10 17 31 18 30 19 29 10 31 11 31 12 61 13 31 14 31 15 31 32 61</th><th>LE LP 2.9 2.9 2.9 2.9 5.9 5.9 5.9 5.9 8.8 8.8 8.5 9.9 2.9 2.9 2.9 2.9 8.5 8.5 8.5 8.5 8.5 8.5 8.5 8.5 8.5 7.0 17.0</th><th>LC 29 2.9 2.9 2.9 2.9 2.9 2.9 2.9 2.9 5.9 5.9 5.9 6.8 1 8.8 1 8.8 1 8.8 1 5.9 5.9 5.9 2.9 2.9 2.9 2.9 2.9 12 2.9 13.8 3.8 3.8 7.6 3.8 7.6 1.7.6 1.7.6</th><th>H H 36 0.0 36 0.0 36 0.0 36 0.0 36 0.0 37 0.0 38 0.0 38 0.0 38 0.0 38 0.0 39 0.0 30 0.0 31 0.0 36 0.0 36 0.0 36 0.0 36 0.0 36 0.0 36 0.0 36 0.0 36 0.0 36 0.0 37 0.0 36 0.0 37 0.0 38 0.0 39 0.0 30 0.0 31 0.0 30 0.0 31 0.0 30 0.0 31 0.0 <tr< th=""><th>c 0.4 0.4 0.4 0.4 0.4 0.4 0.4 0.4 0.4 0.4 0.4 0.7 0.7 0.7 0.7 1.1 1.1 1.1 1.1 1.1 1.1 1.1 1.1 0.7 0.7 0.7 0.7 0.7 0.7 0.7 0.7 0.7 0.7 0.7 0.7 0.7 0.7 0.7 0.4 0.4 0.4 0.5 0.4 0.6 0.4 0.7 0.7 0.4 0.4 0.4 0.4 0.7 0.7 0.8 0.4 0.7 0.7 1.3 1.4 1.47 1.47</th><th>WEL 0.3 3.6 0.3 3.6 0.3 3.6 0.3 3.6 0.3 3.6 0.7 7.2 0.7 7.2 0.7 7.2 1.0 10.7 1.0 10.7 1.0 10.7 1.0 10.7 1.0 10.7 1.0 10.7 1.0 10.7 1.0 10.7 1.0 10.7 1.0 10.7 1.0 10.7 1.0 10.7 1.0 10.7 1.0 10.7 1.0 10.7
 1.0 10.7 0.7 7.2 0.7 7.2 0.3 3.6 0.3 3.6 0.3 3.6 0.3 3.6 0.2 9.6 2.0 9.6 2.0</th><th>WH WIC WIC 436 4 4 4 4 4 4 4 4 4 4 4 4 4 4 4 4 4 4</th><th>WEH Off 3 0.6 3.3 0.6 3.3 0.6 6.6 1.3 3.6 6.6 3.6 1.3 6.6 1.3 6.6 1.3 6.6 1.3 9.7 9.9 9.9 1.9 9.9 1.9 9.9 1.9 9.9 1.9 9.9 1.9 9.9 1.9 1.9 1.9 1.9 1.9 1.9 1.9 1.9 1.9 1.9 1.9 1.9 1.9 1.9 1.9 1.9 1.9 1.9 1.9 1.9 1.9 1.9 1.9 1.9 1.9 1.9 1.9 1.9 1.0 1.0 1.0 1.1 1.1 </th><th>VEC WHC 11 11 11 11 11 11 11 11 11 11 11 11 11 11 12 12 22 22 23 2 32 2 32 2 32 2 32 2 32 2 32 2 32 2 32 2 32 2 32 2 32 2 32 2 32 2 32 2 23 2 24 2 25 2 26 3 86 3 86 3 86 3 86 3 86 3 86 3</th><th>Lett 0 29 0 29 0 29 0 29 0 29 0 29 0 59 0 59 88 8 9 88 8 8 9 88 8 8 9 88 8 8 0 59 88 8 0 59 88 8 0 59 88 8 10 59 8 8 10 59 8 8 10 59 8 8 10 59 9 8 10 50 9 9 8 11 8 1 8 1 11 8 5 1 70 11 10 10 10 1</th><th>EC 1 3.8 3.8 3.8 3.8 3.8 3.8 3.8 3.8 3.8 3.8 3.8 3.8 3.8 3.8 3.8 3.8 3.8 3.8 3.8 3.8 3.8 3.8 11.3 11.3 11.3 11.3 11.3 11.3 11.3 11.3 11.3 11.3 11.3 11.3 11.3 11.3 11.3 11.3 11.3 11.3 11.3 11.3 11.3 11.3 11.3 11.3 12.0 12.0 12.0 12.0 12.0 12.0 12.0 12.0 12.0 12.0 12.0 12.0 12.0 12.0 12.0 12.0 12.0 12.0</th><th>HC 8 3.66 3.66 3.66 3.67 7.2 7.2 7.2 7.2 1.08 10.8 10.8 10.8 10.8 10.8 10.8 10.8</th><th>Hec W 44
0.4
0.4
0.4
0.4
0.4
0.4
0.4
0</th><th>LEH W
3.6
3.6
3.6
3.6
3.6
3.6
7.2
7.2
10.7
10.7
10.7
10.7
10.7
10.7
10.7
10.7
10.7
10.7
10.7
10.7
10.7
10.7
10.7
10.7
10.7
10.7
10.7
10.7
10.7
10.7
10.7
10.7
10.7
10.7
10.7
10.7
10.7
10.7
10.7
10.7
10.7
10.7
10.7
10.7
10.7
10.7
10.7
10.7
10.7
10.7
10.7
10.7
10.7
10.7
10.7
10.7
10.7
10.7
10.7
10.7
10.7
10.7
10.7
10.7
10.7
10.7
10.7
10.7
10.7
10.7
10.7
10.7
10.7
10.7
10.7
10.7
10.7
10.7
10.7
10.7
10.7
10.7
10.7
10.7
10.7
10.7
10.7
10.7
10.7
10.7
10.7
10.7
10.7
10.7
10.7
10.7
10.7
10.7
10.7
10.7
10.7
10.7
10.7
10.7
10.7
10.7
10.7
10.7
10.7
10.7
10.7
10.7
10.7
10.7
10.7
10.7
10.7
10.7
10.7
10.7
10.7
10.7
10.7
10.7
10.7
10.7
10.7
10.7
10.7
10.7
10.7
10.7
10.7
10.7
10.7
10.7
10.7
10.7
10.7
10.7
10.7
10.7
10.7
10.7
10.7
10.7
10.7
10.7
10.7
10.7
10.7
10.7
10.7
10.7
10.7
10.7
10.7
10.7
10.7
10.7
10.7
10.7
10.7
10.7
10.7
10.7
10.7
10.7
10.7
10.7
10.7
10.7
10.7
10.7
10.7
10.7
10.7
10.7
10.7
10.7
10.7
10.7
10.7
10.7
10.7
10.7
10.7
10.7
10.7
10.7
10.7
10.7
10.7
10.7
10.7
10.7
10.7
10.7
10.7
10.7
10.7
10.7
10.7
10.7
10.7
10.7
10.7
10.7
10.7
10.7
10.7
10.7
10.7
10.7
10.7
10.7
10.7
10.7
10.7
10.7
10.7
10.7
10.7
10.7
10.7
10.7
10.7
10.7
10.7
10.7
10.7
10.7
10.7
10.7
10.7
10.7
10.7
10.7
10.7
10.7
10.7
10.7
10.7
10.7
10.7
10.7
10.7
10.7
10.7
10.7
10.7
10.7
10.7
10.7
10.7
10.7
10.7
10.7
10.7
10.7
10.7
10.7
10.7
10.7
10.7
10.7
10.7
10.7
10.7
10.7
10.7
10.7
10.7
10.7
10.7
10.7
10.7
10.7
10.7
10.7
10.7
10.7
10.7
10.7
10.7
10.7
10.7
10.7
10.7
10.7
10.7
10.7
10.7
10.7
10.7
10.7
10.7
10.7
10.7
10.7
10.7
10.7
10.7
10.7
10.7
10.7
10.7
10.7
10.7
10.7
10.7
10.7
10.7
10.7
10.7
10.7
10.7
10.7
10.7
10.7
10.7
10.7
10.7
10.7
10.7
10.7
10.7
10.7
10.7
10.7
10.7
10.7
10.7
10.7
10.7
10.7
10.7
10.7
10.7
10.7
10.7
1</th><th>ALEC V 4.5 4.5 4.5 4.5 4.5 4.5 4.5 4.5 4.5 4.5 4.5 4.5 4.5 4.5 4.5 4.5 4.5 4.5 9.0 9.0 9.0</th><th>NULLC V 4.3 4.3 4.3 4.3 4.3 4.3 4.3 4.3 4.3 4.3 4.3 4.3 4.3 4.3 4.3 4.3 4.3 4.3 4.3 4.3 4.3 4.3 8.6 6 12.9 12.9 12.9 12.9 12.9 12.9 12.9 12.9 12.9 12.9 12.9 12.9 12.9 12.9 12.9 12.9 12.9 12.9 12.9 12.9 12.9 12.9 8.6 6 8.6 6 8.6 8.6 4.3 3 2.9 7.5 7.5 7.5 7.5 15.1 15.1 15.1</th><th>VEHC II
1.1
1.1
1.1
1.1
1.1
1.1
1.1
1</th><th>HC W
3.8
3.8
3.8
3.8
3.8
3.8
3.8
3.8</th><th>EHC 4.5 4.5 4.5 9.0 9.0 9.13.5 13.3 13.3 13.3 13.3 13.3 13.3 13.3 13.3 13.3 13.3 13.3 13.3 13.3 13.3 13.3 13.3 13.3 13.3 13.3 </th></tr<></th></tr<></th>
 | perdays
1081.1
2
W
0.6.6
0.6.6
0.6.6
0.6.6
0.6.6
0.6.6
0.6.6
1.3
1.3
1.3
1.3
1.3
1.3
1.3
1.3
1.3
1.3 | 45.05 4 2 8 2.9 0.0 2.9 0.0 2.9 0.0 2.9 0.0 2.9 0.0 3.9 0.0 5.9 0.0 8.8 0 8.8 0 8.8 0 8.8 0 8.8 0 8.8 0 8.8 0 8.8 0 8.8 0 8.8 0 8.8 0 8.8 0 8.8 0 8.8 0 8.8 0 9.9 0 2.9 0 4.4dmin plus fo 0 3.8 -0 3.8 -0 3.8 -0 3.8 -0 7.6 1

 | table bequired: S 4 S 4 S 0 0 0

 | 6 WL WL 3 0.3 3.66 0.3 3.66 0.3 3.66 0.3 3.66 0.7 7.22 0.7 7.22 1.0 10.7 1.0 10.7 1.0 10.7 1.0 10.7 1.0 10.7 1.0 10.7 1.0 10.7 1.0 10.7 1.0 10.7 1.0 10.7 1.0 10.7 1.0 10.7 1.0 10.7 1.0 10.7 0.3 3.66 0.3 3.66 0.3 3.66 0.3 3.66 0.3 3.66 0.3 3.66 0.3 3.66 0.3 3.66 0.3 3.62 0.4 4.9 2.0 4.49 <tr< th=""><th>0.6
0.6
0.6
1.3
1.3
1.3
1.3
1.9
1.9
1.9
1.9
1.9
1.9
1.9
1.9
1.9
1.9</th><th>WC 06 10 06 10 06 10 13 20 13 20 14 29 19 29 19 29 19 29 19 29 13 20 14 21 15 20 16 21 17 21 18 20 19 29 10 21 11 20 12 21 13 20 14 31 15 20 16 10 17 31 18 30 19 29 10 31 11 31 12 61 13 31 14 31 15 31 32 61</th><th>LE LP 2.9 2.9 2.9 2.9 5.9 5.9 5.9 5.9 8.8 8.8 8.5 9.9 2.9 2.9 2.9 2.9 8.5 8.5 8.5 8.5 8.5 8.5 8.5 8.5 8.5 7.0 17.0</th><th>LC 29 2.9 2.9 2.9 2.9 2.9 2.9 2.9 2.9 5.9 5.9 5.9 6.8 1 8.8 1 8.8 1 8.8 1 5.9 5.9 5.9 2.9 2.9 2.9 2.9 2.9 12 2.9 13.8 3.8 3.8 7.6 3.8 7.6 1.7.6 1.7.6</th><th>H H 36 0.0 36 0.0 36 0.0 36 0.0 36 0.0 37 0.0 38 0.0 38 0.0 38 0.0 38 0.0 39 0.0 30 0.0 31 0.0 36 0.0 36 0.0 36 0.0 36 0.0 36 0.0 36 0.0 36 0.0 36 0.0 36 0.0 37 0.0 36 0.0 37 0.0 38 0.0 39 0.0 30 0.0 31 0.0 30 0.0 31 0.0 30 0.0 31 0.0 <tr< th=""><th>c 0.4 0.4 0.4 0.4 0.4 0.4 0.4 0.4 0.4 0.4 0.4 0.7 0.7 0.7 0.7 1.1 1.1 1.1 1.1 1.1 1.1 1.1 1.1 0.7 0.7 0.7 0.7 0.7 0.7 0.7 0.7 0.7 0.7 0.7 0.7 0.7 0.7 0.7 0.4 0.4 0.4 0.5 0.4 0.6 0.4 0.7 0.7 0.4 0.4 0.4 0.4 0.7 0.7 0.8 0.4 0.7 0.7 1.3 1.4 1.47 1.47</th><th>WEL 0.3 3.6 0.3 3.6 0.3 3.6
0.3 3.6 0.3 3.6 0.7 7.2 0.7 7.2 0.7 7.2 1.0 10.7 1.0 10.7 1.0 10.7 1.0 10.7 1.0 10.7 1.0 10.7 1.0 10.7 1.0 10.7 1.0 10.7 1.0 10.7 1.0 10.7 1.0 10.7 1.0 10.7 1.0 10.7 1.0 10.7 1.0 10.7 0.7 7.2 0.7 7.2 0.3 3.6 0.3 3.6 0.3 3.6 0.3 3.6 0.2 9.6 2.0 9.6 2.0</th><th>WH WIC WIC 436 4 4 4 4 4 4 4 4 4 4 4 4 4 4 4 4 4 4</th><th>WEH Off 3 0.6 3.3 0.6 3.3 0.6 6.6 1.3 3.6 6.6 3.6 1.3 6.6 1.3 6.6 1.3 6.6 1.3 9.7 9.9 9.9 1.9 9.9 1.9 9.9 1.9 9.9 1.9 9.9 1.9 9.9 1.9 1.9 1.9 1.9 1.9 1.9 1.9 1.9 1.9 1.9 1.9 1.9 1.9 1.9 1.9 1.9 1.9 1.9 1.9 1.9 1.9 1.9 1.9 1.9 1.9 1.9 1.9 1.9 1.0 1.0 1.0 1.1 1.1 </th><th>VEC WHC 11 11 11 11 11 11 11 11 11 11 11 11 11 11 12 12 22 22 23 2 32 2 32 2 32 2 32 2 32 2 32 2 32 2 32 2 32 2 32 2 32 2 32 2 32 2 32 2 23 2 24 2 25 2 26 3 86 3 86 3 86 3 86 3 86 3 86 3</th><th>Lett 0 29 0 29 0 29 0 29 0 29 0 29 0 59 0 59 88 8 9 88 8 8 9 88 8 8 9 88 8 8 0 59 88 8 0 59 88 8 0 59 88 8 10 59 8 8 10 59 8 8 10 59 8 8 10 59 9 8 10 50 9 9 8 11 8 1 8 1 11 8 5 1 70 11 10 10 10 1</th><th>EC 1 3.8 3.8 3.8 3.8 3.8 3.8 3.8 3.8 3.8 3.8 3.8 3.8 3.8 3.8 3.8 3.8 3.8 3.8 3.8 3.8 3.8 3.8 11.3 11.3 11.3 11.3 11.3 11.3 11.3 11.3 11.3 11.3 11.3 11.3 11.3 11.3 11.3 11.3 11.3 11.3 11.3 11.3 11.3 11.3 11.3 11.3 12.0 12.0 12.0 12.0 12.0 12.0 12.0 12.0 12.0 12.0 12.0 12.0 12.0 12.0 12.0 12.0 12.0 12.0</th><th>HC 8 3.66 3.66 3.66 3.67 7.2 7.2 7.2 7.2 1.08 10.8 10.8 10.8 10.8 10.8 10.8 10.8</th><th>Hec W 44
0.4
0.4
0.4
0.4
0.4
0.4
0.4
0</th><th>LEH W
3.6
3.6
3.6
3.6
3.6
3.6
7.2
7.2
10.7
10.7
10.7
10.7
10.7
10.7
10.7
10.7
10.7
10.7
10.7
10.7
10.7
10.7
10.7
10.7
10.7
10.7
10.7
10.7
10.7
10.7
10.7
10.7
10.7
10.7
10.7
10.7
10.7
10.7
10.7
10.7
10.7
10.7
10.7
10.7
10.7
10.7
10.7
10.7
10.7
10.7
10.7
10.7
10.7
10.7
10.7
10.7
10.7
10.7
10.7
10.7
10.7
10.7
10.7
10.7
10.7
10.7
10.7
10.7
10.7
10.7
10.7
10.7
10.7
10.7
10.7
10.7
10.7
10.7
10.7
10.7
10.7
10.7
10.7
10.7
10.7
10.7
10.7
10.7
10.7
10.7
10.7
10.7
10.7
10.7
10.7
10.7
10.7
10.7
10.7
10.7
10.7
10.7
10.7
10.7
10.7
10.7
10.7
10.7
10.7
10.7
10.7
10.7
10.7
10.7
10.7
10.7
10.7
10.7
10.7
10.7
10.7
10.7
10.7
10.7
10.7
10.7
10.7
10.7
10.7
10.7
10.7
10.7
10.7
10.7
10.7
10.7
10.7
10.7
10.7
10.7
10.7
10.7
10.7
10.7
10.7
10.7
10.7
10.7
10.7
10.7
10.7
10.7
10.7
10.7
10.7
10.7
10.7
10.7
10.7
10.7
10.7
10.7
10.7
10.7
10.7
10.7
10.7
10.7
10.7
10.7
10.7
10.7
10.7
10.7
10.7
10.7
10.7
10.7
10.7
10.7
10.7
10.7
10.7
10.7
10.7
10.7
10.7
10.7
10.7
10.7
10.7
10.7
10.7
10.7
10.7
10.7
10.7
10.7
10.7
10.7
10.7
10.7
10.7
10.7
10.7
10.7
10.7
10.7
10.7
10.7
10.7
10.7
10.7
10.7
10.7
10.7
10.7
10.7
10.7
10.7
10.7
10.7
10.7
10.7
10.7
10.7
10.7
10.7
10.7
10.7
10.7
10.7
10.7
10.7
10.7
10.7
10.7
10.7
10.7
10.7
10.7
10.7
10.7
10.7
10.7
10.7
10.7
10.7
10.7
10.7
10.7
10.7
10.7
10.7
10.7
10.7
10.7
10.7
10.7
10.7
10.7
10.7
10.7
10.7
10.7
10.7
10.7
10.7
10.7
10.7
10.7
10.7
10.7
10.7
10.7
10.7
10.7
10.7
10.7
10.7
10.7
10.7
10.7
10.7
10.7
10.7
10.7
10.7
10.7
10.7
10.7
10.7
10.7
10.7
10.7
10.7
10.7
10.7
10.7
10.7
10.7
10.7
10.7
10.7
10.7
10.7
10.7
10.7
10.7
10.7
10.7
10.7
10.7
10.7
10.7
10.7
10.7
10.7
10.7
10.7
10.7
10.7
10.7
10.7
10.7
10.7
10.7
10.7
10.7
10.7
10.7
10.7
10.7
10.7
10.7
10.7
10.7
10.7
10.7
10.7
10.7
1</th><th>ALEC V 4.5 4.5 4.5 4.5 4.5 4.5 4.5 4.5 4.5 4.5 4.5 4.5 4.5 4.5 4.5 4.5 4.5 4.5 9.0 9.0 9.0</th><th>NULLC V 4.3 4.3 4.3 4.3 4.3 4.3 4.3 4.3 4.3 4.3 4.3 4.3 4.3 4.3 4.3 4.3 4.3 4.3 4.3 4.3 4.3 4.3 8.6 6 12.9 12.9 12.9 12.9 12.9 12.9 12.9 12.9 12.9 12.9 12.9 12.9 12.9 12.9 12.9 12.9 12.9 12.9 12.9 12.9 12.9 12.9 8.6 6 8.6 6 8.6 8.6 4.3 3 2.9 7.5 7.5 7.5 7.5 15.1 15.1 15.1</th><th>VEHC II
1.1
1.1
1.1
1.1
1.1
1.1
1.1
1</th><th>HC W
3.8
3.8
3.8
3.8
3.8
3.8
3.8
3.8</th><th>EHC 4.5 4.5 4.5 9.0 9.0 9.13.5 13.3 13.3 13.3 13.3 13.3 13.3 13.3 13.3 13.3 13.3
 13.3 13.3 13.3 13.3 13.3 13.3 13.3 13.3 13.3 </th></tr<></th></tr<> | 0.6
0.6
0.6
1.3
1.3
1.3
1.3
1.9
1.9
1.9
1.9
1.9
1.9
1.9
1.9
1.9
1.9 | WC 06 10 06 10 06 10 13 20 13 20 14 29 19 29 19 29 19 29 19 29 13 20 14 21 15 20 16 21 17 21 18 20 19 29 10 21 11 20 12 21 13 20 14 31 15 20 16 10 17 31 18 30 19 29 10 31 11 31 12 61 13 31 14 31 15 31 32 61
 | LE LP
2.9 2.9 2.9 2.9 5.9 5.9 5.9 5.9 8.8 8.8 8.5 9.9 2.9 2.9 2.9 2.9 8.5 8.5 8.5 8.5 8.5 8.5 8.5 8.5 8.5 7.0 17.0 | LC 29 2.9 2.9 2.9 2.9 2.9 2.9 2.9 2.9 5.9 5.9 5.9 6.8 1 8.8 1 8.8 1 8.8 1 5.9 5.9 5.9 2.9 2.9 2.9 2.9 2.9 12 2.9 13.8 3.8 3.8 7.6 3.8 7.6 1.7.6 1.7.6
 | H H 36 0.0 36 0.0 36 0.0 36 0.0 36 0.0 37 0.0 38 0.0 38 0.0 38 0.0 38 0.0 39 0.0 30 0.0 31 0.0 36 0.0 36 0.0 36 0.0 36 0.0 36 0.0 36 0.0 36 0.0 36 0.0 36 0.0 37 0.0 36 0.0 37 0.0 38 0.0 39 0.0 30 0.0 31 0.0 30 0.0 31 0.0 30 0.0 31 0.0 <tr< th=""><th>c 0.4 0.4 0.4 0.4 0.4 0.4 0.4 0.4 0.4 0.4 0.4 0.7 0.7 0.7 0.7 1.1 1.1 1.1 1.1 1.1 1.1 1.1 1.1 0.7 0.7 0.7 0.7 0.7 0.7 0.7 0.7 0.7 0.7 0.7 0.7 0.7 0.7 0.7 0.4 0.4 0.4 0.5 0.4 0.6 0.4 0.7 0.7 0.4 0.4 0.4 0.4 0.7 0.7 0.8 0.4 0.7 0.7 1.3 1.4 1.47 1.47</th><th>WEL 0.3 3.6 0.3 3.6 0.3 3.6 0.3 3.6 0.3 3.6 0.7 7.2 0.7 7.2 0.7 7.2 1.0 10.7 1.0 10.7 1.0
10.7 1.0 10.7 1.0 10.7 1.0 10.7 1.0 10.7 1.0 10.7 1.0 10.7 1.0 10.7 1.0 10.7 1.0 10.7 1.0 10.7 1.0 10.7 1.0 10.7 1.0 10.7 0.7 7.2 0.7 7.2 0.3 3.6 0.3 3.6 0.3 3.6 0.3 3.6 0.2 9.6 2.0 9.6 2.0</th><th>WH WIC WIC 436 4 4 4 4 4 4 4 4 4 4 4 4 4 4 4 4 4 4</th><th>WEH Off 3 0.6 3.3 0.6 3.3 0.6 6.6 1.3 3.6 6.6 3.6 1.3 6.6 1.3 6.6 1.3 6.6 1.3 9.7 9.9 9.9 1.9 9.9 1.9 9.9 1.9 9.9 1.9 9.9 1.9 9.9 1.9 1.9 1.9 1.9 1.9 1.9 1.9 1.9 1.9 1.9 1.9 1.9 1.9 1.9 1.9 1.9 1.9 1.9 1.9 1.9 1.9 1.9 1.9 1.9 1.9 1.9 1.9 1.9 1.0 1.0 1.0 1.1 1.1 </th><th>VEC WHC 11 11 11 11 11 11 11 11 11 11 11 11 11 11 12 12 22 22 23 2 32 2 32 2 32 2 32 2 32 2 32 2 32 2 32 2 32 2 32 2 32 2 32 2 32 2 32 2 23 2 24 2 25 2 26 3 86 3 86 3 86 3 86 3 86 3 86 3</th><th>Lett 0 29 0 29 0 29 0 29 0 29 0 29 0 59 0 59 88 8 9 88 8 8 9 88 8 8 9 88 8 8 0 59 88 8 0 59 88 8 0 59 88 8 10 59 8 8 10 59 8 8 10 59 8 8 10 59 9 8 10 50 9 9 8 11 8 1 8 1 11 8 5 1 70 11 10 10 10 1</th><th>EC 1 3.8 3.8 3.8 3.8 3.8 3.8 3.8 3.8 3.8 3.8 3.8 3.8 3.8 3.8 3.8 3.8 3.8 3.8 3.8 3.8 3.8 3.8 11.3 11.3 11.3 11.3 11.3 11.3 11.3 11.3 11.3 11.3 11.3 11.3 11.3 11.3 11.3 11.3 11.3 11.3 11.3 11.3 11.3 11.3 11.3 11.3 12.0 12.0 12.0 12.0 12.0 12.0 12.0 12.0 12.0 12.0 12.0 12.0 12.0 12.0 12.0 12.0 12.0 12.0</th><th>HC 8 3.66 3.66 3.66 3.67 7.2 7.2 7.2 7.2 1.08 10.8 10.8 10.8 10.8 10.8 10.8 10.8</th><th>Hec W 44
0.4
0.4
0.4
0.4
0.4
0.4
0.4
0</th><th>LEH W
3.6
3.6
3.6
3.6
3.6
3.6
7.2
7.2
10.7
10.7
10.7
10.7
10.7
10.7
10.7
10.7
10.7
10.7
10.7
10.7
10.7
10.7
10.7
10.7
10.7
10.7
10.7
10.7
10.7
10.7
10.7
10.7
10.7
10.7
10.7
10.7
10.7
10.7
10.7
10.7
10.7
10.7
10.7
10.7
10.7
10.7
10.7
10.7
10.7
10.7
10.7
10.7
10.7
10.7
10.7
10.7
10.7
10.7
10.7
10.7
10.7
10.7
10.7
10.7
10.7
10.7
10.7
10.7
10.7
10.7
10.7
10.7
10.7
10.7
10.7
10.7
10.7
10.7
10.7
10.7
10.7
10.7
10.7
10.7
10.7
10.7
10.7
10.7
10.7
10.7
10.7
10.7
10.7
10.7
10.7
10.7
10.7
10.7
10.7
10.7
10.7
10.7
10.7
10.7
10.7
10.7
10.7
10.7
10.7
10.7
10.7
10.7
10.7
10.7
10.7
10.7
10.7
10.7
10.7
10.7
10.7
10.7
10.7
10.7
10.7
10.7
10.7
10.7
10.7
10.7
10.7
10.7
10.7
10.7
10.7
10.7
10.7
10.7
10.7
10.7
10.7
10.7
10.7
10.7
10.7
10.7
10.7
10.7
10.7
10.7
10.7
10.7
10.7
10.7
10.7
10.7
10.7
10.7
10.7
10.7
10.7
10.7
10.7
10.7
10.7
10.7
10.7
10.7
10.7
10.7
10.7
10.7
10.7
10.7
10.7
10.7
10.7
10.7
10.7
10.7
10.7
10.7
10.7
10.7
10.7
10.7
10.7
10.7
10.7
10.7
10.7
10.7
10.7
10.7
10.7
10.7
10.7
10.7
10.7
10.7
10.7
10.7
10.7
10.7
10.7
10.7
10.7
10.7
10.7
10.7
10.7
10.7
10.7
10.7
10.7
10.7
10.7
10.7
10.7
10.7
10.7
10.7
10.7
10.7
10.7
10.7
10.7
10.7
10.7
10.7
10.7
10.7
10.7
10.7
10.7
10.7
10.7
10.7
10.7
10.7
10.7
10.7
10.7
10.7
10.7
10.7
10.7
10.7
10.7
10.7
10.7
10.7
10.7
10.7
10.7
10.7
10.7
10.7
10.7
10.7
10.7
10.7
10.7
10.7
10.7
10.7
10.7
10.7
10.7
10.7
10.7
10.7
10.7
10.7
10.7
10.7
10.7
10.7
10.7
10.7
10.7
10.7
10.7
10.7
10.7
10.7
10.7
10.7
10.7
10.7
10.7
10.7
10.7
10.7
10.7
10.7
10.7
10.7
10.7
10.7
10.7
10.7
10.7
10.7
10.7
10.7
10.7
10.7
10.7
10.7
10.7
10.7
10.7
10.7
10.7
10.7
10.7
10.7
10.7
10.7
10.7
10.7
10.7
10.7
10.7
10.7
10.7
10.7
10.7
10.7
10.7
10.7
10.7
10.7
10.7
10.7
10.7
10.7
10.7
10.7
10.7
1</th><th>ALEC V 4.5 4.5 4.5 4.5 4.5 4.5 4.5 4.5 4.5 4.5 4.5 4.5 4.5 4.5 4.5 4.5 4.5 4.5 9.0 9.0 9.0</th><th>NULLC V 4.3 4.3 4.3 4.3 4.3 4.3 4.3 4.3 4.3 4.3 4.3 4.3 4.3 4.3 4.3 4.3 4.3 4.3 4.3 4.3 4.3 4.3 8.6 6 12.9 12.9 12.9 12.9 12.9 12.9 12.9 12.9 12.9 12.9 12.9 12.9 12.9 12.9 12.9 12.9 12.9 12.9 12.9 12.9 12.9 12.9 8.6 6 8.6 6 8.6 8.6 4.3 3 2.9 7.5 7.5 7.5 7.5 15.1 15.1 15.1</th><th>VEHC II
1.1
1.1
1.1
1.1
1.1
1.1
1.1
1</th><th>HC W
3.8
3.8
3.8
3.8
3.8
3.8
3.8
3.8</th><th>EHC 4.5 4.5 4.5 9.0 9.0 9.13.5 13.3 13.3 13.3 13.3 13.3 13.3 13.3 13.3 13.3 13.3 13.3 13.3 13.3 13.3 13.3 13.3 13.3 13.3 13.3 </th></tr<>
 | c 0.4 0.4 0.4 0.4 0.4 0.4 0.4 0.4 0.4 0.4 0.4 0.7 0.7 0.7 0.7 1.1 1.1 1.1 1.1 1.1 1.1 1.1 1.1 0.7 0.7 0.7 0.7 0.7 0.7 0.7 0.7 0.7 0.7 0.7 0.7 0.7 0.7 0.7 0.4 0.4 0.4 0.5 0.4 0.6 0.4 0.7 0.7 0.4 0.4 0.4 0.4 0.7 0.7 0.8 0.4 0.7 0.7 1.3 1.4 1.47 1.47
 | WEL 0.3 3.6 0.3 3.6 0.3 3.6 0.3 3.6 0.3 3.6 0.7 7.2 0.7 7.2 0.7 7.2 1.0 10.7 1.0 10.7 1.0 10.7 1.0 10.7 1.0 10.7 1.0 10.7 1.0 10.7 1.0 10.7 1.0 10.7 1.0 10.7 1.0 10.7 1.0 10.7 1.0 10.7 1.0 10.7 1.0 10.7 1.0 10.7 0.7 7.2 0.7 7.2 0.3 3.6 0.3 3.6 0.3 3.6 0.3 3.6 0.2 9.6 2.0 9.6 2.0
 | WH WIC WIC 436 4 4 4 4 4 4 4 4 4 4 4 4 4 4 4 4 4 4
 | WEH Off 3 0.6 3.3 0.6 3.3 0.6 6.6 1.3 3.6 6.6 3.6 1.3 6.6 1.3 6.6 1.3 6.6 1.3 9.7 9.9 9.9 1.9 9.9 1.9 9.9 1.9 9.9 1.9 9.9 1.9 9.9 1.9 1.9 1.9 1.9 1.9 1.9 1.9 1.9 1.9 1.9 1.9 1.9 1.9 1.9 1.9 1.9 1.9 1.9 1.9 1.9 1.9 1.9 1.9 1.9 1.9 1.9 1.9 1.9 1.0 1.0 1.0 1.1 1.1
 | VEC WHC 11 11 11 11 11 11 11 11 11 11 11 11 11 11 12 12 22 22 23 2 32 2 32 2 32 2 32 2 32 2 32 2 32 2 32 2 32 2 32 2 32 2 32 2 32 2 32 2 23 2 24 2 25 2 26 3 86 3 86 3 86 3 86 3 86 3 86 3
 | Lett 0 29 0 29 0 29 0 29 0 29 0 29 0 59 0 59 88 8 9 88 8 8 9 88 8 8 9 88 8 8 0 59 88 8 0 59 88 8 0 59 88 8 10 59 8 8 10 59 8 8 10 59 8 8 10 59 9 8 10 50 9 9 8 11 8 1 8 1 11 8 5 1 70 11 10 10 10 1 | EC 1 3.8 3.8 3.8 3.8 3.8 3.8 3.8 3.8 3.8 3.8 3.8 3.8 3.8 3.8 3.8 3.8 3.8 3.8 3.8 3.8 3.8 3.8 11.3 11.3 11.3 11.3 11.3 11.3 11.3 11.3 11.3 11.3 11.3 11.3 11.3 11.3 11.3 11.3 11.3 11.3 11.3 11.3 11.3 11.3 11.3 11.3 12.0 12.0 12.0 12.0 12.0 12.0 12.0 12.0 12.0 12.0 12.0 12.0 12.0 12.0 12.0 12.0 12.0 12.0
 | HC 8 3.66 3.66 3.66 3.67 7.2 7.2 7.2 7.2 1.08 10.8 10.8 10.8 10.8 10.8 10.8 10.8 | Hec W 44
0.4
0.4
0.4
0.4
0.4
0.4
0.4
0 | LEH
W
3.6
3.6
3.6
3.6
3.6
3.6
7.2
7.2
10.7
10.7
10.7
10.7
10.7
10.7
10.7
10.7
10.7
10.7
10.7
10.7
10.7
10.7
10.7
10.7
10.7
10.7
10.7
10.7
10.7
10.7
10.7
10.7
10.7
10.7
10.7
10.7
10.7
10.7
10.7
10.7
10.7
10.7
10.7
10.7
10.7
10.7
10.7
10.7
10.7
10.7
10.7
10.7
10.7
10.7
10.7
10.7
10.7
10.7
10.7
10.7
10.7
10.7
10.7
10.7
10.7
10.7
10.7
10.7
10.7
10.7
10.7
10.7
10.7
10.7
10.7
10.7
10.7
10.7
10.7
10.7
10.7
10.7
10.7
10.7
10.7
10.7
10.7
10.7
10.7
10.7
10.7
10.7
10.7
10.7
10.7
10.7
10.7
10.7
10.7
10.7
10.7
10.7
10.7
10.7
10.7
10.7
10.7
10.7
10.7
10.7
10.7
10.7
10.7
10.7
10.7
10.7
10.7
10.7
10.7
10.7
10.7
10.7
10.7
10.7
10.7
10.7
10.7
10.7
10.7
10.7
10.7
10.7
10.7
10.7
10.7
10.7
10.7
10.7
10.7
10.7
10.7
10.7
10.7
10.7
10.7
10.7
10.7
10.7
10.7
10.7
10.7
10.7
10.7
10.7
10.7
10.7
10.7
10.7
10.7
10.7
10.7
10.7
10.7
10.7
10.7
10.7
10.7
10.7
10.7
10.7
10.7
10.7
10.7
10.7
10.7
10.7
10.7
10.7
10.7
10.7
10.7
10.7
10.7
10.7
10.7
10.7
10.7
10.7
10.7
10.7
10.7
10.7
10.7
10.7
10.7
10.7
10.7
10.7
10.7
10.7
10.7
10.7
10.7
10.7
10.7
10.7
10.7
10.7
10.7
10.7
10.7
10.7
10.7
10.7
10.7
10.7
10.7
10.7
10.7
10.7
10.7
10.7
10.7
10.7
10.7
10.7
10.7
10.7
10.7
10.7
10.7
10.7
10.7
10.7
10.7
10.7
10.7
10.7
10.7
10.7
10.7
10.7
10.7
10.7
10.7
10.7
10.7
10.7
10.7
10.7
10.7
10.7
10.7
10.7
10.7
10.7
10.7
10.7
10.7
10.7
10.7
10.7
10.7
10.7
10.7
10.7
10.7
10.7
10.7
10.7
10.7
10.7
10.7
10.7
10.7
10.7
10.7
10.7
10.7
10.7
10.7
10.7
10.7
10.7
10.7
10.7
10.7
10.7
10.7
10.7
10.7
10.7
10.7
10.7
10.7
10.7
10.7
10.7
10.7
10.7
10.7
10.7
10.7
10.7
10.7
10.7
10.7
10.7
10.7
10.7
10.7
10.7
10.7
10.7
10.7
10.7
10.7
10.7
10.7
10.7
10.7
10.7
10.7
10.7
10.7
10.7
10.7
10.7
10.7
10.7
10.7
10.7
10.7
10.7
10.7
10.7
10.7
10.7
10.7
10.7
10.7
1 | ALEC V 4.5 4.5 4.5 4.5 4.5 4.5 4.5 4.5 4.5 4.5 4.5 4.5 4.5 4.5 4.5 4.5 4.5 4.5 9.0 9.0 9.0 | NULLC V 4.3 4.3 4.3 4.3 4.3 4.3 4.3 4.3 4.3 4.3 4.3 4.3 4.3 4.3 4.3 4.3 4.3 4.3 4.3 4.3 4.3 4.3 8.6 6 12.9 12.9 12.9 12.9 12.9 12.9 12.9 12.9 12.9 12.9 12.9 12.9 12.9 12.9 12.9 12.9 12.9 12.9 12.9 12.9 12.9 12.9 8.6 6 8.6 6 8.6 8.6 4.3 3 2.9 7.5 7.5 7.5 7.5 15.1 15.1 15.1
 | VEHC II
1.1
1.1
1.1
1.1
1.1
1.1
1.1
1 | HC W
3.8
3.8
3.8
3.8
3.8
3.8
3.8
3.8 | EHC 4.5 4.5 4.5 9.0 9.0 9.13.5 13.3 13.3 13.3 13.3 13.3 13.3 13.3 13.3 13.3 13.3 13.3 13.3 13.3 13.3 13.3 13.3 13.3 13.3 13.3 |
| i
t | 6 394,600 1 212,52 1 22,52,52 2 22,52,52 3 22,52,52 4 22,52,52 5 22,52,52 5 22,52,52 6 44,00,00 9 45,00,00 0 6,67,67,67 6 6,67,67,67,67,67,66 9 45,00,00 0 45,00,00 1 45,00,00 2 22,52,52 4 22,52,52 7 145,53 1 71,72,73 1 71,72,57,71,72,57 5 143,53 9 143,53 9 143,53 9 143,53

 | perdays
1081.1
2
W
0.66
0.66
0.66
0.66
0.66
1.3
1.3
1.3
1.9
1.9
1.9
1.9
1.9
1.9
1.9
1.9 | 45.05 4 3 E 2.9 0 2.9 10 2.9 10 2.9 10 5.9 10 5.9 10 5.9 10 8.8 10 8.8 10 8.8 10 8.8 10 8.8 10 9.9 10 9.9 10 9.9 10 9.9 10 9.9 10 9.9 10 9.9 10 9.9 10 10.3 10 11.4 10 7.6 11.4 7.6 11.4

 | tt bub equivelation bub equivelation 4 5 4 6 0 0

 | 6 VUL WL 3 0.3 3.6 0.3 3.6 0.3 3.6 0.3 3.6 0.7 7.2 0.7 7.2 0.7 7.2 1.0 10.7 1.0 10.7 1.0 10.7 1.0 10.7 1.0 10.7 1.0 10.7 1.0 10.7 1.0 10.7 1.0 10.7 1.0 10.7 1.0 10.7 2.0.7 7.2 0.3 3.6 0.3 3.6 0.3 3.6 0.3 3.6 0.3 3.6 0.3 3.6 0.3 3.6 0.3 3.6 0.3 3.6 0.3 4.9 2.0 4.9 2.0 4.9 2.

 | 0.6
0.6
0.6
1.3
1.3
1.3
1.3
1.9
1.9
1.9
1.9
1.9
1.9
1.9
1.9
1.9
1.9 | WC IU 06 1.0 1.0 0.6 1.0 1.0 0.6 1.0 1.0 1.3 2.0 1.0 1.3 2.0 1.0 1.3 2.0 1.0 1.3 2.0 1.0 1.4 2.1 2.9 1.5 2.0 1.3 1.6 1.0 2.9 1.3 2.0 1.3 1.3 2.0 1.3 1.3 2.0 1.3 1.3 2.0 1.1 1.3 2.0 1.1 1.3 2.0 1.1 1.3 2.0 1.1 1.1 3.1 1.1 1.1 3.1 1.1 1.1 3.1 1.1 1.2 4.1 2.2
 | IE I I
 I | ICC 29 29 29 29 29 50 50 50 <th>H H 36 0.0 36 0.0 36 0.0 36 0.0 36 0.0 72 0.0 72 0.0 8 0.0 8 0.0 8 0.0 8 0.0 9 0.0 10 0.0</th> <th>c 0.4 0.4 0.4 0.4 0.4 0.4 0.4 0.4 0.4 0.4 0.7 0.7 1 1.1 1.1 1.1 1.1 1.1 1.1 1.1 1.1 1.1 1.1 1.1 1.1 1.1 1.1 1.1 1.1 1.1 1.1 1.1 1.1 1.2 1.1 1.3 1.1 1.4 1.1 1.5 0.7 0.7 0.7 0.7 0.7 0.4 0.4 0.4 0.4 0.4 0.4 1.1 1.1 1.2 1.1 1.3 0.4 0.4 0.4 0.4 0.4 1.3 1.3 1.4 1.3 1.5</th> <th>WEE 0.3 3.6 0.3 3.6 0.3 3.6 0.3 3.6 0.3 3.6 0.3 3.6 0.7 7.2 0.7 7.2 0.7 7.2 1.0 10.7 1.0 10.7 1.0 10.7 1.0 10.7 1.0 0.7 0.7 7.2 0.3 3.6 0.3 3.6 0.3 3.6 0.3 3.6 0.3 3.6 0.3 3.6 0.3 3.6 0.3 3.6 0.3 3.6 0.3 3.6 0.3 3.6 0.3 3.6 0.3 3.6 0.3 3.6 0.3 3.6 0.3 3.6 0.3 3.6 0.3 3.6<th>WH WIC 3.6 -4 3.6 -4 3.6 -4 3.6 -4 3.6 -4 3.6 -4 3.6 -4 3.6 -4 3.6 -4 3.6 -4 3.6 -4 7.2 8 7.2 10.7 10.7 12 10.7 12 10.7 12 10.7 12 10.7 12 10.7 12 10.7 12 10.7 12 10.7 12 10.7 12 10.7 12 10.7 12 10.7 12 10.7 12 10.7 12 10.7 12 10.7 12 10.7 12 10.7 12 10.7 1</th><th>WEH Off 3 0.6 3.3 0.6 3.3 0.6 6.6 1.3 6.6 1.3 6.6 1.3 6.6 1.3 6.6 1.3 6.6 1.3 6.6 1.3 7.7 7.8 7.8 7.9 9.9 1.9 9.9 1.9 9.9 1.9 9.9 1.9 9.8 1.3 6.6 1.3 6.6 1.3 7.5 5.8 7.5 5.8 7.5 5.8 7.5 5.8 7.5 5.8 7.5 5.8 7.5 5.8 7.5 5.8 7.5 5.8 7.5 5.8 7.5 5.8 7.5 5.8 8.1 1.16.6</th><th>VEC WHC 1.1 1.1 1.1 1.1 1.1 1.1 1.1 1.1 1.1 1.1 1.1 1.1 1.1 1.1 1.1 1.1 1.1 1.1 1.1 1.1 1.2 2.2 2.2 2.2 2.2 2.2 3.2 2.2 3.2 2.2 3.2 2.2 2.2 2.2 2.2 2.2 2.2 2.2 2.2 2.2 2.2 2.2 2.2 2.2 2.2 2.2 2.2 2.2 2.2 2.2 2.2 2.2 2.2 2.2 2.2 2.2 2.2 2.2 2.2 2.2 2.2 2.2 2.2 2.2 3.8.6</th><th>ICH IC 0 20 0 20 0 20 0 20 0 20 0 20 0 20 0 50</th><th>EC L 3.8 3.8 3.8 3.8 3.8 3.8 3.8 3.8 3.8 3.8 3.8 3.8 3.8 3.8 3.8 3.8 3.8 3.8 3.8 3.8 11.3 11.3 11.3 11.3 11.3 11.3 11.3 3.8 3.8 3.8 3.8 3.8 3.8 3.8 2.4 1.2 2.0 1.20 12.0 1.20 2.4.1 2.4.1</th><th>HC 6
3.66
3.66
3.66
3.66
7.22
7.22
7.22
7.22
7.22
7.22
7.23
7.24
7.24
7.25
7.2
7.22
7.22
7.22
7.22
7.22
7.22</th><th>Hec w 4 4 4 4 4 4 4 4 4 4 4 4 4 4 4 4 4 4</th><th>LEH W
3.6
3.6
3.6
3.6
7.2
7.2
7.2
10.7
10.7
10.7
10.7
10.7
10.7
10.7
10.7</th><th>ALEC V 4.5 4.5 4.5 4.5 4.5 4.5 4.5 4.5 4.5 3.5 13.5 13.5
13.5 13.5 13.5 13.5 13.5 13.5 13.5 13.5 13.5 13.5 13.5 13.5 13.5 13.5 13.5 13.5 13.5 13.5 13.5 13.5 13.5 13.5 13.5 13.5 13.5 13.5 13.3 13.3 13.3 13.3 26.6 26.6 26.6 26.6</th><th>NUHC V 4.3 4.3 4.3 4.3 4.3 4.3 4.3 4.3 4.3 4.3 4.3 4.3 4.3 4.3 4.3 4.3 4.3 4.3 4.3 4.3 4.3 12.9 12.9 12.9</th><th>VEHC II
1.1
1.1
1.1
1.1
1.1
1.1
1.1
1</th><th>HC WI
3.8
3.8
3.8
3.8
3.8
3.8
3.8
7.5
7.5
7.5
7.5
11.3
11.3
11.3
11.3
11.3
11.3
11.3
11.3
11.3
11.3
11.3
11.3
11.3
11.3
11.3
11.3
11.3
11.3
11.3
11.3
11.3
11.3
11.3
11.3
11.3
11.3
11.3
11.3
11.3
11.3
11.3
11.3
11.3
11.3
11.3
11.3
11.3
11.3
11.3
11.3
11.3
11.3
11.3
11.3
11.3
11.3
11.3
11.3
11.3
11.3
11.3
11.3
11.3
11.3
11.3
11.3
11.3
11.3
11.3
11.3
11.3
11.3
11.3
11.3
11.3
11.3
11.3
11.3
11.3
11.3
11.3
11.3
11.3
11.3
11.3
11.3
11.3
11.3
11.3
11.3
11.3
11.3
11.3
11.3
11.3
11.3
11.3
11.3
11.3
11.3
11.3
11.3
11.3
11.3
11.3
11.3
11.3
11.3
11.3
11.3
11.3
11.3
11.3
11.3
11.3
11.3
11.3
11.3
11.3
11.3
11.3
11.3
11.3
11.3
11.3
11.3
11.3
11.3
11.3
11.3
11.3
11.3
11.3
11.3
11.3
11.3
12.0
12.0
12.0
12.0
12.0
12.0
12.0
12.0
12.0
12.0
12.0
12.0
12.0
12.0
12.0
12.0
12.0
12.0
12.0
12.0
12.0
12.0
12.0
12.0
12.0
12.0
12.0
12.0
12.0
12.0
12.0
12.0
12.0
12.0
12.0
12.0
12.0
12.0
12.0
12.0
12.0
12.0
12.0
12.0
12.0
12.0
12.0
12.0
12.0
12.0
12.0
12.0
12.0
12.0
12.0
12.0
12.0
12.0
12.0
12.0
12.0
12.0
13.0
13.0
13.0
13.0
13.0
13.0
13.0
13.0
13.0
13.0
13.0
13.0
13.0
13.0
13.0
13.0
13.0
13.0
13.0
13.0
13.0
13.0
13.0
13.0
13.0
13.0
13.0
13.0
13.0
13.0
13.0
13.0
13.0
13.0
13.0
13.0
13.0
13.0
13.0
13.0
13.0
13.0
13.0
13.0
13.0
13.0
13.0
13.0
13.0
13.0
13.0
13.0
13.0
13.0
13.0
13.0
13.0
13.0
13.0
13.0
13.0
13.0
13.0
13.0
13.0
13.0
13.0
13.0
13.0
13.0
13.0
13.0
13.0
13.0
13.0
13.0
13.0
13.0
13.0
13.0
13.0
13.0
13.0
13.0
13.0
13.0
13.0
13.0
13.0
13.0
13.0
13.0
13.0
13.0
13.0
13.0
13.0
13.0
13.0
13.0
13.0
13.0
13.0
13.0
13.0
13.0
13.0
13.0
13.0
13.0
13.0
13.0
13.0
13.0
13.0
13.0
13.0
13.0
13.0
13.0
13.0
13.0
13.0
13.0
13.0
13.0
13.0
13.0
13.0
13.0
13.0
13.0
13.0
13.0
13.0
13.0
13.0
13.0
13.0
13.0
13.0
13.0
13.0</th><th>LEHC
4.5
4.5
4.5
4.5
9.0
9.0
9.0
9.0
9.0
9.0
9.0
9.0
9.0
9.0</th></th> | H H 36 0.0 36 0.0 36 0.0 36 0.0 36 0.0 72 0.0 72 0.0 8 0.0 8 0.0 8 0.0 8 0.0 9 0.0 10 0.0

 | c 0.4 0.4 0.4 0.4 0.4 0.4 0.4 0.4 0.4 0.4 0.7 0.7 1 1.1 1.1 1.1 1.1 1.1 1.1 1.1 1.1 1.1 1.1 1.1 1.1 1.1 1.1 1.1 1.1 1.1 1.1 1.1 1.1 1.2 1.1 1.3 1.1 1.4 1.1 1.5 0.7 0.7 0.7 0.7 0.7 0.4 0.4 0.4 0.4 0.4 0.4 1.1 1.1 1.2 1.1 1.3 0.4 0.4 0.4 0.4 0.4 1.3 1.3 1.4 1.3 1.5
 | WEE 0.3 3.6 0.3 3.6 0.3 3.6 0.3 3.6 0.3 3.6 0.3 3.6 0.7 7.2 0.7 7.2 0.7 7.2 1.0 10.7 1.0 10.7 1.0 10.7 1.0 10.7 1.0 0.7 0.7 7.2 0.3 3.6 0.3 3.6 0.3 3.6 0.3 3.6 0.3 3.6 0.3 3.6 0.3 3.6 0.3 3.6 0.3 3.6 0.3 3.6 0.3 3.6 0.3 3.6 0.3 3.6 0.3 3.6 0.3 3.6 0.3 3.6 0.3 3.6 0.3 3.6 <th>WH WIC 3.6 -4 3.6 -4 3.6 -4 3.6 -4 3.6 -4 3.6 -4 3.6 -4 3.6 -4 3.6 -4 3.6 -4 3.6 -4 7.2 8 7.2 10.7 10.7 12 10.7 12 10.7 12 10.7 12 10.7 12 10.7 12 10.7 12 10.7 12 10.7 12 10.7 12 10.7 12 10.7 12 10.7 12 10.7 12 10.7 12 10.7 12 10.7 12 10.7 12 10.7 12 10.7 1</th> <th>WEH Off 3 0.6 3.3 0.6 3.3 0.6 6.6 1.3 6.6 1.3 6.6 1.3 6.6 1.3 6.6 1.3 6.6 1.3 6.6 1.3 7.7 7.8 7.8 7.9 9.9 1.9 9.9 1.9 9.9 1.9 9.9 1.9 9.8 1.3 6.6 1.3 6.6 1.3 7.5 5.8 7.5 5.8 7.5 5.8 7.5 5.8 7.5 5.8 7.5 5.8 7.5 5.8 7.5 5.8 7.5 5.8 7.5 5.8 7.5 5.8 7.5 5.8 8.1 1.16.6</th> <th>VEC WHC 1.1 1.1 1.1 1.1 1.1 1.1 1.1 1.1 1.1 1.1 1.1 1.1 1.1 1.1 1.1 1.1 1.1 1.1 1.1 1.1 1.2 2.2 2.2 2.2 2.2 2.2 3.2 2.2 3.2 2.2 3.2 2.2 2.2 2.2 2.2 2.2 2.2 2.2 2.2 2.2 2.2 2.2 2.2 2.2 2.2 2.2 2.2 2.2 2.2 2.2 2.2 2.2 2.2 2.2 2.2 2.2 2.2 2.2 2.2 2.2 2.2 2.2 2.2 2.2 3.8.6</th> <th>ICH IC 0 20 0 20 0 20 0 20 0 20 0 20 0 20 0 50</th> <th>EC L 3.8 3.8 3.8 3.8 3.8 3.8 3.8 3.8 3.8 3.8 3.8 3.8 3.8 3.8 3.8 3.8 3.8 3.8 3.8 3.8 11.3 11.3 11.3 11.3 11.3 11.3 11.3 3.8 3.8 3.8 3.8 3.8 3.8 3.8 2.4 1.2 2.0 1.20 12.0 1.20 2.4.1 2.4.1</th> <th>HC 6
3.66
3.66
3.66
3.66
7.22
7.22
7.22
7.22
7.22
7.22
7.23
7.24
7.24
7.25
7.2
7.22
7.22
7.22
7.22
7.22
7.22</th> <th>Hec w 4 4 4 4 4 4 4 4 4 4 4 4 4 4 4 4 4 4</th> <th>LEH W
3.6
3.6
3.6
3.6
7.2
7.2
7.2
10.7
10.7
10.7
10.7
10.7
10.7
10.7
10.7</th> <th>ALEC V 4.5 4.5 4.5 4.5 4.5 4.5 4.5 4.5 4.5 3.5 13.5 13.5 13.5 13.5 13.5 13.5 13.5 13.5 13.5 13.5 13.5 13.5 13.5 13.5 13.5
 13.5 13.5 13.5 13.5 13.5 13.5 13.5 13.5 13.5 13.5 13.5 13.5 13.5 13.3 13.3 13.3 13.3 26.6 26.6 26.6 26.6</th> <th>NUHC V 4.3 4.3 4.3 4.3 4.3 4.3 4.3 4.3 4.3 4.3 4.3 4.3 4.3 4.3 4.3 4.3 4.3 4.3 4.3 4.3 4.3 12.9 12.9 12.9</th> <th>VEHC II
1.1
1.1
1.1
1.1
1.1
1.1
1.1
1</th> <th>HC WI
3.8
3.8
3.8
3.8
3.8
3.8
3.8
7.5
7.5
7.5
7.5
11.3
11.3
11.3
11.3
11.3
11.3
11.3
11.3
11.3
11.3
11.3
11.3
11.3
11.3
11.3
11.3
11.3
11.3
11.3
11.3
11.3
11.3
11.3
11.3
11.3
11.3
11.3
11.3
11.3
11.3
11.3
11.3
11.3
11.3
11.3
11.3
11.3
11.3
11.3
11.3
11.3
11.3
11.3
11.3
11.3
11.3
11.3
11.3
11.3
11.3
11.3
11.3
11.3
11.3
11.3
11.3
11.3
11.3
11.3
11.3
11.3
11.3
11.3
11.3
11.3
11.3
11.3
11.3
11.3
11.3
11.3
11.3
11.3
11.3
11.3
11.3
11.3
11.3
11.3
11.3
11.3
11.3
11.3
11.3
11.3
11.3
11.3
11.3
11.3
11.3
11.3
11.3
11.3
11.3
11.3
11.3
11.3
11.3
11.3
11.3
11.3
11.3
11.3
11.3
11.3
11.3
11.3
11.3
11.3
11.3
11.3
11.3
11.3
11.3
11.3
11.3
11.3
11.3
11.3
11.3
11.3
11.3
11.3
11.3
11.3
11.3
12.0
12.0
12.0
12.0
12.0
12.0
12.0
12.0
12.0
12.0
12.0
12.0
12.0
12.0
12.0
12.0
12.0
12.0
12.0
12.0
12.0
12.0
12.0
12.0
12.0
12.0
12.0
12.0
12.0
12.0
12.0
12.0
12.0
12.0
12.0
12.0
12.0
12.0
12.0
12.0
12.0
12.0
12.0
12.0
12.0
12.0
12.0
12.0
12.0
12.0
12.0
12.0
12.0
12.0
12.0
12.0
12.0
12.0
12.0
12.0
12.0
12.0
13.0
13.0
13.0
13.0
13.0
13.0
13.0
13.0
13.0
13.0
13.0
13.0
13.0
13.0
13.0
13.0
13.0
13.0
13.0
13.0
13.0
13.0
13.0
13.0
13.0
13.0
13.0
13.0
13.0
13.0
13.0
13.0
13.0
13.0
13.0
13.0
13.0
13.0
13.0
13.0
13.0
13.0
13.0
13.0
13.0
13.0
13.0
13.0
13.0
13.0
13.0
13.0
13.0
13.0
13.0
13.0
13.0
13.0
13.0
13.0
13.0
13.0
13.0
13.0
13.0
13.0
13.0
13.0
13.0
13.0
13.0
13.0
13.0
13.0
13.0
13.0
13.0
13.0
13.0
13.0
13.0
13.0
13.0
13.0
13.0
13.0
13.0
13.0
13.0
13.0
13.0
13.0
13.0
13.0
13.0
13.0
13.0
13.0
13.0
13.0
13.0
13.0
13.0
13.0
13.0
13.0
13.0
13.0
13.0
13.0
13.0
13.0
13.0
13.0
13.0
13.0
13.0
13.0
13.0
13.0
13.0
13.0
13.0
13.0
13.0
13.0
13.0
13.0
13.0
13.0
13.0
13.0
13.0
13.0
13.0
13.0
13.0
13.0
13.0
13.0
13.0
13.0
13.0</th> <th>LEHC
4.5
4.5
4.5
4.5
9.0
9.0
9.0
9.0
9.0
9.0
9.0
9.0
9.0
9.0</th> | WH WIC 3.6 -4 3.6 -4 3.6 -4 3.6 -4 3.6 -4 3.6 -4 3.6 -4 3.6 -4 3.6 -4 3.6 -4 3.6 -4 7.2 8 7.2 10.7 10.7 12 10.7 12 10.7 12 10.7 12 10.7 12 10.7 12 10.7 12 10.7 12 10.7 12 10.7 12 10.7 12 10.7 12 10.7 12 10.7 12 10.7 12 10.7 12 10.7 12 10.7 12 10.7 12 10.7 1
 | WEH Off 3 0.6 3.3 0.6 3.3 0.6 6.6 1.3 6.6 1.3 6.6 1.3 6.6 1.3 6.6 1.3 6.6 1.3 6.6 1.3 7.7 7.8 7.8 7.9 9.9 1.9 9.9 1.9 9.9 1.9 9.9 1.9 9.8 1.3 6.6 1.3 6.6 1.3 7.5 5.8 7.5 5.8 7.5 5.8 7.5 5.8 7.5 5.8 7.5 5.8 7.5 5.8 7.5 5.8 7.5 5.8 7.5 5.8 7.5 5.8 7.5 5.8 8.1 1.16.6
 | VEC WHC 1.1 1.1 1.1 1.1 1.1 1.1 1.1 1.1 1.1 1.1 1.1 1.1 1.1 1.1 1.1 1.1 1.1 1.1 1.1 1.1 1.2 2.2 2.2 2.2 2.2 2.2 3.2 2.2 3.2 2.2 3.2 2.2 2.2 2.2 2.2 2.2 2.2 2.2 2.2 2.2 2.2 2.2 2.2 2.2 2.2 2.2 2.2 2.2 2.2 2.2 2.2 2.2 2.2 2.2 2.2 2.2 2.2 2.2 2.2 2.2 2.2 2.2 2.2 2.2 3.8.6
 | ICH IC 0 20 0 20 0 20 0 20 0 20 0 20 0 20 0 50 | EC L 3.8 3.8 3.8 3.8 3.8 3.8 3.8 3.8 3.8 3.8 3.8 3.8 3.8 3.8 3.8 3.8 3.8 3.8 3.8 3.8 11.3 11.3 11.3 11.3 11.3 11.3 11.3 3.8 3.8 3.8 3.8 3.8 3.8 3.8 2.4 1.2 2.0 1.20 12.0 1.20 2.4.1 2.4.1
 | HC 6
3.66
3.66
3.66
3.66
7.22
7.22
7.22
7.22
7.22
7.22
7.23
7.24
7.24
7.25
7.2
7.22
7.22
7.22
7.22
7.22
7.22 | Hec w 4 4 4 4 4 4 4 4 4 4 4 4 4 4 4 4 4 4 | LEH W
3.6
3.6
3.6
3.6
7.2
7.2
7.2
10.7
10.7
10.7
10.7
10.7
10.7
10.7
10.7
 | ALEC V 4.5 4.5 4.5 4.5 4.5 4.5 4.5 4.5 4.5 3.5 13.5 13.5 13.5 13.5 13.5 13.5 13.5 13.5 13.5 13.5 13.5 13.5 13.5 13.5 13.5 13.5 13.5 13.5 13.5 13.5 13.5 13.5 13.5 13.5 13.5 13.5 13.5 13.5 13.3 13.3 13.3 13.3 26.6 26.6 26.6 26.6 | NUHC V 4.3 4.3 4.3 4.3 4.3 4.3 4.3 4.3 4.3 4.3 4.3 4.3 4.3 4.3 4.3 4.3 4.3 4.3 4.3 4.3 4.3 12.9 12.9 12.9
 | VEHC II
1.1
1.1
1.1
1.1
1.1
1.1
1.1
1 | HC WI
3.8
3.8
3.8
3.8
3.8
3.8
3.8
7.5
7.5
7.5
7.5
11.3
11.3
11.3
11.3
11.3
11.3
11.3
11.3
11.3
11.3
11.3
11.3
11.3
11.3
11.3
11.3
11.3
11.3
11.3
11.3
11.3
11.3
11.3
11.3
11.3
11.3
11.3
11.3
11.3
11.3
11.3
11.3
11.3
11.3
11.3
11.3
11.3
11.3
11.3
11.3
11.3
11.3
11.3
11.3
11.3
11.3
11.3
11.3
11.3
11.3
11.3
11.3
11.3
11.3
11.3
11.3
11.3
11.3
11.3
11.3
11.3
11.3
11.3
11.3
11.3
11.3
11.3
11.3
11.3
11.3
11.3
11.3
11.3
11.3
11.3
11.3
11.3
11.3
11.3
11.3
11.3
11.3
11.3
11.3
11.3
11.3
11.3
11.3
11.3
11.3
11.3
11.3
11.3
11.3
11.3
11.3
11.3
11.3
11.3
11.3
11.3
11.3
11.3
11.3
11.3
11.3
11.3
11.3
11.3
11.3
11.3
11.3
11.3
11.3
11.3
11.3
11.3
11.3
11.3
11.3
11.3
11.3
11.3
11.3
11.3
11.3
12.0
12.0
12.0
12.0
12.0
12.0
12.0
12.0
12.0
12.0
12.0
12.0
12.0
12.0
12.0
12.0
12.0
12.0
12.0
12.0
12.0
12.0
12.0
12.0
12.0
12.0
12.0
12.0
12.0
12.0
12.0
12.0
12.0
12.0
12.0
12.0
12.0
12.0
12.0
12.0
12.0
12.0
12.0
12.0
12.0
12.0
12.0
12.0
12.0
12.0
12.0
12.0
12.0
12.0
12.0
12.0
12.0
12.0
12.0
12.0
12.0
12.0
13.0
13.0
13.0
13.0
13.0
13.0
13.0
13.0
13.0
13.0
13.0
13.0
13.0
13.0
13.0
13.0
13.0
13.0
13.0
13.0
13.0
13.0
13.0
13.0
13.0
13.0
13.0
13.0
13.0
13.0
13.0
13.0
13.0
13.0
13.0
13.0
13.0
13.0
13.0
13.0
13.0
13.0
13.0
13.0
13.0
13.0
13.0
13.0
13.0
13.0
13.0
13.0
13.0
13.0
13.0
13.0
13.0
13.0
13.0
13.0
13.0
13.0
13.0
13.0
13.0
13.0
13.0
13.0
13.0
13.0
13.0
13.0
13.0
13.0
13.0
13.0
13.0
13.0
13.0
13.0
13.0
13.0
13.0
13.0
13.0
13.0
13.0
13.0
13.0
13.0
13.0
13.0
13.0
13.0
13.0
13.0
13.0
13.0
13.0
13.0
13.0
13.0
13.0
13.0
13.0
13.0
13.0
13.0
13.0
13.0
13.0
13.0
13.0
13.0
13.0
13.0
13.0
13.0
13.0
13.0
13.0
13.0
13.0
13.0
13.0
13.0
13.0
13.0
13.0
13.0
13.0
13.0
13.0
13.0
13.0
13.0
13.0
13.0
13.0
13.0
13.0
13.0
13.0 | LEHC
4.5
4.5
4.5
4.5
9.0
9.0
9.0
9.0
9.0
9.0
9.0
9.0
9.0
9.0 |
| i
t
3
3
3
3
3
3
3
3
3
3
3
3
3
3
3
3
3
3 | 6 394,600 1 22.52 1 22.52 2 22.52 3 22.52 4 22.55 5 22.52 5 22.52 6 45.00 9 45.00 0 6.67.67 6 6.67.67 6 6.67.66 9 45.00 0 45.00 1 45.02 2 6.67.67 6 6.67.67 7 6.67.67 9 45.00 1 45.02 2 25.52 2 22.52 3 22.52 4 22.52 1 1.25.77.37 1 1.25.77.37 5 1.43.53 9 1.43.53 1 21.52.52 2 215.52 2 215.52

 | perdays
1081.1
2
W
0.66
0.66
0.66
0.66
0.66
1.3
1.3
1.3
1.3
1.9
1.9
1.9
1.9
1.9
1.9
1.9
1.9 | 45.05 4 3 E 2.9 0 2.9 10 2.9 10 2.9 10 2.9 10 3.9 10 5.9 10 5.9 10 8.8 10 8.8 10 8.8 10 8.8 10 9.9 10 4.40min pluster 10 2.9 10 3.8 - 3.8 - 3.8 - 3.8 - 7.6 - 7.6 - 7.6 - 7.6 - 7.6 - 7.6 - 7.6 - 7.6 - 7.6 - 7.6 - 7.6 - 7.6 - 7.6 - 11.

 | tt bub equivelation bub equivelation 4 5 4 6 0 0

 | 6 7.2 WL 3 3.6 3.3 3.6 3.3 3.6 3.4 3.6 3.7 7.2 7.7 7.2 7.7 7.2 7.7 7.2 7.7 7.2 7.7 7.2 7.7 7.0 10.7 10.0 10.7 1.0 10.7 1.0 10.7 1.0 10.7 7.2 7.7 7.2 7.7 7.2 7.7 7.2 7.7 7.2 3.3 3.6 3.3 3.6 3.3 3.6 3.3 3.6 3.3 3.6 3.3 3.6 3.3 3.6 3.3 3.6 3.3 3.6 3.3 3.6 3.3 3.6 3.3 3.6 3.3 3.6 3.3 3.6 3.3 3.6 3.3 3.6 3.3 3.6 3.3 3.6 3.3 3.6 3.5 3.6 3.5 3.6 3.5 3.6 3.5 3.6 3.5 3.6 3.5 3.5 3.5 3.5 3.5

 | 0.6
0.6
0.6
1.3
1.3
1.3
1.3
1.9
1.9
1.9
1.9
1.9
1.9
1.9
1.9
1.9
1.9 | WC ID 06 1.0 1.0 0.6 1.0 1.0 0.6 1.0 1.0 1.3 2.0 1.0 1.3 2.0 1.0 1.3 2.0 1.0 1.3 2.0 1.0 1.4 2.0 1.0 1.5 2.0 1.0 1.6 1.0 2.9 1.7 2.9 1.0 1.8 2.0 1.0 0.6 1.0 0.6 0.6 1.0 0.0 0.6 1.0 0.0 0.6 1.0 0.0 0.6 1.0 0.0 0.6 1.0 0.0 0.1 3.1 1.0 1.1 3.1 1.1 1.1 3.1 1.1 1.1 3.1 1.1 1.2 6.1 2.2 2.2 6.1 2.2 <
 | $\begin{array}{c c c c
c c c c c c c c c c c c c c c $ | ICC 29 29 29 29 29 29 29 50 50 50 51 50 52 50 53 50 53 50 53 50 53 50 54 50 53 50 <th>H BI 36 0.0 36 0.0 36 0.0 36 0.0 36 0.0 72 0.0 72 0.0 72 0.0 8 0.0 8 0.0 9 0.0 10 0.0 1</th> <th>c e de 0.4 0.4 0.4 0.4 0.4 0.4 0.4 0.4 0.4 0.4 0.4 0.4 0.7 0.7 0.7 0.7 0.7 1.1 1.1 1.1 1.1 1.1 0.7 0.7 0.7 0.7 0.7 0.7 0.7 0.7 0.7 0.7 0.4 0.7 0.7 0.7 0.7 0.7 0.7 0.7 0.7 0.7 0.7 0.7 0.7 0.7 0.7 0.4 0.8 0.4 0.4 0.7 0.7 0.7 0.7 0.7 0.7 0.8 0.4 0.4 0.4 0.4 0.4 0.4 0.4 0.4 0.4 0.4 0.4 0.5 0.4 0.4</th> <th>WEE 0.3 3.6 0.3 3.6 0.3 3.6 0.3 3.6 0.3 3.6 0.3 3.6 0.3 3.6 0.7 7.2 0.7 7.2 0.7 7.2 1.0 0.07 1.0 0.10.7 1.0 0.10.7 1.0 0.10.7 7.2 0.3 0.7 7.2 0.7 7.2 0.7 7.2 0.7 7.2 0.3 3.6 0.3 3.6 0.3 3.6 0.3 3.6 0.3 3.6 0.3 3.6 0.3 3.6 0.3 3.6 0.2 9.6 2.0 9.6 2.0 9.6 3.9 19.2 3.9 19.2 3.9 <t< th=""><th>WLH WLC 3.6 -4 3.6 -4 3.6 -4 3.6 -4 3.6 -4 3.6 -4 3.6 -4 3.6 -4 3.6 -4 3.6 -4 3.6 -4 7.2 8 7.2 8 10.7 12 10.7 12 10.7 12 10.7 12 10.7 12 10.7 12 10.7 12 10.7 12 7.2 8 7.2 8 7.2 8 7.2 8 7.2 8 7.2 8 7.2 8 7.2 8 7.2 8 7.2 8 7.2 8 9.8 12</th><th>WEH Off 3 0.6 3.3 0.6 3.3 0.6 6.6 1.3 6.6 1.3 6.6 1.3 6.6 1.3 6.6 1.3 6.6 1.3 6.6 1.3 6.6 1.3 6.6 1.3 6.7 1.9 9.9 1.9 9.9 1.9 9.9 1.9 9.0 1.9 9.1 1.9 9.2 1.9 9.4 1.9 9.5 1.8 6.6 1.3 8.6 1.3 8.6 1.3 9.6 1.3 9.7 5.8 8.13 0.6 1.3 0.6 1.3 0.6 1.3 1.6 1.5 1.1 1.6 1.5 1.1</th><th>VMEC WHC 1.1 1.1 1.1 1.1 1.1 1.1 1.1 1.1 1.1 1.1 1.1 1.1 1.1 1.1 1.1 1.1 1.1 1.1 1.1 1.1 1.1 1.1 1.1 1.1 1.1 1.1 2.2 2.2 2.2 2.2 2.2 2.2 2.2 2.2 2.2 2.2 2.2 2.2 2.2 2.2 2.2 2.2 2.2 2.2 2.2 2.2 2.2 2.2 2.2 2.2 2.2 2.2 2.2 2.2 2.2 2.2 2.2 2.2 2.2 2.2 2.2 2.2 2.2 2.2 2.2</th><th>IcH - W 0 20 0 20 20 0 20 20 0 20 20 0 20 20 0 20 50 0 50 50 0 50 59 0 59 8.8 0 59 8.8 0 59 8.8 0 59 8.8 0 59 8.8 0 59 8.8 1 8.5 59 0 59 8.8 1 8.5 59 1 8.5 1 1 8.5 1 1 8.5 1 1 170 1 1 170 1 1 170 1 1 170 1 1 170 1</th><th>EC L L
3.8 &
3.8 &
3</th><th>HC [] [] [] [] [] [] [] [] [] [</th><th>HC W 4
0.4
0.4
0.4
0.4
0.4
0.4
0.4
0.4
0.4
0.</th><th>LEH W
3.6
3.6
3.6
3.6
3.6
3.6
3.6
7.2
7.2
7.2
7.2
10.7
10.7
10.7
10.7
10.7
10.7
10.7
10.7</th><th>ALEC V 4.5 4.5 4.5 4.5 4.5 4.5 4.5 4.5 4.5 4.5 4.5 4.5 4.5 4.5 4.5 4.5 4.5 4.5 4.5 4.5 13.5 13.5 13.5 13.5 13.5 13.5 13.5 13.5 13.5 13.5 13.5 13.5 13.5 13.5 13.5 13.5 13.3 13.3 13.3 13.3 13.3 13.3 13.3 13.3 13.3 13.3
 13.3 13.3 13.3 13.3 13.3 13.3 13.3 13.3 13.3 13.3 13.3 13.3 13.3 13.3 13.3 13.3 13.3 13.3<th>MUHC U
4.3
4.3
4.3
4.3
4.3
4.3
4.3
4.3
4.3
4.3</th><th>VEHC U
1.1
1.1
1.1
1.1
1.1
1.1
1.1
1.</th><th>HC W
38
38
38
38
38
38
38
38
38
38</th><th>EHC
4.5
4.5
4.5
4.5
9.0
9.0
9.0
9.0
9.0
9.0
9.0
9.0
9.0
9.0</th></th></t<></th> | H BI 36 0.0 36 0.0 36 0.0 36 0.0 36 0.0 72 0.0 72 0.0 72 0.0 8 0.0 8 0.0 9 0.0 10 0.0 1
 | c e de 0.4 0.4 0.4 0.4 0.4 0.4 0.4 0.4 0.4 0.4 0.4 0.4 0.7 0.7 0.7 0.7 0.7 1.1 1.1 1.1 1.1 1.1 0.7 0.7 0.7 0.7 0.7 0.7 0.7 0.7 0.7 0.7 0.4 0.7 0.7 0.7 0.7 0.7 0.7 0.7 0.7 0.7 0.7 0.7 0.7 0.7 0.7 0.4 0.8 0.4 0.4 0.7 0.7 0.7 0.7 0.7 0.7 0.8 0.4 0.4 0.4 0.4 0.4 0.4 0.4 0.4 0.4 0.4 0.4 0.5 0.4 0.4

 | WEE 0.3 3.6 0.3 3.6 0.3 3.6 0.3 3.6 0.3 3.6 0.3 3.6 0.3 3.6 0.7 7.2 0.7 7.2 0.7 7.2 1.0 0.07 1.0 0.10.7 1.0 0.10.7 1.0 0.10.7 7.2 0.3 0.7 7.2 0.7 7.2 0.7 7.2 0.7 7.2 0.3 3.6 0.3 3.6 0.3 3.6 0.3 3.6 0.3 3.6 0.3 3.6 0.3 3.6 0.3 3.6 0.2 9.6 2.0 9.6 2.0 9.6 3.9 19.2 3.9 19.2 3.9 <t< th=""><th>WLH WLC 3.6 -4 3.6 -4 3.6 -4 3.6 -4 3.6 -4 3.6 -4 3.6 -4 3.6 -4 3.6 -4 3.6 -4 3.6 -4 7.2 8 7.2 8 10.7 12 10.7 12 10.7 12 10.7 12 10.7 12 10.7 12 10.7 12 10.7 12 7.2 8 7.2 8 7.2 8 7.2 8 7.2 8 7.2 8 7.2 8 7.2 8 7.2 8 7.2 8 7.2 8 9.8 12</th><th>WEH Off 3 0.6 3.3 0.6 3.3 0.6 6.6 1.3 6.6 1.3 6.6 1.3 6.6 1.3 6.6 1.3 6.6 1.3 6.6 1.3 6.6 1.3 6.6 1.3 6.7 1.9 9.9 1.9 9.9 1.9 9.9 1.9 9.0 1.9 9.1 1.9 9.2 1.9 9.4 1.9 9.5 1.8 6.6 1.3 8.6 1.3 8.6 1.3 9.6 1.3 9.7 5.8 8.13 0.6 1.3 0.6 1.3 0.6 1.3 1.6 1.5 1.1 1.6 1.5 1.1</th><th>VMEC WHC 1.1 1.1 1.1 1.1 1.1 1.1 1.1 1.1 1.1 1.1 1.1 1.1 1.1 1.1 1.1 1.1 1.1 1.1 1.1 1.1 1.1 1.1 1.1 1.1 1.1 1.1 2.2 2.2 2.2 2.2 2.2 2.2 2.2 2.2 2.2 2.2 2.2 2.2 2.2 2.2 2.2 2.2 2.2 2.2 2.2 2.2 2.2 2.2 2.2 2.2 2.2 2.2 2.2 2.2 2.2 2.2 2.2 2.2 2.2 2.2 2.2 2.2 2.2 2.2 2.2</th><th>IcH - W 0 20 0 20 20 0 20 20 0 20 20 0 20 20 0 20 50 0 50 50 0 50 59 0 59 8.8 0 59 8.8 0 59 8.8 0 59 8.8 0 59 8.8 0 59 8.8 1 8.5 59 0 59 8.8 1 8.5 59 1 8.5 1 1 8.5 1 1 8.5 1 1 170 1 1 170 1 1 170 1 1 170 1 1 170 1</th><th>EC L L
3.8 &
3.8 &
3</th><th>HC [] [] [] [] [] [] [] [] [] [</th><th>HC W 4
0.4
0.4
0.4
0.4
0.4
0.4
0.4
0.4
0.4
0.</th><th>LEH W
3.6
3.6
3.6
3.6
3.6
3.6
3.6
7.2
7.2
7.2
7.2
10.7
10.7
10.7
10.7
10.7
10.7
10.7
10.7</th><th>ALEC V 4.5 4.5 4.5 4.5 4.5 4.5 4.5 4.5 4.5 4.5 4.5 4.5 4.5 4.5 4.5 4.5 4.5 4.5 4.5 4.5 13.5 13.5 13.5 13.5 13.5 13.5 13.5 13.5 13.5 13.5 13.5 13.5 13.5 13.5 13.5 13.5 13.3 13.3 13.3 13.3 13.3 13.3 13.3 13.3 13.3 13.3 13.3 13.3 13.3 13.3 13.3 13.3 13.3 13.3 13.3 13.3 13.3 13.3 13.3 13.3 13.3 13.3 13.3 13.3<th>MUHC U
4.3
4.3
4.3
4.3
4.3
4.3
4.3
4.3
4.3
4.3</th><th>VEHC U
1.1
1.1
1.1
1.1
1.1
1.1
1.1
1.</th><th>HC W
38
38
38
38
38
38
38
38
38
38</th><th>EHC
4.5
4.5
4.5
4.5
9.0
9.0
9.0
9.0
9.0
9.0
9.0
9.0
9.0
9.0</th></th></t<> | WLH WLC 3.6 -4 3.6 -4 3.6 -4 3.6 -4 3.6 -4 3.6 -4 3.6 -4 3.6 -4 3.6 -4
3.6 -4 3.6 -4 7.2 8 7.2 8 10.7 12 10.7 12 10.7 12 10.7 12 10.7 12 10.7 12 10.7 12 10.7 12 7.2 8 7.2 8 7.2 8 7.2 8 7.2 8 7.2 8 7.2 8 7.2 8 7.2 8 7.2 8 7.2 8 9.8 12
 | WEH Off 3 0.6 3.3 0.6 3.3 0.6 6.6 1.3 6.6 1.3 6.6 1.3 6.6 1.3 6.6 1.3 6.6 1.3 6.6 1.3 6.6 1.3 6.6 1.3 6.7 1.9 9.9 1.9 9.9 1.9 9.9 1.9 9.0 1.9 9.1 1.9 9.2 1.9 9.4 1.9 9.5 1.8 6.6 1.3 8.6 1.3 8.6 1.3 9.6 1.3 9.7 5.8 8.13 0.6 1.3 0.6 1.3 0.6 1.3 1.6 1.5 1.1 1.6 1.5 1.1
 | VMEC WHC 1.1 1.1 1.1 1.1 1.1 1.1 1.1 1.1 1.1 1.1 1.1 1.1 1.1 1.1 1.1 1.1 1.1 1.1 1.1 1.1 1.1 1.1 1.1 1.1 1.1 1.1 2.2 2.2 2.2 2.2 2.2 2.2 2.2 2.2 2.2 2.2 2.2 2.2 2.2 2.2 2.2 2.2 2.2 2.2 2.2 2.2 2.2 2.2 2.2 2.2 2.2 2.2 2.2 2.2 2.2 2.2 2.2 2.2 2.2 2.2 2.2 2.2 2.2 2.2 2.2 | IcH - W 0 20 0 20 20 0 20 20 0 20 20 0 20 20 0 20 50 0 50 50 0 50 59 0 59 8.8 0 59 8.8 0 59 8.8 0 59 8.8 0 59 8.8 0 59 8.8 1 8.5 59 0 59 8.8 1 8.5 59 1 8.5 1 1 8.5 1 1 8.5 1 1 170 1 1 170 1 1 170 1 1 170 1 1 170 1 | EC L L
3.8 &
3.8 &
3
 | HC [] [] [] [] [] [] [] [] [] [| HC W 4
0.4
0.4
0.4
0.4
0.4
0.4
0.4
0.4
0.4
0. | LEH W
3.6
3.6
3.6
3.6
3.6
3.6
3.6
7.2
7.2
7.2
7.2
10.7
10.7
10.7
10.7
10.7
10.7
10.7
10.7
 | ALEC V 4.5 4.5 4.5 4.5 4.5 4.5 4.5 4.5 4.5 4.5 4.5 4.5 4.5 4.5 4.5 4.5 4.5 4.5 4.5 4.5 13.5 13.5 13.5 13.5 13.5 13.5 13.5 13.5 13.5 13.5 13.5 13.5 13.5 13.5 13.5 13.5 13.3 13.3 13.3 13.3 13.3 13.3 13.3 13.3 13.3 13.3 13.3 13.3 13.3 13.3 13.3 13.3 13.3 13.3 13.3 13.3 13.3 13.3 13.3 13.3 13.3 13.3 13.3 13.3 <th>MUHC U
4.3
4.3
4.3
4.3
4.3
4.3
4.3
4.3
4.3
4.3</th> <th>VEHC U
1.1
1.1
1.1
1.1
1.1
1.1
1.1
1.</th> <th>HC W
38
38
38
38
38
38
38
38
38
38</th> <th>EHC
4.5
4.5
4.5
4.5
9.0
9.0
9.0
9.0
9.0
9.0
9.0
9.0
9.0
9.0</th> | MUHC U
4.3
4.3
4.3
4.3
4.3
4.3
4.3
4.3
4.3
4.3
 | VEHC U
1.1
1.1
1.1
1.1
1.1
1.1
1.1
1. | HC W
38
38
38
38
38
38
38
38
38
38 | EHC
4.5
4.5
4.5
4.5
9.0
9.0
9.0
9.0
9.0
9.0
9.0
9.0
9.0
9.0 |
| i
t
1
1
1
1
1
1
1
1
1
1
1
1
1
1
1
1
1
1 | 6 394,600 1 22.53 1 22.52 2 22.52 3 22.52 4 22.52 5 22.52 5 22.52 6 43.03 7 45.03 9 45.03 0 67.66 0 67.66 0 67.66 0 67.66 0 67.66 0 67.66 0 45.00 0 45.00 0 45.00 0 45.00 0 45.00 0 45.00 0 45.00 0 45.00 0 45.00 0 45.00 0 45.00 0 45.00 0 71.77 1,252.773 71.77 1,252.773 71.413.53 0 1,413.53 <t< th=""><th>perdays
1081.1
2
W
0.66
0.66
0.66
0.66
0.66
1.3
1.3
1.3
1.3
1.3
1.3
1.3
1.3</th><th>45.05 4 3 E 2.9 0 2.9 0 2.9 0 2.9 0 2.9 0 5.9 0 5.9 0 8.8 0 8.8 0 8.8 0 8.8 0 8.8 0 8.8 0 8.8 0 8.8 0 9.9 0 2.9 0 4.40min plus fo 3.8 -0 3.8 -0 3.8 -0 3.8 -0 3.8 -0 3.8 -0 3.8 -0 3.8 -0 3.8 -0 3.8 -0 3.8 -0 3.8 -0 1.14 1 1.14 1 1.14</th><th>table bequired. squared. 4 S 4 S 0 0 1 0</th><th>6 WL WL 3 0.3 3.66 0.3 3.66 0.3 3.66 0.3 3.66 0.7 7.22 0.7 7.22 1.0 10.7 2.0 4.9 2.0 4.9</th><th>0.6
0.6
0.6
1.3
1.3
1.3
1.3
1.9
1.9
1.9
1.9
1.9
1.9
1.9
1.9
1.9
1.9</th><th>WC Openation 06 1.0 1.0 06 1.0 1.0 1.3 2.0 1.0 1.3 2.0 1.0 1.4 2.0 2.9 1.5 2.0 2.9 1.6 2.9 2.9 1.7 3.1 2.0 1.8 2.0 2.9 1.9 2.9 1.0 1.3 2.0 1.3 1.3 2.0 1.3 1.3 2.0 1.1 1.3 2.0 1.1 1.3 2.0 1.1 1.3 2.0 1.1 1.3 1.0 1.1 1.1 3.1 3.1 2.2 6.1 3.3 2.2 6.1 3.3 2.2 6.1 3.3 2.2 6.1 3.3 2.3 3.0 2.3</th><th>E E E E E E E E E E E E E E E E E E E</th><th>ICC 2.9 2.9 2.9 2.9 2.9 2.9 5.9 5.9 5.9 5.9 5.8 1 8.8 1 8.8 1 8.8 1 8.8 1 8.8 1 8.8 1 8.8 1 8.8 1 8.8 1 8.8 1 8.8 1 8.8 1 9.9 2.9 9 2.9 12 2.9 13.8 - 14 1 15 - 16 1 17.6 1 17.6 1 11.4 1 11.4 1</th><th>H H 36 0.0 36 0.0 36 0.0 36 0.0 37 0.0 38 0.0 39 0.0 30 0.0 30 0.0 31 0.0 35 0.0 36 0.0 36 0.0 36 0.0 36 0.0 36 0.0 36 0.0 36 0.0 36 0.0 36 0.0 36 0.0 36 0.0 36 0.0 37 0.0 38 0.0 39 0.0 30 0.0 31 0.0 32 0.0 33 0.0 34 0.0 35 0.0 36 0.0 <tr< th=""><th>c 04 04 04 04 04 04 04 04 04 04 04 04 04 04 04 07 07 07 11 11 11 12 11 13 11 14 12 15 07 07 07 08 04 14 12 15 04 16 13 17 14 18 7.3 7.3 7.3 14.7 14.7 14.7 14.7 14.7 22.0 22.0 22.0</th><th>WEL 0.3 3.6 0.3 3.6 0.3 3.6 0.3 3.6 0.3 3.6 0.7 7.2 0.3 3.6 0.3 3.6 0.3 3.6 0.3 3.6 0.2 9.6 2.0 9.6 2.0 9.6 2.0 9.6 2.0 9.6 2.0</th><th>WH WIC 3.6 4 3.6 4 3.6 4 3.6 4 3.6 4 3.6 4 3.6 4 3.6 4 3.6 4
 7.2 8 7.2 8 7.2 8 7.2 8 7.2 8 7.2 8 7.2 8 7.2 8 7.2 8 7.2 8 7.2 8 7.2 8 7.2 8 7.2 8 7.2 8 7.2 8 7.2 8 9 16 9 16 4.9 7 4.9 7 4.9 7 9.8 11 9.8 12 9.8</th><th>WEH Off 3 0.6 4.3 0.6 4.3 0.6 5.6 1.3 6.6 1.3 6.6 1.3 6.6 1.3 6.6 1.3 6.7 1.9 9.9</th><th>VMEC WHC 1.1 1.1 1.1 1.1 1.1 1.1 1.1 1.1 1.1 1.1 1.1 1.1 1.1 1.1 1.1 1.1 1.1 1.1 1.1 1.1 1.2 2 2.2 2.2 2.2</th><th>Leff U 0 2.9 0 2.9 0 2.9 0 2.9 0 2.9 0 2.9 0 2.9 0 5.9 0 5.9 9 8.8 9 8.8 9 8.8 9 8.8 9 8.8 9 8.8 1 8.5 1 8.5 1 8.5 1 8.5 1 8.5 1 8.5 1 8.5 1 8.5 1 8.5 1 8.5 1 8.5 1 8.5 1 8.5 1 8.5 1 8.5 1 7.7 1 7.0 1 7.0 2 <</th><th>EC L 3.8 3.8 3.8 3.8 3.8 3.8 3.8 3.8 3.8 3.8 3.8 3.8 3.8 3.8 3.8 3.8 3.8 3.8 3.8 3.8 11.3 11.3 11.3 11.3 11.3 11.3 11.3 11.3 12.0 12.0 12.0 12.0 12.0 12.0 12.0 12.0 12.0 12.0 12.0 12.0 12.0 12.0 12.0 12.0 12.0 12.0 12.0 12.0 12.0 12.0 12.0 12.0 12.0 12.0 12.0 12.0 12.0 12.0 13.3 13.3 14.1 36.1 36.1 36.1</th><th>HC E 3.6 3.6 3.6 3.6 3.6 7.2 7.2 7.2 7.2 7.2 10.8 10.8 10.8 10.8 10.8 7.2 7.2 7.2 7.2 7.2 7.2 7.2 7.2 7.2 7.2 7.2 7.2 7.2 7.2 7.2 7.2 7.2 7.2 7.2 7.2 7.2 7.2 7.2 7.2 7.2 7.2 7.2 7.2 7.2 7.2 7.2 7.2 7.2 8.6 6.3 6.3 6.3 6.3 6.3 6.3 6.3 6.3 7.7 12.7 7.2 12.7 12.7 12.7 12.7 12.</th><th>He W 4
0.4
0.4
0.4
0.4
0.7
0.7
0.7
0.7
0.7
1.1
1.1
1.1
1.1
1.1
1.1
1.1
1</th><th>LEH W
3.6
3.6
3.6
3.6
3.6
3.6
3.6
3.6</th><th>ALEC V 4.5 4.5 4.5 4.5 4.5 4.5 4.5 4.5 4.5 4.5 4.5 3.5 13.5 13.5 13.5 13.5 13.5 13.5 13.5 13.5 13.5 13.5 13.5 13.5 13.5 13.5 13.5 13.5 13.5 13.5 13.5 13.5 13.5 13.5 13.5 13.5 13.5 13.5 13.3 13.3 13.3 13.3 13.3 13.3 13.3 13.3 13.3 13.3 13.3 13.3 13.3 13.3 13.3 13.3 13.3 13.3 13.3 13.3 13.3 13.3 13.3 13.3 13.3</th><th> MUHC U 4.3 4.4 4.3 4.3 4.4 4.4<th>VEHC U U
1.1
1.1
1.1
1.1
1.1
1.1
1.1
1.</th><th>HC WW 38
38
38
38
38
38
38
38
75
75
75
75
75
75
75
75
75
75
75
75
75</th><th>EHC
4.5
4.5
4.5
4.5
9.0
9.0
9.0
9.0
9.0
9.0
9.0
9.0
9.0
9.0</th></th></tr<></th></t<>
 | perdays
1081.1
2
W
0.66
0.66
0.66
0.66
0.66
1.3
1.3
1.3
1.3
1.3
1.3
1.3
1.3 | 45.05 4 3 E 2.9 0 2.9 0 2.9 0 2.9 0 2.9 0 5.9 0 5.9 0 8.8 0 8.8 0 8.8 0 8.8 0 8.8 0 8.8 0 8.8 0 8.8 0 9.9 0 2.9 0 4.40min plus fo 3.8 -0 3.8 -0 3.8 -0 3.8 -0 3.8 -0 3.8 -0 3.8 -0 3.8 -0 3.8 -0 3.8 -0 3.8 -0 3.8 -0 1.14 1 1.14 1 1.14

 | table bequired. squared. 4 S 4 S 0 0 1 0

 | 6 WL WL 3 0.3 3.66 0.3 3.66 0.3 3.66 0.3 3.66 0.7 7.22 0.7 7.22 1.0 10.7 2.0 4.9 2.0 4.9

 | 0.6
0.6
0.6
1.3
1.3
1.3
1.3
1.9
1.9
1.9
1.9
1.9
1.9
1.9
1.9
1.9
1.9 | WC Openation 06 1.0 1.0 06 1.0 1.0 1.3 2.0 1.0 1.3 2.0 1.0 1.4 2.0 2.9 1.5 2.0 2.9 1.6 2.9 2.9 1.7 3.1 2.0 1.8 2.0 2.9 1.9 2.9 1.0 1.3 2.0 1.3 1.3 2.0 1.3 1.3 2.0 1.1 1.3 2.0 1.1 1.3 2.0 1.1 1.3 2.0 1.1 1.3 1.0 1.1 1.1 3.1 3.1 2.2 6.1 3.3 2.2 6.1 3.3 2.2 6.1 3.3 2.2 6.1 3.3 2.3 3.0 2.3
 | E E E E E E E E E E E E E E E E E E E
 | ICC 2.9 2.9 2.9 2.9 2.9 2.9 5.9 5.9 5.9 5.9 5.8 1 8.8 1 8.8 1 8.8 1 8.8 1 8.8 1 8.8 1 8.8 1 8.8 1 8.8 1 8.8 1 8.8 1 8.8 1 9.9 2.9 9 2.9 12 2.9 13.8 - 14 1 15 - 16 1 17.6 1 17.6 1 11.4 1 11.4 1
 | H H 36 0.0 36 0.0 36 0.0 36 0.0 37 0.0 38 0.0 39 0.0 30 0.0 30 0.0 31 0.0 35 0.0 36 0.0 36 0.0 36 0.0 36 0.0 36 0.0 36 0.0 36 0.0 36 0.0 36 0.0 36 0.0 36 0.0 36 0.0 37 0.0 38 0.0 39 0.0 30 0.0 31 0.0 32 0.0 33 0.0 34 0.0 35 0.0 36 0.0 <tr< th=""><th>c 04 04 04 04 04 04 04 04 04 04 04 04 04 04 04 07 07 07 11 11 11 12 11 13 11 14 12 15 07 07 07 08 04 14 12 15 04 16 13 17 14 18 7.3 7.3 7.3 14.7 14.7 14.7 14.7 14.7 22.0 22.0 22.0</th><th>WEL 0.3 3.6 0.3 3.6 0.3 3.6 0.3 3.6 0.3 3.6 0.7 7.2 0.3 3.6 0.3 3.6 0.3 3.6 0.3 3.6 0.2 9.6 2.0 9.6 2.0 9.6 2.0 9.6 2.0 9.6 2.0</th><th>WH WIC 3.6 4 3.6 4 3.6 4 3.6 4 3.6 4 3.6 4 3.6 4 3.6 4 3.6 4 7.2 8 7.2 8 7.2 8 7.2 8 7.2 8 7.2 8 7.2 8 7.2 8 7.2 8 7.2 8 7.2 8 7.2 8 7.2 8 7.2 8 7.2 8 7.2 8 7.2 8 9 16 9 16 4.9 7 4.9 7
4.9 7 9.8 11 9.8 12 9.8</th><th>WEH Off 3 0.6 4.3 0.6 4.3 0.6 5.6 1.3 6.6 1.3 6.6 1.3 6.6 1.3 6.6 1.3 6.7 1.9 9.9</th><th>VMEC WHC 1.1 1.1 1.1 1.1 1.1 1.1 1.1 1.1 1.1 1.1 1.1 1.1 1.1 1.1 1.1 1.1 1.1 1.1 1.1 1.1 1.2 2 2.2 2.2 2.2</th><th>Leff U 0 2.9 0 2.9 0 2.9 0 2.9 0 2.9 0 2.9 0 2.9 0 5.9 0 5.9 9 8.8 9 8.8 9 8.8 9 8.8 9 8.8 9 8.8 1 8.5 1 8.5 1 8.5 1 8.5 1 8.5 1 8.5 1 8.5 1 8.5 1 8.5 1 8.5 1 8.5 1 8.5 1 8.5 1 8.5 1 8.5 1 7.7 1 7.0 1 7.0 2 <</th><th>EC L 3.8 3.8 3.8 3.8 3.8 3.8 3.8 3.8 3.8 3.8 3.8 3.8 3.8 3.8 3.8 3.8 3.8 3.8 3.8 3.8 11.3 11.3 11.3 11.3 11.3 11.3 11.3 11.3 12.0 12.0 12.0 12.0 12.0 12.0 12.0 12.0 12.0 12.0 12.0 12.0 12.0 12.0 12.0 12.0 12.0 12.0 12.0 12.0 12.0 12.0 12.0 12.0 12.0 12.0 12.0 12.0 12.0 12.0 13.3 13.3 14.1 36.1 36.1 36.1</th><th>HC E 3.6 3.6 3.6 3.6 3.6 7.2 7.2 7.2 7.2 7.2 10.8 10.8 10.8 10.8 10.8 7.2 7.2 7.2 7.2 7.2 7.2 7.2 7.2 7.2 7.2 7.2 7.2 7.2 7.2 7.2 7.2 7.2 7.2 7.2 7.2 7.2 7.2 7.2 7.2 7.2 7.2 7.2 7.2 7.2 7.2 7.2 7.2 7.2 8.6 6.3 6.3 6.3 6.3 6.3 6.3 6.3 6.3 7.7 12.7 7.2 12.7 12.7 12.7 12.7 12.</th><th>He W 4
0.4
0.4
0.4
0.4
0.7
0.7
0.7
0.7
0.7
1.1
1.1
1.1
1.1
1.1
1.1
1.1
1</th><th>LEH W
3.6
3.6
3.6
3.6
3.6
3.6
3.6
3.6</th><th>ALEC V 4.5 4.5 4.5 4.5 4.5 4.5 4.5 4.5 4.5 4.5 4.5 3.5 13.5 13.5 13.5 13.5 13.5 13.5 13.5 13.5 13.5 13.5 13.5 13.5 13.5 13.5 13.5 13.5 13.5 13.5 13.5 13.5 13.5 13.5 13.5 13.5 13.5 13.5 13.3 13.3 13.3 13.3 13.3 13.3 13.3 13.3 13.3 13.3 13.3 13.3 13.3 13.3 13.3 13.3 13.3 13.3 13.3 13.3 13.3 13.3 13.3 13.3 13.3</th><th> MUHC U 4.3 4.4 4.3 4.3 4.4 4.4<th>VEHC U U
1.1
1.1
1.1
1.1
1.1
1.1
1.1
1.</th><th>HC WW 38
38
38
38
38
38
38
38
75
75
75
75
75
75
75
75
75
75
75
75
75</th><th>EHC
4.5
4.5
4.5
4.5
9.0
9.0
9.0
9.0
9.0
9.0
9.0
9.0
9.0
9.0</th></th></tr<> | c 04 04 04 04 04 04 04 04 04 04 04 04 04 04 04 07 07 07 11 11 11 12 11 13 11 14 12 15 07 07 07 08 04 14 12 15 04 16 13 17 14 18 7.3 7.3 7.3 14.7 14.7 14.7 14.7 14.7 22.0 22.0 22.0

 | WEL 0.3 3.6 0.3 3.6 0.3 3.6 0.3 3.6 0.3 3.6 0.7 7.2 0.3 3.6 0.3 3.6 0.3 3.6 0.3 3.6 0.2 9.6 2.0 9.6 2.0 9.6 2.0 9.6 2.0 9.6 2.0
 | WH WIC 3.6 4 3.6 4 3.6 4 3.6 4 3.6 4 3.6 4 3.6 4 3.6 4 3.6 4 7.2 8 7.2 8 7.2 8 7.2 8 7.2 8 7.2 8 7.2 8 7.2 8 7.2 8 7.2 8 7.2 8 7.2 8 7.2 8 7.2 8 7.2 8 7.2 8 7.2 8 9 16 9 16 4.9 7 4.9 7 4.9 7 9.8 11 9.8 12 9.8
 | WEH Off 3 0.6 4.3 0.6 4.3 0.6 5.6 1.3 6.6 1.3 6.6 1.3 6.6 1.3 6.6 1.3 6.7 1.9 9.9
 | VMEC WHC 1.1 1.1 1.1 1.1 1.1 1.1 1.1 1.1 1.1 1.1 1.1 1.1 1.1 1.1 1.1 1.1 1.1 1.1 1.1 1.1 1.2 2 2.2 2.2 2.2 | Leff U 0 2.9 0 2.9 0 2.9 0 2.9 0 2.9 0 2.9 0 2.9 0 5.9 0 5.9 9 8.8 9 8.8 9 8.8 9 8.8 9 8.8 9 8.8 1 8.5 1 8.5 1 8.5 1 8.5 1 8.5 1 8.5 1 8.5 1 8.5 1 8.5 1 8.5 1 8.5 1 8.5 1 8.5 1 8.5 1 8.5 1 7.7 1 7.0 1 7.0 2 <
 | EC L 3.8 3.8 3.8 3.8 3.8 3.8 3.8 3.8 3.8 3.8 3.8 3.8 3.8 3.8 3.8 3.8 3.8 3.8 3.8 3.8 11.3 11.3 11.3 11.3 11.3 11.3 11.3 11.3 12.0 12.0 12.0 12.0 12.0 12.0 12.0 12.0 12.0 12.0 12.0 12.0 12.0 12.0 12.0 12.0 12.0 12.0 12.0 12.0 12.0 12.0 12.0 12.0 12.0 12.0 12.0 12.0 12.0 12.0 13.3 13.3 14.1 36.1 36.1 36.1
 | HC E 3.6 3.6 3.6 3.6 3.6 7.2 7.2 7.2 7.2 7.2 10.8 10.8 10.8 10.8 10.8 7.2 7.2 7.2 7.2 7.2 7.2 7.2 7.2 7.2 7.2 7.2 7.2 7.2 7.2 7.2 7.2 7.2 7.2 7.2 7.2 7.2 7.2 7.2 7.2 7.2 7.2 7.2 7.2 7.2 7.2 7.2 7.2 7.2 8.6 6.3 6.3 6.3 6.3 6.3 6.3 6.3 6.3 7.7 12.7 7.2 12.7 12.7 12.7 12.7 12. | He W 4
0.4
0.4
0.4
0.4
0.7
0.7
0.7
0.7
0.7
1.1
1.1
1.1
1.1
1.1
1.1
1.1
1 | LEH W
3.6
3.6
3.6
3.6
3.6
3.6
3.6
3.6 | ALEC V 4.5 4.5 4.5 4.5 4.5 4.5 4.5 4.5 4.5 4.5 4.5 3.5 13.5 13.5 13.5 13.5 13.5 13.5 13.5 13.5 13.5 13.5 13.5 13.5 13.5 13.5 13.5 13.5 13.5 13.5 13.5 13.5 13.5 13.5 13.5 13.5 13.5 13.5 13.3 13.3 13.3 13.3 13.3 13.3 13.3 13.3 13.3 13.3 13.3 13.3 13.3 13.3 13.3 13.3 13.3 13.3 13.3 13.3 13.3 13.3 13.3 13.3 13.3
 | MUHC U 4.3 4.4 4.3 4.3 4.4 4.4<th>VEHC U U
1.1
1.1
1.1
1.1
1.1
1.1
1.1
1.</th><th>HC WW 38
38
38
38
38
38
38
38
75
75
75
75
75
75
75
75
75
75
75
75
75</th><th>EHC
4.5
4.5
4.5
4.5
9.0
9.0
9.0
9.0
9.0
9.0
9.0
9.0
9.0
9.0</th> | VEHC U U
1.1
1.1
1.1
1.1
1.1
1.1
1.1
1. | HC WW 38
38
38
38
38
38
38
38
75
75
75
75
75
75
75
75
75
75
75
75
75 | EHC
4.5
4.5
4.5
4.5
9.0
9.0
9.0
9.0
9.0
9.0
9.0
9.0
9.0
9.0
 |
| i
t
1
1
1
1
1
1
1
1
1
1
1
1
1
1
1
1
1
1 | 6 394,600 1 22.53 1 22.52 2 22.52 3 22.52 4 22.52 5 22.52 5 22.52 6 42.55 6 45.03 0 45.03 0 45.03 0 67.66 0 67.66 0 67.66 0 45.03 0 45.03 0 45.03 0 45.03 0 45.03 0 45.03 0 45.03 0 45.03 0 45.03 0 45.03 0 45.03 0 45.03 0 45.03 0 71.72 0 71.72 0 71.72 0 71.73 0 71.73 0

 | perdays
1081.1
2
2
W
0.66
0.66
0.66
0.66
0.66
0.66
0.66
0. | 45.05 4 3 € 2.9 0 2.9 0 2.9 0 2.9 0 2.9 0 5.9 0 5.9 0 8.8 0 8.8 0 8.8 0 8.8 0 8.8 0 8.8 0 8.8 0 9.9 0 9.9 0 9.9 0 8.8 0 8.8 0 8.8 0 9.9 0 9.9 0 9.9 0 9.9 0 9.9 0 9.9 0 9.9 0 13.8 0 3.8 0 3.8 0 7.6 1 11.4 1 11.4 1 <th>table bequired: a
a a a a a a a a a</th> <th>6 WL WL 3 0.3 3.66 0.3 3.66 0.3 3.66 0.3 3.66 0.7 7.22 0.7 7.22 1.0 10.7 <t< th=""><th>0.6
0.6
0.6
1.3
1.3
1.3
1.9
1.9
1.9
1.9
1.9
1.9
1.9
1.9
1.9
1.9</th><th>WC Second S</th><th>Le Le Le<</th><th>ICC 29 29 29 29 29 59 59 59 59 59 88 1 88<th>H H 36 0.0 36 0.0 36 0.0 36 0.0 36 0.0 37 0.0 38 0.0 39 0.0 30 0.0 30 0.0 30 0.0 30 0.0 30 0.0 30 0.0 31 0.0 35 0.0 36 0.0 36 0.0 36 0.0 36 0.0 36 0.0 36 0.0 36 0.0 36 0.0 36 0.0 36 0.0 37 0.0 38 0.0 39 0.0 30 0.0 31 0.0 32 0.0 33 0.0 <tr< th=""><th>c 84 04 94 04 94 04 94 04 94 04 94 07 97 11 11 11 11 11 11 11 11 12 97 07 73 73 73 73 73 147 73 147 147 147 147 147 147 147 147 147 147 147 147 147 147 147 147 147 147 147 147 147 147 147 147 147 147 147 147 147 147 147 147 147 147 147 147</th><th>WE 0.3 3.6 0.3 3.6 0.3 3.6 0.3 3.6 0.7 7.2 0.3 3.6 0.3 3.6 0.3 3.6 0.3 3.6 0.3 3.6 0.9 9.2 9.9 9.2 9.9 9.9 9.9 9.9 9.9 9.9 9.9 9.9 9.9 9.9 9.9</th><th>WH WIC WIC
3.6 4 3.6 4 3.6 4 3.6 4 3.6 4 3.6 4 7.2 8</th><th>WEH Wet a 0.6 a 0.7 b 1.3 b 1.4 b 1.5 b 1.5 b 1.6 b</th><th>VMEC WHC WHC 1.1 1.1 1.1 1.1 1.1 1.1 1.1 1.1 1.1 1.1 1.1 1.1 1.1 1.1 1.1 1.1 1.1 1.1 1.2 2.2 2.2 2.2 2.2 2.2 2.2 2.2 2.2 2.2 2.2 2.2 2.2 2.2 2.2 2.2 2.2 2.2 2.2 2.2 2.2 2.2 2.2 2.2 2.2 2.2 2.2 2.2 2.2 2.2 2.2 2.2 2.2 2.2 2.2 2.2 2.2 2.2 2.2 2.2 2.2 2.2 2.2 2.2 2.2 2.2 2.2 2.2 2.2 2.2 2.2 2.2 2.2 2.2</th><th>Leff L Q 2 Q 2 Q 2 Q 2 Q 2 Q 2 Q 2 Q 2 Q 2 Q 5 Q 5 Q 8 Q 2 Q 2 Q 2 Q 2</th><th>EC L 3.8.8 3.8.8 3.8.8 3.8.8 3.8.8 3.8.8 3.8.8 3.8.8 3.8.8 3.8.8 3.8.8 3.8.8 3.8.8 3.8.8 3.8.11.3 11.3.3 11.3.3 11.3.3 11.3.3 11.3.3 11.3.3 11.3.3 11.3.3 11.3.3 11.3.3 11.3.3 12.0.0 12.0.0 12.0.0 12.0.0 12.0.0 12.0.0 12.0.0 12.0.0 12.0.0 12.0.0 12.0.0 12.0.0 12.0.0 12.0.0 12.0.0 12.0.0 12.0.0 12.0.0 12.0.0 12.0.0 12.0.1 12.0.1 3.6.1 3.6.1.1 3.6.1.1 3.6.1.1</th><th>HC E 3.6 3.6 3.6 3.6 3.6 3.6 3.6 7.2 7.2 7.2 7.2 10.8 10.8 10.8 10.8 10.8 10.8 7.2 7.2 7.2 7.2 7.2
 7.2 7.2 7.2 7.2 7.2 7.2 7.2 7.2 7.2 7.2 7.2 7.2 7.2 7.2 7.2 7.2 7.2 7.2 7.2 7.2 7.2 7.2 7.2 7.2 7.2 7.2 7.2 7.2 8.6.3 6.3 6.3 6.3 6.3 6.3 6.3 6.3 7.2 7.2 7.2 7.2 7.2 7.2 7.2<!--</th--><th>He () () () () () () () () () (</th><th>LEH W
3.6
3.6
3.6
3.6
3.6
3.6
3.6
3.6
7.2
7.2
7.2
7.2
7.2
7.2
7.2
7.2
7.2
7.2</th><th>ALEC V 4.5 4.5 4.5 4.5 4.5 4.5 4.5 4.5 4.5 3.5 13.5 13.5 13.5 13.5 13.5 13.5 13.5 13.5 13.5 13.5 13.5 13.5 13.5 13.5 13.5 13.5 13.5 13.5 13.3 13.3 13.3 13.3 13.3 13.3 13.3 13.3 13.3 13.3 13.3 13.3 13.3 13.3 13.3 13.3 13.3 13.3 13.3 13.3 13.3 13.3 13.3 13.3 13.3 13.3 13.3 13.3 13.3 13.3 13.3 13.3 13.3 13.3 13.3 <t< th=""><th>MUHC U 4
4.3
4.3
4.3
4.3
4.3
4.3
4.3
4.3
4.3
4.</th><th>VEHC LI L
1.1
1.1
1.1
1.1
1.1
1.1
1.1
1.</th><th>HHC WW
3.8
3.8
3.8
3.8
3.8
3.8
7.5
7.5
7.5
7.5
7.5
7.5
7.5
7.5
11.3
11.3
11.3
11.3
11.3
11.3
11.3
11</th><th>EHC
4.5
4.5
4.5
4.5
9.0
9.0
9.0
9.0
9.0
9.0
9.0
9.0
9.0
9.0</th></t<></th></th></tr<></th></th></t<></th> | table bequired: a

 | 6 WL WL 3 0.3 3.66 0.3 3.66 0.3 3.66 0.3 3.66 0.7 7.22 0.7 7.22 1.0 10.7 <t< th=""><th>0.6
0.6
0.6
1.3
1.3
1.3
1.9
1.9
1.9
1.9
1.9
1.9
1.9
1.9
1.9
1.9</th><th>WC Second S</th><th>Le Le Le<</th><th>ICC 29 29 29 29 29 59 59 59 59 59 88 1 88<th>H H 36 0.0 36 0.0 36 0.0 36 0.0 36 0.0 37 0.0 38 0.0 39 0.0 30 0.0 30 0.0 30 0.0 30 0.0 30 0.0 30 0.0 31 0.0 35 0.0 36 0.0 36 0.0 36 0.0 36 0.0 36 0.0 36 0.0 36 0.0 36 0.0 36 0.0 36 0.0 37 0.0 38 0.0 39 0.0 30 0.0 31 0.0 32 0.0 33 0.0 <tr< th=""><th>c 84 04 94 04 94 04 94 04 94 04 94 07 97 11 11 11 11 11 11 11 11 12 97 07 73 73 73 73 73 147 73 147 147 147 147 147 147 147 147 147 147 147 147 147 147 147 147 147 147 147 147 147 147 147 147 147 147 147 147 147 147 147 147 147 147 147 147</th><th>WE 0.3 3.6 0.3 3.6 0.3 3.6 0.3 3.6 0.7 7.2 0.3 3.6 0.3 3.6 0.3 3.6 0.3 3.6 0.3 3.6 0.9 9.2 9.9 9.2 9.9 9.9 9.9 9.9 9.9 9.9 9.9 9.9 9.9 9.9 9.9</th><th>WH WIC WIC
3.6 4 3.6 4 3.6 4 3.6 4 3.6 4 3.6 4 7.2 8</th><th>WEH Wet a 0.6 a 0.7 b 1.3 b 1.4 b 1.5 b 1.5 b 1.6 b</th><th>VMEC WHC WHC 1.1 1.1 1.1 1.1 1.1 1.1 1.1 1.1 1.1 1.1 1.1 1.1 1.1 1.1 1.1 1.1 1.1 1.1 1.2 2.2 2.2 2.2 2.2 2.2 2.2 2.2 2.2 2.2 2.2 2.2 2.2 2.2 2.2 2.2 2.2 2.2 2.2 2.2 2.2 2.2 2.2 2.2 2.2 2.2 2.2 2.2 2.2 2.2 2.2 2.2 2.2 2.2 2.2 2.2 2.2 2.2 2.2 2.2 2.2 2.2 2.2 2.2 2.2 2.2 2.2 2.2 2.2 2.2 2.2 2.2 2.2 2.2</th><th>Leff L Q 2 Q 2 Q 2 Q 2 Q 2 Q 2 Q 2 Q 2 Q 2 Q 5 Q 5 Q 8 Q 2
 Q 2 Q 2 Q 2</th><th>EC L 3.8.8 3.8.8 3.8.8 3.8.8 3.8.8 3.8.8 3.8.8 3.8.8 3.8.8 3.8.8 3.8.8 3.8.8 3.8.8 3.8.8 3.8.11.3 11.3.3 11.3.3 11.3.3 11.3.3 11.3.3 11.3.3 11.3.3 11.3.3 11.3.3 11.3.3 11.3.3 12.0.0 12.0.0 12.0.0 12.0.0 12.0.0 12.0.0 12.0.0 12.0.0 12.0.0 12.0.0 12.0.0 12.0.0 12.0.0 12.0.0 12.0.0 12.0.0 12.0.0 12.0.0 12.0.0 12.0.0 12.0.1 12.0.1 3.6.1 3.6.1.1 3.6.1.1 3.6.1.1</th><th>HC E 3.6 3.6 3.6 3.6 3.6 3.6 3.6 7.2 7.2 7.2 7.2 10.8 10.8 10.8 10.8 10.8 10.8 7.2 7.2 7.2 7.2 7.2 7.2 7.2 7.2 7.2 7.2 7.2 7.2 7.2 7.2 7.2 7.2 7.2 7.2 7.2 7.2 7.2 7.2 7.2 7.2 7.2 7.2 7.2 7.2 7.2 7.2 7.2 7.2 7.2 8.6.3 6.3 6.3 6.3 6.3 6.3 6.3 6.3 7.2 7.2 7.2 7.2 7.2 7.2 7.2<!--</th--><th>He () () () () () () () () () (</th><th>LEH W
3.6
3.6
3.6
3.6
3.6
3.6
3.6
3.6
7.2
7.2
7.2
7.2
7.2
7.2
7.2
7.2
7.2
7.2</th><th>ALEC V 4.5 4.5 4.5 4.5 4.5 4.5 4.5 4.5 4.5 3.5 13.5 13.5 13.5 13.5 13.5 13.5 13.5 13.5 13.5 13.5 13.5 13.5 13.5 13.5 13.5 13.5 13.5 13.5 13.3 13.3 13.3 13.3 13.3 13.3 13.3 13.3 13.3 13.3 13.3 13.3 13.3 13.3 13.3 13.3 13.3 13.3 13.3 13.3 13.3 13.3 13.3 13.3 13.3 13.3 13.3 13.3 13.3 13.3 13.3 13.3 13.3 13.3 13.3 <t< th=""><th>MUHC U 4
4.3
4.3
4.3
4.3
4.3
4.3
4.3
4.3
4.3
4.</th><th>VEHC LI L
1.1
1.1
1.1
1.1
1.1
1.1
1.1
1.</th><th>HHC WW
3.8
3.8
3.8
3.8
3.8
3.8
7.5
7.5
7.5
7.5
7.5
7.5
7.5
7.5
11.3
11.3
11.3
11.3
11.3
11.3
11.3
11</th><th>EHC
4.5
4.5
4.5
4.5
9.0
9.0
9.0
9.0
9.0
9.0
9.0
9.0
9.0
9.0</th></t<></th></th></tr<></th></th></t<> | 0.6
0.6
0.6
1.3
1.3
1.3
1.9
1.9
1.9
1.9
1.9
1.9
1.9
1.9
1.9
1.9 | WC Second S

 | Le Le< | ICC 29 29 29 29 29 59 59 59 59 59 88 1 88 <th>H H 36 0.0 36 0.0 36 0.0 36 0.0 36 0.0 37 0.0 38 0.0 39 0.0 30 0.0 30 0.0 30 0.0 30 0.0 30 0.0 30 0.0 31 0.0 35 0.0 36 0.0 36 0.0 36 0.0 36 0.0 36 0.0 36 0.0 36 0.0 36 0.0 36 0.0 36 0.0 37 0.0 38 0.0 39 0.0 30 0.0 31 0.0 32 0.0 33 0.0 <tr< th=""><th>c 84 04 94 04 94 04 94 04 94 04 94 07 97 11 11 11 11 11 11 11 11 12 97 07 73 73 73 73 73 147 73 147 147 147 147 147 147 147 147 147 147 147 147 147 147 147 147 147 147 147 147 147 147 147 147 147 147 147 147 147 147 147 147 147 147 147 147</th><th>WE 0.3 3.6 0.3 3.6 0.3 3.6 0.3 3.6 0.7 7.2 0.3 3.6 0.3 3.6 0.3 3.6 0.3 3.6 0.3 3.6 0.9 9.2 9.9 9.2 9.9 9.9 9.9 9.9 9.9 9.9 9.9 9.9 9.9 9.9 9.9</th><th>WH WIC WIC
3.6 4 3.6 4 3.6 4 3.6 4 3.6 4 3.6 4 7.2 8</th><th>WEH Wet a 0.6 a 0.7 b 1.3 b 1.4 b 1.5 b 1.5 b 1.6 b</th><th>VMEC WHC WHC 1.1 1.1 1.1 1.1 1.1 1.1 1.1 1.1 1.1 1.1 1.1 1.1 1.1 1.1 1.1 1.1 1.1 1.1 1.2 2.2 2.2 2.2 2.2 2.2 2.2 2.2 2.2 2.2 2.2 2.2 2.2 2.2 2.2 2.2 2.2 2.2 2.2 2.2 2.2 2.2 2.2 2.2 2.2 2.2 2.2 2.2 2.2 2.2 2.2 2.2 2.2 2.2 2.2 2.2 2.2 2.2 2.2 2.2 2.2 2.2 2.2 2.2 2.2 2.2 2.2 2.2 2.2 2.2 2.2 2.2 2.2 2.2</th><th>Leff L Q 2 Q 2 Q 2 Q 2 Q 2 Q 2 Q 2 Q 2 Q 2 Q 5 Q 5 Q 8 Q 2 Q 2 Q 2 Q 2</th><th>EC L 3.8.8 3.8.8 3.8.8 3.8.8 3.8.8 3.8.8 3.8.8 3.8.8 3.8.8 3.8.8 3.8.8 3.8.8 3.8.8 3.8.8 3.8.11.3 11.3.3 11.3.3 11.3.3 11.3.3 11.3.3 11.3.3 11.3.3 11.3.3 11.3.3 11.3.3 11.3.3 12.0.0 12.0.0 12.0.0 12.0.0 12.0.0 12.0.0 12.0.0 12.0.0 12.0.0 12.0.0 12.0.0 12.0.0 12.0.0 12.0.0 12.0.0 12.0.0 12.0.0 12.0.0 12.0.0 12.0.0 12.0.1 12.0.1 3.6.1 3.6.1.1
 3.6.1.1 3.6.1.1</th><th>HC E 3.6 3.6 3.6 3.6 3.6 3.6 3.6 7.2 7.2 7.2 7.2 10.8 10.8 10.8 10.8 10.8 10.8 7.2 7.2 7.2 7.2 7.2 7.2 7.2 7.2 7.2 7.2 7.2 7.2 7.2 7.2 7.2 7.2 7.2 7.2 7.2 7.2 7.2 7.2 7.2 7.2 7.2 7.2 7.2 7.2 7.2 7.2 7.2 7.2 7.2 8.6.3 6.3 6.3 6.3 6.3 6.3 6.3 6.3 7.2 7.2 7.2 7.2 7.2 7.2 7.2<!--</th--><th>He () () () () () () () () () (</th><th>LEH W
3.6
3.6
3.6
3.6
3.6
3.6
3.6
3.6
7.2
7.2
7.2
7.2
7.2
7.2
7.2
7.2
7.2
7.2</th><th>ALEC V 4.5 4.5 4.5 4.5 4.5 4.5 4.5 4.5 4.5 3.5 13.5 13.5 13.5 13.5 13.5 13.5 13.5 13.5 13.5 13.5 13.5 13.5 13.5 13.5 13.5 13.5 13.5 13.5 13.3 13.3 13.3 13.3 13.3 13.3 13.3 13.3 13.3 13.3 13.3 13.3 13.3 13.3 13.3 13.3 13.3 13.3 13.3 13.3 13.3 13.3 13.3 13.3 13.3 13.3 13.3 13.3 13.3 13.3 13.3 13.3 13.3 13.3 13.3 <t< th=""><th>MUHC U 4
4.3
4.3
4.3
4.3
4.3
4.3
4.3
4.3
4.3
4.</th><th>VEHC LI L
1.1
1.1
1.1
1.1
1.1
1.1
1.1
1.</th><th>HHC WW
3.8
3.8
3.8
3.8
3.8
3.8
7.5
7.5
7.5
7.5
7.5
7.5
7.5
7.5
11.3
11.3
11.3
11.3
11.3
11.3
11.3
11</th><th>EHC
4.5
4.5
4.5
4.5
9.0
9.0
9.0
9.0
9.0
9.0
9.0
9.0
9.0
9.0</th></t<></th></th></tr<></th> | H H 36 0.0 36 0.0 36 0.0 36 0.0 36 0.0 37 0.0 38 0.0 39 0.0 30 0.0 30 0.0 30 0.0 30 0.0 30 0.0 30 0.0 31 0.0 35 0.0 36 0.0 36 0.0 36 0.0 36 0.0 36 0.0 36 0.0 36 0.0 36 0.0 36 0.0 36 0.0 37 0.0 38 0.0 39 0.0 30 0.0 31 0.0 32 0.0 33 0.0 <tr< th=""><th>c 84 04 94 04 94 04 94 04 94 04 94 07 97 11 11 11 11 11 11 11 11 12 97 07 73 73 73 73 73 147 73 147 147 147 147 147 147 147 147 147 147 147 147 147 147 147 147 147 147 147 147 147 147 147 147 147 147 147 147 147 147 147 147 147 147 147 147</th><th>WE 0.3 3.6 0.3 3.6 0.3 3.6 0.3 3.6 0.7 7.2 0.3 3.6 0.3 3.6 0.3 3.6 0.3 3.6 0.3 3.6 0.9 9.2 9.9 9.2 9.9 9.9 9.9 9.9 9.9 9.9 9.9 9.9 9.9 9.9 9.9</th><th>WH WIC WIC
3.6 4 3.6 4 3.6 4 3.6 4 3.6 4 3.6 4 7.2 8 7.2
8 7.2 8</th><th>WEH Wet a 0.6 a 0.7 b 1.3 b 1.4 b 1.5 b 1.5 b 1.6 b</th><th>VMEC WHC WHC 1.1 1.1 1.1 1.1 1.1 1.1 1.1 1.1 1.1 1.1 1.1 1.1 1.1 1.1 1.1 1.1 1.1 1.1 1.2 2.2 2.2 2.2 2.2 2.2 2.2 2.2 2.2 2.2 2.2 2.2 2.2 2.2 2.2 2.2 2.2 2.2 2.2 2.2 2.2 2.2 2.2 2.2 2.2 2.2 2.2 2.2 2.2 2.2 2.2 2.2 2.2 2.2 2.2 2.2 2.2 2.2 2.2 2.2 2.2 2.2 2.2 2.2 2.2 2.2 2.2 2.2 2.2 2.2 2.2 2.2 2.2 2.2</th><th>Leff L Q 2 Q 2 Q 2 Q 2 Q 2 Q 2 Q 2 Q 2 Q 2 Q 5 Q 5 Q 8 Q 2 Q 2 Q 2 Q 2</th><th>EC L 3.8.8 3.8.8 3.8.8 3.8.8 3.8.8 3.8.8 3.8.8 3.8.8 3.8.8 3.8.8 3.8.8 3.8.8 3.8.8 3.8.8 3.8.11.3 11.3.3 11.3.3 11.3.3 11.3.3 11.3.3 11.3.3 11.3.3 11.3.3 11.3.3 11.3.3 11.3.3 12.0.0 12.0.0 12.0.0 12.0.0 12.0.0 12.0.0 12.0.0 12.0.0 12.0.0 12.0.0 12.0.0 12.0.0 12.0.0 12.0.0 12.0.0 12.0.0 12.0.0 12.0.0 12.0.0 12.0.0 12.0.1 12.0.1 3.6.1 3.6.1.1 3.6.1.1 3.6.1.1</th><th>HC E 3.6 3.6 3.6 3.6 3.6 3.6 3.6 7.2 7.2 7.2 7.2 10.8 10.8 10.8 10.8 10.8 10.8 7.2 7.2 7.2 7.2 7.2 7.2 7.2 7.2 7.2 7.2 7.2 7.2 7.2 7.2 7.2 7.2 7.2 7.2 7.2 7.2 7.2 7.2 7.2 7.2 7.2 7.2 7.2 7.2 7.2 7.2 7.2 7.2 7.2 8.6.3 6.3 6.3 6.3 6.3 6.3 6.3 6.3 7.2 7.2 7.2 7.2 7.2 7.2 7.2<!--</th--><th>He () () () () () () () () () (</th><th>LEH W
3.6
3.6
3.6
3.6
3.6
3.6
3.6
3.6
7.2
7.2
7.2
7.2
7.2
7.2
7.2
7.2
7.2
7.2</th><th>ALEC V 4.5 4.5 4.5 4.5 4.5 4.5 4.5 4.5 4.5 3.5 13.5 13.5 13.5 13.5 13.5 13.5 13.5 13.5 13.5 13.5 13.5 13.5 13.5 13.5 13.5 13.5 13.5 13.5 13.3 13.3 13.3 13.3 13.3 13.3 13.3 13.3 13.3 13.3 13.3 13.3 13.3 13.3 13.3 13.3 13.3 13.3 13.3 13.3 13.3 13.3 13.3 13.3 13.3 13.3 13.3 13.3 13.3 13.3 13.3 13.3 13.3 13.3 13.3 <t< th=""><th>MUHC U 4
4.3
4.3
4.3
4.3
4.3
4.3
4.3
4.3
4.3
4.</th><th>VEHC LI L
1.1
1.1
1.1
1.1
1.1
1.1
1.1
1.</th><th>HHC WW
3.8
3.8
3.8
3.8
3.8
3.8
7.5
7.5
7.5
7.5
7.5
7.5
7.5
7.5
11.3
11.3
11.3
11.3
11.3
11.3
11.3
11</th><th>EHC
4.5
4.5
4.5
4.5
9.0
9.0
9.0
9.0
9.0
9.0
9.0
9.0
9.0
9.0</th></t<></th></th></tr<> | c 84 04 94 04 94 04 94 04 94 04 94 07 97 11 11 11 11 11 11 11 11 12 97 07 73
 73 73 73 73 147 73 147 147 147 147 147 147 147 147 147 147 147 147 147 147 147 147 147 147 147 147 147 147 147 147 147 147 147 147 147 147 147 147 147 147 147 147
 | WE 0.3 3.6 0.3 3.6 0.3 3.6 0.3 3.6 0.7 7.2 0.3 3.6 0.3 3.6 0.3 3.6 0.3 3.6 0.3 3.6 0.9 9.2 9.9 9.2 9.9 9.9 9.9 9.9 9.9 9.9 9.9 9.9 9.9 9.9 9.9
 | WH WIC WIC
3.6 4 3.6 4 3.6 4 3.6 4 3.6 4 3.6 4 7.2 8
 | WEH Wet a 0.6 a 0.7 b 1.3 b 1.4 b 1.5 b 1.5 b 1.6 b
 | VMEC WHC WHC 1.1 1.1 1.1 1.1 1.1 1.1 1.1 1.1 1.1 1.1 1.1 1.1 1.1 1.1 1.1 1.1 1.1 1.1 1.2 2.2 2.2 2.2 2.2 2.2 2.2 2.2 2.2 2.2 2.2 2.2 2.2 2.2 2.2 2.2 2.2 2.2 2.2 2.2 2.2 2.2 2.2 2.2 2.2 2.2 2.2 2.2 2.2 2.2 2.2 2.2 2.2 2.2 2.2 2.2 2.2 2.2 2.2 2.2 2.2 2.2 2.2 2.2 2.2 2.2 2.2 2.2 2.2 2.2 2.2 2.2 2.2 2.2 | Leff L Q 2 Q 2 Q 2 Q 2 Q 2 Q 2 Q 2 Q 2 Q 2 Q 5 Q 5 Q 8 Q 2 Q 2 Q 2 Q 2
 | EC L 3.8.8 3.8.8 3.8.8 3.8.8 3.8.8 3.8.8 3.8.8 3.8.8 3.8.8 3.8.8 3.8.8 3.8.8 3.8.8 3.8.8 3.8.11.3 11.3.3 11.3.3 11.3.3 11.3.3 11.3.3 11.3.3 11.3.3 11.3.3 11.3.3 11.3.3 11.3.3 12.0.0 12.0.0 12.0.0 12.0.0 12.0.0 12.0.0 12.0.0 12.0.0 12.0.0 12.0.0 12.0.0 12.0.0 12.0.0 12.0.0 12.0.0 12.0.0 12.0.0 12.0.0 12.0.0 12.0.0 12.0.1 12.0.1 3.6.1 3.6.1.1 3.6.1.1 3.6.1.1
 | HC E 3.6 3.6 3.6 3.6 3.6 3.6 3.6 7.2 7.2 7.2 7.2 10.8 10.8 10.8 10.8 10.8 10.8 7.2 7.2 7.2 7.2 7.2 7.2 7.2 7.2 7.2 7.2 7.2 7.2 7.2 7.2 7.2 7.2 7.2 7.2 7.2 7.2 7.2 7.2 7.2 7.2 7.2 7.2 7.2 7.2 7.2 7.2 7.2 7.2 7.2 8.6.3 6.3 6.3 6.3 6.3 6.3 6.3 6.3 7.2 7.2 7.2 7.2 7.2 7.2 7.2 </th <th>He () () () () () () () () () (</th> <th>LEH W
3.6
3.6
3.6
3.6
3.6
3.6
3.6
3.6
7.2
7.2
7.2
7.2
7.2
7.2
7.2
7.2
7.2
7.2</th> <th>ALEC V 4.5 4.5 4.5 4.5 4.5 4.5 4.5 4.5 4.5 3.5 13.5 13.5 13.5 13.5 13.5 13.5 13.5 13.5 13.5 13.5 13.5 13.5 13.5 13.5 13.5 13.5 13.5 13.5 13.3 13.3 13.3 13.3 13.3 13.3 13.3 13.3 13.3 13.3 13.3 13.3 13.3 13.3 13.3 13.3 13.3 13.3 13.3 13.3 13.3 13.3 13.3 13.3 13.3 13.3 13.3 13.3 13.3 13.3 13.3 13.3 13.3 13.3 13.3 <t< th=""><th>MUHC U 4
4.3
4.3
4.3
4.3
4.3
4.3
4.3
4.3
4.3
4.</th><th>VEHC LI L
1.1
1.1
1.1
1.1
1.1
1.1
1.1
1.</th><th>HHC WW
3.8
3.8
3.8
3.8
3.8
3.8
7.5
7.5
7.5
7.5
7.5
7.5
7.5
7.5
11.3
11.3
11.3
11.3
11.3
11.3
11.3
11</th><th>EHC
4.5
4.5
4.5
4.5
9.0
9.0
9.0
9.0
9.0
9.0
9.0
9.0
9.0
9.0</th></t<></th> | He () () () () () () () () () (| LEH W
3.6
3.6
3.6
3.6
3.6
3.6
3.6
3.6
7.2
7.2
7.2
7.2
7.2
7.2
7.2
7.2
7.2
7.2 | ALEC V 4.5 4.5 4.5 4.5 4.5 4.5 4.5 4.5 4.5 3.5 13.5 13.5 13.5 13.5 13.5 13.5 13.5 13.5 13.5 13.5 13.5 13.5 13.5 13.5 13.5 13.5 13.5 13.5 13.3 13.3 13.3 13.3 13.3 13.3 13.3 13.3 13.3 13.3 13.3 13.3 13.3 13.3 13.3
13.3 13.3 13.3 13.3 13.3 13.3 13.3 13.3 13.3 13.3 13.3 13.3 13.3 13.3 13.3 13.3 13.3 13.3 13.3 13.3 <t< th=""><th>MUHC U 4
4.3
4.3
4.3
4.3
4.3
4.3
4.3
4.3
4.3
4.</th><th>VEHC LI L
1.1
1.1
1.1
1.1
1.1
1.1
1.1
1.</th><th>HHC WW
3.8
3.8
3.8
3.8
3.8
3.8
7.5
7.5
7.5
7.5
7.5
7.5
7.5
7.5
11.3
11.3
11.3
11.3
11.3
11.3
11.3
11</th><th>EHC
4.5
4.5
4.5
4.5
9.0
9.0
9.0
9.0
9.0
9.0
9.0
9.0
9.0
9.0</th></t<> | MUHC U 4
4.3
4.3
4.3
4.3
4.3
4.3
4.3
4.3
4.3
4. | VEHC LI L
1.1
1.1
1.1
1.1
1.1
1.1
1.1
1. | HHC WW
3.8
3.8
3.8
3.8
3.8
3.8
7.5
7.5
7.5
7.5
7.5
7.5
7.5
7.5
11.3
11.3
11.3
11.3
11.3
11.3
11.3
11
 | EHC
4.5
4.5
4.5
4.5
9.0
9.0
9.0
9.0
9.0
9.0
9.0
9.0
9.0
9.0 |
| | 6 394,600 1 22.53 1 22.52 2 22.52 3 22.52 4 22.55 5 22.55 6 45.00 9 45.00 0 6.67.67 6 6.67.67 6 6.67.67 7 6.76.67 8 45.03 0 45.03 0 45.03 1 67.67.67 7 6.76.77 9 45.03 1 45.03 1 45.03 2 22.52 1 27.57 1 14.53 1 14.53 1 21.52 1 21.52 1 21.52 2 21.52 2 21.52 2 21.52 2 21.52 2 21.52

 | perdays
1081.1
2081.1
2
W
W
0.6
0.6
0.6
0.6
0.6
0.6
0.6
0.6
0.6
0.6 | 45.05 4 3 E 2.9 0 2.9 10 2.9 10 2.9 10 2.9 10 5.9 10 5.9 10 5.9 10 8.8 10 8.8 10 8.8 10 8.8 10 8.8 10 9.9 10 9.9 10 9.9 10 9.9 10 9.9 10 9.9 10 9.9 10 2.9 10 2.9 10 13.37 13 3.8 - 7.6 11.4 11.4 11.4 11.4 11.4 11.4 11.4 11.4 11.4 11.4 11.4

 | tt bub equivelation bub equivelation 4 5 4 6 0 0 1 0 1 0

 | 6 WL WL 3 0.3 3.63 0.3 3.63 0.3 3.63 0.3 3.63 0.7 7.22 0.7 7.22 10 10.7 10

 | 0.6
0.6
0.6
1.3
1.3
1.3
1.3
1.9
1.9
1.9
1.9
1.9
1.9
1.9
1.9 | WC I 06 1.0 1.0 0.6 1.0 1.0 0.6 1.0 1.0 1.3 2.0 1.0 1.3 2.0 1.0 1.3 2.0 1.0 1.3 2.0 1.0 1.4 2.0 1.0 1.5 2.0 1.0 1.6 1.0 2.9 1.7 2.9 1.3 2.0 1.3 2.0 0.6 1.0 1.0 0.6 1.0 1.0 0.6 1.0 1.1 1.1 3.1 1.1 1.1 3.1 1.1 1.1 3.1 1.1 1.1 3.1 1.1 1.1 3.1 1.1 1.1 3.1 1.1 1.1 3.1 1.1 3.3 9.2 3.3 3.3 9.2 3.3 <t< th=""><th>$\begin{array}{c c c c c c c } & \mbox{if} & if$</th><th>ICC 2.9 2.9 2.9 2.9 2.9 5.9 5.9 5.9 5.9 5.9 8.8 1 8.8 1 8.8 1 5.9 5.9 5.9 5.9 7.9 2.9 2.9 2.9 2.9 2.9 2.9 2.9 3.8 1 3.8 1 7.6 1 7.6 1 7.6 1 1.1.4 1 1.1.4 1 1.1.4 1 1.1.4 1 1.1.4 1</th><th>H 0 36 0.0 36 0.0 36 0.0 36 0.0 36 0.0 72 0.0 72 0.0 72 0.0 8 0.0 8 0.0 8 0.0 9 0.0 10 0.0 10 0.0 10 0.0 10 0.0 10 0.0 10 0.0 10 0.0 10 0.0 10 0.0 10 0.0 10 0.0 10 0.0 10 0.0 11 0.0 12 0.0 13 0.0 14 0.0 15 0.0 16 0.0 17 0.0 16 0.0</th><th>c k 04 04 04 04 04 04 04 04 04 04 04 04 04 04 07 07 07 07 11 11 11 11 07 07 07 07 07 07 07 07 07 07 07 07 07 07 07 07 07 07 07 07 07 07 08 04 09 04 04 04 05 07 07 03 07 04 04 04 05 04 04 04 05 04 05 04 05 <td< th=""><th>WEE 0.3 3.6 0.3 3.6 0.3 3.6 0.3 3.6 0.3 3.6 0.3 3.6 0.3 3.6 0.7 7.2 0.7 7.2 0.7 7.2 1.0 0.07 1.0 0.10.7 1.0 0.10.7 1.0 0.10.7 7.2 0.3 0.7 7.2 0.3 3.6 0.3 3.6 0.3 3.6 0.3 3.6 0.3 3.6 0.3 3.6 0.3 3.6 0.3 3.6 0.3 3.6 0.3 3.6 0.3 3.6 0.3 3.6 0.3 3.6 0.3 3.6 0.3 3.6 0.3 3.6 0.3</th><th>WLH WLC 3.6 -4 3.6 -4 3.6 -4 3.6 -4 3.6 -4 3.6 -4 3.6 -4 3.6 -4 3.6 -4 3.6 -4 3.6 -4 7.2 8 7.2 8 10.7 12 10.7 12 10.7 12 10.7 12 10.7 12 10.7 12 10.7 12 10.7 12 10.7 12 10.7 12 10.7 12 3.6 -4 3.6 -4 3.6 -4 9.8 12 1.4 9 9.8 12 1.4 2 1.4.7 22 1.4.7 22</th><th>WEH Off 3 0.6 3.3 0.6 3.3 0.6 6.6 1.3 6.6 1.3 6.6 1.3 6.6 1.3 6.6 1.3 6.6 1.3 6.6 1.3 6.6 1.3 6.6 1.3 6.7 1.9 9.9 1.9 9.9 1.9 9.9 1.9 9.9 1.9 9.9 1.9 9.8 1.3 8.6 1.3 8.6 1.3 8.6 1.3 8.6 1.3 8.6 1.3 8.6 1.3 8.6 1.3 8.6 1.3 8.6 1.3 8.6 1.3 8.6 1.3 8.6 1.3 8.6 1.3 8.7</th><th>VEC WHC 1.1 1.1 1.1 1.1 1.1 1.1 1.1 1.1 1.1 1.1 1.1 1.1 1.1 1.1 1.1 1.1 1.1 1.1 1.1 1.1 1.1 1.1 1.1 1.1 1.1 1.1 1.2 2.2 2.2 2.2 3.2 2.2 3.2 2.2 3.2 2.2 2.2 2.2 2.2 2.2 2.2 2.2 2.2 2.2 2.2 2.2 2.2 2.2 2.2 2.2 2.2 2.2 2.2 2.2 2.2 2.2 2.2 2.2
 2.2 2.2 2.2 2.2 2.2 2.2 2.2</th><th>Leff D 0 20 0 20 0 20 0 20 0 20 0 20 0 20 0 50 0 50 0 50 0 50 0 50 0 50 0 50 0 50 9 8.8 0 59 8.8 6.5 0 59 0 59 0 59 0 59 0 59 0 59 0 59 0 20 1 8.5 1 8.5 1 8.5 1 8.5 1 7.7 1 7.0 1 7.0 1 7.0</th><th>EC L 3.8 3.8 3.8 3.8 3.8 3.8 3.8 3.8 3.8 3.8 3.8 3.8 3.8 3.8 3.8 3.8 3.8 3.8 3.8 3.8 11.3 11.3 11.3 11.3 11.3 11.3 11.3 11.3 11.3 3.8 3.8 3.8 3.8 3.8 3.8 3.8 3.8 3.8 3.8 3.8 3.8 3.8 3.8 3.8 3.8 3.8 3.8 3.8 3.8 3.8 3.8 3.8 3.8 3.8 3.8 3.8 3.8 3.8 3.8 3.8 3.8 3.8 3.8 3.8 3.8<</th><th>HC 6 6 7 7 7 7 7 7 7 7 7 7 7 7 7 7 7 7 7</th><th>He W 34
04
04
04
04
04
07
07
07
07
07
07
07
07
11
11
11
11
11
11
11
11
11
11
11
11
11</th><th>LEH 0
3.6
3.6
3.6
3.6
3.6
3.6
3.6
3.6</th><th>ALEC V 4.5 4.5 4.5 4.5 4.5 4.5 4.5 3.5 13.5 13.5 13.5 13.5 13.5 13.5 13.5 13.5 13.5 13.5 13.5 13.5 13.5 13.5 13.5 13.5 13.5 13.5 13.5 13.5 13.3 13.3 13.3 13.3 13.3 13.3 13.3 13.3 13.3 13.3 13.3 13.3 13.3 13.3 13.3 13.3 13.3 13.3 13.3 13.3 13.3 13.3 13.3 13.3 13.3 3.3 13.3 3.3 13.3 3.3 13.3 3.3 13.3 3.3 3.9.9</th><th>WHC 4 4.3 4 4.3 4.3 4.3 4.3 4.3 4.3 4.3 3 4.3 3 4.3 3 4.3 3 4.3 3 4.3 3 4.3 3 8.6 6 8.6 12.9 12.9 12.9 12.9 12.9 12.9 12.9 8.6 6 8.6 6 8.6 6 8.6 6 8.6 7.5 7.5 7.5 7.5 7.5 15.1 15.1 15.1 15.1 15.1 15.1 15.1 15.1 15.2 22.6 22.6 22.6 22.6 22.6</th><th>VENC LU LI
1.1
1.1
1.1
1.1
1.1
1.1
1.1
1.</th><th>HC W 38
38
38
38
38
38
38
38
38
75
75
75
75
75
75
75
75
75
75
75
75
75</th><th>EHC
4.5
4.5
4.5
4.5
4.5
9.0
9.0
9.0
9.0
9.0
9.0
9.0
9.0
9.0
9.0</th></td<></th></t<> | $\begin{array}{c c c c c c c } & \mbox{if} & if$ | ICC 2.9 2.9 2.9 2.9 2.9 5.9 5.9 5.9 5.9 5.9 8.8 1 8.8 1 8.8 1 5.9 5.9 5.9 5.9 7.9 2.9 2.9 2.9 2.9 2.9 2.9 2.9 3.8 1 3.8 1 7.6 1 7.6 1 7.6 1 1.1.4 1 1.1.4 1 1.1.4 1 1.1.4 1 1.1.4 1

 | H 0 36 0.0 36 0.0 36 0.0 36 0.0 36 0.0 72 0.0 72 0.0 72 0.0 8 0.0 8 0.0 8 0.0 9 0.0 10 0.0 10 0.0 10 0.0 10 0.0 10 0.0 10 0.0 10 0.0 10 0.0 10 0.0 10 0.0 10 0.0 10 0.0 10 0.0 11 0.0 12 0.0 13 0.0 14 0.0 15 0.0 16 0.0 17 0.0 16 0.0
 | c k 04 04 04 04 04 04 04 04 04 04 04 04 04 04 07 07 07 07 11 11 11 11 07 07 07 07 07 07 07 07 07 07 07 07 07 07 07 07 07 07 07 07 07 07 08 04 09 04 04 04 05 07 07 03 07 04 04 04 05 04 04 04 05 04 05 04 05 <td< th=""><th>WEE 0.3 3.6 0.3 3.6 0.3 3.6 0.3 3.6 0.3 3.6 0.3 3.6 0.3 3.6 0.7 7.2 0.7 7.2 0.7 7.2 1.0 0.07 1.0 0.10.7 1.0 0.10.7 1.0 0.10.7 7.2 0.3 0.7 7.2 0.3 3.6 0.3 3.6 0.3 3.6 0.3 3.6 0.3 3.6 0.3 3.6 0.3 3.6 0.3 3.6 0.3 3.6 0.3 3.6 0.3 3.6 0.3 3.6 0.3 3.6 0.3 3.6 0.3 3.6 0.3 3.6 0.3</th><th>WLH WLC 3.6 -4 3.6 -4 3.6 -4 3.6 -4 3.6 -4 3.6 -4 3.6 -4 3.6 -4 3.6 -4 3.6 -4 3.6 -4 7.2 8 7.2 8 10.7 12 10.7 12 10.7 12 10.7 12 10.7 12 10.7 12 10.7 12 10.7 12 10.7 12 10.7 12 10.7 12 3.6 -4 3.6 -4 3.6 -4 9.8 12 1.4 9 9.8 12 1.4 2 1.4.7 22 1.4.7 22</th><th>WEH Off 3 0.6 3.3 0.6 3.3 0.6 6.6 1.3 6.6 1.3 6.6 1.3 6.6 1.3 6.6 1.3 6.6 1.3 6.6 1.3 6.6 1.3 6.6 1.3 6.7 1.9 9.9 1.9 9.9 1.9 9.9 1.9 9.9 1.9 9.9 1.9 9.8 1.3 8.6 1.3 8.6 1.3 8.6 1.3 8.6 1.3 8.6 1.3 8.6 1.3 8.6
1.3 8.6 1.3 8.6 1.3 8.6 1.3 8.6 1.3 8.6 1.3 8.6 1.3 8.7</th><th>VEC WHC 1.1 1.1 1.1 1.1 1.1 1.1 1.1 1.1 1.1 1.1 1.1 1.1 1.1 1.1 1.1 1.1 1.1 1.1 1.1 1.1 1.1 1.1 1.1 1.1 1.1 1.1 1.2 2.2 2.2 2.2 3.2 2.2 3.2 2.2 3.2 2.2 2.2 2.2 2.2 2.2 2.2 2.2 2.2 2.2 2.2 2.2 2.2 2.2 2.2 2.2 2.2 2.2 2.2 2.2 2.2 2.2 2.2 2.2 2.2 2.2 2.2 2.2 2.2 2.2 2.2</th><th>Leff D 0 20 0 20 0 20 0 20 0 20 0 20 0 20 0 50 0 50 0 50 0 50 0 50 0 50 0 50 0 50 9 8.8 0 59 8.8 6.5 0 59 0 59 0 59 0 59 0 59 0 59 0 59 0 20 1 8.5 1 8.5 1 8.5 1 8.5 1 7.7 1 7.0 1 7.0 1 7.0</th><th>EC L 3.8 3.8 3.8 3.8 3.8 3.8 3.8 3.8 3.8 3.8 3.8 3.8 3.8 3.8 3.8 3.8 3.8 3.8 3.8 3.8 11.3 11.3 11.3 11.3 11.3 11.3 11.3 11.3 11.3 3.8 3.8 3.8 3.8 3.8 3.8 3.8 3.8 3.8 3.8 3.8 3.8 3.8 3.8 3.8 3.8 3.8 3.8 3.8 3.8 3.8 3.8 3.8 3.8 3.8 3.8 3.8 3.8 3.8 3.8 3.8 3.8 3.8 3.8 3.8 3.8<</th><th>HC 6 6 7 7 7 7 7 7 7 7 7 7 7 7 7 7 7 7 7</th><th>He W 34
04
04
04
04
04
07
07
07
07
07
07
07
07
11
11
11
11
11
11
11
11
11
11
11
11
11</th><th>LEH 0
3.6
3.6
3.6
3.6
3.6
3.6
3.6
3.6</th><th>ALEC V 4.5 4.5 4.5 4.5 4.5 4.5 4.5 3.5 13.5 13.5 13.5 13.5 13.5 13.5 13.5 13.5 13.5 13.5 13.5 13.5 13.5 13.5 13.5 13.5 13.5 13.5 13.5 13.5 13.3 13.3 13.3 13.3 13.3 13.3 13.3 13.3 13.3 13.3 13.3 13.3 13.3 13.3 13.3 13.3 13.3 13.3 13.3 13.3 13.3 13.3 13.3 13.3 13.3 3.3 13.3 3.3 13.3 3.3 13.3 3.3 13.3 3.3 3.9.9</th><th>WHC 4 4.3 4 4.3 4.3 4.3 4.3 4.3 4.3 4.3 3 4.3 3 4.3 3 4.3 3 4.3 3 4.3 3 4.3 3 8.6 6 8.6 12.9 12.9 12.9 12.9 12.9 12.9 12.9 8.6 6 8.6 6 8.6 6 8.6 6 8.6 7.5 7.5 7.5 7.5 7.5 15.1 15.1 15.1 15.1 15.1 15.1 15.1 15.1 15.2 22.6 22.6 22.6 22.6 22.6</th><th>VENC LU LI
1.1
1.1
1.1
1.1
1.1
1.1
1.1
1.</th><th>HC W 38
38
38
38
38
38
38
38
38
75
75
75
75
75
75
75
75
75
75
75
75
75</th><th>EHC
4.5
4.5
4.5
4.5
4.5
9.0
9.0
9.0
9.0
9.0
9.0
9.0
9.0
9.0
9.0</th></td<> | WEE 0.3 3.6 0.3 3.6 0.3 3.6 0.3 3.6 0.3 3.6 0.3 3.6 0.3 3.6 0.7 7.2 0.7 7.2 0.7 7.2 1.0 0.07 1.0
0.10.7 1.0 0.10.7 1.0 0.10.7 7.2 0.3 0.7 7.2 0.3 3.6 0.3 3.6 0.3 3.6 0.3 3.6 0.3 3.6 0.3 3.6 0.3 3.6 0.3 3.6 0.3 3.6 0.3 3.6 0.3 3.6 0.3 3.6 0.3 3.6 0.3 3.6 0.3 3.6 0.3 3.6 0.3
 | WLH WLC 3.6 -4 3.6 -4 3.6 -4 3.6 -4 3.6 -4 3.6 -4 3.6 -4 3.6 -4 3.6 -4 3.6 -4 3.6 -4 7.2 8 7.2 8 10.7 12 10.7 12 10.7 12 10.7 12 10.7 12 10.7 12 10.7 12 10.7 12 10.7 12 10.7 12 10.7 12 3.6 -4 3.6 -4 3.6 -4 9.8 12 1.4 9 9.8 12 1.4 2 1.4.7 22 1.4.7 22
 | WEH Off 3 0.6 3.3 0.6 3.3 0.6 6.6 1.3 6.6 1.3 6.6 1.3 6.6 1.3 6.6 1.3 6.6 1.3 6.6 1.3 6.6 1.3 6.6 1.3 6.7 1.9 9.9 1.9 9.9 1.9 9.9 1.9 9.9 1.9 9.9 1.9 9.8 1.3 8.6 1.3 8.6 1.3 8.6 1.3 8.6 1.3 8.6 1.3 8.6 1.3 8.6 1.3 8.6 1.3 8.6 1.3 8.6 1.3 8.6 1.3 8.6 1.3 8.6 1.3 8.7
 | VEC WHC 1.1 1.1 1.1 1.1 1.1 1.1 1.1 1.1 1.1 1.1 1.1 1.1 1.1 1.1 1.1 1.1 1.1 1.1 1.1 1.1 1.1 1.1 1.1 1.1 1.1 1.1 1.2 2.2 2.2 2.2 3.2 2.2 3.2 2.2 3.2 2.2 2.2 2.2 2.2 2.2 2.2 2.2 2.2 2.2 2.2 2.2 2.2 2.2 2.2 2.2 2.2 2.2 2.2 2.2 2.2 2.2 2.2 2.2 2.2 2.2 2.2 2.2 2.2 2.2 2.2 | Leff D 0 20 0 20 0 20 0 20 0 20 0 20 0 20 0 50 0 50 0 50 0 50 0 50 0 50 0 50 0 50 9 8.8 0 59 8.8 6.5 0 59 0 59 0 59 0 59 0 59 0 59 0 59 0 20 1 8.5 1 8.5 1 8.5 1 8.5 1 7.7 1 7.0 1 7.0 1 7.0
 | EC L 3.8 3.8 3.8 3.8 3.8 3.8 3.8 3.8 3.8 3.8 3.8 3.8 3.8 3.8 3.8 3.8 3.8 3.8 3.8 3.8 11.3 11.3 11.3 11.3 11.3 11.3 11.3 11.3 11.3 3.8 3.8 3.8 3.8 3.8 3.8 3.8 3.8 3.8 3.8 3.8 3.8 3.8 3.8 3.8 3.8 3.8 3.8 3.8 3.8 3.8 3.8 3.8 3.8 3.8 3.8 3.8 3.8 3.8 3.8 3.8 3.8 3.8 3.8 3.8 3.8< | HC 6 6 7 7 7 7 7 7 7 7 7 7 7 7 7 7 7 7 7
 | He W 34
04
04
04
04
04
07
07
07
07
07
07
07
07
11
11
11
11
11
11
11
11
11
11
11
11
11 | LEH 0
3.6
3.6
3.6
3.6
3.6
3.6
3.6
3.6 | ALEC V 4.5 4.5 4.5 4.5 4.5 4.5 4.5 3.5 13.5 13.5 13.5 13.5 13.5 13.5 13.5 13.5 13.5 13.5 13.5 13.5 13.5 13.5 13.5 13.5 13.5 13.5 13.5 13.5 13.3 13.3 13.3 13.3 13.3 13.3 13.3 13.3 13.3 13.3 13.3 13.3 13.3 13.3 13.3 13.3 13.3 13.3 13.3 13.3 13.3 13.3 13.3 13.3 13.3 3.3 13.3 3.3 13.3 3.3 13.3 3.3 13.3 3.3 3.9.9
 | WHC 4 4.3 4 4.3 4.3 4.3 4.3 4.3 4.3 4.3 3 4.3 3 4.3 3 4.3 3 4.3 3 4.3 3 4.3 3 8.6 6 8.6 12.9 12.9 12.9 12.9 12.9 12.9 12.9 8.6 6 8.6 6 8.6 6 8.6 6 8.6 7.5 7.5 7.5 7.5 7.5 15.1 15.1 15.1 15.1 15.1 15.1 15.1 15.1 15.2 22.6 22.6 22.6 22.6 22.6 | VENC LU LI
1.1
1.1
1.1
1.1
1.1
1.1
1.1
1. | HC W 38
38
38
38
38
38
38
38
38
75
75
75
75
75
75
75
75
75
75
75
75
75 | EHC
4.5
4.5
4.5
4.5
4.5
9.0
9.0
9.0
9.0
9.0
9.0
9.0
9.0
9.0
9.0
 |
| i
t
3
3
3
3
3
3
3
3
3
3
3
3
3
3
3
3
3
3 | 6 394,600 1 22.5.2 1 22.5.2 2 22.5.2 3 22.5.2 4 22.5.2 5 22.5.2 6 45.0 9 45.0 0 6.7.6 2 6.6.6 6 6.7.6 6 6.7.6 6 6.7.6 6 6.7.6 6 6.7.6 6 6.7.6 7 45.0 2 45.0 2 45.0 2 45.0 2 45.0 2 45.0 2 45.0 2 45.0 2 40.0 7 71.7 7 71.7 7 71.7 2 71.7 3 215.2 2 215.2 2 215.2 2 <t< th=""><th>perday
1081.1
2081.1
2081.1
2081.1
2081.1
2081.1
2081.1
3081.1
3081.1
3081.1
3081.1
3081.1
3081.1
3081.1
3081.1
3081.1
3081.1
3081.1
3081.1
3081.1
3081.1
3081.1
3081.1
3081.1
3081.1
3081.1
3081.1
3081.1
3081.1
3081.1
3081.1
3081.1
3081.1
3081.1
3081.1
3081.1
3081.1
3081.1
3081.1
3081.1
3081.1
3081.1
3081.1
3081.1
3081.1
3081.1
3081.1
3081.1
3081.1
3081.1
3081.1
3081.1
3081.1
3081.1
3081.1
3081.1
3081.1
3081.1
3081.1
3081.1
3081.1
3081.1
3081.1
3081.1
3081.1
3081.1
3081.1
3081.1
3081.1
3081.1
3081.1
3081.1
3081.1
3081.1
3081.1
3081.1
3081.1
3081.1
3081.1
3081.1
3081.1
3081.1
3081.1
3081.1
3081.1
3081.1
3081.1
3081.1
3081.1
3081.1
3081.1
3081.1
3081.1
3081.1
3081.1
3081.1
3081.1
3081.1
3081.1
3081.1
3081.1
3081.1
3081.1
3081.1
3081.1
3081.1
3081.1
3081.1
3081.1
3081.1
3081.1
3081.1
3081.1
3081.1
3081.1
3081.1
3081.1
3081.1
3081.1
3081.1
3081.1
3081.1
3081.1
3081.1
3081.1
3081.1
3081.1
3081.1
3081.1
3081.1
3081.1
3081.1
3081.1
3081.1
3081.1
3081.1
3081.1
3081.1
3081.1
3081.1
3081.1
3081.1
3081.1
3081.1
3081.1
3081.1
3081.1
3081.1
3081.1
3081.1
3081.1
3081.1
3081.1
3081.1
3081.1
3081.1
3081.1
3081.1
3081.1
3081.1
3081.1
3081.1
3081.1
3081.1
3081.1
3081.1
3081.1
3081.1
3081.1
3081.1
3081.1
3081.1
3081.1
3081.1
3081.1
3081.1
3081.1
3081.1
3081.1
3081.1
3081.1
3081.1
3081.1
3081.1
3081.1
3081.1
3081.1
3081.1
3081.1
3081.1
3081.1
3081.1
3081.1
3081.1
3081.1
3081.1
3081.1
3081.1
3081.1
3081.1
3081.1
3081.1
3081.1
3081.1
3081.1
3081.1
3081.1
3081.1
3081.1
3081.1
3081.1
3081.1
3081.1
3081.1
3081.1
3081.1
3081.1
3081.1
3081.1
3081.1
3081.1
3081.1
3081.1
3081.1
3081.1
3081.1
3081.1
3081.1
3081.1
3081.1
3081.1
3081.1
3081.1
3081.1
3081.1
3081.1
3081.1
3081.1
3081.1
3081.1
3081.1
3081.1
3081.1
3081.1
3081.1
3081.1
3081.1
3081.1
3081.1
3081.1
3081.1
3081.1
3081.1
3081.1
3081.1
3081.1
3081.1
3081.1
3081.1
3081.1
3081.1
3081.1
3081.1
3081.1
3081.1
3081.1
3081.1
3081.1
3081.1
3081.1
3081.1
3081.1
3081.1
3081.1
3081.1
3081.1
3081.1
3081.1
3081.1
3081.1
3081.1
3081.1
3081.1
3081.1
3081.1
3081.1
3081.1
3081.1
3081.1
3081.1
3081.1
30</th><th>45.05 4 3 E 2.9 0 2.9 0 2.9 0 2.9 0 2.9 0 5.9 0 5.9 0 8.8 0 8.8 0 8.8 0 8.8 0 8.8 0 8.8 0 8.8 0 9.9 0 9.9 0 8.8 0 8.8 0 8.8 0 9.9 0 13.8 0 14.40m 14 11.4 12 11.4 14 11.4 14 11.4 14 11.4 14</th><th>table bequired: a</th><th>6 WL WL 3 0.3 3.66 0.3 3.66 0.3 3.66 0.3 3.66 0.7 7.22 0.7 7.22 1.0 10.7 <t< th=""><th>0.6
0.6
0.6
1.3
1.3
1.3
1.9
1.9
1.9
1.9
1.9
1.9
1.9
1.9
1.9
1.9</th><th>WC Second S</th><th>$\begin{array}{c c c c c c } & \mbox{if}$</th><th>ICC 2.9 2.9 2.9 2.9 2.9 2.9 5.9 5.9 5.9 5.9 8.8 1<th>H H 36 0.0 36 0.0 36 0.0 36 0.0 36 0.0 37 0.0 38 0.0 39 0.0 30 0.0 30 0.0 30 0.0 30 0.0 30 0.0 30 0.0
31 0.0 35 0.0 36 0.0 36 0.0 36 0.0 36 0.0 36 0.0 36 0.0 36 0.0 36 0.0 36 0.0 36 0.0 37 0.0 38 0.0 39 0.0 30 0.0 31 0.0 32 0.0 33 0.0 <tr< th=""><th>c 84 04 94 04 94 04 94 04 94 04 94 07 97 11 11 11 11 11 11 11 11 12 97 07 73 73 73 73 73 147 73 147 147 147 147 147 147 147 147 147 147 147 147 147 147 147 147 147 147 147 147 147 147 147 147 147 147 147 147 147 147 147 147 147 147 147 147</th><th>WE 0.3 3.6 0.3 3.6 0.3 3.6 0.3 3.6 0.7 7.2 0.3 3.6 0.3 3.6 0.3 3.6 0.3 3.6 0.3 3.6 0.9 9.2 9.9 9.2 9.9 9.9 9.9 9.9 9.9 9.9 9.9 9.9 9.9 9.9 9.9</th><th> WH WIC WIC 3.6 4.3.6 4.3.6 4.3.6 4.3.6 4.3.6 4.3.6 4.7.2 8.7.2 8.7.2 8.7.2 8.7.2 8.7.2 10.7 11.0.7 12.10.7 12.10.7 12.10.7 12.2 8.6 4.3.6 4.4.9 15 WUC 4.9 14.9 19.8 11.4.7 22.14.7 23.14.7 24.14.7 24.14.7 25.14.7 2</th><th>WEH Wet a 0.6 a 0.7 b 1.3 b 1.4 b 1.5 b 1.5 b 1.6 b</th><th>VMEC WHC WHC 1.1 1.1 1.1 1.1 1.1 1.1 1.1 1.1 1.1 1.1 1.1 1.1 1.1 1.1 1.1 1.2 2.2 2.2 2.2 2.2 2.2 2.2 2.2 2.2 2.2 2.2 2.2 2.2 2.2 2.2 2.2 2.2 2.2 2.2 2.2 2.2 2.2 2.2 2.2 2.2 2.2 2.2 2.2 2.2 2.2 2.2 2.2 2.2 2.2 2.2 2.2 2.2 2.2 2.2 2.2 2.2 2.2 2.2 2.2 2.2 2.2 2.2 2.2 2.2 2.2 2.2 2.2 2.2 2.2 2.2 2.2 2.2</th><th>Leff L Q 29 Q 20 Q 88 Q 85</th><th>EC L 3.8.8 3.8.8 3.8.8 3.8.8 3.8.8 3.8.8 3.8.8 3.8.8 3.8.8 3.8.8 3.8.8 3.8.8 3.8.8 3.8.8 3.8.11.3 11.3.3 11.3.3 11.3.3 11.3.3 11.3.3 11.3.3 11.3.3 11.3.3 11.3.3 11.3.3 11.3.3 12.0.0 12.0.0 12.0.0 12.0.0 12.0.0 12.0.0 12.0.0 12.0.0 12.0.0 12.0.0 12.0.0 12.0.0 12.0.0 12.0.0 12.0.0 12.0.0 12.0.0 12.0.0 12.0.0 12.0.0 12.0.1 12.0.1 3.6.1 3.6.1.1 3.6.1.1 3.6.1.1</th><th>HC E 3.6 3.6 3.6 3.6 3.6 3.6 3.6 7.2 7.2 7.2 7.2 10.8 10.8 10.8 10.8 10.8 10.8 7.2 7.2 7.2 7.2 7.2 7.2 7.2 7.2 7.2 7.2 7.2 7.2 7.2 7.2 7.2 7.2 7.2 7.2 7.2 7.2 7.2 7.2 7.2 7.2 7.2 7.2 7.2 7.2 7.2 7.2 7.2 7.2 7.2 8.6.3 6.3 6.3 6.3 6.3 6.3 6.3 6.3 7.2 7.2 7.2 7.2 7.2 7.2 7.2<!--</th--><th>He () () () () () () () () () (</th><th>LEH W
3.6
3.6
3.6
3.6
3.6
3.6
3.6
3.6
7.2
7.2
7.2
7.2
7.2
7.2
7.2
7.2
7.2
7.2</th><th>ALEC V 4.5 4.5 4.5 4.5 4.5 4.5 4.5 4.5 4.5 3.5 13.5 13.5 13.5 13.5 13.5 13.5 13.5 13.5 13.5 13.5 13.5 13.5 13.5 13.5 13.5 13.5 13.5 13.5 13.3 13.3 13.3 13.3 13.3 13.3 13.3 13.3 13.3 13.3 13.3 13.3 13.3 13.3 13.3 13.3 13.3 13.3 13.3 13.3 13.3 13.3 13.3 13.3 13.3 13.3 13.3 13.3 13.3 13.3 13.3 13.3 13.3 13.3 13.3 <t< th=""><th>MUHC U 4
4.3
4.3
4.3
4.3
4.3
4.3
4.3
4.3
4.3
4.</th><th>VEHC LI L
1.1
1.1
1.1
1.1
1.1
1.1
1.1
1.</th><th>HHC WW
3.8
3.8
3.8
3.8
3.8
3.8
7.5
7.5
7.5
7.5
7.5
7.5
7.5
7.5
11.3
11.3
11.3
11.3
11.3
11.3
11.3
11</th><th>EHC
4.5
4.5
4.5
4.5
9.0
9.0
9.0
9.0
9.0
9.0
9.0
9.0
9.0
9.0</th></t<></th></th></tr<></th></th></t<></th></t<> |
perday
1081.1
2081.1
2081.1
2081.1
2081.1
2081.1
2081.1
3081.1
3081.1
3081.1
3081.1
3081.1
3081.1
3081.1
3081.1
3081.1
3081.1
3081.1
3081.1
3081.1
3081.1
3081.1
3081.1
3081.1
3081.1
3081.1
3081.1
3081.1
3081.1
3081.1
3081.1
3081.1
3081.1
3081.1
3081.1
3081.1
3081.1
3081.1
3081.1
3081.1
3081.1
3081.1
3081.1
3081.1
3081.1
3081.1
3081.1
3081.1
3081.1
3081.1
3081.1
3081.1
3081.1
3081.1
3081.1
3081.1
3081.1
3081.1
3081.1
3081.1
3081.1
3081.1
3081.1
3081.1
3081.1
3081.1
3081.1
3081.1
3081.1
3081.1
3081.1
3081.1
3081.1
3081.1
3081.1
3081.1
3081.1
3081.1
3081.1
3081.1
3081.1
3081.1
3081.1
3081.1
3081.1
3081.1
3081.1
3081.1
3081.1
3081.1
3081.1
3081.1
3081.1
3081.1
3081.1
3081.1
3081.1
3081.1
3081.1
3081.1
3081.1
3081.1
3081.1
3081.1
3081.1
3081.1
3081.1
3081.1
3081.1
3081.1
3081.1
3081.1
3081.1
3081.1
3081.1
3081.1
3081.1
3081.1
3081.1
3081.1
3081.1
3081.1
3081.1
3081.1
3081.1
3081.1
3081.1
3081.1
3081.1
3081.1
3081.1
3081.1
3081.1
3081.1
3081.1
3081.1
3081.1
3081.1
3081.1
3081.1
3081.1
3081.1
3081.1
3081.1
3081.1
3081.1
3081.1
3081.1
3081.1
3081.1
3081.1
3081.1
3081.1
3081.1
3081.1
3081.1
3081.1
3081.1
3081.1
3081.1
3081.1
3081.1
3081.1
3081.1
3081.1
3081.1
3081.1
3081.1
3081.1
3081.1
3081.1
3081.1
3081.1
3081.1
3081.1
3081.1
3081.1
3081.1
3081.1
3081.1
3081.1
3081.1
3081.1
3081.1
3081.1
3081.1
3081.1
3081.1
3081.1
3081.1
3081.1
3081.1
3081.1
3081.1
3081.1
3081.1
3081.1
3081.1
3081.1
3081.1
3081.1
3081.1
3081.1
3081.1
3081.1
3081.1
3081.1
3081.1
3081.1
3081.1
3081.1
3081.1
3081.1
3081.1
3081.1
3081.1
3081.1
3081.1
3081.1
3081.1
3081.1
3081.1
3081.1
3081.1
3081.1
3081.1
3081.1
3081.1
3081.1
3081.1
3081.1
3081.1
3081.1
3081.1
3081.1
3081.1
3081.1
3081.1
3081.1
3081.1
3081.1
3081.1
3081.1
3081.1
3081.1
3081.1
3081.1
3081.1
3081.1
3081.1
3081.1
3081.1
3081.1
3081.1
3081.1
3081.1
3081.1
3081.1
3081.1
3081.1
3081.1
3081.1
3081.1
3081.1
3081.1
3081.1
3081.1
3081.1
3081.1
3081.1
3081.1
3081.1
3081.1
3081.1
3081.1
3081.1
3081.1
3081.1
3081.1
3081.1
3081.1
3081.1
3081.1
3081.1
3081.1
3081.1
3081.1
3081.1
3081.1
3081.1
3081.1
30 | 45.05 4 3 E 2.9 0 2.9 0 2.9 0 2.9 0 2.9 0 5.9 0 5.9 0 8.8 0 8.8 0 8.8 0 8.8 0 8.8 0 8.8 0 8.8 0 9.9 0 9.9 0 8.8 0 8.8 0 8.8 0 9.9 0 13.8 0 14.40m 14 11.4 12 11.4 14 11.4 14 11.4 14 11.4 14

 | table bequired: a
 | 6 WL WL 3 0.3 3.66 0.3 3.66 0.3 3.66 0.3 3.66 0.7 7.22 0.7 7.22 1.0 10.7
 1.0 10.7 1.0 10.7 <t< th=""><th>0.6
0.6
0.6
1.3
1.3
1.3
1.9
1.9
1.9
1.9
1.9
1.9
1.9
1.9
1.9
1.9</th><th>WC Second S</th><th>$\begin{array}{c c c c c c } & \mbox{if}$</th><th>ICC 2.9 2.9 2.9 2.9 2.9 2.9 5.9 5.9 5.9 5.9 8.8 1<th>H H 36 0.0 36 0.0 36 0.0 36 0.0 36 0.0 37 0.0 38 0.0 39 0.0 30 0.0 30 0.0 30 0.0 30 0.0 30 0.0 30 0.0 31 0.0 35 0.0 36 0.0 36 0.0 36 0.0 36 0.0 36 0.0 36 0.0 36 0.0 36 0.0 36 0.0 36 0.0 37 0.0 38 0.0 39 0.0 30 0.0 31 0.0 32 0.0 33 0.0 <tr< th=""><th>c 84 04 94 04 94 04 94 04 94 04 94 07 97 11 11 11 11 11 11 11 11 12 97 07 73 73 73 73 73 147 73 147 147 147 147 147 147 147 147 147 147 147 147 147 147 147 147 147 147 147 147 147 147 147 147 147 147 147 147 147 147 147 147 147 147 147 147</th><th>WE 0.3 3.6 0.3 3.6 0.3 3.6 0.3 3.6 0.7 7.2 0.3 3.6 0.3 3.6 0.3 3.6 0.3 3.6 0.3 3.6 0.9 9.2 9.9 9.2 9.9 9.9 9.9 9.9 9.9 9.9 9.9 9.9 9.9 9.9 9.9</th><th> WH WIC WIC 3.6 4.3.6 4.3.6 4.3.6 4.3.6 4.3.6 4.3.6 4.7.2 8.7.2 8.7.2 8.7.2 8.7.2 8.7.2 10.7 11.0.7 12.10.7 12.10.7 12.10.7 12.2 8.6 4.3.6 4.4.9 15 WUC 4.9 14.9 19.8 11.4.7 22.14.7 23.14.7 24.14.7 24.14.7 25.14.7 2</th><th>WEH Wet a 0.6 a 0.7 b 1.3 b 1.4 b 1.5 b 1.5 b 1.6 b</th><th>VMEC WHC WHC 1.1 1.1 1.1 1.1 1.1 1.1 1.1 1.1 1.1 1.1 1.1 1.1 1.1 1.1 1.1 1.2 2.2 2.2 2.2 2.2 2.2 2.2 2.2 2.2 2.2 2.2 2.2 2.2 2.2 2.2 2.2 2.2 2.2 2.2 2.2 2.2 2.2 2.2 2.2 2.2 2.2 2.2 2.2 2.2 2.2 2.2 2.2 2.2 2.2 2.2 2.2 2.2 2.2 2.2 2.2 2.2 2.2 2.2 2.2 2.2 2.2 2.2 2.2 2.2 2.2 2.2 2.2 2.2 2.2 2.2 2.2 2.2</th><th>Leff L Q 29 Q 20 Q 88 Q 85</th><th>EC L 3.8.8 3.8.8 3.8.8 3.8.8 3.8.8 3.8.8 3.8.8 3.8.8 3.8.8 3.8.8 3.8.8 3.8.8 3.8.8 3.8.8 3.8.11.3 11.3.3 11.3.3 11.3.3 11.3.3 11.3.3 11.3.3 11.3.3 11.3.3 11.3.3 11.3.3 11.3.3 12.0.0 12.0.0 12.0.0 12.0.0 12.0.0 12.0.0 12.0.0 12.0.0 12.0.0 12.0.0 12.0.0 12.0.0 12.0.0 12.0.0 12.0.0 12.0.0 12.0.0 12.0.0 12.0.0 12.0.0 12.0.1 12.0.1 3.6.1 3.6.1.1 3.6.1.1 3.6.1.1</th><th>HC E 3.6 3.6 3.6 3.6 3.6 3.6 3.6 7.2 7.2 7.2 7.2 10.8 10.8 10.8 10.8 10.8 10.8 7.2 7.2 7.2 7.2 7.2 7.2 7.2 7.2 7.2 7.2 7.2 7.2 7.2 7.2 7.2 7.2 7.2 7.2 7.2 7.2 7.2 7.2 7.2 7.2 7.2 7.2 7.2 7.2 7.2 7.2 7.2 7.2 7.2 8.6.3 6.3 6.3 6.3 6.3 6.3 6.3 6.3 7.2 7.2 7.2 7.2 7.2 7.2 7.2<!--</th--><th>He () () () () () () () () () (</th><th>LEH W
3.6
3.6
3.6
3.6
3.6
3.6
3.6
3.6
7.2
7.2
7.2
7.2
7.2
7.2
7.2
7.2
7.2
7.2</th><th>ALEC V 4.5 4.5 4.5 4.5 4.5 4.5 4.5 4.5 4.5 3.5 13.5 13.5 13.5 13.5 13.5 13.5 13.5 13.5 13.5 13.5 13.5 13.5 13.5 13.5 13.5 13.5 13.5 13.5 13.3 13.3 13.3 13.3 13.3 13.3 13.3 13.3 13.3 13.3 13.3 13.3 13.3 13.3 13.3 13.3 13.3 13.3 13.3 13.3 13.3 13.3 13.3 13.3 13.3 13.3 13.3 13.3 13.3 13.3 13.3 13.3 13.3 13.3 13.3 <t< th=""><th>MUHC U 4
4.3
4.3
4.3
4.3
4.3
4.3
4.3
4.3
4.3
4.</th><th>VEHC LI L
1.1
1.1
1.1
1.1
1.1
1.1
1.1
1.</th><th>HHC WW
3.8
3.8
3.8
3.8
3.8
3.8
7.5
7.5
7.5
7.5
7.5
7.5
7.5
7.5
11.3
11.3
11.3
11.3
11.3
11.3
11.3
11</th><th>EHC
4.5
4.5
4.5
4.5
9.0
9.0
9.0
9.0
9.0
9.0
9.0
9.0
9.0
9.0</th></t<></th></th></tr<></th></th></t<>
 | 0.6
0.6
0.6
1.3
1.3
1.3
1.9
1.9
1.9
1.9
1.9
1.9
1.9
1.9
1.9
1.9 | WC Second S
 | $\begin{array}{c c c c c c } & \mbox{if} $ | ICC 2.9 2.9 2.9 2.9 2.9 2.9 5.9 5.9 5.9 5.9 8.8 1 <th>H H 36 0.0 36 0.0 36 0.0 36 0.0 36 0.0 37 0.0 38 0.0 39 0.0 30 0.0 30 0.0 30 0.0 30 0.0 30 0.0 30 0.0 31 0.0 35 0.0 36 0.0 36 0.0 36 0.0 36 0.0 36 0.0 36 0.0 36 0.0 36 0.0 36 0.0 36 0.0 37 0.0 38 0.0 39 0.0 30 0.0 31 0.0 32 0.0 33 0.0 <tr< th=""><th>c 84 04 94 04 94 04 94 04 94 04 94 07 97 11 11 11 11 11 11 11 11 12 97 07 73 73 73 73 73 147 73 147 147 147 147 147 147 147 147 147 147 147 147 147 147 147 147 147 147 147 147 147 147 147 147 147 147 147 147 147 147 147 147 147 147 147 147</th><th>WE 0.3 3.6 0.3 3.6 0.3 3.6 0.3 3.6 0.7 7.2 0.3 3.6 0.3 3.6 0.3 3.6 0.3 3.6 0.3 3.6 0.9 9.2 9.9 9.2 9.9 9.9 9.9 9.9 9.9 9.9 9.9 9.9 9.9 9.9 9.9</th><th> WH WIC WIC 3.6 4.3.6 4.3.6 4.3.6 4.3.6 4.3.6 4.3.6 4.7.2 8.7.2 8.7.2 8.7.2 8.7.2 8.7.2 10.7 11.0.7 12.10.7 12.10.7 12.10.7 12.2 8.6 4.3.6 4.4.9 15 WUC 4.9 14.9 19.8 11.4.7 22.14.7 23.14.7 24.14.7 24.14.7 25.14.7 2</th><th>WEH Wet a 0.6 a 0.7 b 1.3 b 1.4
 b 1.5 b 1.5 b 1.6 b</th><th>VMEC WHC WHC 1.1 1.1 1.1 1.1 1.1 1.1 1.1 1.1 1.1 1.1 1.1 1.1 1.1 1.1 1.1 1.2 2.2 2.2 2.2 2.2 2.2 2.2 2.2 2.2 2.2 2.2 2.2 2.2 2.2 2.2 2.2 2.2 2.2 2.2 2.2 2.2 2.2 2.2 2.2 2.2 2.2 2.2 2.2 2.2 2.2 2.2 2.2 2.2 2.2 2.2 2.2 2.2 2.2 2.2 2.2 2.2 2.2 2.2 2.2 2.2 2.2 2.2 2.2 2.2 2.2 2.2 2.2 2.2 2.2 2.2 2.2 2.2</th><th>Leff L Q 29 Q 20 Q 88 Q 85</th><th>EC L 3.8.8 3.8.8 3.8.8 3.8.8 3.8.8 3.8.8 3.8.8 3.8.8 3.8.8 3.8.8 3.8.8 3.8.8 3.8.8 3.8.8 3.8.11.3 11.3.3 11.3.3 11.3.3 11.3.3 11.3.3 11.3.3 11.3.3 11.3.3 11.3.3 11.3.3 11.3.3 12.0.0 12.0.0 12.0.0 12.0.0 12.0.0 12.0.0 12.0.0 12.0.0 12.0.0 12.0.0 12.0.0 12.0.0 12.0.0 12.0.0 12.0.0 12.0.0 12.0.0 12.0.0 12.0.0 12.0.0 12.0.1 12.0.1 3.6.1 3.6.1.1 3.6.1.1 3.6.1.1</th><th>HC E 3.6 3.6 3.6 3.6 3.6 3.6 3.6 7.2 7.2 7.2 7.2 10.8 10.8 10.8 10.8 10.8 10.8 7.2 7.2 7.2 7.2 7.2 7.2 7.2 7.2 7.2 7.2 7.2 7.2 7.2 7.2 7.2 7.2 7.2 7.2 7.2 7.2 7.2 7.2 7.2 7.2 7.2 7.2 7.2 7.2 7.2 7.2 7.2 7.2 7.2 8.6.3 6.3 6.3 6.3 6.3 6.3 6.3 6.3 7.2 7.2 7.2 7.2 7.2 7.2 7.2<!--</th--><th>He () () () () () () () () () (</th><th>LEH W
3.6
3.6
3.6
3.6
3.6
3.6
3.6
3.6
7.2
7.2
7.2
7.2
7.2
7.2
7.2
7.2
7.2
7.2</th><th>ALEC V 4.5 4.5 4.5 4.5 4.5 4.5 4.5 4.5 4.5 3.5 13.5 13.5 13.5 13.5 13.5 13.5 13.5 13.5 13.5 13.5 13.5 13.5 13.5 13.5 13.5 13.5 13.5 13.5 13.3 13.3 13.3 13.3 13.3 13.3 13.3 13.3 13.3 13.3 13.3 13.3 13.3 13.3 13.3 13.3 13.3 13.3 13.3 13.3 13.3 13.3 13.3 13.3 13.3 13.3 13.3 13.3 13.3 13.3 13.3 13.3 13.3 13.3 13.3 <t< th=""><th>MUHC U 4
4.3
4.3
4.3
4.3
4.3
4.3
4.3
4.3
4.3
4.</th><th>VEHC LI L
1.1
1.1
1.1
1.1
1.1
1.1
1.1
1.</th><th>HHC WW
3.8
3.8
3.8
3.8
3.8
3.8
7.5
7.5
7.5
7.5
7.5
7.5
7.5
7.5
11.3
11.3
11.3
11.3
11.3
11.3
11.3
11</th><th>EHC
4.5
4.5
4.5
4.5
9.0
9.0
9.0
9.0
9.0
9.0
9.0
9.0
9.0
9.0</th></t<></th></th></tr<></th> | H H 36 0.0 36 0.0 36 0.0 36 0.0 36 0.0 37 0.0 38 0.0 39 0.0 30 0.0 30 0.0 30 0.0 30 0.0 30 0.0 30 0.0 31 0.0 35 0.0 36 0.0 36 0.0 36 0.0 36 0.0 36 0.0 36 0.0 36 0.0 36 0.0 36 0.0 36 0.0 37 0.0 38 0.0 39 0.0 30 0.0
 31 0.0 32 0.0 33 0.0 <tr< th=""><th>c 84 04 94 04 94 04 94 04 94 04 94 07 97 11 11 11 11 11 11 11 11 12 97 07 73 73 73 73 73 147 73 147 147 147 147 147 147 147 147 147 147 147 147 147 147 147 147 147 147 147 147 147 147 147 147 147 147 147 147 147 147 147 147 147 147 147 147</th><th>WE 0.3 3.6 0.3 3.6 0.3 3.6 0.3 3.6 0.7 7.2 0.3 3.6 0.3 3.6 0.3 3.6 0.3 3.6 0.3 3.6 0.9 9.2 9.9 9.2 9.9 9.9 9.9 9.9 9.9 9.9 9.9 9.9 9.9 9.9 9.9</th><th> WH WIC WIC 3.6 4.3.6 4.3.6 4.3.6 4.3.6 4.3.6 4.3.6 4.7.2 8.7.2 8.7.2 8.7.2 8.7.2 8.7.2 10.7 11.0.7 12.10.7 12.10.7 12.10.7 12.2 8.6 4.3.6 4.4.9 15 WUC 4.9 14.9 19.8 11.4.7 22.14.7 23.14.7 24.14.7 24.14.7 25.14.7 2</th><th>WEH Wet a 0.6 a 0.7 b 1.3 b 1.4 b 1.5 b 1.5 b 1.6 b</th><th>VMEC WHC WHC 1.1 1.1 1.1 1.1 1.1 1.1 1.1 1.1 1.1 1.1 1.1 1.1 1.1 1.1 1.1 1.2 2.2 2.2 2.2 2.2 2.2 2.2 2.2 2.2 2.2 2.2 2.2 2.2 2.2 2.2 2.2 2.2 2.2 2.2 2.2 2.2 2.2 2.2 2.2 2.2 2.2 2.2 2.2 2.2 2.2 2.2 2.2 2.2 2.2 2.2 2.2 2.2 2.2 2.2 2.2 2.2 2.2 2.2 2.2 2.2 2.2 2.2 2.2 2.2 2.2 2.2 2.2 2.2 2.2 2.2 2.2 2.2</th><th>Leff L Q 29 Q 20 Q 88 Q 85</th><th>EC L 3.8.8 3.8.8 3.8.8 3.8.8 3.8.8 3.8.8 3.8.8 3.8.8 3.8.8 3.8.8 3.8.8 3.8.8 3.8.8 3.8.8 3.8.11.3 11.3.3 11.3.3 11.3.3 11.3.3 11.3.3 11.3.3 11.3.3 11.3.3 11.3.3 11.3.3 11.3.3 12.0.0 12.0.0 12.0.0 12.0.0 12.0.0 12.0.0 12.0.0 12.0.0 12.0.0 12.0.0 12.0.0 12.0.0 12.0.0 12.0.0 12.0.0 12.0.0 12.0.0 12.0.0 12.0.0 12.0.0 12.0.1 12.0.1 3.6.1 3.6.1.1 3.6.1.1 3.6.1.1</th><th>HC E 3.6 3.6 3.6 3.6 3.6 3.6 3.6 7.2 7.2 7.2 7.2 10.8 10.8 10.8 10.8 10.8 10.8 7.2 7.2 7.2 7.2 7.2 7.2 7.2 7.2 7.2 7.2 7.2 7.2 7.2 7.2 7.2 7.2 7.2 7.2 7.2 7.2 7.2 7.2 7.2 7.2 7.2 7.2 7.2 7.2 7.2 7.2 7.2 7.2 7.2 8.6.3 6.3 6.3 6.3 6.3 6.3 6.3 6.3 7.2 7.2 7.2 7.2 7.2 7.2 7.2<!--</th--><th>He () () () () () () () () () (</th><th>LEH W
3.6
3.6
3.6
3.6
3.6
3.6
3.6
3.6
7.2
7.2
7.2
7.2
7.2
7.2
7.2
7.2
7.2
7.2</th><th>ALEC V 4.5 4.5 4.5 4.5 4.5 4.5 4.5 4.5 4.5 3.5 13.5 13.5 13.5 13.5 13.5 13.5 13.5 13.5 13.5 13.5 13.5 13.5 13.5 13.5 13.5 13.5 13.5 13.5 13.3 13.3 13.3 13.3 13.3 13.3 13.3 13.3 13.3 13.3 13.3 13.3 13.3 13.3 13.3 13.3 13.3 13.3 13.3 13.3 13.3 13.3 13.3 13.3 13.3 13.3 13.3 13.3 13.3 13.3 13.3 13.3 13.3 13.3 13.3 <t< th=""><th>MUHC U 4
4.3
4.3
4.3
4.3
4.3
4.3
4.3
4.3
4.3
4.</th><th>VEHC LI L
1.1
1.1
1.1
1.1
1.1
1.1
1.1
1.</th><th>HHC WW
3.8
3.8
3.8
3.8
3.8
3.8
7.5
7.5
7.5
7.5
7.5
7.5
7.5
7.5
11.3
11.3
11.3
11.3
11.3
11.3
11.3
11</th><th>EHC
4.5
4.5
4.5
4.5
9.0
9.0
9.0
9.0
9.0
9.0
9.0
9.0
9.0
9.0</th></t<></th></th></tr<>
 | c 84 04 94 04 94 04 94 04 94 04 94 07 97 11 11 11 11 11 11 11 11 12 97 07 73 73 73 73 73 147 73 147 147 147 147 147 147 147 147 147 147 147 147 147 147 147 147 147 147 147 147 147 147 147 147 147 147 147 147 147 147 147 147 147 147 147 147
 | WE 0.3 3.6 0.3 3.6 0.3 3.6 0.3 3.6 0.7 7.2 0.3 3.6 0.3 3.6 0.3 3.6 0.3 3.6 0.3 3.6 0.9 9.2 9.9 9.2 9.9 9.9 9.9 9.9 9.9 9.9 9.9 9.9 9.9 9.9 9.9
 | WH WIC WIC 3.6 4.3.6 4.3.6 4.3.6 4.3.6 4.3.6 4.3.6 4.7.2 8.7.2 8.7.2 8.7.2 8.7.2 8.7.2 10.7 11.0.7 12.10.7 12.10.7 12.10.7 12.2 8.6 4.3.6 4.4.9 15 WUC 4.9 14.9 19.8 11.4.7 22.14.7 23.14.7 24.14.7 24.14.7 25.14.7 2
 | WEH Wet a 0.6 a 0.7 b 1.3 b 1.4 b 1.5 b 1.5 b 1.6 b
 | VMEC WHC WHC 1.1 1.1 1.1 1.1 1.1 1.1 1.1 1.1 1.1 1.1 1.1 1.1 1.1 1.1 1.1 1.2 2.2 2.2 2.2 2.2 2.2 2.2 2.2 2.2 2.2 2.2 2.2 2.2 2.2 2.2 2.2 2.2 2.2 2.2 2.2 2.2 2.2 2.2 2.2 2.2 2.2 2.2 2.2 2.2 2.2 2.2 2.2 2.2 2.2 2.2 2.2 2.2 2.2 2.2 2.2 2.2 2.2 2.2 2.2 2.2 2.2 2.2 2.2 2.2 2.2 2.2 2.2 2.2 2.2 2.2 2.2 2.2 | Leff L Q 29 Q 20 Q 88 Q 85
 | EC L 3.8.8 3.8.8 3.8.8 3.8.8 3.8.8 3.8.8 3.8.8 3.8.8 3.8.8 3.8.8 3.8.8 3.8.8 3.8.8 3.8.8 3.8.11.3 11.3.3 11.3.3 11.3.3 11.3.3 11.3.3 11.3.3 11.3.3 11.3.3 11.3.3 11.3.3 11.3.3 12.0.0 12.0.0 12.0.0 12.0.0 12.0.0 12.0.0 12.0.0 12.0.0 12.0.0 12.0.0 12.0.0 12.0.0 12.0.0 12.0.0 12.0.0 12.0.0 12.0.0 12.0.0 12.0.0 12.0.0 12.0.1 12.0.1 3.6.1 3.6.1.1 3.6.1.1 3.6.1.1
 | HC E 3.6 3.6 3.6 3.6 3.6 3.6 3.6 7.2 7.2 7.2 7.2 10.8 10.8 10.8 10.8 10.8 10.8 7.2 7.2 7.2 7.2 7.2 7.2 7.2 7.2 7.2 7.2 7.2 7.2 7.2 7.2 7.2 7.2 7.2 7.2 7.2 7.2 7.2 7.2 7.2 7.2 7.2 7.2 7.2 7.2 7.2 7.2 7.2 7.2 7.2 8.6.3 6.3 6.3 6.3 6.3 6.3 6.3 6.3 7.2 7.2 7.2 7.2 7.2 7.2 7.2 </th <th>He () () () () () () () () () (</th> <th>LEH W
3.6
3.6
3.6
3.6
3.6
3.6
3.6
3.6
7.2
7.2
7.2
7.2
7.2
7.2
7.2
7.2
7.2
7.2</th> <th>ALEC V 4.5 4.5 4.5 4.5 4.5 4.5 4.5 4.5 4.5 3.5 13.5 13.5 13.5 13.5 13.5 13.5 13.5 13.5 13.5 13.5 13.5 13.5 13.5 13.5 13.5 13.5 13.5 13.5 13.3 13.3 13.3 13.3 13.3 13.3 13.3 13.3 13.3 13.3 13.3 13.3 13.3 13.3 13.3 13.3 13.3 13.3 13.3 13.3 13.3 13.3 13.3 13.3 13.3 13.3 13.3 13.3 13.3 13.3 13.3 13.3 13.3 13.3 13.3 <t< th=""><th>MUHC U 4
4.3
4.3
4.3
4.3
4.3
4.3
4.3
4.3
4.3
4.</th><th>VEHC LI L
1.1
1.1
1.1
1.1
1.1
1.1
1.1
1.</th><th>HHC WW
3.8
3.8
3.8
3.8
3.8
3.8
7.5
7.5
7.5
7.5
7.5
7.5
7.5
7.5
11.3
11.3
11.3
11.3
11.3
11.3
11.3
11</th><th>EHC
4.5
4.5
4.5
4.5
9.0
9.0
9.0
9.0
9.0
9.0
9.0
9.0
9.0
9.0</th></t<></th> | He () () () () () () () () () (| LEH W
3.6
3.6
3.6
3.6
3.6
3.6
3.6
3.6
7.2
7.2
7.2
7.2
7.2
7.2
7.2
7.2
7.2
7.2 | ALEC V 4.5 4.5 4.5 4.5 4.5 4.5 4.5 4.5 4.5 3.5 13.5 13.5 13.5 13.5 13.5 13.5 13.5 13.5 13.5 13.5 13.5 13.5 13.5 13.5 13.5 13.5 13.5 13.5 13.3 13.3 13.3 13.3 13.3 13.3 13.3 13.3 13.3 13.3 13.3 13.3 13.3 13.3 13.3 13.3 13.3 13.3 13.3 13.3 13.3 13.3 13.3 13.3 13.3 13.3 13.3 13.3 13.3 13.3 13.3 13.3 13.3 13.3 13.3 <t< th=""><th>MUHC U 4
4.3
4.3
4.3
4.3
4.3
4.3
4.3
4.3
4.3
4.</th><th>VEHC LI L
1.1
1.1
1.1
1.1
1.1
1.1
1.1
1.</th><th>HHC WW
3.8
3.8
3.8
3.8
3.8
3.8
7.5
7.5
7.5
7.5
7.5
7.5
7.5
7.5
11.3
11.3
11.3
11.3
11.3
11.3
11.3
11</th><th>EHC
4.5
4.5
4.5
4.5
9.0
9.0
9.0
9.0
9.0
9.0
9.0
9.0
9.0
9.0</th></t<>
 | MUHC U 4
4.3
4.3
4.3
4.3
4.3
4.3
4.3
4.3
4.3
4. | VEHC LI L
1.1
1.1
1.1
1.1
1.1
1.1
1.1
1. | HHC WW
3.8
3.8
3.8
3.8
3.8
3.8
7.5
7.5
7.5
7.5
7.5
7.5
7.5
7.5
11.3
11.3
11.3
11.3
11.3
11.3
11.3
11
 | EHC
4.5
4.5
4.5
4.5
9.0
9.0
9.0
9.0
9.0
9.0
9.0
9.0
9.0
9.0 |
| | 6 394,600 1 22.53 1 22.52 2 22.52 3 22.52 4 22.52 5 22.52 5 22.52 6 45.03 9 45.03 0 6.67.66 6 67.66 6 67.66 6 67.66 6 67.66 6 67.66 6 67.67 6 67.67 7 45.02 2 20 0 45.00 2 20 0 45.00 2 20 2 20 2 20 2 20 0 45.03 0 7.77 7 7.77 7 7.77 7 7.72 7 7.72 7 7.72

 | perday
1081.1
22
W
0
0.60.0
0.60.0
0.60.0
0.60.0
0.60.0
0.60.0
0.60.0
0.60.0
0.60.0
0.60.0
0.60.0
0.60.0
0.60.0
0.60.0
0.60.0
0.60.0
0.60.0
0.60.0
0.60.0
0.60.0
0.60.0
0.60.0
0.60.0
0.60.0
0.60.0
0.60.0
0.60.0
0.60.0
0.60.0
0.60.0
0.60.0
0.60.0
0.60.0
0.60.0
0.60.0
0.60.0
0.60.0
0.60.0
0.60.0
0.60.0
0.60.0
0.60.0
0.60.0
0.60.0
0.60.0
0.60.0
0.60.0
0.60.0
0.60.0
0.60.0
0.60.0
0.60.0
0.60.0
0.60.0
0.60.0
0.60.0
0.60.0
0.60.0
0.60.0
0.60.0
0.60.0
0.60.0
0.60.0
0.60.0
0.60.0
0.60.0
0.60.0
0.60.0
0.60.0
0.60.0
0.60.0
0.60.0
0.60.0
0.60.0
0.60.0
0.60.0
0.60.0
0.60.0
0.60.0
0.60.0
0.60.0
0.60.0
0.60.0
0.60.0
0.60.0
0.60.0
0.60.0
0.60.0
0.60.0
0.60.0
0.60.0
0.60.0
0.60.0
0.60.0
0.60.0
0.60.0
0.60.0
0.60.0
0.60.0
0.60.0
0.60.0
0.60.0
0.60.0
0.00.0
0.00.0
0.00.0
0.00.0
0.00.0
0.00.0 | $\begin{array}{c c c c c c c c c c c c c c c c c c c $

 | the bub equivel 3 4 5 4 6 0 0 1 0 1 0 1 0 1 0

 | Image: constraint of the sector of

 | 0.6
0.6
0.6
1.3
1.3
1.3
1.3
1.9
1.9
1.9
1.9
1.9
1.9
1.9
1.9
1.9
1.9 | WC WC 06 1.0 1.0 06 1.0 1.0 1.0 06 1.0 1.0 1.0 1.0 13 2.0 1.0
 | IE I
 | ICC 2.9 2.9 2.9 2.9 2.9 2.9 5.9 5.9 5.9 5.9 8.8 1 8.8 1 8.8 1 5.9 5.9 5.9 5.9 7.0 1 8.8 1 8.8 1 8.8 1 8.8 1 8.8 1 8.8 1 8.8 1 8.8 1 8.8 1 8.8 1 8.8 1 8.8 1 8.8 1 8.8 1 8.8 1 8.8 1 8.8 1 9.9 1 9.9 1 10.4 1 11.4 1 11.4 1 11.4 <
 | H H 36 0.0 36 0.0 36 0.0 36 0.0 37 0.0 38 0.0 39 0.0 30 0.0 30 0.0 30 0.0 30 0.0 30 0.0 30 0.0 30 0.0 31 0.0 32 0.0 34 0.0 35 0.0 36 0.0 36 0.0 36 0.0 36 0.0 36 0.0 36 0.0 36 0.0 37 9.4 38 0.0 39 0.0 30 0.0 31 0.0 32 9.4 30 14.1 30 14.1 <
 | c 8 0.4 9.4 0.4 9.4 0.4 9.4 0.4 9.7 0.7 0.7 0.7 1.1 1.1 1.1 1.1 1.1 1.1 1.1 1.1 1.1 1.1 1.1 1.1 1.1 1.1 1.1 1.1 1.1 1.2 7.3 7.3 7.3 7.3 7.3 1.4.7 7.3 1.4.7 7.3 1.4.7
7.3 1.4.7 7.3 1.4.7 7.3 1.4.7 7.3 1.4.7 7.2 1.4.7 7.2 1.4.7 7.3 1.4.7 7.3 1.4.7 7.2 1.4.7 7.2 1.4.7 7.3 1.4.7 7.3 1.4.7 7.3 <
 | WE 0.3 3.6 0.3 3.6 0.3 3.6 0.3 3.6 0.7 7.2 0.7 7.2 0.7 7.2 0.7 7.2 1.0 10.7 1.0 10.7 1.0 10.7 1.0 0.7 0.7 7.2 0.7 7.2 0.7 7.2 0.7 7.2 0.7 7.2 0.7 7.2 0.7 7.2 0.7 7.2 0.7 7.2 0.7 7.2 0.7 7.2 0.7 7.2 0.3 3.6 0.3 3.6 0.3 3.6 0.3 3.6 0.3 9.6 2.0 9.6 2.0 9.6 2.0 9.6 2.0 9.6
 | WH WIC 3.6 -4 3.6 -4 3.6 -4 3.6 -4 3.6 -4 3.6 -4 3.6 -4 3.6 -4 3.6 -4 3.6 -7 3.6 -7 7.2 8 7.2 10.7 10.7 12 10.7 12 10.7 12 10.7 12 10.7 12 3.6 -4 3.6 -4 3.6 -4 3.6 -4 3.6 -4 4.9 -7 9.8 11 9.8 11 9.8 11 9.8 11 9.8 11 14.7 22 14.7 22 14.7 22 14.7 22
 | WEH Off 3 0.6 3.3 0.6 3.3 0.6 3.3 0.6 3.3 0.6 3.3 0.6 3.3 0.6 5.6 1.3 3.6 1.3 3.6 1.3 3.6 1.3 3.6 1.3 3.7 1.9 9.9 1.9 9.9 1.9 9.9 1.9 9.9 1.9 9.9 1.9 9.9 1.9 9.9 1.9 9.9 1.9 9.9 1.9 9.0 1.9 9.1 1.9 9.1 1.9 9.1 1.9 9.1 1.9 9.1 1.9 9.1 1.9 9.1 1.9 9.1 1.9 9.1 1.9 9.1
 | VMEC WHC WHC 1.1 1.1 1.1 1.1 1.1 1.1 1.1 1.1 1.1 1.1 1.1 1.1 1.1 1.1 1.1 1.1 1.1 1.1 1.2 2.2 2.2 2.2 2.2 2.2 2.2 2.2 2.2 2.2 2.2 2.2 2.2 2.2 2.2 2.2 2.2 2.2 2.2 2.2 2.2 2.2 2.2 2.2 2.2 2.2 2.2 2.2 2.2 2.2 2.2 2.2 2.2 2.2 2.2 2.2 2.2 2.2 2.2 2.2 2.2 2.2 2.2 2.2 2.2 2.2 2.2 2.2 2.2 2.2 2.2 2.2 2.2 2.2 | Leff L 0 20 20 0 20 20 20 0 20 20 20 0 20 20 20 0 50 50 50 0 50 50 50 9 8.8 8 8 9 8.8 8 8 9 8.8 8 8 9 8.8 8 8 1 50 50 50 1 50 50
 50 1 8 50 50 1 8 50 50 1 8 50 50 1 100 100 20 2 2 255 20 2 2 255 25 2 2 2 2 2 2 2 2 2 2 | EC L 3.8 3.8 3.8 3.8 3.8 3.8 3.8 3.8 3.8 3.8 3.8 3.8 3.8 3.8 3.8 3.8 3.8 3.8 3.8 3.8 3.8 3.8 11.3 11.3 11.3 11.3 11.3 11.3 11.3 3.8 2.4 1.2 2.5 7.5 7.5 7.5 7.5 7.5 7.5 7.5 7.5 7.5 7.5 7.5 7.5 7.5 7.5 7.5 7.5 7.5 8 8.8 8.8 8.8 8.8 8.8 8.8 8.8 8.8 8.8 8.8 8.8 8.8 8.8 8.8
 | HC is a set of the set | He way and the second s | LEH 0
3.6
3.6
3.6
3.6
3.6
3.6
3.6
3.6 | ALEC V 4.5 4.5 4.5 4.5 4.5 4.5 4.5 5.5 13.5 13.5 13.5 13.5 13.5 13.5 13.5 13.5 13.5 13.5 13.5 13.5 13.5 13.5 13.5 13.5 13.5 13.5 13.5 13.5 13.5 13.5 13.5 13.5 13.5 13.5 13.5 13.5 13.5 13.5 13.5 13.5 13.3 13.3 13.3 13.3 13.3 13.3 13.3 13.3 13.3 13.3 13.3 13.3 13.3 13.3 13.3 13.3 13.3 13.3 13.3 13.3 13.3 13.3 13.3
 | MUHC U
4.3
4.3
4.3
4.3
4.3
4.3
4.3
4.3
4.3
4.3 | VEHC LL LL
1.1
1.1
1.1
1.1
1.1
1.1
1.1
1 | HC W 38
38
38
38
38
75
75
75
75
75
113
113
113
113
113
113
113
113
113
11 | EHC
4.5
4.5
4.5
4.5
4.5
4.5
4.5
4.5
4.5
4.5 |
| | 6 394,600 1 22.53 1 22.52 2 22.52 3 22.52 4 22.55 5 22.55 6 45.00 9 45.00 0 6.76,67 2 6.76,67 6 6.76,67 6 6.76,67 7 6.76,76 8 45.00 0 45.00 1 6.76,76 6 6.76,76 7 6.76,77 0 45.00 1 45.01 1 45.02 1 22.52 1 22.53 1 1.25,773 1 1.25,773 1 1.25,733 1 1.25,733 1 1.25,733 1 1.25,733 1 1.25,733 1 1.25,733 1 1.25,733 </th <th>perdays
1081.1
2081.1
2081.1
2081.1
2081.1
2081.1
2081.1
2081.1
2081.1
2081.1
2081.1
2081.1
2081.1
2081.1
2081.1
2081.1
2081.1
2081.1
2081.1
2081.1
2081.1
2081.1
2081.1
2081.1
2081.1
2081.1
2081.1
2081.1
2081.1
2081.1
2081.1
2081.1
2081.1
2081.1
2081.1
2081.1
2081.1
2081.1
2081.1
2081.1
2081.1
2081.1
2081.1
2081.1
2081.1
2081.1
2081.1
2081.1
2081.1
2081.1
2081.1
2081.1
2081.1
2081.1
2081.1
2081.1
2081.1
2081.1
2081.1
2081.1
2081.1
2081.1
2081.1
2081.1
2081.1
2081.1
2081.1
2081.1
2081.1
2081.1
2081.1
2081.1
2081.1
2081.1
2081.1
2081.1
2081.1
2081.1
2081.1
2081.1
2081.1
2081.1
2081.1
2081.1
2081.1
2081.1
2081.1
2081.1
2081.1
2081.1
2081.1
2081.1
2081.1
2081.1
2081.1
2081.1
2081.1
2081.1
2081.1
2081.1
2081.1
2081.1
2081.1
2081.1
2081.1
2081.1
2081.1
2081.1
2081.1
2081.1
2081.1
2081.1
2081.1
2081.1
2081.1
2081.1
2081.1
2081.1
2081.1
2081.1
2081.1
2081.1
2081.1
2081.1
2081.1
2081.1
2081.1
2081.1
2081.1
2081.1
2081.1
2081.1
2081.1
2081.1
2081.1
2081.1
2081.1
2081.1
2081.1
2081.1
2081.1
2081.1
2081.1
2081.1
2081.1
2081.1
2081.1
2081.1
2081.1
2081.1
2081.1
2081.1
2081.1
2081.1
2081.1
2081.1
2081.1
2081.1
2081.1
2081.1
2081.1
2081.1
2081.1
2081.1
2081.1
2081.1
2081.1
2081.1
2081.1
2081.1
2081.1
2081.1
2081.1
2081.1
2081.1
2081.1
2081.1
2081.1
2081.1
2081.1
2081.1
2081.1
2081.1
2081.1
2081.1
2081.1
2081.1
2081.1
2081.1
2081.1
2081.1
2081.1
2081.1
2081.1
2081.1
2081.1
2081.1
2081.1
2081.1
2081.1
2081.1
2081.1
2081.1
2081.1
2081.1
2081.1
2081.1
2081.1
2081.1
2081.1
2081.1
2081.1
2081.1
2081.1
2081.1
2081.1
2081.1
2081.1
2081.1
2081.1
2081.1
2081.1
2081.1
2081.1
2081.1
2081.1
2081.1
2081.1
2081.1
2081.1
2081.1
2081.1
2081.1
2081.1
2081.1
2081.1
2081.1
2081.1
2081.1
2081.1
2081.1
2081.1
2081.1
2081.1
2081.1
2081.1
2081.1
2081.1
2081.1
2081.1
2081.1
2081.1
2081.1
2081.1
2081.1
2081.1
2081.1
2081.1
2081.1
2081.1
2081.1
2081.1
2081.1
2081.1
2081.1
2081.1
2081.1
2081.1
2081.1
2081.1
2081.1
2081.1
2081.1
2081.1
2081.1
2081.1
2081.1
2081.1
2081.1
2081.1
2081.1
2081.1
2081.1
2081.1
2081.1
2081.1
2081.1
2081.1
2081.1
2081.1
2081.1
2</th> <th>45.05 4 3 E 2.9 0 2.9 10 2.9 10 2.9 10 2.9 10 5.9 10 5.9 10 5.9 10 8.8 10 8.8 10 8.8 10 8.8 10 9.9 10 9.9 10 9.9 10 9.9 10 9.9 10 9.9 10 9.9 10 10.4 10.1 11.4 11.1 11.4 11.1 11.4 11.1 11.4 11.1 11.4 11.1 11.4 11.1 11.4 11.1 11.4 11.1 11.4 11.1 11.4 11.1 11.4 11.1 11.4</th> <th>tt bub equivelation bub equivelation 4 5 4 6 0 0 10 0 10 0 10 0 11 0 12 0 13 0</th> <th>Image Image WL 3 0.3 3.6 0.3 3.6 0.3 3.6 0.3 3.6 0.3 3.6 0.7 7.2 0.7 7.2 10 10.7 10</th> <th>0.6
0.6
0.6
0.6
1.3
1.3
1.3
1.3
1.3
1.3
1.3
1.3</th> <th>WC I 06 1.0 0.0 0.6 1.0 0.0 1.3 2.0 1.1 1.3 2.0 1.0 1.3 2.0 1.0 1.3 2.0 1.0 1.3 2.0 1.0 1.4 2.1 2.9 1.5 2.0 1.1 1.3 2.0 1.0 1.5 2.0 1.1 1.3 2.0 1.0 0.6 1.0 1.0 0.6 1.0 1.0 0.6 1.0 1.1 1.3 2.0 1.1 1.3 2.0 1.1 1.1 3.1 1.1 1.1 3.1 1.1 1.1 3.1 1.1 1.1 3.1 1.2 1.2 6.1 2.2 2.3 9.2 3.3 3.3 9.2 3.3 <t< th=""><th>IE I
 I I</th><th>ICC 2.9 2.9 2.9 2.9 2.9 5.9 5.9 5.9 5.9 5.9 8.8 1 8.8 2 9.9 5.9 9.9 5.9 9.9 5.9 9.9 5.9 9.9 5.9 10.0 2.9 2.9 2.9 2.9 2.9 10.0 1.0 11.1 1.0 11.4 1.0 11.4 1.0 11.4 1.0 11.4 1.0 11.4 1.0 11.4 1.0 11.4 1.0 11.4 1.0 11.4 1.0 11.4 1.0 11.4 1.0 11.4 1.0 11.4 1.0 11.4 1.0 11.4 1.0 11.4</th><th>H H B 00 36 00 36 00 36 00 36 00 72 00 72 00 72 00 80</th><th>c 84 04 04 04 04 04 04 04 04 04 04 04 04 04 04 04 04 07 07 07 07 11 11 12 07 07 07 07 07 07 07 07 07 07 07 07 07 07 07 07 07 08 04 09 04 04 04 05 07 07 07 08 04 09 04 04 04 05 04 04 04 05 04 04 04 05 04 05 <t< th=""><th>WEE 0.3 3.6 0.3 3.6 0.3 3.6 0.3 3.6 0.3 3.6 0.3 3.6 0.7 7.2 0.7 7.2 0.7 7.2 1.0 0.07 1.0 0.07 1.0 0.07 1.0 0.07 0.7 7.2 0.7 7.2 0.7 7.2 0.7 7.2 0.7 7.2 0.3 3.6 0.3 3.6 0.3 3.6 0.3 3.6 0.3 3.6 0.3 3.6 0.3 3.6 0.3 3.6 0.3 3.6 0.3 3.6 0.3 3.6 0.3 3.6 0.3 3.6 0.3 3.6 0.3 3.6</th></t<><th>WLH WLC 3.6 -4 3.6 -4 3.6 -4 3.6 -4 3.6 -4 3.6 -4 3.6 -4 3.6 -4 3.6 -4 3.6 -4 3.6 -4 7.2 8 7.2 8 10.7 12 10.7 12 10.7 12 10.7 12 10.7 12 10.7 12 10.7 12 10.7 12 10.7 12 10.7 12 10.7 12 3.6 -4 3.6 -4 3.6 -4 3.6 -4 9.8 12 9.8 12 9.8 12 14.7 22 14.7 22</th><th>WEH Off 3 0.6 3 0.6 3 0.6 3 0.6 6 1.3 75 5.8 8 1.3 6 1.3 75 5.8 8 1.3 1.1 1.6 6 1.75 6 1.75 6 1.75 6</th><th>VEC WHC 1.1 1.1 1.1 1.1 1.1 1.1 1.1 1.1 1.1 1.1 1.1 1.1 1.1 1.1 1.1 1.1 1.1 1.1 1.1 1.1 1.1 1.1 1.1 1.1 1.1 1.1 1.2 2.2 2.2 2.2 3.2 2.2 3.2 2.2 3.2 2.2 3.2 2.2 2.2 2.2 2.2 2.2 2.2 2.2 2.2 2.2 2.2 2.2 2.2 2.2 2.2 2.2 2.2 2.2 2.2 2.2 2.2 2.2 2.2 2.2 2.2 2.2 2.1 1.1 1.1</th><th>Lett L 0 20 0 20 0 20 0 20 0 20 0 20 0 20 0 50 0 50 0 50 0 50 0 50 0 50 0 50 0 50 9 8.8 0 50 0 50 0 50 0 50 0 50 0 50 0 50 0 50 0 50 0 20 20 20 21 85 1 85 1 85 1 70 1 170 1 70 1 70</th><th>EC 1 3.8 3.8 3.8.8 3.8 3.8.8 3.8 3.8.8 3.8 3.8.8 3.8 3.8.8 3.8 3.8.8 3.8 3.8 3.8 3.8 3.8 3.8 3.8 3.1.3 1.1.3 1.1.3 1.1.3 1.1.3 1.1.3 1.1.3 1.1.3 3.8 3.8 3.8 3.8 3.8 3.8 3.8 3.8 3.8 3.8 3.8 3.8 3.8 3.8 3.8 3.8 3.8 3.8 3.8 3.8 3.8 3.8 3.8 3.8 3.8 3.8 3.8 3.8 3.8 3.8 3.8 3.8 3.8 3.8 3.8 3.8 <t< th=""><th>HC 16
3 6
3 6
3 6
3 6
3 6
3 6
3 6
3</th><th>He way and the second s</th><th>LEH 0
3.6
3.6
3.6
3.6
3.6
3.6
3.6
3.6</th><th>ALEC V 4.5 4.5 4.5 4.5 4.5 9.0 9.0 9.0 30.9 30.9 30.9 30.9 30.9 30.9 30.9 30.9 30.9 30.9 30.9 30.9 30.9 30.9 30.9 30.9</th><th> MUHC U 4.3 4.4 4.3 4.3 4.3 4.3 4.4 4.3 4.4 4.4<th>VEHC LU LI
1.1
1.1
1.1
1.1
1.1
1.1
1.1
1.</th><th>Htc with a second state of the second state of</th><th>LEHC
4.5
4.5
4.5
4.5
4.5
4.5
9.0
9.0
9.0
9.0
9.0
9.0
9.0
9.0
9.0
9.0</th></th></t<></th></th></t<></th> |
perdays
1081.1
2081.1
2081.1
2081.1
2081.1
2081.1
2081.1
2081.1
2081.1
2081.1
2081.1
2081.1
2081.1
2081.1
2081.1
2081.1
2081.1
2081.1
2081.1
2081.1
2081.1
2081.1
2081.1
2081.1
2081.1
2081.1
2081.1
2081.1
2081.1
2081.1
2081.1
2081.1
2081.1
2081.1
2081.1
2081.1
2081.1
2081.1
2081.1
2081.1
2081.1
2081.1
2081.1
2081.1
2081.1
2081.1
2081.1
2081.1
2081.1
2081.1
2081.1
2081.1
2081.1
2081.1
2081.1
2081.1
2081.1
2081.1
2081.1
2081.1
2081.1
2081.1
2081.1
2081.1
2081.1
2081.1
2081.1
2081.1
2081.1
2081.1
2081.1
2081.1
2081.1
2081.1
2081.1
2081.1
2081.1
2081.1
2081.1
2081.1
2081.1
2081.1
2081.1
2081.1
2081.1
2081.1
2081.1
2081.1
2081.1
2081.1
2081.1
2081.1
2081.1
2081.1
2081.1
2081.1
2081.1
2081.1
2081.1
2081.1
2081.1
2081.1
2081.1
2081.1
2081.1
2081.1
2081.1
2081.1
2081.1
2081.1
2081.1
2081.1
2081.1
2081.1
2081.1
2081.1
2081.1
2081.1
2081.1
2081.1
2081.1
2081.1
2081.1
2081.1
2081.1
2081.1
2081.1
2081.1
2081.1
2081.1
2081.1
2081.1
2081.1
2081.1
2081.1
2081.1
2081.1
2081.1
2081.1
2081.1
2081.1
2081.1
2081.1
2081.1
2081.1
2081.1
2081.1
2081.1
2081.1
2081.1
2081.1
2081.1
2081.1
2081.1
2081.1
2081.1
2081.1
2081.1
2081.1
2081.1
2081.1
2081.1
2081.1
2081.1
2081.1
2081.1
2081.1
2081.1
2081.1
2081.1
2081.1
2081.1
2081.1
2081.1
2081.1
2081.1
2081.1
2081.1
2081.1
2081.1
2081.1
2081.1
2081.1
2081.1
2081.1
2081.1
2081.1
2081.1
2081.1
2081.1
2081.1
2081.1
2081.1
2081.1
2081.1
2081.1
2081.1
2081.1
2081.1
2081.1
2081.1
2081.1
2081.1
2081.1
2081.1
2081.1
2081.1
2081.1
2081.1
2081.1
2081.1
2081.1
2081.1
2081.1
2081.1
2081.1
2081.1
2081.1
2081.1
2081.1
2081.1
2081.1
2081.1
2081.1
2081.1
2081.1
2081.1
2081.1
2081.1
2081.1
2081.1
2081.1
2081.1
2081.1
2081.1
2081.1
2081.1
2081.1
2081.1
2081.1
2081.1
2081.1
2081.1
2081.1
2081.1
2081.1
2081.1
2081.1
2081.1
2081.1
2081.1
2081.1
2081.1
2081.1
2081.1
2081.1
2081.1
2081.1
2081.1
2081.1
2081.1
2081.1
2081.1
2081.1
2081.1
2081.1
2081.1
2081.1
2081.1
2081.1
2081.1
2081.1
2081.1
2081.1
2081.1
2081.1
2081.1
2081.1
2081.1
2081.1
2081.1
2081.1
2081.1
2081.1
2081.1
2081.1
2081.1
2081.1
2081.1
2081.1
2081.1
2 | 45.05 4 3 E 2.9 0 2.9 10 2.9 10 2.9 10 2.9 10 5.9 10 5.9 10 5.9 10 8.8 10 8.8 10 8.8 10 8.8 10 9.9 10 9.9 10 9.9 10 9.9 10 9.9 10 9.9 10 9.9 10 10.4 10.1 11.4 11.1 11.4 11.1 11.4 11.1 11.4 11.1 11.4 11.1 11.4 11.1 11.4 11.1 11.4 11.1 11.4 11.1 11.4 11.1 11.4 11.1 11.4

 | tt bub equivelation bub equivelation 4 5 4 6 0 0 10 0 10 0 10 0 11 0 12 0 13 0
 | Image Image WL 3 0.3 3.6 0.3 3.6 0.3 3.6 0.3 3.6 0.3 3.6 0.7 7.2 0.7 7.2
 10 10.7 10
 | 0.6
0.6
0.6
0.6
1.3
1.3
1.3
1.3
1.3
1.3
1.3
1.3 | WC I 06 1.0 0.0 0.6 1.0 0.0 1.3 2.0 1.1 1.3 2.0 1.0 1.3 2.0 1.0 1.3 2.0 1.0 1.3 2.0 1.0 1.4 2.1 2.9 1.5 2.0 1.1 1.3 2.0 1.0 1.5 2.0 1.1 1.3 2.0 1.0 0.6 1.0 1.0 0.6 1.0 1.0 0.6 1.0 1.1 1.3 2.0 1.1 1.3 2.0 1.1 1.1 3.1 1.1 1.1 3.1 1.1 1.1 3.1 1.1 1.1 3.1 1.2 1.2 6.1 2.2 2.3 9.2 3.3 3.3 9.2 3.3 <t< th=""><th>IE I
 I I I I I I I</th><th>ICC 2.9 2.9 2.9 2.9 2.9 5.9 5.9 5.9 5.9 5.9 8.8 1 8.8 2 9.9 5.9 9.9 5.9 9.9 5.9 9.9 5.9 9.9 5.9 10.0 2.9 2.9 2.9 2.9 2.9 10.0 1.0 11.1 1.0 11.4 1.0 11.4 1.0 11.4 1.0 11.4 1.0 11.4 1.0 11.4 1.0 11.4 1.0 11.4 1.0 11.4 1.0 11.4 1.0 11.4 1.0 11.4 1.0 11.4 1.0 11.4 1.0 11.4 1.0 11.4</th><th>H H B 00 36 00 36 00 36 00 36 00 72 00 72 00 72 00 80</th><th>c 84 04 04 04 04 04 04 04 04 04 04 04 04 04 04 04 04 07 07 07 07 11 11 12 07 07 07 07 07 07 07 07 07 07 07 07 07 07 07 07 07 08 04 09 04 04 04 05 07 07 07 08 04 09 04 04 04 05 04 04 04 05 04 04 04 05 04 05 <t< th=""><th>WEE 0.3 3.6 0.3 3.6 0.3 3.6 0.3 3.6 0.3 3.6 0.3 3.6 0.7 7.2 0.7 7.2 0.7 7.2 1.0 0.07 1.0 0.07 1.0 0.07 1.0 0.07 0.7 7.2 0.7 7.2 0.7 7.2 0.7 7.2 0.7 7.2 0.3 3.6 0.3 3.6 0.3 3.6 0.3 3.6 0.3 3.6 0.3 3.6 0.3 3.6 0.3 3.6 0.3 3.6 0.3 3.6 0.3 3.6 0.3 3.6 0.3 3.6 0.3 3.6 0.3 3.6</th></t<><th>WLH WLC 3.6 -4 3.6 -4 3.6 -4 3.6 -4 3.6 -4 3.6 -4 3.6 -4 3.6 -4 3.6 -4 3.6 -4 3.6 -4 7.2 8 7.2 8 10.7 12 10.7 12 10.7 12 10.7 12 10.7 12 10.7 12 10.7 12 10.7 12 10.7 12 10.7 12 10.7 12 3.6 -4 3.6 -4 3.6 -4 3.6 -4 9.8 12 9.8 12 9.8 12 14.7 22 14.7 22</th><th>WEH Off 3 0.6 3 0.6 3 0.6 3 0.6 6 1.3 75 5.8 8 1.3 6 1.3 75 5.8 8 1.3 1.1 1.6 6 1.75 6 1.75 6 1.75 6</th><th>VEC WHC 1.1 1.1 1.1 1.1 1.1 1.1 1.1 1.1 1.1 1.1 1.1 1.1 1.1 1.1 1.1 1.1 1.1 1.1 1.1 1.1 1.1 1.1 1.1 1.1 1.1 1.1 1.2 2.2 2.2 2.2 3.2 2.2 3.2 2.2 3.2 2.2 3.2 2.2 2.2 2.2 2.2 2.2 2.2 2.2 2.2 2.2 2.2 2.2 2.2 2.2 2.2 2.2 2.2 2.2 2.2 2.2 2.2 2.2 2.2 2.2 2.2 2.2 2.1 1.1 1.1</th><th>Lett L 0 20 0 20 0 20 0 20 0 20 0 20 0 20 0 50 0 50 0 50 0 50 0 50 0 50 0 50 0 50 9 8.8 0 50 0 50 0 50 0 50 0 50 0 50 0 50 0 50 0 50 0 20 20 20 21 85 1 85 1 85 1 70 1 170 1 70 1 70</th><th>EC 1 3.8 3.8 3.8.8 3.8 3.8.8 3.8 3.8.8 3.8 3.8.8 3.8 3.8.8 3.8 3.8.8 3.8 3.8 3.8 3.8 3.8 3.8 3.8 3.1.3 1.1.3 1.1.3 1.1.3 1.1.3 1.1.3 1.1.3 1.1.3 3.8 3.8 3.8 3.8 3.8 3.8 3.8 3.8 3.8 3.8 3.8 3.8 3.8 3.8 3.8 3.8 3.8 3.8 3.8 3.8 3.8 3.8 3.8 3.8 3.8 3.8 3.8 3.8 3.8 3.8 3.8 3.8 3.8 3.8 3.8 3.8 <t< th=""><th>HC 16
3 6
3 6
3 6
3 6
3 6
3 6
3 6
3</th><th>He way and the second s</th><th>LEH 0
3.6
3.6
3.6
3.6
3.6
3.6
3.6
3.6</th><th>ALEC V 4.5 4.5 4.5 4.5 4.5 9.0 9.0 9.0 30.9 30.9 30.9 30.9 30.9 30.9 30.9 30.9 30.9 30.9 30.9 30.9 30.9 30.9 30.9 30.9</th><th> MUHC U 4.3 4.4 4.3 4.3 4.3 4.3 4.4 4.3 4.4 4.4<th>VEHC LU LI
1.1
1.1
1.1
1.1
1.1
1.1
1.1
1.</th><th>Htc with a second state of the second state of</th><th>LEHC
4.5
4.5
4.5
4.5
4.5
4.5
9.0
9.0
9.0
9.0
9.0
9.0
9.0
9.0
9.0
9.0</th></th></t<></th></th></t<> | IE I
I | ICC 2.9 2.9 2.9 2.9 2.9 5.9 5.9 5.9 5.9 5.9 8.8 1 8.8 2 9.9 5.9 9.9 5.9 9.9 5.9 9.9 5.9 9.9 5.9 10.0 2.9 2.9 2.9 2.9 2.9 10.0 1.0 11.1 1.0 11.4 1.0 11.4 1.0 11.4 1.0 11.4 1.0 11.4 1.0 11.4 1.0 11.4 1.0 11.4 1.0 11.4 1.0 11.4 1.0 11.4 1.0 11.4 1.0 11.4 1.0 11.4 1.0 11.4 1.0 11.4
 | H H B 00 36 00 36 00 36 00 36 00 72 00 72 00 72 00 80

 | c 84 04 04 04 04 04 04 04 04 04 04 04 04 04 04 04 04 07 07 07 07 11 11 12 07 07 07 07 07 07 07 07 07 07 07 07 07 07 07 07 07 08 04 09 04 04 04 05 07 07 07 08 04 09 04 04 04 05 04 04 04 05 04 04 04 05 04 05 <t< th=""><th>WEE 0.3 3.6 0.3 3.6 0.3 3.6 0.3 3.6 0.3 3.6 0.3 3.6 0.7 7.2 0.7 7.2 0.7 7.2 1.0 0.07 1.0 0.07 1.0 0.07 1.0 0.07 0.7 7.2 0.7 7.2 0.7 7.2 0.7 7.2 0.7 7.2 0.3 3.6 0.3 3.6 0.3 3.6 0.3 3.6 0.3 3.6 0.3 3.6 0.3 3.6 0.3 3.6 0.3 3.6 0.3 3.6 0.3 3.6 0.3 3.6 0.3 3.6 0.3 3.6 0.3 3.6</th></t<> <th>WLH WLC 3.6 -4 3.6 -4 3.6 -4 3.6 -4 3.6 -4 3.6 -4 3.6 -4 3.6 -4 3.6 -4 3.6 -4 3.6 -4 7.2 8 7.2 8 10.7 12 10.7 12 10.7 12 10.7 12 10.7 12 10.7 12 10.7 12 10.7 12 10.7 12 10.7 12 10.7 12 3.6 -4 3.6 -4 3.6 -4 3.6 -4 9.8 12 9.8 12 9.8 12 14.7 22 14.7 22</th> <th>WEH Off 3 0.6 3 0.6 3 0.6 3 0.6 6 1.3 75 5.8 8 1.3 6 1.3 75 5.8 8 1.3 1.1 1.6 6 1.75 6 1.75 6 1.75 6</th> <th>VEC WHC 1.1 1.1 1.1 1.1 1.1 1.1 1.1 1.1 1.1 1.1 1.1 1.1 1.1 1.1 1.1 1.1 1.1 1.1 1.1 1.1 1.1 1.1 1.1 1.1 1.1 1.1 1.2 2.2 2.2 2.2 3.2 2.2 3.2 2.2 3.2 2.2 3.2 2.2 2.2 2.2 2.2 2.2 2.2 2.2 2.2 2.2 2.2 2.2 2.2 2.2 2.2 2.2 2.2 2.2 2.2 2.2 2.2 2.2 2.2 2.2 2.2 2.2 2.1 1.1 1.1</th> <th>Lett L 0 20 0 20 0 20 0 20 0 20 0 20 0 20 0 50 0 50 0 50 0 50 0 50 0 50 0 50 0 50 9 8.8 0 50 0 50 0 50 0 50 0 50 0 50 0 50 0 50 0 50 0 20 20 20 21 85 1 85 1 85 1 70 1 170 1 70 1 70</th> <th>EC 1 3.8 3.8 3.8.8 3.8 3.8.8 3.8 3.8.8 3.8 3.8.8 3.8 3.8.8 3.8 3.8.8 3.8 3.8 3.8 3.8 3.8 3.8 3.8 3.1.3 1.1.3 1.1.3 1.1.3 1.1.3 1.1.3 1.1.3 1.1.3 3.8 3.8 3.8 3.8 3.8 3.8 3.8 3.8 3.8 3.8 3.8 3.8 3.8 3.8 3.8 3.8 3.8 3.8 3.8 3.8 3.8 3.8 3.8 3.8 3.8 3.8 3.8 3.8 3.8 3.8 3.8 3.8 3.8 3.8 3.8 3.8 <t< th=""><th>HC 16
3 6
3 6
3 6
3 6
3 6
3 6
3 6
3</th><th>He way and the second s</th><th>LEH 0
3.6
3.6
3.6
3.6
3.6
3.6
3.6
3.6</th><th>ALEC V 4.5 4.5 4.5 4.5 4.5 9.0 9.0 9.0 30.9 30.9 30.9 30.9 30.9 30.9 30.9 30.9 30.9 30.9 30.9 30.9 30.9 30.9 30.9 30.9</th><th> MUHC U 4.3 4.4 4.3 4.3 4.3 4.3 4.4 4.3 4.4 4.4<th>VEHC LU LI
1.1
1.1
1.1
1.1
1.1
1.1
1.1
1.</th><th>Htc with a second state of the second state of</th><th>LEHC
4.5
4.5
4.5
4.5
4.5
4.5
9.0
9.0
9.0
9.0
9.0
9.0
9.0
9.0
9.0
9.0</th></th></t<></th> | WEE 0.3 3.6 0.3 3.6 0.3 3.6 0.3 3.6 0.3 3.6 0.3 3.6 0.7 7.2 0.7 7.2 0.7 7.2 1.0 0.07 1.0 0.07 1.0 0.07 1.0 0.07 0.7 7.2 0.7 7.2 0.7 7.2 0.7 7.2 0.7 7.2 0.3 3.6 0.3 3.6 0.3 3.6 0.3 3.6 0.3 3.6 0.3 3.6 0.3 3.6 0.3 3.6 0.3 3.6 0.3 3.6 0.3 3.6 0.3 3.6 0.3 3.6 0.3 3.6 0.3 3.6

 | WLH WLC 3.6 -4 3.6 -4 3.6 -4 3.6 -4 3.6 -4 3.6 -4 3.6 -4 3.6 -4 3.6 -4 3.6 -4 3.6 -4 7.2 8 7.2 8 10.7 12 10.7 12 10.7 12 10.7 12 10.7 12 10.7 12 10.7 12 10.7 12 10.7 12 10.7 12 10.7 12 3.6 -4 3.6 -4 3.6 -4 3.6 -4 9.8 12 9.8 12 9.8 12 14.7 22 14.7 22
 | WEH Off 3 0.6 3 0.6 3 0.6 3 0.6 6 1.3 75 5.8 8 1.3 6 1.3 75 5.8 8 1.3 1.1 1.6 6 1.75 6 1.75 6 1.75 6
 | VEC WHC 1.1 1.1 1.1 1.1 1.1 1.1 1.1 1.1 1.1 1.1 1.1 1.1 1.1 1.1 1.1 1.1 1.1 1.1 1.1 1.1 1.1 1.1 1.1 1.1 1.1 1.1 1.2 2.2 2.2 2.2 3.2 2.2 3.2 2.2 3.2 2.2 3.2 2.2 2.2 2.2 2.2 2.2 2.2 2.2 2.2 2.2 2.2 2.2 2.2 2.2 2.2 2.2 2.2 2.2 2.2 2.2 2.2 2.2 2.2 2.2 2.2 2.2 2.1 1.1 1.1 | Lett L 0 20 0 20 0 20 0 20 0 20 0 20 0 20 0 50 0 50 0 50 0 50 0 50 0 50 0 50 0 50 9 8.8 0 50 0 50 0 50 0 50 0 50 0 50 0 50 0 50 0 50 0 20 20 20 21 85 1 85 1 85 1 70 1 170 1 70 1 70
 | EC 1 3.8 3.8 3.8.8 3.8 3.8.8 3.8 3.8.8 3.8 3.8.8 3.8 3.8.8 3.8 3.8.8 3.8 3.8 3.8 3.8 3.8 3.8 3.8 3.1.3 1.1.3 1.1.3 1.1.3 1.1.3 1.1.3 1.1.3 1.1.3 3.8 3.8 3.8 3.8 3.8 3.8 3.8 3.8 3.8 3.8 3.8 3.8 3.8 3.8 3.8 3.8 3.8 3.8 3.8 3.8 3.8 3.8 3.8 3.8 3.8 3.8 3.8 3.8 3.8 3.8 3.8 3.8 3.8 3.8 3.8 3.8 <t< th=""><th>HC 16
3 6
3 6
3 6
3 6
3 6
3 6
3 6
3</th><th>He way and the second s</th><th>LEH 0
3.6
3.6
3.6
3.6
3.6
3.6
3.6
3.6</th><th>ALEC V 4.5 4.5 4.5 4.5 4.5 9.0 9.0 9.0 30.9 30.9 30.9 30.9 30.9 30.9 30.9 30.9 30.9 30.9 30.9 30.9 30.9 30.9 30.9 30.9</th><th> MUHC U 4.3 4.4 4.3 4.3 4.3 4.3 4.4 4.3 4.4 4.4<th>VEHC LU LI
1.1
1.1
1.1
1.1
1.1
1.1
1.1
1.</th><th>Htc with a second state of the second state of</th><th>LEHC
4.5
4.5
4.5
4.5
4.5
4.5
9.0
9.0
9.0
9.0
9.0
9.0
9.0
9.0
9.0
9.0</th></th></t<> | HC 16
3 6
3 6
3 6
3 6
3 6
3 6
3 6
3 | He way and the second s | LEH 0
3.6
3.6
3.6
3.6
3.6
3.6
3.6
3.6 | ALEC V 4.5 4.5 4.5 4.5 4.5 9.0 9.0 9.0 30.9 30.9 30.9 30.9 30.9 30.9 30.9 30.9 30.9 30.9 30.9 30.9 30.9 30.9 30.9 30.9
 | MUHC U 4.3 4.4 4.3 4.3 4.3 4.3 4.4 4.3 4.4 4.4<th>VEHC LU LI
1.1
1.1
1.1
1.1
1.1
1.1
1.1
1.</th><th>Htc with a second state of the second state of</th><th>LEHC
4.5
4.5
4.5
4.5
4.5
4.5
9.0
9.0
9.0
9.0
9.0
9.0
9.0
9.0
9.0
9.0</th> | VEHC LU LI
1.1
1.1
1.1
1.1
1.1
1.1
1.1
1. | Htc with a second state of the second state of | LEHC
4.5
4.5
4.5
4.5
4.5
4.5
9.0
9.0
9.0
9.0
9.0
9.0
9.0
9.0
9.0
9.0 |
| i
t
t
t
t
t
t
t
t
t
t
t
t
t
t
t
t
t
t
t | 6 394,600 1 22.52 1 22.52 2 22.52 3 22.52 4 22.55 5 22.55 6 45.00 9 45.00 0 6.67.67 6 6.67.66 6 6.67.66 7 6.76.67 8 45.00 9 45.00 1 45.02 2 6.67.66 7 6.76.76 9 45.00 1 45.02 1 45.03 2 25.52 1 22.55 1 1.25.73 1 1.25.73 1 1.25.73 1 1.25.73 1 1.25.73 1 1.25.73 1 1.25.73 1 1.25.73 2 215.25 <trt>1 215.25 <trt>1<</trt></trt>

 | perday
1061.1
1061.1
2
W
W
6.66.66.66.66.66.66.66.66.66.66.66.66.6 | 45.05 4 3 E 2.9 0 2.9 10 2.9 10 2.9 10 2.9 10 5.9 10 5.9 10 5.9 10 8.8 10 8.8 10 8.8 10 8.8 10 8.8 10 9.9 10 9.9 10 9.9 10 9.9 10 9.9 10 9.9 10 9.9 10 10.3 10 11.4 10 11.4 11 11.4 11 11.4 11 11.4 11 11.4 11 11.4 11 11.4 11 11.4 11 11.4 11 11.4 11 <

 | the bub equivelation bub equivelation by a section of the

 | 6 WL WL 3 0.3 3.60 0.3 3.60 0.3 3.60 0.3 3.60 0.3 3.60 0.3 3.60 0.7 7.22 0.7 7.22 1.0 10.7 1.0 10.7 1.0 10.7 1.0 10.7 1.0 10.7 1.0 10.7 1.0 10.7 1.0 10.7 1.0 10.7 1.0 10.7 2.0 7.2 0.3 3.60 0.3 3.60 0.3 3.60 0.3 3.60 0.3 3.60 0.3 3.60 0.3 3.60 0.3 3.60 0.3 3.60 0.3 3.60 0.3 3.60 0.3 3.60 <tr< th=""><th>0.6
0.6
0.6
0.6
1.3
1.3
1.3
1.3
1.3
1.3
1.3
1.3</th><th>WC 0 6 10 0 06 10 10 06 10 10 13 20 10 13 20 10 14 20 19 19 29 19 19 29 19 10 20 19 13 20 13 10 21 20 13 20 13 13 20 13 13 20 13 13 20 13 14 31 11 13 21 61 14 31 11 31 11 31 11 31 12 61 33 92 33 92 33 92 33 92 33 92 33 92 33 92 33 92</th><th>$\begin{array}{c c c c c c c } E & & & & E \\ E & & & & & & & \\ 2 & & & & & & \\ 2 & & & &$</th><th>LC 2.9 2.9 2.9 2.9 2.9 5.9 5.9 5.9 5.8 1 8.8 2 8.8 2 9.9 5.9 9.9 5.9 9.0 5.9 9.0 5.9 9.0 5.9 9.0 5.9 9.0 5.9 9.0 5.9 10.0 5.9 10.0 5.9 10.0 1.0 10.0 1.0 10.0 1.0 10.0 1.0 10.0 1.0 10.0 1.0 10.0 1.0 10.0 1.0 10.0 1.0 10.0 1.0 10.0 1.0 10.0 1.0 10.0 1.0 10.0 1.0 10.0 1.0 10.0 <td< th=""><th>H 0 36 0.0 36 0.0 36 0.0 36 0.0 36 0.0 72 0.0 72 0.0 72 0.0 8 0.0 8 0.0 8 0.0 9 0.0 10 0.0 10 0.0 10 0.0 10 0.0 10 0.0 10 0.0 10 0.0 10 0.0 10 0.0 10 0.0 10 0.0 10 0.0 11 0.0 12 0.0 13 0.0 14 0.0 15 0.0 16 0.0 17 0.0 18 0.0 19 0.0</th><th>c k 04 04 04 04 04 04 04 04 04 04 04 04 04 04 07 07 07 07 11 11 11 11 07 07 07 07 07 07 07 07 07 07 07 07 07 07 07 07 07 07 08 04 09 07 07 07 08 04 09 04 04 04 05 07 04 04 05 07 11 07 12 07 1347 147 147 147 147 <</th><th>WEE 0.3 3.6 0.3 3.6 0.3 3.6 0.3 3.6 0.3 3.6 0.3 3.6 0.7 7.2 0.7 7.2 0.7 7.2 1.0 0.07 1.0 0.07 1.0 0.07 1.0 0.07 1.0 0.07 0.7 7.2 0.7 7.2 0.7 7.2 0.7 7.2 0.3 3.6 0.3 3.6 0.3 3.6 0.3 3.6 0.3 3.6 0.3 3.6 0.3 3.6 0.3 3.6 0.3 3.6 0.3 3.6 0.3 3.6 0.3 3.6 0.3 3.6 0.3 3.6 0.3 3.6<!--</th--><th>WH WIC 3.6 -4 3.6 -4 3.6 -4 3.6 -4 3.6 -4 3.6 -4 3.6 -4 3.6 -4 3.6 -4 3.6 -4 3.6 -4 7.2 8 7.2 8 10.7 12 10.7 12 10.7 12 10.7 12 10.7 12 10.7 12 10.7 12 10.7 12 7.2 8 7.2 8 7.2 8 7.2 8 7.2 8 7.2 8 7.2 8 7.2 8 7.2 8 7.2 8 7.2 8 7.2 8</th><th>WEH 066 3 0.6 3.3 0.6 3.3 0.6 6.6 1.3 6.6 1.3 6.6 1.3 6.6 1.3 6.6 1.3 6.6 1.3 6.6 1.3 6.6 1.3 6.6 1.3 7.9 1.9 9.9 1.9 9.9 1.9 9.9 1.9 9.0 1.9 9.1 1.9 9.2 1.9 9.4 1.9 9.5 5.8
 8.6 1.3 8.6 1.3 8.6 1.3 9.5 5.8 8.13 0.6 1.3 0.6 1.3 1.6 1.3 1.6 1.3 1.6 1.4 1.5 1.5 1.8 1.6</th><th>VEC WHC 1.1 1.1 1.1 1.1 1.1 1.1 1.1 1.1 1.1 1.1 1.1 1.1 1.1 1.1 1.1 1.1 1.1 1.1 1.1 1.1 1.1 1.1 1.1 1.1 1.1 1.1 1.1 1.1 2.2 2.2 2.2 2.2 3.2 2.2 3.2 2.2 3.2 2.2 3.2 2.2 2.2 2.2 2.2 2.2 2.2 2.2 2.2 2.2 2.2 2.2 2.2 2.2 2.2 2.2 2.2 2.2 1.1 1.1 1.1 1.1 1.1 1.1 1.1 1.1 1.1</th><th>IcH - W V 0 20 20 0 20 20 0 20 20 0 20 20 0 20 20 0 50 50 0 50 59 0 50 59 0 50 59 0 50 59 0 50 88 0 59 88 0 59 88 0 59 88 0 59 88 1 85 50 0 59 88 1 85 51 1 85 1 1 87 1 1 170 1 1 170 1 1 170 1 1 170 1 1 170 1 1</th><th>EC I <thi< th=""> I <thi< th=""> <thi< th=""></thi<></thi<></thi<></th><th>HC 6
3 6
3 6
3 6
3 6
3 6
3 6
3 6
3</th><th>He way and the second s</th><th>LEH 04
3.6
3.6
3.6
3.6
7.2
7.2
7.2
7.2
7.2
7.2
7.2
7.2
7.2
7.2</th><th>ALEC V 4.55 4.55 4.55 4.55 4.55 4.55 4.5 4.55 <th> WHC V 4.3 4.4 4.3 4.4 4.4</th><th>VENC U U
1.1
1.1
1.1
1.1
1.1
1.1
1.1
1.</th><th>HC W 3.8
3.8
3.8
3.8
3.8
3.8
3.8
7.5
7.5
7.5
7.5
7.5
11.3
11.3
11.3
11.3
11.3
11.3
11.3
11.3
11.3
11.3
11.3
11.3
11.3
11.3
11.3
11.3
11.3
11.3
11.3
11.3
11.3
11.3
11.3
11.3
11.3
11.3
11.3
11.3
11.3
11.3
11.3
11.3
11.3
11.3
11.3
11.3
11.3
11.3
11.3
11.3
11.3
11.3
11.3
11.3
11.3
11.3
11.3
11.3
11.3
11.3
11.3
11.3
11.3
11.3
11.3
11.3
11.3
11.3
11.3
11.3
11.3
11.3
11.3
11.3
11.3
11.3
11.3
11.3
11.3
11.3
11.3
11.3
11.3
11.3
11.3
11.3
11.3
11.3
11.3
11.3
11.3
11.3
11.3
11.3
11.3
11.3
11.3
11.3
11.3
11.3
11.3
11.3
11.3
11.3
11.3
11.3
11.3
11.3
11.3
11.3
11.3
11.3
11.3
11.3
11.3
11.3
11.3
11.3
11.3
11.3
11.3
11.3
11.3
11.3
11.3
11.3
11.3
11.3
11.3
11.3
11.3
11.3
11.3
11.3
11.3
11.3
11.3
11.3
11.3
11.3
11.3
11.3
11.3
11.3
11.3
11.3
11.3
11.3
11.3
11.3
11.3
11.3
11.3
11.3
11.3
11.3
11.3
11.3
11.3
11.3
11.3
11.3
11.3
11.3
11.3
11.3
11.3
11.3
11.3
11.4
11.3
11.3
11.3
11.3
11.3
11.3
11.3
11.3
11.3
11.3
11.3
11.3
11.3
11.3
11.3
11.3
11.3
11.3
11.3
11.3
11.3
11.3
11.3
11.3
11.3
11.3
11.3
11.3
11.3
11.3
11.3
11.3
11.3
11.3
11.3
11.3
11.3
11.3
11.3
11.3
11.3
11.3
11.3
11.3
11.3
11.3
11.3
11.3
11.3
11.3
11.3
11.3
11.3
11.3
11.3
11.3
11.3
11.3
11.3
11.3
11.3
11.3
11.3
11.3
11.3
11.3
11.3
11.3
11.3
11.3
11.3
11.3
11.3
11.3
11.3
11.3
11.3
11.3
11.3
11.3
11.3
11.3
11.3
11.3
11.3
11.3
11.3
11.3
11.3
11.3
11.3
11.3
11.3
11.3
11.3
11.3
11.3
11.3
11.3
11.3
11.3
11.3
11.3
11.3
11.3
11.3
11.3
11.3
11.3
11.3
11.3
11.3
11.3
11.3
11.3
11.3
11.3
11.3
11.3
11.3
11.3
11.3
11.3
11.3
11.3
11.3
11.3
11.3
11.3
11.3
11.3
11.3
11.3
11.3
11.3
11.3
11.3
11.3
11.3
11.3
11.3
11.3
11.3
11.3
11.3
11.3
11.3
11.3
11.3
11.3
11.3
11.3
11.3
11.3
11.3
11.3
11.3
11.3
11.3
11.3
11.3
11.3
11.3
11.3
11.3
11.3
11.3
11.3
11.3
11.3
1</th><th>LEHC
4.5
4.5
4.5
4.5
4.5
4.5
4.5
4.5
4.5
4.5</th></th></th></td<></th></tr<> | 0.6
0.6
0.6
0.6
1.3
1.3
1.3
1.3
1.3
1.3
1.3
1.3 | WC 0 6 10 0 06 10 10 06 10 10 13 20 10 13 20 10 14 20 19 19 29 19 19 29 19 10 20 19 13 20 13 10 21 20 13 20 13 13 20 13 13 20 13 13 20 13 14 31 11 13 21 61 14 31 11 31 11 31 11 31 12 61 33 92 33 92 33 92 33 92 33 92 33 92 33 92 33 92

 | $\begin{array}{c c c c c c c } E & & & & E \\ E & & & & & & & \\ 2 & & & & & & \\ 2 & & & &$ | LC 2.9 2.9 2.9 2.9 2.9 5.9 5.9 5.9 5.8 1 8.8 2 8.8 2 9.9 5.9 9.9 5.9 9.0 5.9 9.0 5.9 9.0 5.9 9.0 5.9 9.0 5.9 9.0 5.9 10.0 5.9 10.0 5.9 10.0 1.0 10.0 1.0 10.0 1.0 10.0 1.0 10.0 1.0 10.0 1.0 10.0 1.0 10.0 1.0 10.0 1.0 10.0 1.0 10.0 1.0 10.0 1.0 10.0 1.0 10.0 1.0 10.0 1.0 10.0 <td< th=""><th>H 0 36 0.0 36 0.0 36 0.0 36 0.0 36 0.0 72 0.0 72 0.0 72 0.0 8 0.0 8 0.0 8 0.0 9 0.0 10 0.0 10 0.0 10 0.0 10 0.0 10 0.0 10 0.0 10 0.0 10 0.0 10 0.0 10 0.0 10 0.0 10 0.0 11 0.0 12 0.0 13 0.0 14 0.0 15 0.0 16 0.0 17 0.0 18 0.0 19 0.0</th><th>c k 04 04 04 04 04 04 04 04 04 04 04 04 04 04 07 07 07 07 11 11 11 11 07 07 07 07 07 07 07 07 07 07 07 07 07 07 07 07 07 07 08 04 09 07 07 07 08 04 09 04 04 04 05 07 04 04 05 07 11 07 12 07 1347 147 147 147 147 <</th><th>WEE 0.3 3.6 0.3 3.6 0.3 3.6 0.3 3.6 0.3 3.6 0.3 3.6 0.7 7.2 0.7 7.2 0.7 7.2 1.0 0.07 1.0 0.07 1.0 0.07 1.0 0.07 1.0 0.07 0.7 7.2 0.7 7.2 0.7 7.2 0.7 7.2 0.3 3.6 0.3 3.6 0.3 3.6 0.3 3.6 0.3 3.6 0.3 3.6 0.3 3.6 0.3 3.6 0.3 3.6 0.3 3.6 0.3 3.6 0.3 3.6 0.3 3.6 0.3 3.6 0.3 3.6<!--</th--><th>WH WIC
 3.6 -4 3.6 -4 3.6 -4 3.6 -4 3.6 -4 3.6 -4 3.6 -4 3.6 -4 3.6 -4 3.6 -4 3.6 -4 7.2 8 7.2 8 10.7 12 10.7 12 10.7 12 10.7 12 10.7 12 10.7 12 10.7 12 10.7 12 7.2 8 7.2 8 7.2 8 7.2 8 7.2 8 7.2 8 7.2 8 7.2 8 7.2 8 7.2 8 7.2 8 7.2 8</th><th>WEH 066 3 0.6 3.3 0.6 3.3 0.6 6.6 1.3 6.6 1.3 6.6 1.3 6.6 1.3 6.6 1.3 6.6 1.3 6.6 1.3 6.6 1.3 6.6 1.3 7.9 1.9 9.9 1.9 9.9 1.9 9.9 1.9 9.0 1.9 9.1 1.9 9.2 1.9 9.4 1.9 9.5 5.8 8.6 1.3 8.6 1.3 8.6 1.3 9.5 5.8 8.13 0.6 1.3 0.6 1.3 1.6 1.3 1.6 1.3 1.6 1.4 1.5 1.5 1.8 1.6</th><th>VEC WHC 1.1 1.1 1.1 1.1 1.1 1.1 1.1 1.1 1.1 1.1 1.1 1.1 1.1 1.1 1.1 1.1 1.1 1.1 1.1 1.1 1.1 1.1 1.1 1.1 1.1 1.1 1.1 1.1 2.2 2.2 2.2 2.2 3.2 2.2 3.2 2.2 3.2 2.2 3.2 2.2 2.2 2.2 2.2 2.2 2.2 2.2 2.2 2.2 2.2 2.2 2.2 2.2 2.2 2.2 2.2 2.2 1.1 1.1 1.1 1.1 1.1 1.1 1.1 1.1 1.1</th><th>IcH - W V 0 20 20 0 20 20 0 20 20 0 20 20 0 20 20 0 50 50 0 50 59 0 50 59 0 50 59 0 50 59 0 50 88 0 59 88 0 59 88 0 59 88 0 59 88 1 85 50 0 59 88 1 85 51 1 85 1 1 87 1 1 170 1 1 170 1 1 170 1 1 170 1 1 170 1 1</th><th>EC I <thi< th=""> I <thi< th=""> <thi< th=""></thi<></thi<></thi<></th><th>HC 6
3 6
3 6
3 6
3 6
3 6
3 6
3 6
3</th><th>He way and the second s</th><th>LEH 04
3.6
3.6
3.6
3.6
7.2
7.2
7.2
7.2
7.2
7.2
7.2
7.2
7.2
7.2</th><th>ALEC V 4.55 4.55 4.55 4.55 4.55 4.55 4.5 4.55 <th> WHC V 4.3 4.4 4.3 4.4 4.4</th><th>VENC U U
1.1
1.1
1.1
1.1
1.1
1.1
1.1
1.</th><th>HC W 3.8
3.8
3.8
3.8
3.8
3.8
3.8
7.5
7.5
7.5
7.5
7.5
11.3
11.3
11.3
11.3
11.3
11.3
11.3
11.3
11.3
11.3
11.3
11.3
11.3
11.3
11.3
11.3
11.3
11.3
11.3
11.3
11.3
11.3
11.3
11.3
11.3
11.3
11.3
11.3
11.3
11.3
11.3
11.3
11.3
11.3
11.3
11.3
11.3
11.3
11.3
11.3
11.3
11.3
11.3
11.3
11.3
11.3
11.3
11.3
11.3
11.3
11.3
11.3
11.3
11.3
11.3
11.3
11.3
11.3
11.3
11.3
11.3
11.3
11.3
11.3
11.3
11.3
11.3
11.3
11.3
11.3
11.3
11.3
11.3
11.3
11.3
11.3
11.3
11.3
11.3
11.3
11.3
11.3
11.3
11.3
11.3
11.3
11.3
11.3
11.3
11.3
11.3
11.3
11.3
11.3
11.3
11.3
11.3
11.3
11.3
11.3
11.3
11.3
11.3
11.3
11.3
11.3
11.3
11.3
11.3
11.3
11.3
11.3
11.3
11.3
11.3
11.3
11.3
11.3
11.3
11.3
11.3
11.3
11.3
11.3
11.3
11.3
11.3
11.3
11.3
11.3
11.3
11.3
11.3
11.3
11.3
11.3
11.3
11.3
11.3
11.3
11.3
11.3
11.3
11.3
11.3
11.3
11.3
11.3
11.3
11.3
11.3
11.3
11.3
11.3
11.3
11.3
11.3
11.3
11.3
11.4
11.3
11.3
11.3
11.3
11.3
11.3
11.3
11.3
11.3
11.3
11.3
11.3
11.3
11.3
11.3
11.3
11.3
11.3
11.3
11.3
11.3
11.3
11.3
11.3
11.3
11.3
11.3
11.3
11.3
11.3
11.3
11.3
11.3
11.3
11.3
11.3
11.3
11.3
11.3
11.3
11.3
11.3
11.3
11.3
11.3
11.3
11.3
11.3
11.3
11.3
11.3
11.3
11.3
11.3
11.3
11.3
11.3
11.3
11.3
11.3
11.3
11.3
11.3
11.3
11.3
11.3
11.3
11.3
11.3
11.3
11.3
11.3
11.3
11.3
11.3
11.3
11.3
11.3
11.3
11.3
11.3
11.3
11.3
11.3
11.3
11.3
11.3
11.3
11.3
11.3
11.3
11.3
11.3
11.3
11.3
11.3
11.3
11.3
11.3
11.3
11.3
11.3
11.3
11.3
11.3
11.3
11.3
11.3
11.3
11.3
11.3
11.3
11.3
11.3
11.3
11.3
11.3
11.3
11.3
11.3
11.3
11.3
11.3
11.3
11.3
11.3
11.3
11.3
11.3
11.3
11.3
11.3
11.3
11.3
11.3
11.3
11.3
11.3
11.3
11.3
11.3
11.3
11.3
11.3
11.3
11.3
11.3
11.3
11.3
11.3
11.3
11.3
11.3
11.3
11.3
11.3
11.3
11.3
11.3
11.3
11.3
11.3
11.3
11.3
11.3
11.3
11.3
11.3
11.3
11.3
1</th><th>LEHC
4.5
4.5
4.5
4.5
4.5
4.5
4.5
4.5
4.5
4.5</th></th></th></td<> | H 0 36 0.0 36 0.0 36 0.0 36 0.0 36 0.0 72 0.0 72 0.0 72 0.0 8 0.0 8 0.0 8 0.0 9 0.0 10 0.0 10 0.0 10 0.0 10 0.0 10 0.0 10 0.0 10 0.0 10 0.0 10 0.0 10 0.0 10 0.0 10 0.0 11 0.0 12 0.0 13 0.0 14 0.0 15 0.0 16 0.0 17 0.0 18 0.0 19 0.0

 | c k 04 04 04 04 04 04 04 04 04 04 04 04 04 04 07 07 07 07 11 11 11 11 07 07 07 07 07 07 07 07 07 07 07 07 07 07 07 07 07 07 08 04 09 07 07 07 08 04 09 04 04 04 05 07 04 04 05 07 11 07 12 07 1347 147 147 147 147 <
 | WEE 0.3 3.6 0.3 3.6 0.3 3.6 0.3 3.6 0.3 3.6 0.3 3.6 0.7 7.2 0.7 7.2 0.7 7.2 1.0 0.07 1.0 0.07 1.0 0.07 1.0 0.07 1.0 0.07 0.7 7.2 0.7 7.2 0.7 7.2 0.7 7.2 0.3 3.6 0.3 3.6 0.3 3.6 0.3 3.6 0.3 3.6 0.3 3.6 0.3 3.6 0.3 3.6 0.3 3.6 0.3 3.6 0.3 3.6 0.3 3.6 0.3 3.6 0.3 3.6 0.3 3.6 </th <th>WH WIC 3.6 -4 3.6 -4 3.6 -4 3.6 -4 3.6 -4 3.6 -4 3.6 -4 3.6 -4 3.6 -4 3.6 -4 3.6 -4 7.2 8 7.2 8 10.7 12 10.7 12 10.7 12 10.7 12 10.7 12 10.7 12 10.7 12 10.7 12 7.2 8 7.2 8 7.2 8 7.2 8 7.2 8 7.2 8 7.2 8 7.2 8 7.2 8 7.2 8 7.2 8 7.2 8</th> <th>WEH 066 3 0.6 3.3 0.6 3.3 0.6 6.6 1.3 6.6 1.3 6.6 1.3 6.6 1.3 6.6 1.3 6.6 1.3 6.6 1.3 6.6 1.3 6.6 1.3 7.9 1.9 9.9 1.9 9.9 1.9 9.9 1.9 9.0 1.9 9.1 1.9 9.2 1.9 9.4 1.9 9.5 5.8 8.6 1.3 8.6 1.3 8.6 1.3 9.5 5.8 8.13 0.6 1.3 0.6 1.3 1.6 1.3 1.6 1.3 1.6 1.4 1.5 1.5 1.8 1.6</th> <th>VEC WHC 1.1 1.1 1.1 1.1 1.1 1.1 1.1 1.1 1.1 1.1 1.1 1.1 1.1 1.1 1.1 1.1 1.1 1.1 1.1 1.1 1.1 1.1 1.1 1.1 1.1 1.1 1.1 1.1 2.2 2.2 2.2 2.2 3.2 2.2 3.2 2.2 3.2 2.2 3.2 2.2 2.2 2.2 2.2 2.2 2.2 2.2 2.2 2.2 2.2 2.2 2.2 2.2 2.2 2.2 2.2 2.2 1.1 1.1 1.1 1.1 1.1 1.1 1.1 1.1 1.1</th> <th>IcH - W V 0 20 20 0 20 20 0 20 20 0 20 20 0 20 20 0 50 50 0 50 59 0 50 59 0 50 59 0 50 59 0 50 88 0 59 88 0 59 88 0 59 88 0 59 88 1 85 50 0 59 88 1 85 51 1 85 1 1 87 1 1 170 1 1 170 1 1 170 1 1 170 1 1 170 1 1</th> <th>EC I
I <thi< th=""> I <thi< th=""> <thi< th=""></thi<></thi<></thi<></th> <th>HC 6
3 6
3 6
3 6
3 6
3 6
3 6
3 6
3</th> <th>He way and the second s</th> <th>LEH 04
3.6
3.6
3.6
3.6
7.2
7.2
7.2
7.2
7.2
7.2
7.2
7.2
7.2
7.2</th> <th>ALEC V 4.55 4.55 4.55 4.55 4.55 4.55 4.5 4.55 <th> WHC V 4.3 4.4 4.3 4.4 4.4</th><th>VENC U U
1.1
1.1
1.1
1.1
1.1
1.1
1.1
1.</th><th>HC W 3.8
3.8
3.8
3.8
3.8
3.8
3.8
7.5
7.5
7.5
7.5
7.5
11.3
11.3
11.3
11.3
11.3
11.3
11.3
11.3
11.3
11.3
11.3
11.3
11.3
11.3
11.3
11.3
11.3
11.3
11.3
11.3
11.3
11.3
11.3
11.3
11.3
11.3
11.3
11.3
11.3
11.3
11.3
11.3
11.3
11.3
11.3
11.3
11.3
11.3
11.3
11.3
11.3
11.3
11.3
11.3
11.3
11.3
11.3
11.3
11.3
11.3
11.3
11.3
11.3
11.3
11.3
11.3
11.3
11.3
11.3
11.3
11.3
11.3
11.3
11.3
11.3
11.3
11.3
11.3
11.3
11.3
11.3
11.3
11.3
11.3
11.3
11.3
11.3
11.3
11.3
11.3
11.3
11.3
11.3
11.3
11.3
11.3
11.3
11.3
11.3
11.3
11.3
11.3
11.3
11.3
11.3
11.3
11.3
11.3
11.3
11.3
11.3
11.3
11.3
11.3
11.3
11.3
11.3
11.3
11.3
11.3
11.3
11.3
11.3
11.3
11.3
11.3
11.3
11.3
11.3
11.3
11.3
11.3
11.3
11.3
11.3
11.3
11.3
11.3
11.3
11.3
11.3
11.3
11.3
11.3
11.3
11.3
11.3
11.3
11.3
11.3
11.3
11.3
11.3
11.3
11.3
11.3
11.3
11.3
11.3
11.3
11.3
11.3
11.3
11.3
11.3
11.3
11.3
11.3
11.3
11.4
11.3
11.3
11.3
11.3
11.3
11.3
11.3
11.3
11.3
11.3
11.3
11.3
11.3
11.3
11.3
11.3
11.3
11.3
11.3
11.3
11.3
11.3
11.3
11.3
11.3
11.3
11.3
11.3
11.3
11.3
11.3
11.3
11.3
11.3
11.3
11.3
11.3
11.3
11.3
11.3
11.3
11.3
11.3
11.3
11.3
11.3
11.3
11.3
11.3
11.3
11.3
11.3
11.3
11.3
11.3
11.3
11.3
11.3
11.3
11.3
11.3
11.3
11.3
11.3
11.3
11.3
11.3
11.3
11.3
11.3
11.3
11.3
11.3
11.3
11.3
11.3
11.3
11.3
11.3
11.3
11.3
11.3
11.3
11.3
11.3
11.3
11.3
11.3
11.3
11.3
11.3
11.3
11.3
11.3
11.3
11.3
11.3
11.3
11.3
11.3
11.3
11.3
11.3
11.3
11.3
11.3
11.3
11.3
11.3
11.3
11.3
11.3
11.3
11.3
11.3
11.3
11.3
11.3
11.3
11.3
11.3
11.3
11.3
11.3
11.3
11.3
11.3
11.3
11.3
11.3
11.3
11.3
11.3
11.3
11.3
11.3
11.3
11.3
11.3
11.3
11.3
11.3
11.3
11.3
11.3
11.3
11.3
11.3
11.3
11.3
11.3
11.3
11.3
11.3
11.3
11.3
11.3
11.3
11.3
11.3
11.3
11.3
11.3
11.3
11.3
11.3
11.3
11.3
11.3
11.3
1</th><th>LEHC
4.5
4.5
4.5
4.5
4.5
4.5
4.5
4.5
4.5
4.5</th></th> | WH WIC 3.6 -4 3.6 -4 3.6 -4 3.6 -4 3.6 -4 3.6 -4 3.6 -4 3.6 -4 3.6 -4 3.6 -4 3.6 -4 7.2 8 7.2 8 10.7 12 10.7 12 10.7 12 10.7 12 10.7 12 10.7 12 10.7 12 10.7 12 7.2 8 7.2 8 7.2 8 7.2 8 7.2 8 7.2 8 7.2 8 7.2 8 7.2 8 7.2 8 7.2 8 7.2 8
 | WEH 066 3 0.6 3.3 0.6 3.3 0.6 6.6 1.3 6.6 1.3 6.6 1.3 6.6 1.3 6.6 1.3 6.6 1.3 6.6 1.3 6.6 1.3 6.6 1.3 7.9 1.9 9.9 1.9 9.9 1.9 9.9 1.9 9.0 1.9 9.1 1.9 9.2 1.9 9.4 1.9 9.5 5.8 8.6 1.3 8.6 1.3 8.6 1.3 9.5 5.8 8.13 0.6 1.3 0.6 1.3 1.6 1.3 1.6 1.3 1.6 1.4 1.5 1.5 1.8 1.6
 | VEC WHC 1.1 1.1 1.1 1.1 1.1 1.1 1.1 1.1 1.1 1.1 1.1 1.1 1.1 1.1 1.1 1.1 1.1 1.1 1.1 1.1 1.1 1.1 1.1 1.1 1.1 1.1 1.1 1.1 2.2 2.2 2.2 2.2 3.2 2.2 3.2 2.2 3.2 2.2 3.2 2.2 2.2 2.2 2.2 2.2 2.2 2.2 2.2 2.2 2.2 2.2 2.2 2.2 2.2 2.2 2.2 2.2 1.1 1.1 1.1 1.1 1.1 1.1 1.1 1.1 1.1 | IcH - W V 0 20 20 0 20 20 0 20 20 0 20 20 0 20 20 0 50 50 0 50 59 0 50 59 0 50 59 0 50 59 0 50 88 0 59 88 0 59 88 0 59 88 0 59 88 1 85 50 0 59 88 1 85 51 1 85 1 1 87 1 1 170 1 1 170 1 1 170 1 1 170 1 1 170 1 1
 | EC I <thi< th=""> I <thi< th=""> <thi< th=""></thi<></thi<></thi<>
 | HC 6
3 6
3 6
3 6
3 6
3 6
3 6
3 6
3 | He way and the second s | LEH 04
3.6
3.6
3.6
3.6
7.2
7.2
7.2
7.2
7.2
7.2
7.2
7.2
7.2
7.2 | ALEC V 4.55 4.55 4.55 4.55 4.55 4.55 4.5 4.55 <th> WHC V 4.3 4.4 4.3 4.4 4.4</th> <th>VENC U U
1.1
1.1
1.1
1.1
1.1
1.1
1.1
1.</th> <th>HC W
3.8
3.8
3.8
3.8
3.8
3.8
3.8
7.5
7.5
7.5
7.5
7.5
11.3
11.3
11.3
11.3
11.3
11.3
11.3
11.3
11.3
11.3
11.3
11.3
11.3
11.3
11.3
11.3
11.3
11.3
11.3
11.3
11.3
11.3
11.3
11.3
11.3
11.3
11.3
11.3
11.3
11.3
11.3
11.3
11.3
11.3
11.3
11.3
11.3
11.3
11.3
11.3
11.3
11.3
11.3
11.3
11.3
11.3
11.3
11.3
11.3
11.3
11.3
11.3
11.3
11.3
11.3
11.3
11.3
11.3
11.3
11.3
11.3
11.3
11.3
11.3
11.3
11.3
11.3
11.3
11.3
11.3
11.3
11.3
11.3
11.3
11.3
11.3
11.3
11.3
11.3
11.3
11.3
11.3
11.3
11.3
11.3
11.3
11.3
11.3
11.3
11.3
11.3
11.3
11.3
11.3
11.3
11.3
11.3
11.3
11.3
11.3
11.3
11.3
11.3
11.3
11.3
11.3
11.3
11.3
11.3
11.3
11.3
11.3
11.3
11.3
11.3
11.3
11.3
11.3
11.3
11.3
11.3
11.3
11.3
11.3
11.3
11.3
11.3
11.3
11.3
11.3
11.3
11.3
11.3
11.3
11.3
11.3
11.3
11.3
11.3
11.3
11.3
11.3
11.3
11.3
11.3
11.3
11.3
11.3
11.3
11.3
11.3
11.3
11.3
11.3
11.3
11.3
11.3
11.3
11.3
11.4
11.3
11.3
11.3
11.3
11.3
11.3
11.3
11.3
11.3
11.3
11.3
11.3
11.3
11.3
11.3
11.3
11.3
11.3
11.3
11.3
11.3
11.3
11.3
11.3
11.3
11.3
11.3
11.3
11.3
11.3
11.3
11.3
11.3
11.3
11.3
11.3
11.3
11.3
11.3
11.3
11.3
11.3
11.3
11.3
11.3
11.3
11.3
11.3
11.3
11.3
11.3
11.3
11.3
11.3
11.3
11.3
11.3
11.3
11.3
11.3
11.3
11.3
11.3
11.3
11.3
11.3
11.3
11.3
11.3
11.3
11.3
11.3
11.3
11.3
11.3
11.3
11.3
11.3
11.3
11.3
11.3
11.3
11.3
11.3
11.3
11.3
11.3
11.3
11.3
11.3
11.3
11.3
11.3
11.3
11.3
11.3
11.3
11.3
11.3
11.3
11.3
11.3
11.3
11.3
11.3
11.3
11.3
11.3
11.3
11.3
11.3
11.3
11.3
11.3
11.3
11.3
11.3
11.3
11.3
11.3
11.3
11.3
11.3
11.3
11.3
11.3
11.3
11.3
11.3
11.3
11.3
11.3
11.3
11.3
11.3
11.3
11.3
11.3
11.3
11.3
11.3
11.3
11.3
11.3
11.3
11.3
11.3
11.3
11.3
11.3
11.3
11.3
11.3
11.3
11.3
11.3
11.3
11.3
11.3
11.3
11.3
11.3
11.3
11.3
11.3
11.3
11.3
11.3
11.3
11.3
1</th> <th>LEHC
4.5
4.5
4.5
4.5
4.5
4.5
4.5
4.5
4.5
4.5</th> | WHC V 4.3 4.4 4.3 4.4 4.4 | VENC U U
1.1
1.1
1.1
1.1
1.1
1.1
1.1
1. | HC W 3.8
3.8
3.8
3.8
3.8
3.8
3.8
7.5
7.5
7.5
7.5
7.5
11.3
11.3
11.3
11.3
11.3
11.3
11.3
11.3
11.3
11.3
11.3
11.3
11.3
11.3
11.3
11.3
11.3
11.3
11.3
11.3
11.3
11.3
11.3
11.3
11.3
11.3
11.3
11.3
11.3
11.3
11.3
11.3
11.3
11.3
11.3
11.3
11.3
11.3
11.3
11.3
11.3
11.3
11.3
11.3
11.3
11.3
11.3
11.3
11.3
11.3
11.3
11.3
11.3
11.3
11.3
11.3
11.3
11.3
11.3
11.3
11.3
11.3
11.3
11.3
11.3
11.3
11.3
11.3
11.3
11.3
11.3
11.3
11.3
11.3
11.3
11.3
11.3
11.3
11.3
11.3
11.3
11.3
11.3
11.3
11.3
11.3
11.3
11.3
11.3
11.3
11.3
11.3
11.3
11.3
11.3
11.3
11.3
11.3
11.3
11.3
11.3
11.3
11.3
11.3
11.3
11.3
11.3
11.3
11.3
11.3
11.3
11.3
11.3
11.3
11.3
11.3
11.3
11.3
11.3
11.3
11.3
11.3
11.3
11.3
11.3
11.3
11.3
11.3
11.3
11.3
11.3
11.3
11.3
11.3
11.3
11.3
11.3
11.3
11.3
11.3
11.3
11.3
11.3
11.3
11.3
11.3
11.3
11.3
11.3
11.3
11.3
11.3
11.3
11.3
11.3
11.3
11.3
11.3
11.3
11.4
11.3
11.3
11.3
11.3
11.3
11.3
11.3
11.3
11.3
11.3
11.3
11.3
11.3
11.3
11.3
11.3
11.3
11.3
11.3
11.3
11.3
11.3
11.3
11.3
11.3
11.3
11.3
11.3
11.3
11.3
11.3
11.3
11.3
11.3
11.3
11.3
11.3
11.3
11.3
11.3
11.3
11.3
11.3
11.3
11.3
11.3
11.3
11.3
11.3
11.3
11.3
11.3
11.3
11.3
11.3
11.3
11.3
11.3
11.3
11.3
11.3
11.3
11.3
11.3
11.3
11.3
11.3
11.3
11.3
11.3
11.3
11.3
11.3
11.3
11.3
11.3
11.3
11.3
11.3
11.3
11.3
11.3
11.3
11.3
11.3
11.3
11.3
11.3
11.3
11.3
11.3
11.3
11.3
11.3
11.3
11.3
11.3
11.3
11.3
11.3
11.3
11.3
11.3
11.3
11.3
11.3
11.3
11.3
11.3
11.3
11.3
11.3
11.3
11.3
11.3
11.3
11.3
11.3
11.3
11.3
11.3
11.3
11.3
11.3
11.3
11.3
11.3
11.3
11.3
11.3
11.3
11.3
11.3
11.3
11.3
11.3
11.3
11.3
11.3
11.3
11.3
11.3
11.3
11.3
11.3
11.3
11.3
11.3
11.3
11.3
11.3
11.3
11.3
11.3
11.3
11.3
11.3
11.3
11.3
11.3
11.3
11.3
11.3
11.3
11.3
11.3
11.3
11.3
11.3
11.3
1 | LEHC
4.5
4.5
4.5
4.5
4.5
4.5
4.5
4.5
4.5
4.5 |
| i
t
1
1
1
1
1
1
1
1
1
1
1
1
1
1
1
1
1
1 | 9 394,600 1 22.52,52 2 22.52,52 3 22.52,52 4 22.52,52 5 22.52,52 5 22.52,52 5 22.52,52 6 44,50 0 45,00 0 45,00 0 64,60 0 67,66 0 67,66 0 67,66 0 67,67 0 45,00 0 45,00 0 45,00 0 45,00 0 45,00 0 45,00 0 45,00 0 45,00 0 45,00 0 45,00 0 45,00 0 45,00 0 45,00 0 125,27 0 124,35 0 124,35 0 124,35

 | perday
1081.1
2081.1
2081.1
2081.1
2081.1
2081.1
2081.1
2081.1
2081.1
2081.1
2081.1
2081.1
2081.1
2081.1
2081.1
2081.1
2081.1
2081.1
2081.1
2081.1
2081.1
2081.1
2081.1
2081.1
2081.1
2081.1
2081.1
2081.1
2081.1
2081.1
2081.1
2081.1
2081.1
2081.1
2081.1
2081.1
2081.1
2081.1
2081.1
2081.1
2081.1
2081.1
2081.1
2081.1
2081.1
2081.1
2081.1
2081.1
2081.1
2081.1
2081.1
2081.1
2081.1
2081.1
2081.1
2081.1
2081.1
2081.1
2081.1
2081.1
2081.1
2081.1
2081.1
2081.1
2081.1
2081.1
2081.1
2081.1
2081.1
2081.1
2081.1
2081.1
2081.1
2081.1
2081.1
2081.1
2081.1
2081.1
2081.1
2081.1
2081.1
2081.1
2081.1
2081.1
2081.1
2081.1
2081.1
2081.1
2081.1
2081.1
2081.1
2081.1
2081.1
2081.1
2081.1
2081.1
2081.1
2081.1
2081.1
2081.1
2081.1
2081.1
2081.1
2081.1
2081.1
2081.1
2081.1
2081.1
2081.1
2081.1
2081.1
2081.1
2081.1
2081.1
2081.1
2081.1
2081.1
2081.1
2081.1
2081.1
2081.1
2081.1
2081.1
2081.1
2081.1
2081.1
2081.1
2081.1
2081.1
2081.1
2081.1
2081.1
2081.1
2081.1
2081.1
2081.1
2081.1
2081.1
2081.1
2081.1
2081.1
2081.1
2081.1
2081.1
2081.1
2081.1
2081.1
2081.1
2081.1
2081.1
2081.1
2081.1
2081.1
2081.1
2081.1
2081.1
2081.1
2081.1
2081.1
2081.1
2081.1
2081.1
2081.1
2081.1
2081.1
2081.1
2081.1
2081.1
2081.1
2081.1
2081.1
2081.1
2081.1
2081.1
2081.1
2081.1
2081.1
2081.1
2081.1
2081.1
2081.1
2081.1
2081.1
2081.1
2081.1
2081.1
2081.1
2081.1
2081.1
2081.1
2081.1
2081.1
2081.1
2081.1
2081.1
2081.1
2081.1
2081.1
2081.1
2081.1
2081.1
2081.1
2081.1
2081.1
2081.1
2081.1
2081.1
2081.1
2081.1
2081.1
2081.1
2081.1
2081.1
2081.1
2081.1
2081.1
2081.1
2081.1
2081.1
2081.1
2081.1
2081.1
2081.1
2081.1
2081.1
2081.1
2081.1
2081.1
2081.1
2081.1
2081.1
2081.1
2081.1
2081.1
2081.1
2081.1
2081.1
2081.1
2081.1
2081.1
2081.1
2081.1
2081.1
2081.1
2081.1
2081.1
2081.1
2081.1
2081.1
2081.1
2081.1
2081.1
2081.1
2081.1
2081.1
2081.1
2081.1
2081.1
2081.1
2081.1
2081.1
2081.1
2081.1
2081.1
2081.1
2081.1
2081.1
2081.1
2081.1
2081.1
2081.1
2081.1
2081.1
2081.1
2081.1
2081.1
2081.1
2081.1
2081.1
2081.1
2081.1
2081.1
2081.1
2081.1
2081.1
2081.1
2081.1
2081.1
2081.1
2081.1
2081.1
20 | 44.50% 44.50% 44.50% 2 3 <th>the bub equivel. the bub equivel. 4 6 6 6 0 0 <t< th=""><th>Image Image WL 3 0.3 3.6 0.3 3.6 0.3 3.6 0.3 3.6 0.3 3.6 0.7 7.2 0.7 7.2 1.0 10.7 <t<
th=""><th>0.6
0.6
0.6
1.3
1.3
1.3
1.3
1.9
1.9
1.9
1.9
1.9
1.9
1.9
1.9
1.9
1.9</th><th>UNC 006 1.0 0.6 1.0 0.6 1.0 1.3 2.0 1.3 2.0 1.4 2.0 1.5 2.0 1.6 2.0 1.7 2.0 1.8 2.0 1.9 2.9 1.9 2.9 1.9 2.9 1.0 2.0 1.1 3.1 2.0 1.3 2.0 1.3 2.0 1.3 2.0 1.3 2.0 1.3 2.0 1.3 2.0 1.3 2.0 1.3 2.0 1.3 2.0 1.3 2.0 1.3 2.0 1.3 3.0 2.2 3.1 2.0 3.3 9.2 3.3 9.2 3.3 9.2 3.3 9.2</th><th>IE I 2.9 2.9 2.9 2.9 2.9 5.9 5.9 5.8 8.8 8.8 8.8 5.9 5.9 5.9 5.9 7.9 2.9 8.8 8.8 8.8 8.8 5.9 5.9 2.9 2.9 2.9 2.9 2.9 2.9 2.9 2.9 2.9 2.9 2.9 2.9 2.9 2.9 2.9 2.9 2.9 2.9 2.9 2.9 2.9 2.9 2.9 2.9 2.9 2.9 2.9 2.9 2.9 2.9 2.9 2.9 2.9 2.9 2.5 2.5 2.5 2.5 2.5 2.5 2.5 2.5</th><th>ICC 2.9 2.9 2.9 2.9 2.9 2.9 5.9 5.9 5.9 5.9 8.8 1 8.8 1 8.8 1 5.9 5.9 5.9 5.9 7.0 1 8.8 1 8.8 1 8.8 1 8.8 1 8.8 1 8.8 1 8.8 1 8.8 1 8.8 1 8.8 1 8.8 1 8.8 1 8.8 1 8.8 1 8.8 1 8.8 1 9.9 1 9.9 1 11.4 1 11.4 1 11.4 1 11.4 1 11.4</th><th>H H 36 0.0 36 0.0 36 0.0 36 0.0 36 0.0 372 0.0 38 0.0 38 0.0 39 0.0 30 0.0 30 0.0 30 0.0 30 0.0 30 0.0 31 0.0 32 0.0 34 0.0 35 0.0 36 0.0 36 0.0 36 0.0 36 0.0 36 0.0 36 0.0 36 0.0 37 9.4 38 0.0 39 0.0 30 4.1 30 4.1 30 4.1 30 4.1 30 4.1 <t< th=""><th>c 0.4 0.4 0.4 0.4 0.4 0.4 0.4 0.4 0.7 0.7 0.7 1.1 1.1 1.1 1.1 1.1 1.1 1.1 1.1 0.7 7.3 0.7 7.3 0.8 7.3 1.4 1.1 1.5 7.3 1.6 7.3 1.7 1.4 1.8 7.3 1.9 7.3 1.47 7.3 1.5 7.3 1.6 7.3 1.7 1.47 1.47 7.20 1.47 7.20 1.42 7.20 1.42 7.20 1.42 7.20 1.42 7.20 1.42 7.20 1.42 7.20 1.42 7.20 1.42 7.20 1.42</th><th>WE 0.3 3.6 0.3 3.6 0.3 3.6 0.3 3.6 0.3 3.6 0.7 7.2 0.7 7.2 0.7 7.2 1.0 10.7 1.0 10.7 1.0 10.7 1.0 10.7 1.0 0.7 0.7 7.2 0.7 7.2 0.7 7.2 0.7 7.2 0.7 7.2 0.7 7.2 0.7 7.2 0.7 7.2 0.7 7.2 0.7 7.2 0.7 7.2 0.7 7.2 0.7 7.2 0.3 3.6 0.3 3.6 0.3 3.6 0.3 3.6 0.3 9.6 2.0 9.6 2.0 9.6<th>WH WIC 3.6 -4 3.6 -4 3.6 -4 3.6 -4 3.6 -4 3.6 -4 3.6 -4 3.6 -4 3.6 -4 3.6 -4 7.2 8 7.2 10.7 10.7 12 10.7 12 10.7 12 10.7 12 10.7 12 3.6 -4 3.6 -4 3.6 -4 3.6 -4 3.6 -4 3.6 -4 4.9 -7 18 WLH WH WIC 4.9 -7 9.8 11 9.8 11 9.8 11 9.8 11 9.8 11 9.8 12 <th>WHEH WHEH 3 0.61 3.3 0.62 4.3 0.63 5.6 1.3 6.6 1.3 6.6 1.3 6.6 1.3 6.6 1.3 6.6 1.3 6.6 1.3 7.7 7.8 7.9 1.9 9.9 1.9 9.9 1.9 9.9 1.9 9.9 1.9 9.9 1.9 9.9 1.9 9.9 1.9 9.9 1.9 9.9 1.9 9.9 1.9 9.0 1.9 9.13 0.6 1.3 0.6 1.3 0.6 1.3 0.6 1.3 0.6 1.3 0.6 1.3 0.6 1.3 0.6 1.3 0.6 1.3</th></th></th></t<><th>VMEC WHC 11 11 11 11 11 11 11 12 11 11 12 2 22 22 22 22 23 2 32 22 32 22 32 22 22 22 22 22 22 22 22 22 22 22 23 22 24 22 25 2 26 22 27 22 28 22 29 22 20 22 21 11 11 11 11 11 11 11 11 11 12 11 13 16 25.7 9 25.7 9</th><th>Leff 2 0 2.9 0 2.9 0 2.9 0 2.9 0 2.9 0 2.9 0 2.9 0 5.9 0 5.9 9 8.8 9 8.8 0 5.9 9 8.8 0 5.9 9 8.8 0 5.9 9 8.8 0 5.9 1 8.5 1 8.5 1 8.5 1 8.5 1 8.5 1 8.5 1 8.5 1 1.70 1 1.70 1 1.70 2 2.55 2 2.55 2 2.55 1 1.70</th><th>EC L 3.8 3.8 3.8 3.8 3.8 3.8 3.8 3.8 3.8 3.8 3.8 3.8 3.8 3.8 3.8 3.8 3.8 3.8 3.8 3.8 11.3 11.3 11.3 11.3 11.3 11.3 11.3 11.3 11.3 11.3 11.3 11.3 11.3 11.3 11.3 11.3 11.3 11.3 12.0 0 12.0 0 12.0 0 12.0 0 12.0 2.4 2.4 1 2.4 1 2.4 1 3.6.1 3.6.1 3.6.1 3.6.1 3.6.1 3.6.1 3.6.1 3.6.1 3.6.1 3.6.1 <</th><th>HC 8
3 6
3 6
3 6
3 6
3 6
3 6
3 6
3 6</th><th>He way and the second s</th><th>LEH
0
3.6
3.6
3.6
3.6
3.6
3.6
3.6
7.2
7.2
7.2
7.2
7.2
10.7
10.7
10.7
10.7
10.7
10.7
10.7
10.7
10.7
10.7
10.7
10.7
10.7
10.7
10.7
10.7
10.7
10.7
10.7
10.7
10.7
10.7
10.7
10.7
10.7
10.7
10.7
10.7
10.7
10.7
10.7
10.7
10.7
10.7
10.7
10.7
10.7
10.7
10.7
10.7
10.7
10.7
10.7
10.7
10.7
10.7
10.7
10.7
10.7
10.7
10.7
10.7
10.7
10.7
10.7
10.7
10.7
10.7
10.7
10.7
10.7
10.7
10.7
10.7
10.7
10.7
10.7
10.7
10.7
10.7
10.7
10.7
10.7
10.7
10.7
10.7
10.7
10.7
10.7
10.7
10.7
10.7
10.7
10.7
10.7
10.7
10.7
10.7
10.7
10.7
10.7
10.7
10.7
10.7
10.7
10.7
10.7
10.7
10.7
10.7
10.7
10.7
10.7
10.7
10.7
10.7
10.7
10.7
10.7
10.7
10.7
10.7
10.7
10.7
10.7
10.7
10.7
10.7
10.7
10.7
10.7
10.7
10.7
10.7
10.7
10.7
10.7
10.7
10.7
10.7
10.7
10.7
10.7
10.7
10.7
10.7
10.7
10.7
10.7
10.7
10.7
10.7
10.7
10.7
10.7
10.7
10.7
10.7
10.7
10.7
10.7
10.7
10.7
10.7
10.7
10.7
10.7
10.7
10.7
10.7
10.7
10.7
10.7
10.7
10.7
10.7
10.7
10.7
10.7
10.7
10.7
10.7
10.7
10.7
10.7
10.7
10.7
10.7
10.7
10.7
10.7
10.7
10.7
10.7
10.7
10.7
10.7
10.7
10.7
10.7
10.7
10.7
10.7
10.7
10.7
10.7
10.7
10.7
10.7
10.7
10.7
10.7
10.7
10.7
10.7
10.7
10.7
10.7
10.7
10.7
10.7
10.7
10.7
10.7
10.7
10.7
10.7
10.7
10.7
10.7
10.7
10.7
10.7
10.7
10.7
10.7
10.7
10.7
10.7
10.7
10.7
10.7
10.7
10.7
10.7
10.7
10.7
10.7
10.7
10.7
10.7
10.7
10.7
10.7
10.7
10.7
10.7
10.7
10.7
10.7
10.7
10.7
10.7
10.7
10.7
10.7
10.7
10.7
10.7
10.7
10.7
10.7
10.7
10.7
10.7
10.7
10.7
10.7
10.7
10.7
10.7
10.7
10.7
10.7
10.7
10.7
10.7
10.7
10.7
10.7
10.7
10.7
10.7
10.7
10.7
10.7
10.7
10.7
10.7
10.7
10.7
10.7
10.7
10.7
10.7
10.7
10.7
10.7
10.7
10.7
10.7
10.7
10.7
10.7
10.7
10.7
10.7
10.7
10.7
10.7
10.7
10.7
10.7
10.7
10.7
10.7
10.7
10.7
10.7
10.7
10.7
10.7
10.7
10.7
10.7
10.7
10.7
10.7
10.7
10.7</th><th>ALEC V 4.5 4.5 4.5 4.5 4.5 4.5 4.5 4.5 4.5 4.5 4.5 3.5 13.5 13.5 13.5 13.5 13.5 13.5 13.5 13.5 13.5 13.5 13.5 13.5 13.5 13.5 13.5 13.5 13.3 13.3 13.3 13.3 13.3 13.3 13.3 13.3 13.3 13.3 13.3 13.3 13.3 13.3 13.3 13.3 13.3 13.3 13.3 13.3 13.3 13.3 13.3 13.3 13.3 13.3 13.3 13.3 13.3 13.3 13.3 13.3 13.3 13.3 13.3</th><th>MHC U 4
4.3
4.3
4.3
4.3
4.3
4.3
4.3
4.3
4.3
4.</th><th>VENC LL LL
1.1
1.1
1.1
1.1
1.1
1.1
1.1
1</th><th>Htt 113
3.8
3.8
3.8
3.8
3.8
3.8
3.8
3.</th><th>LEHC
4.5
4.5
4.5
4.5
4.5
4.5
4.5
4.5
9.0
9.0
9.0
9.0
9.0
9.0
9.0
9.0
9.0
9.0</th></th></t<></th></t<></th> | the bub equivel. the bub equivel. 4 6 6 6 0 0 <t< th=""><th>Image Image WL 3 0.3 3.6 0.3 3.6 0.3 3.6 0.3 3.6 0.3 3.6 0.7 7.2 0.7 7.2 1.0 10.7 <t< th=""><th>0.6
0.6
0.6
1.3
1.3
1.3
1.3
1.9
1.9
1.9
1.9
1.9
1.9
1.9
1.9
1.9
1.9</th><th>UNC 006 1.0 0.6 1.0 0.6 1.0 1.3 2.0 1.3 2.0 1.4 2.0 1.5 2.0 1.6 2.0 1.7 2.0 1.8 2.0 1.9 2.9 1.9 2.9 1.9 2.9 1.0 2.0 1.1 3.1 2.0 1.3 2.0 1.3 2.0 1.3 2.0 1.3 2.0 1.3 2.0 1.3 2.0 1.3 2.0 1.3 2.0 1.3 2.0 1.3 2.0 1.3 2.0 1.3 3.0 2.2 3.1 2.0 3.3 9.2 3.3 9.2 3.3 9.2 3.3 9.2</th><th>IE I 2.9 2.9 2.9 2.9 2.9 5.9 5.9 5.8 8.8 8.8 8.8 5.9 5.9 5.9 5.9 7.9 2.9 8.8 8.8 8.8 8.8 5.9 5.9 2.9 2.9 2.9 2.9 2.9 2.9 2.9 2.9 2.9 2.9 2.9 2.9 2.9 2.9 2.9 2.9 2.9 2.9 2.9 2.9 2.9 2.9 2.9 2.9 2.9 2.9 2.9 2.9 2.9 2.9 2.9 2.9 2.9 2.9 2.5 2.5 2.5 2.5 2.5 2.5 2.5 2.5</th><th>ICC 2.9 2.9 2.9 2.9 2.9 2.9 5.9 5.9 5.9 5.9 8.8 1 8.8 1 8.8 1 5.9 5.9 5.9 5.9 7.0 1 8.8 1 8.8 1 8.8 1 8.8 1 8.8 1 8.8 1 8.8 1 8.8 1 8.8 1 8.8 1 8.8 1 8.8 1 8.8 1 8.8 1 8.8 1 8.8 1 9.9 1 9.9 1 11.4 1 11.4 1 11.4 1 11.4 1 11.4</th><th>H H 36 0.0 36 0.0 36 0.0 36 0.0 36 0.0 372 0.0 38 0.0 38 0.0 39 0.0
 30 0.0 30 0.0 30 0.0 30 0.0 30 0.0 31 0.0 32 0.0 34 0.0 35 0.0 36 0.0 36 0.0 36 0.0 36 0.0 36 0.0 36 0.0 36 0.0 37 9.4 38 0.0 39 0.0 30 4.1 30 4.1 30 4.1 30 4.1 30 4.1 <t< th=""><th>c 0.4 0.4 0.4 0.4 0.4 0.4 0.4 0.4 0.7 0.7 0.7 1.1 1.1 1.1 1.1 1.1 1.1 1.1 1.1 0.7 7.3 0.7 7.3 0.8 7.3 1.4 1.1 1.5 7.3 1.6 7.3 1.7 1.4 1.8 7.3 1.9 7.3 1.47 7.3 1.5 7.3 1.6 7.3 1.7 1.47 1.47 7.20 1.47 7.20 1.42 7.20 1.42 7.20 1.42 7.20 1.42 7.20 1.42 7.20 1.42 7.20 1.42 7.20 1.42 7.20 1.42</th><th>WE 0.3 3.6 0.3 3.6 0.3 3.6 0.3 3.6 0.3 3.6 0.7 7.2 0.7 7.2 0.7 7.2 1.0 10.7 1.0 10.7 1.0 10.7 1.0 10.7 1.0 0.7 0.7 7.2 0.7 7.2 0.7 7.2 0.7 7.2 0.7 7.2 0.7 7.2 0.7 7.2 0.7 7.2 0.7 7.2 0.7 7.2 0.7 7.2 0.7 7.2 0.7 7.2 0.3 3.6 0.3 3.6 0.3 3.6 0.3 3.6 0.3 9.6 2.0 9.6 2.0 9.6<th>WH WIC 3.6 -4 3.6 -4 3.6 -4 3.6 -4 3.6 -4 3.6 -4 3.6 -4 3.6 -4 3.6 -4 3.6 -4 7.2 8 7.2 10.7 10.7 12 10.7 12 10.7 12 10.7 12 10.7 12 3.6 -4 3.6 -4 3.6 -4 3.6 -4 3.6 -4 3.6 -4 4.9 -7 18 WLH WH WIC 4.9 -7 9.8 11 9.8 11 9.8 11 9.8 11 9.8 11 9.8 12 <th>WHEH WHEH 3 0.61 3.3 0.62 4.3 0.63 5.6 1.3 6.6 1.3 6.6 1.3 6.6 1.3 6.6 1.3 6.6 1.3 6.6 1.3 7.7 7.8 7.9 1.9 9.9 1.9 9.9 1.9 9.9 1.9 9.9 1.9 9.9 1.9 9.9 1.9 9.9 1.9 9.9 1.9 9.9 1.9 9.9 1.9 9.0 1.9 9.13 0.6 1.3 0.6 1.3 0.6 1.3 0.6 1.3 0.6 1.3 0.6 1.3 0.6 1.3 0.6 1.3 0.6 1.3</th></th></th></t<><th>VMEC WHC 11 11 11 11 11 11 11 12 11 11 12 2 22 22 22 22 23 2 32 22 32 22 32 22 22 22 22 22 22 22 22 22 22 22 23 22 24 22 25 2 26 22 27 22 28 22 29 22 20 22 21 11 11 11 11 11 11 11 11 11 12 11 13 16 25.7 9 25.7 9</th><th>Leff 2 0 2.9 0 2.9 0 2.9 0 2.9 0 2.9 0 2.9 0 2.9 0 5.9 0 5.9 9 8.8 9 8.8 0 5.9 9 8.8 0 5.9 9 8.8 0 5.9 9 8.8 0 5.9 1 8.5 1 8.5 1 8.5 1 8.5 1 8.5 1 8.5 1 8.5 1 1.70 1 1.70 1 1.70 2 2.55 2 2.55 2 2.55 1 1.70</th><th>EC L 3.8 3.8 3.8 3.8 3.8 3.8 3.8 3.8 3.8 3.8 3.8 3.8 3.8 3.8 3.8 3.8 3.8 3.8 3.8 3.8 11.3 11.3 11.3 11.3 11.3 11.3 11.3 11.3 11.3 11.3 11.3 11.3 11.3 11.3 11.3 11.3 11.3 11.3 12.0 0 12.0 0 12.0 0 12.0 0 12.0 2.4 2.4 1 2.4 1 2.4 1 3.6.1 3.6.1 3.6.1 3.6.1 3.6.1 3.6.1 3.6.1 3.6.1 3.6.1 3.6.1 <</th><th>HC 8
3 6
3 6
3 6
3 6
3 6
3 6
3 6
3 6</th><th>He way and the second s</th><th>LEH 0
3.6
3.6
3.6
3.6
3.6
3.6
3.6
7.2
7.2
7.2
7.2
7.2
10.7
10.7
10.7
10.7
10.7
10.7
10.7
10.7
10.7
10.7
10.7
10.7
10.7
10.7
10.7
10.7
10.7
10.7
10.7
10.7
10.7
10.7
10.7
10.7
10.7
10.7
10.7
10.7
10.7
10.7
10.7
10.7
10.7
10.7
10.7
10.7
10.7
10.7
10.7
10.7
10.7
10.7
10.7
10.7
10.7
10.7
10.7
10.7
10.7
10.7
10.7
10.7
10.7
10.7
10.7
10.7
10.7
10.7
10.7
10.7
10.7
10.7
10.7
10.7
10.7
10.7
10.7
10.7
10.7
10.7
10.7
10.7
10.7
10.7
10.7
10.7
10.7
10.7
10.7
10.7
10.7
10.7
10.7
10.7
10.7
10.7
10.7
10.7
10.7
10.7
10.7
10.7
10.7
10.7
10.7
10.7
10.7
10.7
10.7
10.7
10.7
10.7
10.7
10.7
10.7
10.7
10.7
10.7
10.7
10.7
10.7
10.7
10.7
10.7
10.7
10.7
10.7
10.7
10.7
10.7
10.7
10.7
10.7
10.7
10.7
10.7
10.7
10.7
10.7
10.7
10.7
10.7
10.7
10.7
10.7
10.7
10.7
10.7
10.7
10.7
10.7
10.7
10.7
10.7
10.7
10.7
10.7
10.7
10.7
10.7
10.7
10.7
10.7
10.7
10.7
10.7
10.7
10.7
10.7
10.7
10.7
10.7
10.7
10.7
10.7
10.7
10.7
10.7
10.7
10.7
10.7
10.7
10.7
10.7
10.7
10.7
10.7
10.7
10.7
10.7
10.7
10.7
10.7
10.7
10.7
10.7
10.7
10.7
10.7
10.7
10.7
10.7
10.7
10.7
10.7
10.7
10.7
10.7
10.7
10.7
10.7
10.7
10.7
10.7
10.7
10.7
10.7
10.7
10.7
10.7
10.7
10.7
10.7
10.7
10.7
10.7
10.7
10.7
10.7
10.7
10.7
10.7
10.7
10.7
10.7
10.7
10.7
10.7
10.7
10.7
10.7
10.7
10.7
10.7
10.7
10.7
10.7
10.7
10.7
10.7
10.7
10.7
10.7
10.7
10.7
10.7
10.7
10.7
10.7
10.7
10.7
10.7
10.7
10.7
10.7
10.7
10.7
10.7
10.7
10.7
10.7
10.7
10.7
10.7
10.7
10.7
10.7
10.7
10.7
10.7
10.7
10.7
10.7
10.7
10.7
10.7
10.7
10.7
10.7
10.7
10.7
10.7
10.7
10.7
10.7
10.7
10.7
10.7
10.7
10.7
10.7
10.7
10.7
10.7
10.7
10.7
10.7
10.7
10.7
10.7
10.7
10.7
10.7
10.7
10.7
10.7
10.7
10.7
10.7
10.7
10.7
10.7
10.7
10.7
10.7
10.7
10.7
10.7
10.7
10.7
10.7
10.7
10.7
10.7
10.7
10.7
10.7
10.7
10.7
10.7</th><th>ALEC V 4.5 4.5 4.5 4.5 4.5 4.5 4.5 4.5 4.5 4.5 4.5 3.5
13.5 13.5 13.5 13.5 13.5 13.5 13.5 13.5 13.5 13.5 13.5 13.5 13.5 13.5 13.5 13.5 13.3 13.3 13.3 13.3 13.3 13.3 13.3 13.3 13.3 13.3 13.3 13.3 13.3 13.3 13.3 13.3 13.3 13.3 13.3 13.3 13.3 13.3 13.3 13.3 13.3 13.3 13.3 13.3 13.3 13.3 13.3 13.3 13.3 13.3 13.3</th><th>MHC U 4
4.3
4.3
4.3
4.3
4.3
4.3
4.3
4.3
4.3
4.</th><th>VENC LL LL
1.1
1.1
1.1
1.1
1.1
1.1
1.1
1</th><th>Htt 113
3.8
3.8
3.8
3.8
3.8
3.8
3.8
3.</th><th>LEHC
4.5
4.5
4.5
4.5
4.5
4.5
4.5
4.5
9.0
9.0
9.0
9.0
9.0
9.0
9.0
9.0
9.0
9.0</th></th></t<></th></t<> | Image Image WL 3 0.3 3.6 0.3 3.6 0.3 3.6 0.3 3.6 0.3 3.6 0.7 7.2 0.7 7.2 1.0 10.7 <t< th=""><th>0.6
0.6
0.6
1.3
1.3
1.3
1.3
1.9
1.9
1.9
1.9
1.9
1.9
1.9
1.9
1.9
1.9</th><th>UNC 006 1.0 0.6 1.0 0.6 1.0 1.3 2.0 1.3 2.0 1.4 2.0 1.5 2.0 1.6 2.0 1.7 2.0 1.8 2.0 1.9 2.9 1.9 2.9 1.9 2.9 1.0 2.0 1.1 3.1 2.0 1.3 2.0 1.3 2.0 1.3 2.0 1.3 2.0 1.3 2.0 1.3 2.0 1.3 2.0 1.3 2.0 1.3 2.0 1.3 2.0 1.3 2.0 1.3 3.0 2.2 3.1 2.0 3.3 9.2 3.3 9.2 3.3 9.2 3.3 9.2</th><th>IE I 2.9 2.9 2.9 2.9 2.9 5.9 5.9 5.8 8.8 8.8 8.8 5.9 5.9 5.9 5.9 7.9 2.9 8.8 8.8 8.8 8.8 5.9 5.9 2.9 2.9 2.9 2.9 2.9 2.9 2.9 2.9 2.9 2.9 2.9 2.9 2.9 2.9 2.9 2.9 2.9 2.9 2.9 2.9 2.9 2.9 2.9 2.9 2.9 2.9 2.9 2.9 2.9 2.9 2.9 2.9 2.9 2.9 2.5 2.5 2.5 2.5 2.5 2.5 2.5 2.5</th><th>ICC 2.9 2.9 2.9 2.9 2.9 2.9 5.9 5.9 5.9 5.9 8.8 1 8.8 1 8.8 1 5.9 5.9 5.9 5.9 7.0 1 8.8 1 8.8 1 8.8 1 8.8 1 8.8 1 8.8 1 8.8 1 8.8 1 8.8 1 8.8 1 8.8 1 8.8 1 8.8 1 8.8 1 8.8 1 8.8 1 9.9 1 9.9 1 11.4 1 11.4 1 11.4 1 11.4 1 11.4</th><th>H H 36 0.0 36 0.0 36 0.0 36 0.0 36 0.0 372 0.0 38 0.0 38 0.0 39 0.0 30 0.0 30 0.0 30 0.0 30 0.0 30 0.0 31 0.0 32 0.0 34 0.0 35 0.0 36 0.0 36 0.0 36 0.0 36 0.0 36 0.0 36 0.0 36 0.0 37 9.4 38 0.0 39 0.0 30 4.1 30 4.1 30 4.1 30 4.1 30 4.1 <t< th=""><th>c 0.4 0.4 0.4 0.4 0.4 0.4 0.4 0.4 0.7 0.7 0.7 1.1 1.1 1.1 1.1 1.1 1.1 1.1 1.1 0.7 7.3 0.7 7.3 0.8 7.3 1.4 1.1 1.5 7.3 1.6 7.3 1.7 1.4 1.8 7.3 1.9 7.3 1.47 7.3 1.5 7.3 1.6 7.3 1.7 1.47 1.47 7.20 1.47 7.20 1.42 7.20 1.42 7.20 1.42 7.20 1.42 7.20 1.42 7.20 1.42 7.20 1.42 7.20 1.42 7.20 1.42</th><th>WE 0.3 3.6 0.3 3.6 0.3 3.6 0.3 3.6 0.3 3.6 0.7 7.2 0.7 7.2 0.7 7.2 1.0 10.7 1.0 10.7 1.0 10.7 1.0 10.7 1.0 0.7 0.7 7.2 0.7 7.2 0.7 7.2 0.7 7.2 0.7 7.2 0.7 7.2 0.7 7.2 0.7 7.2 0.7 7.2 0.7 7.2 0.7 7.2 0.7 7.2 0.7 7.2 0.3 3.6 0.3 3.6 0.3 3.6 0.3 3.6 0.3 9.6 2.0 9.6 2.0 9.6<th>WH WIC 3.6 -4 3.6 -4 3.6 -4 3.6 -4 3.6 -4 3.6 -4 3.6 -4 3.6 -4 3.6 -4 3.6 -4 7.2 8 7.2 10.7 10.7 12 10.7 12 10.7 12 10.7 12 10.7 12 3.6 -4 3.6 -4 3.6 -4 3.6 -4 3.6 -4 3.6 -4 4.9 -7 18 WLH WH WIC 4.9 -7 9.8 11 9.8 11 9.8 11 9.8 11 9.8 11 9.8 12 <th>WHEH WHEH 3 0.61 3.3 0.62 4.3 0.63 5.6 1.3 6.6 1.3 6.6 1.3 6.6 1.3 6.6 1.3 6.6 1.3 6.6 1.3 7.7 7.8 7.9 1.9 9.9 1.9 9.9 1.9 9.9 1.9 9.9 1.9 9.9 1.9 9.9 1.9 9.9 1.9 9.9 1.9 9.9 1.9 9.9 1.9 9.0 1.9 9.13 0.6 1.3 0.6 1.3 0.6 1.3 0.6 1.3 0.6 1.3 0.6 1.3 0.6 1.3 0.6 1.3 0.6 1.3</th></th></th></t<><th>VMEC WHC 11 11 11 11 11 11 11 12 11 11 12 2 22 22 22 22 23 2 32 22 32 22 32 22 22 22 22 22 22 22 22 22 22 22 23 22 24 22 25 2 26 22 27 22 28 22 29 22 20 22 21 11 11 11 11 11 11 11
11 11 12 11 13 16 25.7 9 25.7 9</th><th>Leff 2 0 2.9 0 2.9 0 2.9 0 2.9 0 2.9 0 2.9 0 2.9 0 5.9 0 5.9 9 8.8 9 8.8 0 5.9 9 8.8 0 5.9 9 8.8 0 5.9 9 8.8 0 5.9 1 8.5 1 8.5 1 8.5 1 8.5 1 8.5 1 8.5 1 8.5 1 1.70 1 1.70 1 1.70 2 2.55 2 2.55 2 2.55 1 1.70</th><th>EC L 3.8 3.8 3.8 3.8 3.8 3.8 3.8 3.8 3.8 3.8 3.8 3.8 3.8 3.8 3.8 3.8 3.8 3.8 3.8 3.8 11.3 11.3 11.3 11.3 11.3 11.3 11.3 11.3 11.3 11.3 11.3 11.3 11.3 11.3 11.3 11.3 11.3 11.3 12.0 0 12.0 0 12.0 0 12.0 0 12.0 2.4 2.4 1 2.4 1 2.4 1 3.6.1 3.6.1 3.6.1 3.6.1 3.6.1 3.6.1 3.6.1 3.6.1 3.6.1 3.6.1 <</th><th>HC 8
3 6
3 6
3 6
3 6
3 6
3 6
3 6
3 6</th><th>He way and the second s</th><th>LEH 0
3.6
3.6
3.6
3.6
3.6
3.6
3.6
7.2
7.2
7.2
7.2
7.2
10.7
10.7
10.7
10.7
10.7
10.7
10.7
10.7
10.7
10.7
10.7
10.7
10.7
10.7
10.7
10.7
10.7
10.7
10.7
10.7
10.7
10.7
10.7
10.7
10.7
10.7
10.7
10.7
10.7
10.7
10.7
10.7
10.7
10.7
10.7
10.7
10.7
10.7
10.7
10.7
10.7
10.7
10.7
10.7
10.7
10.7
10.7
10.7
10.7
10.7
10.7
10.7
10.7
10.7
10.7
10.7
10.7
10.7
10.7
10.7
10.7
10.7
10.7
10.7
10.7
10.7
10.7
10.7
10.7
10.7
10.7
10.7
10.7
10.7
10.7
10.7
10.7
10.7
10.7
10.7
10.7
10.7
10.7
10.7
10.7
10.7
10.7
10.7
10.7
10.7
10.7
10.7
10.7
10.7
10.7
10.7
10.7
10.7
10.7
10.7
10.7
10.7
10.7
10.7
10.7
10.7
10.7
10.7
10.7
10.7
10.7
10.7
10.7
10.7
10.7
10.7
10.7
10.7
10.7
10.7
10.7
10.7
10.7
10.7
10.7
10.7
10.7
10.7
10.7
10.7
10.7
10.7
10.7
10.7
10.7
10.7
10.7
10.7
10.7
10.7
10.7
10.7
10.7
10.7
10.7
10.7
10.7
10.7
10.7
10.7
10.7
10.7
10.7
10.7
10.7
10.7
10.7
10.7
10.7
10.7
10.7
10.7
10.7
10.7
10.7
10.7
10.7
10.7
10.7
10.7
10.7
10.7
10.7
10.7
10.7
10.7
10.7
10.7
10.7
10.7
10.7
10.7
10.7
10.7
10.7
10.7
10.7
10.7
10.7
10.7
10.7
10.7
10.7
10.7
10.7
10.7
10.7
10.7
10.7
10.7
10.7
10.7
10.7
10.7
10.7
10.7
10.7
10.7
10.7
10.7
10.7
10.7
10.7
10.7
10.7
10.7
10.7
10.7
10.7
10.7
10.7
10.7
10.7
10.7
10.7
10.7
10.7
10.7
10.7
10.7
10.7
10.7
10.7
10.7
10.7
10.7
10.7
10.7
10.7
10.7
10.7
10.7
10.7
10.7
10.7
10.7
10.7
10.7
10.7
10.7
10.7
10.7
10.7
10.7
10.7
10.7
10.7
10.7
10.7
10.7
10.7
10.7
10.7
10.7
10.7
10.7
10.7
10.7
10.7
10.7
10.7
10.7
10.7
10.7
10.7
10.7
10.7
10.7
10.7
10.7
10.7
10.7
10.7
10.7
10.7
10.7
10.7
10.7
10.7
10.7
10.7
10.7
10.7
10.7
10.7
10.7
10.7
10.7
10.7
10.7
10.7
10.7
10.7
10.7
10.7
10.7
10.7
10.7
10.7
10.7
10.7
10.7
10.7
10.7
10.7
10.7
10.7
10.7
10.7
10.7
10.7
10.7
10.7
10.7
10.7
10.7
10.7
10.7
10.7
10.7</th><th>ALEC V 4.5 4.5 4.5 4.5 4.5 4.5 4.5 4.5 4.5 4.5 4.5 3.5 13.5 13.5 13.5 13.5 13.5 13.5 13.5 13.5 13.5 13.5 13.5 13.5 13.5 13.5 13.5 13.5 13.3 13.3 13.3 13.3 13.3 13.3 13.3 13.3 13.3 13.3 13.3 13.3 13.3 13.3 13.3 13.3 13.3 13.3 13.3 13.3 13.3 13.3 13.3 13.3 13.3 13.3 13.3 13.3 13.3 13.3 13.3 13.3 13.3 13.3 13.3</th><th>MHC U 4
4.3
4.3
4.3
4.3
4.3
4.3
4.3
4.3
4.3
4.</th><th>VENC LL LL
1.1
1.1
1.1
1.1
1.1
1.1
1.1
1</th><th>Htt 113
3.8
3.8
3.8
3.8
3.8
3.8
3.8
3.</th><th>LEHC
4.5
4.5
4.5
4.5
4.5
4.5
4.5
4.5
9.0
9.0
9.0
9.0
9.0
9.0
9.0
9.0
9.0
9.0</th></th></t<> | 0.6
0.6
0.6
1.3
1.3
1.3
1.3
1.9
1.9
1.9
1.9
1.9
1.9
1.9
1.9
1.9
1.9 | UNC 006 1.0 0.6 1.0 0.6 1.0 1.3 2.0 1.3 2.0 1.4 2.0 1.5 2.0 1.6 2.0 1.7 2.0 1.8 2.0 1.9 2.9 1.9 2.9 1.9 2.9 1.0 2.0 1.1 3.1 2.0 1.3 2.0 1.3 2.0 1.3 2.0 1.3 2.0 1.3 2.0 1.3 2.0 1.3 2.0 1.3 2.0 1.3 2.0 1.3 2.0 1.3 2.0 1.3 3.0 2.2 3.1 2.0 3.3 9.2 3.3 9.2 3.3 9.2 3.3 9.2

 | IE I 2.9 2.9 2.9 2.9 2.9 5.9 5.9 5.8 8.8 8.8 8.8 5.9 5.9 5.9 5.9 7.9 2.9 8.8 8.8 8.8 8.8 5.9 5.9 2.9 2.9 2.9 2.9 2.9 2.9 2.9 2.9 2.9 2.9 2.9 2.9 2.9 2.9 2.9 2.9 2.9 2.9 2.9 2.9 2.9 2.9 2.9 2.9 2.9 2.9 2.9 2.9 2.9 2.9 2.9 2.9 2.9 2.9 2.5 2.5 2.5 2.5 2.5 2.5 2.5 2.5 | ICC 2.9 2.9 2.9 2.9 2.9 2.9 5.9 5.9 5.9 5.9 8.8 1 8.8 1 8.8 1 5.9 5.9 5.9 5.9 7.0 1 8.8 1 8.8 1 8.8 1 8.8 1 8.8 1 8.8 1 8.8 1 8.8 1 8.8 1 8.8 1 8.8 1 8.8 1 8.8 1 8.8 1 8.8 1 8.8 1 9.9 1 9.9 1 11.4 1 11.4 1 11.4 1 11.4 1 11.4

 | H H 36 0.0 36 0.0 36 0.0 36 0.0 36 0.0 372 0.0 38 0.0 38 0.0 39 0.0 30 0.0 30 0.0 30 0.0 30 0.0 30 0.0 31 0.0 32 0.0 34 0.0 35 0.0 36 0.0 36 0.0 36 0.0 36 0.0 36 0.0 36 0.0 36 0.0 37 9.4 38 0.0 39 0.0 30 4.1 30 4.1 30 4.1 30 4.1 30 4.1 <t< th=""><th>c 0.4 0.4 0.4 0.4 0.4 0.4 0.4 0.4 0.7 0.7 0.7 1.1 1.1 1.1 1.1 1.1 1.1 1.1 1.1 0.7 7.3 0.7 7.3 0.8 7.3 1.4 1.1 1.5 7.3 1.6 7.3 1.7 1.4 1.8 7.3 1.9 7.3 1.47 7.3 1.5 7.3 1.6 7.3 1.7 1.47 1.47 7.20 1.47 7.20 1.42 7.20 1.42 7.20 1.42 7.20 1.42 7.20 1.42 7.20 1.42 7.20 1.42 7.20 1.42 7.20 1.42</th><th>WE 0.3 3.6 0.3 3.6 0.3 3.6 0.3 3.6 0.3 3.6 0.7 7.2 0.7 7.2 0.7 7.2 1.0 10.7 1.0 10.7 1.0 10.7 1.0 10.7 1.0 0.7 0.7 7.2 0.7 7.2 0.7 7.2 0.7 7.2 0.7 7.2 0.7 7.2 0.7 7.2 0.7 7.2 0.7 7.2 0.7 7.2 0.7 7.2 0.7 7.2 0.7 7.2 0.3 3.6 0.3 3.6 0.3 3.6 0.3 3.6 0.3 9.6 2.0 9.6 2.0 9.6<th>WH WIC 3.6 -4 3.6 -4 3.6 -4 3.6 -4 3.6 -4 3.6 -4 3.6 -4 3.6 -4 3.6 -4 3.6 -4 7.2 8 7.2 10.7 10.7 12 10.7 12 10.7 12 10.7 12 10.7 12 3.6 -4 3.6 -4 3.6 -4 3.6 -4 3.6 -4 3.6 -4 4.9 -7 18 WLH WH WIC 4.9 -7 9.8 11 9.8 11 9.8 11 9.8 11 9.8 11 9.8 12 <th>WHEH WHEH 3 0.61 3.3 0.62 4.3 0.63 5.6 1.3 6.6 1.3 6.6 1.3 6.6 1.3 6.6 1.3 6.6 1.3 6.6 1.3 7.7 7.8 7.9 1.9 9.9 1.9 9.9 1.9 9.9 1.9 9.9 1.9 9.9 1.9 9.9 1.9 9.9 1.9 9.9 1.9 9.9 1.9 9.9 1.9 9.0 1.9 9.13 0.6 1.3 0.6 1.3 0.6 1.3 0.6 1.3 0.6 1.3 0.6 1.3 0.6 1.3 0.6 1.3 0.6 1.3</th></th></th></t<> <th>VMEC WHC 11 11 11 11 11 11 11 12 11 11 12 2 22 22 22 22 23 2 32 22 32 22 32 22 22 22 22 22 22 22 22 22 22 22 23 22 24 22 25 2 26 22 27 22 28 22 29 22 20 22 21 11 11 11 11 11 11 11 11 11 12 11 13 16 25.7 9 25.7 9</th> <th>Leff 2 0 2.9 0 2.9 0 2.9 0 2.9 0 2.9 0 2.9 0 2.9 0 5.9 0 5.9 9 8.8 9 8.8 0 5.9 9 8.8 0 5.9 9 8.8 0 5.9 9 8.8 0 5.9 1 8.5 1 8.5 1 8.5 1 8.5 1 8.5 1 8.5 1 8.5 1 1.70 1 1.70 1 1.70 2 2.55 2 2.55 2 2.55 1 1.70</th> <th>EC L 3.8 3.8 3.8 3.8 3.8 3.8 3.8 3.8 3.8 3.8 3.8 3.8 3.8 3.8 3.8 3.8 3.8 3.8 3.8 3.8 11.3 11.3 11.3 11.3 11.3 11.3 11.3 11.3 11.3 11.3 11.3 11.3 11.3 11.3 11.3 11.3 11.3 11.3 12.0 0 12.0 0 12.0 0 12.0 0 12.0 2.4 2.4 1 2.4 1 2.4 1 3.6.1 3.6.1 3.6.1 3.6.1 3.6.1 3.6.1 3.6.1 3.6.1 3.6.1 3.6.1 <</th> <th>HC 8
3 6
3 6
3 6
3 6
3 6
3 6
3 6
3 6</th> <th>He way and the second s</th> <th>LEH
0
3.6
3.6
3.6
3.6
3.6
3.6
3.6
7.2
7.2
7.2
7.2
7.2
10.7
10.7
10.7
10.7
10.7
10.7
10.7
10.7
10.7
10.7
10.7
10.7
10.7
10.7
10.7
10.7
10.7
10.7
10.7
10.7
10.7
10.7
10.7
10.7
10.7
10.7
10.7
10.7
10.7
10.7
10.7
10.7
10.7
10.7
10.7
10.7
10.7
10.7
10.7
10.7
10.7
10.7
10.7
10.7
10.7
10.7
10.7
10.7
10.7
10.7
10.7
10.7
10.7
10.7
10.7
10.7
10.7
10.7
10.7
10.7
10.7
10.7
10.7
10.7
10.7
10.7
10.7
10.7
10.7
10.7
10.7
10.7
10.7
10.7
10.7
10.7
10.7
10.7
10.7
10.7
10.7
10.7
10.7
10.7
10.7
10.7
10.7
10.7
10.7
10.7
10.7
10.7
10.7
10.7
10.7
10.7
10.7
10.7
10.7
10.7
10.7
10.7
10.7
10.7
10.7
10.7
10.7
10.7
10.7
10.7
10.7
10.7
10.7
10.7
10.7
10.7
10.7
10.7
10.7
10.7
10.7
10.7
10.7
10.7
10.7
10.7
10.7
10.7
10.7
10.7
10.7
10.7
10.7
10.7
10.7
10.7
10.7
10.7
10.7
10.7
10.7
10.7
10.7
10.7
10.7
10.7
10.7
10.7
10.7
10.7
10.7
10.7
10.7
10.7
10.7
10.7
10.7
10.7
10.7
10.7
10.7
10.7
10.7
10.7
10.7
10.7
10.7
10.7
10.7
10.7
10.7
10.7
10.7
10.7
10.7
10.7
10.7
10.7
10.7
10.7
10.7
10.7
10.7
10.7
10.7
10.7
10.7
10.7
10.7
10.7
10.7
10.7
10.7
10.7
10.7
10.7
10.7
10.7
10.7
10.7
10.7
10.7
10.7
10.7
10.7
10.7
10.7
10.7
10.7
10.7
10.7
10.7
10.7
10.7
10.7
10.7
10.7
10.7
10.7
10.7
10.7
10.7
10.7
10.7
10.7
10.7
10.7
10.7
10.7
10.7
10.7
10.7
10.7
10.7
10.7
10.7
10.7
10.7
10.7
10.7
10.7
10.7
10.7
10.7
10.7
10.7
10.7
10.7
10.7
10.7
10.7
10.7
10.7
10.7
10.7
10.7
10.7
10.7
10.7
10.7
10.7
10.7
10.7
10.7
10.7
10.7
10.7
10.7
10.7
10.7
10.7
10.7
10.7
10.7
10.7
10.7
10.7
10.7
10.7
10.7
10.7
10.7
10.7
10.7
10.7
10.7
10.7
10.7
10.7
10.7
10.7
10.7
10.7
10.7
10.7
10.7
10.7
10.7
10.7
10.7
10.7
10.7
10.7
10.7
10.7
10.7
10.7
10.7
10.7
10.7
10.7
10.7
10.7
10.7
10.7
10.7
10.7
10.7
10.7
10.7
10.7
10.7
10.7
10.7
10.7
10.7
10.7
10.7
10.7
10.7</th> <th>ALEC V 4.5 4.5 4.5 4.5 4.5 4.5 4.5 4.5 4.5 4.5 4.5 3.5 13.5 13.5 13.5 13.5 13.5 13.5 13.5 13.5 13.5 13.5 13.5 13.5 13.5 13.5 13.5 13.5 13.3 13.3 13.3 13.3 13.3 13.3 13.3 13.3 13.3 13.3 13.3 13.3 13.3 13.3 13.3 13.3 13.3 13.3 13.3 13.3 13.3 13.3 13.3 13.3 13.3 13.3 13.3 13.3 13.3 13.3 13.3 13.3 13.3 13.3 13.3</th> <th>MHC U 4
4.3
4.3
4.3
4.3
4.3
4.3
4.3
4.3
4.3
4.</th> <th>VENC LL LL
1.1
1.1
1.1
1.1
1.1
1.1
1.1
1</th> <th>Htt 113
3.8
3.8
3.8
3.8
3.8
3.8
3.8
3.</th> <th>LEHC
4.5
4.5
4.5
4.5
4.5
4.5
4.5
4.5
9.0
9.0
9.0
9.0
9.0
9.0
9.0
9.0
9.0
9.0</th> | c 0.4 0.4 0.4 0.4 0.4 0.4 0.4 0.4 0.7 0.7 0.7 1.1 1.1 1.1 1.1 1.1 1.1 1.1 1.1 0.7 7.3 0.7 7.3 0.8 7.3 1.4 1.1 1.5 7.3 1.6 7.3 1.7 1.4 1.8 7.3 1.9 7.3 1.47 7.3 1.5 7.3 1.6 7.3 1.7 1.47 1.47 7.20 1.47 7.20 1.42 7.20 1.42 7.20 1.42 7.20 1.42 7.20 1.42 7.20 1.42 7.20 1.42 7.20 1.42 7.20 1.42
 | WE 0.3 3.6 0.3 3.6 0.3 3.6 0.3 3.6 0.3 3.6 0.7 7.2 0.7 7.2 0.7 7.2 1.0 10.7 1.0 10.7 1.0 10.7 1.0 10.7 1.0 0.7 0.7 7.2 0.7 7.2 0.7 7.2 0.7 7.2 0.7 7.2 0.7 7.2 0.7 7.2 0.7 7.2 0.7 7.2 0.7 7.2 0.7 7.2 0.7 7.2 0.7 7.2 0.3 3.6 0.3 3.6 0.3 3.6 0.3 3.6 0.3 9.6 2.0 9.6 2.0 9.6 <th>WH WIC 3.6 -4 3.6 -4 3.6 -4 3.6 -4 3.6 -4 3.6 -4 3.6 -4 3.6 -4 3.6 -4 3.6 -4 7.2 8 7.2 10.7 10.7 12 10.7 12 10.7 12 10.7 12 10.7 12 3.6 -4 3.6 -4 3.6 -4 3.6 -4 3.6 -4 3.6 -4 4.9 -7 18 WLH WH WIC 4.9 -7 9.8 11 9.8 11 9.8 11 9.8 11 9.8 11 9.8 12 <th>WHEH WHEH 3 0.61 3.3 0.62 4.3 0.63 5.6 1.3 6.6 1.3 6.6 1.3 6.6 1.3 6.6 1.3 6.6 1.3 6.6 1.3 7.7 7.8 7.9 1.9 9.9 1.9 9.9 1.9 9.9 1.9 9.9 1.9 9.9 1.9 9.9 1.9 9.9 1.9 9.9 1.9 9.9 1.9 9.9 1.9 9.0 1.9 9.13 0.6 1.3 0.6 1.3 0.6 1.3 0.6 1.3 0.6 1.3 0.6 1.3 0.6 1.3 0.6 1.3 0.6 1.3</th></th>

 | WH WIC 3.6 -4 3.6 -4 3.6 -4 3.6 -4 3.6 -4 3.6 -4 3.6 -4 3.6 -4 3.6 -4 3.6 -4 7.2 8 7.2 10.7 10.7 12 10.7 12 10.7 12 10.7 12 10.7 12 3.6 -4 3.6 -4 3.6 -4 3.6 -4 3.6 -4 3.6 -4 4.9 -7 18 WLH WH WIC 4.9 -7 9.8 11 9.8 11 9.8 11 9.8 11 9.8 11 9.8 12 <th>WHEH WHEH 3 0.61 3.3 0.62 4.3 0.63 5.6 1.3 6.6 1.3 6.6 1.3 6.6 1.3 6.6 1.3 6.6 1.3 6.6 1.3 7.7 7.8 7.9 1.9 9.9 1.9 9.9 1.9 9.9 1.9 9.9 1.9 9.9 1.9 9.9 1.9 9.9 1.9 9.9 1.9 9.9 1.9 9.9 1.9 9.0 1.9 9.13 0.6 1.3 0.6 1.3 0.6 1.3 0.6 1.3 0.6 1.3 0.6 1.3 0.6 1.3 0.6 1.3 0.6 1.3</th>
 | WHEH WHEH 3 0.61 3.3 0.62 4.3 0.63 5.6 1.3 6.6 1.3 6.6 1.3 6.6 1.3 6.6 1.3 6.6 1.3 6.6 1.3 7.7 7.8 7.9 1.9 9.9 1.9 9.9 1.9 9.9 1.9 9.9 1.9 9.9 1.9 9.9 1.9 9.9 1.9 9.9 1.9 9.9 1.9 9.9 1.9 9.0 1.9 9.13 0.6 1.3 0.6 1.3 0.6 1.3 0.6 1.3 0.6 1.3 0.6 1.3 0.6 1.3 0.6 1.3 0.6 1.3
 | VMEC WHC 11 11 11 11 11 11 11 12 11 11 12 2 22 22 22 22 23 2 32 22 32 22 32 22 22 22 22 22 22 22 22 22 22 22 23 22 24 22 25 2 26 22 27 22 28 22 29 22 20 22 21 11 11 11 11 11 11 11 11 11 12 11 13 16 25.7 9 25.7 9 | Leff 2 0 2.9 0 2.9 0 2.9 0 2.9 0 2.9 0 2.9 0 2.9 0 5.9 0 5.9 9 8.8 9 8.8 0 5.9 9 8.8 0 5.9 9 8.8 0 5.9 9 8.8 0 5.9 1 8.5 1 8.5 1 8.5 1 8.5 1 8.5 1 8.5 1 8.5 1 1.70 1 1.70 1 1.70 2 2.55 2 2.55 2 2.55 1 1.70 | EC L 3.8 3.8 3.8 3.8 3.8 3.8 3.8 3.8 3.8 3.8 3.8 3.8 3.8 3.8 3.8 3.8 3.8 3.8 3.8 3.8 11.3 11.3 11.3 11.3 11.3 11.3 11.3 11.3 11.3 11.3
 11.3 11.3 11.3 11.3 11.3 11.3 11.3 11.3 12.0 0 12.0 0 12.0 0 12.0 0 12.0 2.4 2.4 1 2.4 1 2.4 1 3.6.1 3.6.1 3.6.1 3.6.1 3.6.1 3.6.1 3.6.1 3.6.1 3.6.1 3.6.1 < | HC 8
3 6
3 6
3 6
3 6
3 6
3 6
3 6
3 6 | He way and the second s | LEH
0
3.6
3.6
3.6
3.6
3.6
3.6
3.6
7.2
7.2
7.2
7.2
7.2
10.7
10.7
10.7
10.7
10.7
10.7
10.7
10.7
10.7
10.7
10.7
10.7
10.7
10.7
10.7
10.7
10.7
10.7
10.7
10.7
10.7
10.7
10.7
10.7
10.7
10.7
10.7
10.7
10.7
10.7
10.7
10.7
10.7
10.7
10.7
10.7
10.7
10.7
10.7
10.7
10.7
10.7
10.7
10.7
10.7
10.7
10.7
10.7
10.7
10.7
10.7
10.7
10.7
10.7
10.7
10.7
10.7
10.7
10.7
10.7
10.7
10.7
10.7
10.7
10.7
10.7
10.7
10.7
10.7
10.7
10.7
10.7
10.7
10.7
10.7
10.7
10.7
10.7
10.7
10.7
10.7
10.7
10.7
10.7
10.7
10.7
10.7
10.7
10.7
10.7
10.7
10.7
10.7
10.7
10.7
10.7
10.7
10.7
10.7
10.7
10.7
10.7
10.7
10.7
10.7
10.7
10.7
10.7
10.7
10.7
10.7
10.7
10.7
10.7
10.7
10.7
10.7
10.7
10.7
10.7
10.7
10.7
10.7
10.7
10.7
10.7
10.7
10.7
10.7
10.7
10.7
10.7
10.7
10.7
10.7
10.7
10.7
10.7
10.7
10.7
10.7
10.7
10.7
10.7
10.7
10.7
10.7
10.7
10.7
10.7
10.7
10.7
10.7
10.7
10.7
10.7
10.7
10.7
10.7
10.7
10.7
10.7
10.7
10.7
10.7
10.7
10.7
10.7
10.7
10.7
10.7
10.7
10.7
10.7
10.7
10.7
10.7
10.7
10.7
10.7
10.7
10.7
10.7
10.7
10.7
10.7
10.7
10.7
10.7
10.7
10.7
10.7
10.7
10.7
10.7
10.7
10.7
10.7
10.7
10.7
10.7
10.7
10.7
10.7
10.7
10.7
10.7
10.7
10.7
10.7
10.7
10.7
10.7
10.7
10.7
10.7
10.7
10.7
10.7
10.7
10.7
10.7
10.7
10.7
10.7
10.7
10.7
10.7
10.7
10.7
10.7
10.7
10.7
10.7
10.7
10.7
10.7
10.7
10.7
10.7
10.7
10.7
10.7
10.7
10.7
10.7
10.7
10.7
10.7
10.7
10.7
10.7
10.7
10.7
10.7
10.7
10.7
10.7
10.7
10.7
10.7
10.7
10.7
10.7
10.7
10.7
10.7
10.7
10.7
10.7
10.7
10.7
10.7
10.7
10.7
10.7
10.7
10.7
10.7
10.7
10.7
10.7
10.7
10.7
10.7
10.7
10.7
10.7
10.7
10.7
10.7
10.7
10.7
10.7
10.7
10.7
10.7
10.7
10.7
10.7
10.7
10.7
10.7
10.7
10.7
10.7
10.7
10.7
10.7
10.7
10.7
10.7
10.7
10.7
10.7
10.7
10.7
10.7
10.7
10.7
10.7
10.7
10.7
10.7
10.7
10.7
10.7
10.7
10.7
10.7 | ALEC V 4.5 4.5 4.5 4.5 4.5 4.5 4.5 4.5 4.5 4.5 4.5 3.5 13.5 13.5 13.5 13.5 13.5 13.5 13.5 13.5 13.5 13.5 13.5 13.5 13.5 13.5 13.5 13.5 13.3 13.3 13.3 13.3 13.3 13.3 13.3 13.3 13.3 13.3 13.3 13.3 13.3 13.3 13.3 13.3 13.3 13.3 13.3 13.3 13.3 13.3 13.3 13.3 13.3 13.3 13.3 13.3 13.3 13.3 13.3 13.3 13.3 13.3 13.3 | MHC U 4
4.3
4.3
4.3
4.3
4.3
4.3
4.3
4.3
4.3
4.
 | VENC LL LL
1.1
1.1
1.1
1.1
1.1
1.1
1.1
1 | Htt 113
3.8
3.8
3.8
3.8
3.8
3.8
3.8
3. | LEHC
4.5
4.5
4.5
4.5
4.5
4.5
4.5
4.5
9.0
9.0
9.0
9.0
9.0
9.0
9.0
9.0
9.0
9.0 |

| | Old Hospital, Bu
Demand (kWh) | per day |
 | | | ivelant | | |
 | |
 | | | | |
 |
 | |
 | | | |
 | | | | | | |
 |
|--|--|--
--|--|---|---|--|--
--
--|---|---|---|---|--
--|--
--

--|---
--|--|--
--|--|---|---|---|--|--|
| 8 | 1 | 1131.9
2 | 3
 | 472 | 5 | 6 | 7 | 8 | 9
 | 10 | 11
 | 12 | 13 | 14 | 15 |
 | 7 18
 | | 20
 | 21 | 22 | 23 | 24
 | 25 | 26 | 27 | 28 | 29 | 30 | 31 3
 |
| t 1 | Baseline
23.6 | | VH
1.6
 | E 0.0 | | C 2.2 | WL V
2.6 | NE 1 | WH V
0.9
 | NC L
3.2 | E L
1.6
 | .H L
1.6 | C E
4.3 | EH E | C HC | WLE
2.2 2
 | WLH
.6 2.6
 | | 0.9
 | VEC \
3.5 | 3.2 VHC | H LE | C L
 | LHC E
4.3 | HC 1 | WLEH 1
2.6 | WLEC
5.5 | WLHC
5.3 | | 4.4 5.
 |
| 2 | 23.6 | 0.9 | 1.6
 | 0.0 | 0.0 | 2.2 | 2.6 | 0.9 | 0.9
 | 3.2 | 1.6
 | 1.6 | 4.3 | 0.0 | 2.5 | 2.2 2
 | 6 2.6
 | | 0.9
 | 3.5 | 3.2 | 1.6 | 4.4
 | 4.3 | 2.5 | 2.6 | 5.5 | 5.3 | | 4.4 5.
 |
| 3 | 23.6 | | 1.6
 | 0.0 | | 2.2 | 2.6 | 0.9 | 0.9
 | 3.2
3.2 | 1.6
1.6
 | 1.6 | 4.3
4.3 | 0.0 | 2.5 | 2.2 2
 | .6 2.6
 | | 0.9
 | 3.5
3.5 | 3.2
3.2 | 1.6
1.6 | 4.4
 | 4.3
4.3 | 2.5 | 2.6 | 5.5
5.5 | 5.3
5.3 | | 4.4 5.
4.4 5.
 |
| 5 | 23.6 | | 1.6
3.3
 | 0.0 | | 2.2
4.5 | 2.6
5.1 | 0.9 | 0.9
 | 3.2
6.3 | 1.6
3.3
 | 1.6
3.3 | 4.3
8.5 | 0.0 | 2.5
4.9 | 2.2 2
 | 6 2.6
 | | 0.9
 | 3.5
6.9 | 3.2
6.3 | 1.6
3.3 | 4.4
8.9
 | 4.3
8.5 | 2.5
4.9 | 2.6
5.1 | 5.5
11.0 | 5.3
10.5 | | 4.4 5.
8.9 11.
 |
| 7 | 47.2 | | 3.3
 | 0.0 | | 4.5 | 5.1 | 1.8 | 1.8
 | 6.3 | 3.3
 | 3.3 | 8.5 | 0.0 | 4.9 |
 | .1 5.1
 | | 1.8
 | 6.9 | 6.3 | 3.3 | 8.9
 | 8.5 | 4.9 | 5.1 | 11.0 | 10.5 | | 8.9 11.
 |
| 8 | 47.2 | | 3.3
 | 0.0 | | 4.5
4.5 | 5.1
5.1 | 1.8 | 1.8
 | 6.3
6.3 | 3.3
 | 3.3 | 8.5
8.5 | 0.0 | 4.9 | 4.5 5
 | 1 5.1
 | | 1.8
 | 6.9
6.9 | 6.3
6.3 | 3.3
3.3 | 8.9
8.9
 | 8.5
8.5 | 4.9
4.9 | 5.1
5.1 | 11.0
11.0 | 10.5 | | 8.9 11.
8.9 11.
 |
| 10 | 70.7 | 2.8 | 4.9
 | 0.0 | 0.0 | 6.7 | 7.7 | 2.8 | 2.8
 | 9.5 | 4.9
 | 4.9 | 12.8 | 0.0 | 7.4 | 6.7 7
 | 7 7.7
 | 15.8 | 2.8
 | 10.4 | 9.5 | 4.9 | 13.3
 | 12.8 | 7.4 | 7.7 | 16.5 | 15.8 | 10.4 | 13.3 16.
 |
| 11 | 70.7 | | 4.9
 | 0.0 | | 6.7
6.7 | 7.7 | 2.8
2.8 | 2.8
2.8
 | 9.5
9.5 | 4.9
4.9
 | 4.9
4.9 | 12.8
12.8 | 0.0 | 7.4 | 6.7 7
6.7 7
 | .7 7.7
.7 7.7
 | | 2.8
2.8
 | 10.4
10.4 | 9.5
9.5 | 4.9
4.9 | 13.3
13.3
 | 12.8
12.8 | 7.4
7.4 | 7.7 | 16.5
16.5 | 15.8
15.8 | | 13.3 16.
13.3 16.
 |
| 13
14 | 70.7 | | 4.9
4.9
 | 0.0 | | 6.7
6.7 | 7.7 | 2.8
2.8 | 2.8
2.8
 | 9.5
9.5 | 4.9
4.9
 | 4.9
4.9 | 12.8
12.8 | 0.0 | 7.4
7.4 | 6.7 7
6.7 7
 | .7 7.7
.7 7.7
 | | 2.8
2.8
 | 10.4
10.4 | 9.5
9.5 | 4.9
4.9 | 13.3
13.3
 | 12.8
12.8 | 7.4 | 7.7 | 16.5
16.5 | 15.8
15.8 | | 13.3 16.
13.3 16.
 |
| 15 | 70.7 | 2.8 | 4.9
 | 0.0 | 0.0 | 6.7 | 7.7 | 2.8 | 2.8
 | 9.5 | 4.9
 | 4.9 | 12.8 | 0.0 | 7.4 | 6.7 7
 | .7 7.7
 | 15.8 | 2.8
 | 10.4 | 9.5 | 4.9 | 13.3
 | 12.8 | 7.4 | 7.7 | 16.5 | 15.8 | 10.4 | 13.3 16.
 |
| 16 | 70.7 | | 4.9
 | 0.0 | | 6.7
6.7 | 7.7 | 2.8
2.8 | 2.8
2.8
 | 9.5
9.5 | 4.9
4.9
 | 4.9
4.9 | 12.8
12.8 | 0.0 | 7.4 |
 | .7 7.7
.7 7.7
 | | 2.8
2.8
 | 10.4
10.4 | 9.5
9.5 | 4.9
4.9 | 13.3
13.3
 | 12.8
12.8 | 7.4 | 7.7 | 16.5
16.5 | 15.8
15.8 | | 13.3 16.
13.3 16.
 |
| 18 | 47.2 | 1.8 | 3.3
 | 0.0 | 0.0 | 4.5 | 5.1 | 1.8 | 1.8
 | 6.3 | 3.3
 | 3.3 | 8.5 | 0.0 | 4.9 | 4.5 5
 | 1 5.1
 | 10.5 | 1.8
 | 6.9 | 6.3 | 3.3 | 8.9
 | 8.5 | 4.9 | 5.1 | 11.0 | 10.5 | 6.9 | 8.9 11.
 |
| 19 20 | 47.2 | | 3.3
3.3
 | 0.0 | | 4.5
4.5 | 5.1
5.1 | 1.8
1.8 | 1.8
 | 6.3
6.3 | 3.3
3.3
 | 3.3
3.3 | 8.5
8.5 | 0.0 | 4.9
4.9 | 4.5 5
 | 1 5.1
 | | 1.8
 | 6.9
6.9 | 6.3
6.3 | 3.3
3.3 | 8.9
8.9
 | 8.5
8.5 | 4.9
4.9 | 5.1
5.1 | 11.0
11.0 | 10.5 | | 8.9 11.
8.9 11.
 |
| 21 | 47.2 | | 3.3
 | 0.0 | | 4.5 | 5.1 | 1.8 | 1.8
 | 6.3 | 3.3
 | 3.3 | 8.5 | 0.0 | 4.9 | 4.5 5
 |
 | | 1.8
 | 6.9 | 6.3 | 3.3 | 8.9
 | 8.5 | 4.9 | 5.1 | 11.0 | 10.5 | | 8.9 11.
 |
| 22 23 | 23.6 | | 1.6
 | 0.0 | | 2.2 | 2.6
2.6 | 0.9 | 0.9
 | 3.2
3.2 | 1.6
1.6
 | 1.6
1.6 | 4.3
4.3 | 0.0 | 2.5
2.5 |
 | .6 2.6
 | | 0.9
 | 3.5
3.5 | 3.2
3.2 | 1.6
1.6 | 4.4
4.4
 | 4.3
4.3 | 2.5
2.5 | 2.6
2.6 | 5.5
5.5 | 5.3
5.3 | | 4.4 5.
4.4 5.
 |
| 24 | 23.6
Old Hospital, Bu | | 1.6
 | 0.0 | | 2.2 | 2.6 | 0.9 | 0.9
 | 3.2 | 1.6
 | 1.6 | 4.3 | 0.0 | 2.5 | 2.2 2
 | .6 2.6
 | 5.3 | 0.9
 | 3.5 | 3.2 | 1.6 | 4.4
 | 4.3 | 2.5 | 2.6 | 5.5 | 5.3 | 3.5 | 4.4 5.
 |
| | Demand (kWh) | |
 | | | | | |
 | |
 | | | | |
 |
 | |
 | | | |
 | | | | | | |
 |
| 9 | 2,468,113 | 6762.0 | 281.75
 | 2817 | 5 | 6 | 7 | 8 | 9
 | 10 | 11
 | 12 | 13 | 14 | 15 | 16 1
 | 7 18
 | 19 | 20
 | 21 | 22 | 23 | 24
 | 25 | 26 | 27 | 28 | 29 | 30 | 31 3
 |
| t | Baseline | W I |
 | | N C | : V | NL W | | VH W
 | /C LI | E LI
 | H LO | : Е | H E | C HC | WLE
 | WLH
 | WLC V | VEH W
 | /EC V | VHC LE | H LE | ic L
 | HC E | HC 1 | WLEH 1 | WLEC | WLHC | WEHC | LEHC WLEHC
 |
| 1 | 140.9
140.9 | 0.5 | 2.8
2.8
 | 0.0 | 0.0 | 12.4
12.4 | 3.3
3.3 | 0.5 | 0.5
 | 12.8
12.8 | 2.8
2.8
 | 2.8
2.8 | 16.7
16.7 | 0.0 | 13.6
13.6 | 12.4 3
12.4 3
 |
 | 17.2
17.2 | 0.5
 | 14.1
14.1 | 12.8
12.8 | 2.8
2.8 | 17.5
17.5
 | 16.7
16.7 | 13.6
13.6 | 3.3
3.3 | 18.0
18.0 | 17.2 | | 17.5 18.
17.5 18.
 |
| 3 | 140.9 | 0.5 | 2.8
 | 0.0 | 0.0 | 12.4 | 3.3 | 0.5 | 0.5
 | 12.8 | 2.8
 | 2.8 | 16.7 | 0.0 | 13.6 | 12.4 3
 | 3 3.3
 | 17.2 | 0.5
 | 14.1 | 12.8 | 2.8 | 17.5
 | 16.7 | 13.6 | 3.3 | 18.0 | 17.2 | 14.1 | 17.5 18
 |
| 4 | 140.9
140.9 | 0.5 | 2.8
2.8
 | 0.0 | 0.0 | 12.4
12.4 | 3.3
3.3 | 0.5 | 0.5
 | 12.8
12.8 | 2.8
2.8
 | 2.8
2.8 | 16.7
16.7 | 0.0 | 13.6
13.6 | 12.4 3
12.4 3
 | 3 3.3
 | | 0.5
 | 14.1
14.1 | 12.8
12.8 | 2.8
2.8 | 17.5
17.5
 | 16.7
16.7 | 13.6
13.6 | 3.3
3.3 | 18.0
18.0 | 17.2
17.2 | 14.1 | 17.5 18.
17.5 18.
 |
| 6 | 281.7
281.7 | 0.9 | 5.6
5.6
 | 0.0 | 0.0 | 24.7
24.7 | 6.6
6.6 | 0.9 | 0.9
 | 25.7
25.7 | 5.6
5.6
 | 5.6
5.6 | 33.4
33.4 | 0.0 | 27.2 | 24.7 6
24.7 6
 |
 | 34.4
34.4 | 0.9
 | 28.2
28.2 | 25.7
25.7 | 5.6
5.6 | 34.9
34.9
 | 33.4
33.4 | 27.2
27.2 | 6.6
6.6 | 36.0
36.0 | 34.4
34.4 | | 34.9 36.
34.9 36.
 |
| 8 | 281.7 | 0.9 | 5.6
 | 0.0 | 0.0 | 24.7 | 6.6 | 0.9 | 0.9
 | 25.7 | 5.6
 | 5.6 | 33.4 | 0.0 | 27.2 | 24.7 6
 | 6 6.6
 | 34.4 | 0.9
 | 28.2 | 25.7 | 5.6 | 34.9
 | 33.4 | 27.2 | 6.6 | 36.0 | 34.4 | 28.2 | 34.9 36.
 |
| 9 | 281.7
422.6 | 0.9 | 5.6
8.5
 | 0.0 | 0.0 | 24.7
37.1 | 6.6
9.9 | 0.9 | 0.9
 | 25.7
38.5 | 5.6
8.5
 | 5.6
8.5 | 33.4
50.1 | 0.0 | 27.2
40.8 | 24.7 6
37.1 9
 |
 | | 0.9
 | 28.2
42.3 | 25.7
38.5 | 5.6
8.5 | 34.9
52.4
 | 33.4
50.1 | 27.2
40.8 | 6.6
9.9 | 36.0
54.0 | 34.4
51.6 | | 34.9 36.
52.4 54
 |
| 11 | 422.6 | 1.4 | 8.5
 | 0.0 | 0.0 | 37.1 | 9.9 | 1.4 | 1.4
 | 38.5 | 8.5
 | 8.5 | 50.1 | 0.0 | 40.8 | 37.1 9
 | 9 9.9
 | 51.6 | 1.4
 | 42.3 | 38.5 | 8.5 | 52.4
 | 50.1 | 40.8 | 9.9 | 54.0 | 51.6 | 42.3 | 52.4 54.
 |
| 12 | 422.6
422.6 | 1.4 | 8.5
8.5
 | 0.0 | 0.0 | 37.1
37.1 | 9.9
9.9 | 1.4 | 1.4
 | 38.5
38.5 | 8.5
8.5
 | 8.5
8.5 | 50.1
50.1 | 0.0 | 40.8
40.8 | 37.1 9
37.1 9
 |
 | 51.6
51.6 | 1.4
1.4
 | 42.3
42.3 | 38.5
38.5 | 8.5
8.5 | 52.4
52.4
 | 50.1
50.1 | 40.8
40.8 | 9.9
9.9 | 54.0
54.0 | 51.6
51.6 | | 52.4 54.
52.4 54.
 |
| 14
15 | 422.6
422.6 | 1.4
1.4 | 8.5
8.5
 | 0.0 | 0.0 | 37.1
37.1 | 9.9
9.9 | 1.4
1.4 | 1.4
1.4
 | 38.5
38.5 | 8.5
8.5
 | 8.5
8.5 | 50.1
50.1 | 0.0 | 40.8
40.8 | 37.1 9
37.1 9
 |
 | 51.6
51.6 | 1.4
1.4
 | 42.3
42.3 | 38.5
38.5 | 8.5
8.5 | 52.4
52.4
 | 50.1
50.1 | 40.8
40.8 | 9.9
9.9 | 54.0
54.0 | 51.6
51.6 | | 52.4 54.
52.4 54.
 |
| 15 | 422.6 | 1.4 | 8.5
 | 0.0 | 0.0 | 37.1 | 9.9 | 1.4 | 1.4
 | 38.5 | 8.5
 | 8.5 | 50.1 | 0.0 | 40.8 | 37.1 9
 |
 | | 1.4
 | 42.3 | 38.5 | 8.5 | 52.4
 | 50.1 | 40.8 | 9.9 | 54.0 | | | 52.4 54.
 |
| 17 | 422.6
281.7 | 1.4 | 8.5
5.6
 | 0.0 | 0.0 | 37.1
24.7 | 9.9
6.6 | 1.4 | 1.4
 | 38.5
25.7 | 8.5
5.6
 | 8.5
5.6 | 50.1
33.4 | 0.0 | 40.8
27.2 | 37.1 9
24.7 6
 |
 | 51.6
34.4 | 1.4
0.9
 | 42.3
28.2 | 38.5
25.7 | 8.5
5.6 | 52.4
34.9
 | 50.1
33.4 | 40.8
27.2 | 9.9
6.6 | 54.0
36.0 | 51.6
34.4 | | 52.4 54.
34.9 36.
 |
| 19 | 281.7 | 0.9 | 5.6
 | 0.0 | 0.0 | 24.7 | 6.6 | 0.9 | 0.9
 | 25.7 | 5.6
 | 5.6 | 33.4 | 0.0 | 27.2 | 24.7 6
 | 6 6.6
 | 34.4 | 0.9
 | 28.2 | 25.7 | 5.6 | 34.9
 | 33.4 | 27.2 | 6.6 | 36.0 | 34.4 | 28.2 | 34.9 36.
 |
| 20 | 281.7
281.7 | 0.9 | 5.6
5.6
 | 0.0 | 0.0 | 24.7
24.7 | 6.6
6.6 | 0.9 | 0.9
 | 25.7
25.7 | 5.6
5.6
 | 5.6
5.6 | 33.4
33.4 | 0.0 | 27.2
27.2 | 24.7 6
24.7 6
 |
 | 34.4
34.4 | 0.9
 | 28.2
28.2 | 25.7
25.7 | 5.6
5.6 | 34.9
34.9
 | 33.4
33.4 | 27.2 | 6.6
6.6 | 36.0
36.0 | 34.4
34.4 | | 34.9 36.
34.9 36.
 |
| 22 | 140.9
140.9 | 0.5 | 2.8
2.8
 | 0.0 | 0.0 | 12.4 | 3.3 | 0.5 | 0.5
 | 12.8
12.8 | 2.8
 | 2.8 | 16.7 | 0.0 | 13.6 | 12.4 3
 |
 | | 0.5
 | 14.1
14.1 | 12.8 | 2.8
2.8 | 17.5
 | 16.7 | 13.6 | 3.3 | 18.0 | 17.2 | | 17.5 18.
17.5 18.
 |
| 23
24 | 140.9 | 0.5 | 2.8
 | 0.0 | 0.0 | 12.4
12.4 | 3.3
3.3 | 0.5
0.5 | 0.5
 | 12.8 | 2.8
2.8
 | 2.8
2.8 | 16.7
16.7 | 0.0 | 13.6
13.6 | 12.4 3
12.4 3
 |
 | 17.2
17.2 | 0.5
 | 14.1 | 12.8
12.8 | 2.8 | 17.5
17.5
 | 16.7
16.7 | 13.6
13.6 | 3.3
3.3 | 18.0
18.0 | 17.2
17.2 | | 17.5 18.
17.5 18.
 |
| | Old Hospital, Bu | ulding 81 | phones
 | | | | | |
 | |
 | | | | |
 |
 | |
 | | | |
 | | | | | | |
 |
| | Demand (kWh) | |
 | 00 watt h | hulb equir | velant | | |
 | |
 | | | | |
 |
 | |
 | | | |
 | | | | | | |
 |
| | Demand (kWh)
243,779 | per day p
667.9 |
 | 278 | bulb equi | velant | | |
 | |
 | | - 10 | | |
 |
 | |
 | | | |
 | | | | | | |
 |
| 10
i | | per day p
667.9
2 | ier hour 1
 | 278
4 | bulb equi
5
VH C | 6 | 7
VL W | 8
/E V | 9
VH W
 | 10
/C LE | 11
 | 12
H LC | 13
E | 14
H E | 15
C HC | 16 1
WLE
 |
 | 19
WLC V | 20
VEH W
 | 21
/EC V | 22
VHC LE | 23
H LE | 24
C L
 | 25
HC E | 26
HC \ | 27
NLEH | 28
WLEC | 29
WLHC | 30
WEHC | 31 3
EHC WLEHC
 |
| 10
i | 243,779
1
Baseline
13.9 | perday p
667.9
2
W N
0.0 | ier hour 1
27.83
3
И Е
0.5
 | 278
4
0.1 | 5
VH C
0.0 | 6
V
0.4 | VL W
0.5 | /E W | VH W
0.0
 | C LE
0.4 | U U
 | H LC
0.5 | 1.0 | H E | C HC 0.5 | WLE
0.4 0.
 | WLH
6 0.5
 | WLC V
1.0 | VEH W
0.1
 | VEC V
0.5 | VHC LE
0.4 | H LE
0.6 | C L
 | HC E | HC \ | NLEH V | NLEC
1.1 | WLHC
1.0 | WEHC
0.5 | EHC WLEHC
 |
| 10
i
t
1
2
3 | 243,779
1
Baseline
13.9
13.9
13.9 | per day p
667.9
2
W N
0.0
0.0
0.0 | 27.83
27.83
3
1
0.5
0.5
0.5
 | 278
4
0.1
0.1
0.1 | 5
VH C
0.0
0.0 | 6
0.4
0.4
0.4 | VL W
0.5
0.5
0.5 | VE V
0.1
0.1
0.1 | VH W
0.0
0.0
0.0
 | C LE
0.4
0.4
0.4 | 0.6
0.6
0.6
 | H LC
0.5
0.5
0.5 | E E E E E E E E E E E E E E E E E E E | H E
0.1
0.1
0.1 | C HC
0.5
0.5
0.5 | WLE
0.4 0.
0.4 0.
0.4 0.
 | WLH
6 0.5
6 0.5
6 0.5
 | WLC V
1.0
1.0
1.0 | VEH W
0.1
0.1
0.1
 | VEC V
0.5
0.5
0.5 | VHC LE
0.4
0.4
0.4 | H LE
0.6
0.6
0.6 | C L
1.1
1.1
1.1
 | HC E
1.0
1.0
1.0 | HC V
0.5
0.5
0.5 | WLEH V
0.6
0.6
0.6 | NLEC
1.1
1.1
1.1 | WLHC
1.0
1.0
1.0 | WEHC
0.5
0.5
0.5 | EHC WLEHC
1.1 1.
1.1 1.
1.1 1.
1.1 1.
 |
| 10
i
t | 243,779
1
Baseline
13.9
13.9
13.9
13.9 | perday p
667.9
2
W N
0.0
0.0 | 27.83
3
4 E
0.5
0.5
0.5
0.5
0.5
 | 278
4
0.1
0.1
0.1
0.1 | 5
VH C
0.0 | 6
0.4
0.4 | VL W
0.5
0.5
0.5
0.5 | VE V
0.1
0.1
0.1
0.1 | VH W
0.0
0.0
0.0
0.0
 | C LE
0.4
0.4 | 0.6
0.6
0.6
0.6
 | H LC
0.5
0.5 | 1.0
1.0 | H E | C HC
0.5
0.5 | WLE
0.4 0.
0.4 0.
0.4 0.
0.4 0.
 | WLH
6 0.5
6 0.5
6 0.5
6 0.5
 | WLC V
1.0
1.0 | VEH W
0.1
0.1
0.1
0.1
 | VEC V
0.5
0.5
0.5
0.5 | VHC LE
0.4
0.4 | H LE
0.6
0.6 | C L
1.1
1.1
1.1
1.1
 | HC E
1.0
1.0 | HC V
0.5
0.5 | WLEH V
0.6
0.6
0.6
0.6 | NLEC
1.1
1.1
1.1
1.1 | WLHC
1.0
1.0
1.0
1.0 | WEHC
0.5
0.5
0.5
0.5 | EHC WLEHC
1.1 1.
1.1 1.
1.1 1.
1.1 1.
1.1 1.
 |
| 10
i
t
1
2
3 | 243,779
1
Baseline
13.9
13.9
13.9
13.9
13.9
13.9
27.8 | per day p
667.9
2
W N
0.0
0.0
0.0
0.0
0.0
0.0
0.0 | A E 0.5
0.5
0.5
0.5
0.5
0.5
0.5
0.5
1.0
 | 278
4
0.1
0.1
0.1
0.1
0.1
0.1 | 5
VH C
0.0
0.0
0.0
0.0
0.0
0.0 | 6
0.4
0.4
0.4
0.4
0.4
0.4
0.4
0.8 | VL W
0.5
0.5
0.5
0.5
0.5
1.1 | VE V
0.1
0.1
0.1
0.1
0.1
0.1
0.2 | VH W
0.0
0.0
0.0
0.0
0.0
0.0
0.0
 | C LE
0.4
0.4
0.4
0.4
0.4
0.4
0.4
0.8 | 0.6
0.6
0.6
0.6
0.6
0.6
1.2
 | H LC
0.5
0.5
0.5
0.5
0.5
1.0 | 1.0
1.0
1.0
1.0
1.0
1.0
2.0 | H E
0.1
0.1
0.1
0.1
0.1
0.1
0.1 | C HC
0.5
0.5
0.5
0.5
0.5
0.5
1.0 | WLE
0.4 0.
0.4 0.
0.4 0.
0.4 0.
0.4 0.
0.8 1.
 | WLH
6 0.5
6 0.5
6 0.5
6 0.5
6 0.5
6 0.5
2 1.1
 | WLC V
1.0
1.0
1.0
1.0
1.0
2.1 | VEH W
0.1
0.1
0.1
0.1
0.1
0.1
0.2
 | VEC V
0.5
0.5
0.5
0.5
0.5
1.1 | VHC LE
0.4
0.4
0.4
0.4
0.4
0.4
0.8 | H LE
0.6
0.6
0.6
0.6
0.6
1.2 | C L
1.1
1.1
1.1
1.1
1.1
2.3
 | HC E
1.0
1.0
1.0
1.0
1.0
2.0 | HC 0.5
0.5
0.5
0.5
0.5
1.0 | WLEH V
0.6
0.6
0.6
0.6
0.6
1.2 | NLEC
1.1
1.1
1.1
1.1
1.1
1.1
2.3 | WLHC
1.0
1.0
1.0
1.0
1.0
2.1 | WEHC
0.5
0.5
0.5
0.5
0.5
0.5
1.1 | EHC WLEHC
1.1 1.
1.1 1.
1.1 1.
1.1 1.
1.1 1.
1.1 1.
1.1 2.3 2.
 |
| 10
i
t
1
2
3 | 243,779
1
Baseline
13.9
13.9
13.9
13.9
13.9
27.8
27.8
27.8
27.8 | per day p
667.9
2
W N
0.0
0.0
0.0
0.0
0.0
0.0
0.0
0.0
0.0
0. | 27.83
3
1
0.5
0.5
0.5
0.5
0.5
0.5
1.0
1.0
1.0
 | 278
4
0.1
0.1
0.1
0.1
0.1
0.1
0.1
0.1
0.1 | 5
VH 0.0
0.0
0.0
0.0
0.0
0.0
0.0
0.0
0.0 | 6
0.4
0.4
0.4
0.4
0.4
0.4
0.8
0.8
0.8
0.8 | VL W
0.5
0.5
0.5
0.5
0.5
1.1
1.1
1.1 | YE V
0.1
0.1
0.1
0.1
0.1
0.2
0.2
0.2
0.2 | VH W
0.0
0.0
0.0
0.0
0.0
0.0
0.0
0.0
0.0
0.
 | C LE
0.4
0.4
0.4
0.4
0.4
0.4
0.8
0.8
0.8
0.8 | U
0.6
0.6
0.6
0.6
1.2
1.2
1.2
1.2
 | H LC
0.5
0.5
0.5
0.5
0.5
1.0
1.0
1.0 | E
1.0
1.0
1.0
1.0
2.0
2.0
2.0
2.0 | H E
0.1
0.1
0.1
0.1
0.1
0.1
0.1
0.1
0.1 | C HC
0.5
0.5
0.5
0.5
1.0
1.0
1.0 | WLE
0.4 0.
0.4 0.
0.4 0.
0.4 0.
0.4 0.
0.8 1.
0.8 1.
0.8 1.
 | WLH
6 0.5
6 0.5
6 0.5
6 0.5
6 0.5
2 1.1
2 1.1
2 1.1
 | WLC V
1.0
1.0
1.0
1.0
2.1
2.1
2.1
2.1 | VEH W
0.1
0.1
0.1
0.1
0.1
0.1
0.2
0.2
0.2
0.2
 | VEC V
0.5
0.5
0.5
0.5
0.5
1.1
1.1
1.1 | VHC LE
0.4
0.4
0.4
0.4
0.4
0.4
0.8
0.8
0.8
0.8 | H LE
0.6
0.6
0.6
0.6
0.6
1.2
1.2
1.2
1.2 | C L
1.1
1.1
1.1
1.1
1.1
2.3
2.3
2.3
 | HC E
1.0
1.0
1.0
1.0
2.0
2.0
2.0 | HC 0.5
0.5
0.5
0.5
0.5
1.0
1.0
1.0 | WLEH 0.6
0.6
0.6
0.6
1.2
1.2
1.2 | MLEC
1.1
1.1
1.1
1.1
1.1
2.3
2.3
2.3 | WLHC
1.0
1.0
1.0
1.0
2.1
2.1
2.1 | WEHC
0.5
0.5
0.5
0.5
0.5
1.1
1.1
1.1 | EHC WLEHC 1.1 1. 1.1 1. 1.1 1. 1.1 1. 1.1 1. 1.1 1. 1.1 1. 1.1 1. 2.3 2. 2.3 2. 2.3 2.
 |
| 10
i
1
2
3
4
5
6
7
7
8
9 | 243,779
1
Baseline
13.9
13.9
13.9
13.9
13.9
27.8
27.8
27.8
27.8
27.8 | per day p
667.9
2
W N
0.0
0.0
0.0
0.0
0.0
0.0
0.0
0.0
0.0
0. | 27.83
3
4 E
0.5
0.5
0.5
0.5
0.5
0.5
1.0
1.0
1.0
1.0
 | 278
4
0.1
0.1
0.1
0.1
0.1
0.1
0.1
0.1
0.1
0.1 | 5
VH C
0.0
0.0
0.0
0.0
0.0
0.0
0.0
0.0
0.0 | 6
V
0.4
0.4
0.4
0.4
0.4
0.4
0.8
0.8
0.8
0.8
0.8 | VL W
0.5
0.5
0.5
0.5
0.5
1.1
1.1
1.1
1.1 | YE V
0.1
0.1
0.1
0.1
0.1
0.2
0.2
0.2
0.2
0.2 | VH W
0.0
0.0
0.0
0.0
0.0
0.0
0.0
0.0
0.0
0.
 | C LE
0.4
0.4
0.4
0.4
0.4
0.4
0.4
0.8
0.8
0.8
0.8
0.8
0.8 | LH
0.6
0.6
0.6
0.6
1.2
1.2
1.2
1.2
1.2
1.2
 | H LC
0.5
0.5
0.5
0.5
1.0
1.0
1.0
1.0 | E E E E E E E E E E E E E E E E E E E | H E
0.1
0.1
0.1
0.1
0.1
0.1
0.1
0.1
0.1
0.1 | C HC
0.5
0.5
0.5
0.5
1.0
1.0
1.0
1.0 | WLE
0.4 0.
0.4 0.
0.4 0.
0.4 0.
0.4 0.
0.8 1.
0.8 1.
0
 | WLH
6 0.5
6 0.5
6 0.5
6 0.5
6 0.5
2 1.1
2 1.1
2 1.1
2 1.1 | WLC V
1.0
1.0
1.0
1.0
2.1
2.1
2.1
2.1
2.1
 | VEH W
0.1
0.1
0.1
0.1
0.1
0.2
0.2
0.2
0.2
0.2
 | VEC V
0.5
0.5
0.5
0.5
1.1
1.1
1.1
1.1 | VHC LE
0.4
0.4
0.4
0.4
0.4
0.8
0.8
0.8
0.8
0.8 | H LE
0.6
0.6
0.6
0.6
1.2
1.2
1.2
1.2
1.2 | C L
1.1
1.1
1.1
1.1
2.3
2.3
2.3
2.3
2.3 | HC E
1.0
1.0
1.0
1.0
2.0
2.0
2.0
2.0
2.0
2.0
 | HC V
0.5
0.5
0.5
0.5
0.5
1.0
1.0
1.0
1.0 | WLEH 0.6
0.6
0.6
0.6
1.2
1.2
1.2
1.2
1.2 | MLEC
1.1
1.1
1.1
1.1
1.1
2.3
2.3
2.3
2.3 | WLHC
1.0
1.0
1.0
1.0
1.0
2.1
2.1
2.1
2.1 | WEHC
0.5
0.5
0.5
0.5
1.1
1.1
1.1
1.1 | EHC WLEHC 1.1 1. 1.1 1. 1.1 1. 1.1 1. 1.1 1. 1.1 2.3 2.3 2. 2.3 2. 2.3 2. 2.3 2. 2.3 2. |
| 10
i
1
2
3
4
5
6
7
8
9
9
10
11 | 243,779
Baseline
13.9
13.9
13.9
13.9
27.8
27.8
27.8
27.8
27.8
27.8
27.8
27.8
27.8
27.8
27.8
27.8
27.8
27.8
27.8
27.8
27.8
27.8
27.8
27.8
27.8
27.8
27.8
27.8
27.8
27.8
27.8
27.8
27.8
27.8
27.8
27.8
27.8
27.8
27.8
27.8
27.8
27.8
27.8
27.8
27.8
27.8
27.8
27.8
27.8
27.8
27.8
27.8
27.8
27.8
27.8
27.8
27.8
27.8
27.8
27.8
27.8
27.8
27.8
27.8
27.8
27.8
27.8
27.8
27.8
27.8
27.8
27.8
27.8
27.8
27.8
27.8
27.8
27.8
27.8
27.8
27.8
27.8
27.8
27.8
27.8
27.8
27.8
27.8
27.8
27.8
27.8
27.8
27.8
27.8
27.8
27.8
27.8
27.8
27.8
27.8
27.8
27.8
27.8
27.8
27.8
27.8
27.8
27.8
27.8
27.8
27.8
27.8
27.8
27.8
27.8
27.8
27.8
27.8
27.8
27.8
27.8
27.8
27.8
27.8
27.8
27.8
27.8
27.8
27.8
27.8
27.8
27.8
27.8
27.8
27.8
27.8
27.8
27.8
27.8
27.8
27.8
27.8
27.8
27.8
27.8
27.8
27.8
27.8
27.8
27.8
27.8
27.8
27.8
27.8
27.8
27.8
27.8
27.8
27.8
27.8
27.8
27.8
27.8
27.8
27.8
27.8
27.8
27.8
27.8
27.8
27.8
27.8
27.8
27.8
27.8
27.8
27.8
27.8
27.8
27.8
27.8
27.8
27.8
27.8
27.8
27.8
27.8
27.8
27.8
27.8
27.8
27.8
27.8
27.8
27.8
27.8
27.8
27.8
27.8
27.8
27.8
27.8
27.8
27.8
27.8
27.8
27.8
27.8
27.8
27.8
27.8
27.8
27.8
27.8
27.8
27.8
27.8
27.8
27.8
27.8
27.8
27.8
27.8
27.8
27.8
27.8
27.8
27.8
27.8
27.8
27.8
27.8
27.8
27.8
27.8
27.8
27.8
27.8
27.8
27.8
27.8
27.8
27.8
27.8
27.8
27.8
27.8
27.8
27.8
27.8
27.8
27.8
27.8
27.8
27.8
27.8
27.8
27.8
27.8
27.8
27.8
27.8
27.8
27.8
27.8
27.8
27.8
27.8
27.8
27.8
27.8
27.8
27.8
27.8
27.8
27.8
27.8
27.8
27.8
27.8
27.8
27.8
27.8
27.8
27.8
27.8
27.8
27.8
27.8
27 | per day p
667.9
2
W 0.0
0.0
0.0
0.0
0.0
0.0
0.0
0.0
0.0
0.0 | 27.83
3
4
0.5
0.5
0.5
0.5
0.5
0.5
1.0
1.0
1.0
1.0
1.5
1.5
 | 278
4
0.1
0.1
0.1
0.1
0.1
0.1
0.1
0.1
0.1
0.1 | 5
VH C
0.0
0.0
0.0
0.0
0.0
0.0
0.0
0.0
0.0
0. | 6
0.4
0.4
0.4
0.4
0.4
0.4
0.8
0.8
0.8
0.8
0.8
1.2
1.2 | VL W
0.5
0.5
0.5
0.5
1.1
1.1
1.1
1.1
1.1
1.6
1.6 | YE VI
0.1
0.1
0.1
0.1
0.2
0.2
0.2
0.2
0.2
0.2
0.2 | VH W
0.0
0.0
0.0
0.0
0.0
0.0
0.0
0.0
0.0
0.
 | C LE
0.4
0.4
0.4
0.4
0.4
0.4
0.8
0.8
0.8
0.8
0.8
0.8
1.2
1.2 | 0.6
0.6
0.6
0.6
1.2
1.2
1.2
1.2
1.2
1.2
1.7
1.7
 | H LC
0.5
0.5
0.5
0.5
1.0
1.0
1.0
1.0
1.5
1.5 | E E E E E E E E E E E E E E E E E E E | H E
0.1
0.1
0.1
0.1
0.1
0.1
0.1
0.1
0.1
0.1 | C HC
0.5
0.5
0.5
0.5
0.5
1.0
1.0
1.0
1.0
1.5
1.5 | WLE 0.4 0. 0.4 0. 0.4 0. 0.4 0. 0.4 0. 0.8 1. 0.8 1. 0.8 1. 1.2 1.
 | WLH
6 0.5
6 0.5
6 0.5
6 0.5
6 0.5
2 1.1
2 1.1
2 1.1
2 1.1
8 1.6
8 1.6
 | WLC V
1.0
1.0
1.0
1.0
2.1
2.1
2.1
2.1
3.1
3.1 | VEH W
0.1
0.1
0.1
0.1
0.1
0.2
0.2
0.2
0.2
0.2
0.2
0.2
 | VEC V
0.5
0.5
0.5
0.5
1.1
1.1
1.1
1.1
1.1
1.1
1.1
1.6
1.6 | VHC LE
0.4
0.4
0.4
0.4
0.4
0.4
0.8
0.8
0.8
0.8
0.8
0.8
0.8
1.2
1.2 | H LE
0.6
0.6
0.6
0.6
1.2
1.2
1.2
1.2
1.2
1.2
1.2
1.2
1.2
1.2 | C L
1.1
1.1
1.1
1.1
2.3
2.3
2.3
2.3
3.4
3.4
3.4
 | HC E
1.0
1.0
1.0
2.0
2.0
2.0
2.0
3.0
3.0 | HC V
0.5
0.5
0.5
0.5
1.0
1.0
1.0
1.0
1.0
1.5
1.5 | WLEH 0.6
0.6
0.6
0.6
1.2
1.2
1.2
1.2
1.2
1.2
1.2
1.8
1.8 | MLEC
1.1
1.1
1.1
1.1
1.1
2.3
2.3
2.3
2.3
2.3
3.4
3.4
3.4 | WLHC
1.0
1.0
1.0
1.0
2.1
2.1
2.1
3.1
3.1 | WEHC
0.5
0.5
0.5
0.5
1.1
1.1
1.1
1.1
1.1
1.6
1.6 | WLEHC 1.1 1. 1.1 1. 1.1 1. 1.1 1. 1.1 1. 1.1 2. 2.3 2. 2.3 2. 3.4 3.
 |
| 10
i
1
2
3
4
5
6
7
7
8
9
10 | 243,779
13.9
13.9
13.9
13.9
13.9
27.8
27.8
27.8
27.8
27.8
27.8
27.8
27.8
27.8
27.8 | per day p
667.9
2
W N
0.0
0.0
0.0
0.0
0.0
0.0
0.0
0.0
0.0
0. | 27.83
3
4
0.5
0.5
0.5
0.5
0.5
0.5
1.0
1.0
1.0
1.0
1.0
1.5
 | 278
4
0.1
0.1
0.1
0.1
0.1
0.1
0.1
0.1
0.1
0.1 | 5
VH C
0.0
0.0
0.0
0.0
0.0
0.0
0.0
0.0
0.0
0. | 6
V
0.4
0.4
0.4
0.4
0.4
0.4
0.8
0.8
0.8
0.8
0.8
1.2 | VL W
0.5
0.5
0.5
0.5
0.5
1.1
1.1
1.1
1.1
1.1
1.6 | YE W
0.1
0.1
0.1
0.1
0.2
0.2
0.2
0.2
0.2 | VH W
0.0
0.0
0.0
0.0
0.0
0.0
0.0
0.0
0.0
0.
 | C LE
0.4
0.4
0.4
0.4
0.4
0.8
0.8
0.8
0.8
0.8
1.2 | LF
0.6
0.6
0.6
0.6
1.2
1.2
1.2
1.2
1.2
1.2
1.2
 | H LC
0.5
0.5
0.5
0.5
1.0
1.0
1.0
1.0
1.0
1.0 | E E E E E E E E E E E E E E E E E E E | H E
0.1
0.1
0.1
0.1
0.1
0.1
0.1
0.1
0.1
0.1 | C HC
0.5
0.5
0.5
0.5
0.5
1.0
1.0
1.0
1.0
1.5 | WLE 0.4 0. 0.4 0. 0.4 0. 0.4 0. 0.4 0. 0.4 0. 0.4 0. 0.4 0. 0.8 1. 0.8 1. 0.8 1. 0.8 1.
 | WLH 6 0.5 6 0.5 6 0.5 6 0.5 6 0.5 6 0.5 6 0.5 6 0.5 6 0.5 7 1.1 2 1.1 2 1.1 2 1.1 8 1.6 8 1.6 8 1.6
 | WLC V
1.0
1.0
1.0
1.0
2.1
2.1
2.1
2.1
3.1 | VEH W
0.1
0.1
0.1
0.1
0.2
0.2
0.2
0.2
0.2
0.2
0.2
 | VEC V
0.5
0.5
0.5
0.5
1.1
1.1
1.1
1.1
1.1
1.1 | VHC LE
0.4
0.4
0.4
0.4
0.4
0.8
0.8
0.8
0.8
0.8
0.8
0.8
1.2 | H LE
0.6
0.6
0.6
0.6
1.2
1.2
1.2
1.2
1.2
1.2
1.2 | C L
1.1
1.1
1.1
1.1
1.1
2.3
2.3
2.3
2.3
3.4
 | HC E
1.0
1.0
1.0
1.0
2.0
2.0
2.0
2.0
3.0 | HC V
0.5
0.5
0.5
0.5
1.0
1.0
1.0
1.0
1.0 | WLEH 0.6
0.6
0.6
0.6
1.2
1.2
1.2
1.2
1.2
1.2
1.2 | MLEC
1.1
1.1
1.1
1.1
1.1
2.3
2.3
2.3
2.3
3.4 | WLHC
1.0
1.0
1.0
1.0
2.1
2.1
2.1
2.1
3.1 | WEHC
0.5
0.5
0.5
0.5
1.1
1.1
1.1
1.1
1.1
1.6
1.6
1.6 | WLEHC WLEHC 1.1 1. 1.1 1. 1.1 1. 1.1 1. 1.1 2. 2.3 2. 2.3 2. 2.3 2. 3.4 3.
 |
| 10
i
t
1
2
3
4
5
6
6
7
7
8
9
9
10
0
11
1
12
13
3
14 | 243,779 1 Baseline 13.9 13.9 13.9 13.9 13.9 27.8 27.8 27.8 27.8 27.8 41.7 41.7 41.7 41.7 41.7 41.7 | per day per day f667.9 667.9 2 W N 0.0 0 0.0 0.0 0.0 0.0 0.0 0.0 0.0 0.0 | A E 1027.83
3 A E 0.5
0.5
0.5
0.5
0.5
0.5
1.0
1.0
1.0
1.0
1.5
1.5
1.5
1.5
1.5
 | 278
4
0.1
0.1
0.1
0.1
0.1
0.1
0.1
0.1
0.1
0.1 | 5
VH C
0.0
0.0
0.0
0.0
0.0
0.0
0.0
0.0
0.0
0. | 6
0.4
0.4
0.4
0.4
0.4
0.4
0.4
0.4
0.8
0.8
0.8
0.8
0.8
0.8
1.2
1.2
1.2
1.2
1.2 | VL W
0.5
0.5
0.5
0.5
1.1
1.1
1.1
1.1
1.6
1.6
1.6
1.6
1.6
1.6 | VE VI
0.1
0.1
0.1
0.1
0.1
0.2
0.2
0.2
0.2
0.2
0.2
0.2
0.2
0.2
0.2 | VH W
0.0
0.0
0.0
0.0
0.0
0.0
0.0
0.
 | C LE
0.4
0.4
0.4
0.4
0.4
0.4
0.8
0.8
0.8
0.8
0.8
1.2
1.2
1.2
1.2 | L L L L L L L L L L L L L L L L L L L
 | H LC
0.5
0.5
0.5
0.5
1.0
1.0
1.0
1.0
1.0
1.5
1.5
1.5
1.5
1.5 | E 1.0
1.0
1.0
1.0
2.0
2.0
2.0
2.0
3.0
3.0
3.0
3.0
3.0
3.0
3.0 | H EI
0.1
0.1
0.1
0.1
0.1
0.1
0.1
0.1
0.1
0.2
0.2
0.2
0.2
0.2 | C HC
0.5
0.5
0.5
0.5
1.0
1.0
1.0
1.0
1.0
1.5
1.5
1.5
1.5
1.5 | WLE 0.4 0. 0.4 0. 0.4 0. 0.4 0. 0.8 1. 0.8 1. 0.8 1. 0.8 1. 1.2 1. 1.2 1. 1.2 1. 1.2 1. 1.2 1. 1.2 1. 1.2 1. 1.2 1. 1.2 1.
 | WLH 6 0.5 6 0.5 6 0.5 6 0.5 6 0.5 6 0.5 6 0.5 6 0.5 6 0.5 6 0.5 6 0.5 6 0.5 7 1.1 2 1.1 2 1.1 2 1.1 8 1.6 8 1.6 8 1.6 8 1.6
 | WLC V
1.0
1.0
1.0
1.0
2.1
2.1
2.1
3.1
3.1
3.1
3.1
3.1 | VEH W
0.1
0.1
0.1
0.1
0.2
0.2
0.2
0.2
0.2
0.2
0.2
0.2
0.2
0.2
 | FEC V
0.5
0.5
0.5
0.5
1.1
1.1
1.1
1.1
1.6
1.6
1.6
1.6 | VHC LE
0.4
0.4
0.4
0.4
0.4
0.8
0.8
0.8
0.8
0.8
0.8
1.2
1.2
1.2
1.2
1.2 | H LE
0.6
0.6
0.6
1.2
1.2
1.2
1.2
1.2
1.7
1.7
1.7
1.7
1.7
1.7 | C L
1.1
1.1
1.1
1.1
2.3
2.3
2.3
2.3
2.3
3.4
3.4
3.4
3.4
3.4
3.4
3.4
 | HC E 1.0 1.0 1.0 1.0 2.0 2.0 2.0 3.0 3.0 3.0 3.0 3.0 3.0 3.0 3.0 3.0 3 | HC 0.5
0.5
0.5
0.5
0.5
1.0
1.0
1.0
1.0
1.0
1.5
1.5
1.5
1.5 | WLEH 0.6
0.6
0.6
0.6
1.2
1.2
1.2
1.2
1.2
1.2
1.2
1.2
1.2
1.8
1.8
1.8
1.8
1.8 | MLEC 1.1
1.1
1.1
1.1
1.1
2.3
2.3
2.3
2.3
2.3
2.3
2.3
3.4
3.4
3.4
3.4
3.4
3.4
3.4 | WLHC
1.0
1.0
1.0
1.0
2.1
2.1
2.1
3.1
3.1
3.1
3.1 | WEHC 0.5
0.5
0.5
0.5
1.1
1.1
1.1
1.6
1.6
1.6
1.6
1.6 | EHC WLEHC 1.1 1. 1.1 1. 1.1 1. 1.1 1. 1.1 1. 1.1 1. 2.3 2. 2.3 2. 3.4 3. 3.4 3. 3.4 3. 3.4 3. 3.4 3. 3.4 3. 3.4 3. 3.4 3. 3.4 3. 3.4 3.
 |
| 10
i
t
1
2
3
4
5
6
6
7
7
8
9
9
10
11
12
2
13
14
15
16 | 243,779 1 Baseline 13.9 13.9 13.9 13.9 27.8 27.8 27.8 27.8 27.8 41.7 41.7 41.7 41.7 41.7 41.7 41.7 41.7 | per day p
667.9
2
W N
0.0
0.0
0.0
0.0
0.0
0.0
0.0
0.0
0.0
0. | Ver hour 1
27.83
3
0.5
0.5
0.5
0.5
0.5
0.5
0.5
0.5
0.5
0.5
 | 278
4
0.1
0.1
0.1
0.1
0.1
0.1
0.1
0.1
0.1
0.1 | S
VH C
0.0
0.0
0.0
0.0
0.0
0.0
0.0
0.0
0.0
0. | 6
0.4
0.4
0.4
0.4
0.4
0.4
0.8
0.8
0.8
0.8
0.8
1.2
1.2
1.2
1.2
1.2
1.2
1.2
1.2 | VL W
0.5
0.5
0.5
0.5
0.5
1.1
1.1
1.1
1.1
1.1
1.6
1.6
1.6
1.6
1.6 | YE VI
0.1
0.1
0.1
0.1
0.2
0.2
0.2
0.2
0.2
0.2
0.2
0.2
0.2
0.2 | VH W
0.0
0.0
0.0
0.0
0.0
0.0
0.0
0.0
0.0
0.
 | C LE
0.4
0.4
0.4
0.4
0.4
0.8
0.8
0.8
0.8
0.8
0.8
1.2
1.2
1.2
1.2
1.2
1.2
1.2
1.2 | L L L L L L L L L L L L L L L L L L L
 | H LC
0.5
0.5
0.5
1.0
1.0
1.0
1.0
1.0
1.5
1.5
1.5
1.5
1.5
1.5
1.5
1.5 | E 1.0
1.0
1.0
2.0
2.0
2.0
3.0
3.0
3.0
3.0
3.0
3.0
3.0
3.0
3.0
3 | H E
0.1
0.1
0.1
0.1
0.1
0.1
0.1
0.1
0.1
0.1 | C HC
0.5
0.5
0.5
0.5
0.5
1.0
1.0
1.0
1.0
1.0
1.5
1.5
1.5
1.5
1.5
1.5
1.5
1.5 | WLE 0.4 0. 0.4 0. 0.4 0. 0.4 0. 0.4 0. 0.4 0. 0.4 0. 0.8 1. 0.8 1. 0.8 1. 1.2 1. 1.2 1. 1.2 1. 1.2 1. 1.2 1. 1.2 1. 1.2 1. 1.2 1. 1.2 1. 1.2 1.
 | WLH
6 0.5
6 0.5
6 0.5
6 0.5
6 0.5
6 0.5
7 1.1
2 1.1
2 1.1
2 1.1
2 1.1
8 1.6
8 1. | WLC V 1.0 1.0 1.0 1.0 1.0 1.0 2.1 2.1 2.1 3.1 3.1 3.1 3.1 3.1 3.1 3.1 3.1 3.1
 | VEH W
0.1
0.1
0.1
0.2
0.2
0.2
0.2
0.2
0.2
0.2
0.2
0.2
0.2
 | FEC V
0.5
0.5
0.5
0.5
1.1
1.1
1.1
1.1
1.1
1.6
1.6
1.6
1.6
1.6 | VHC LE
0.4
0.4
0.4
0.4
0.4
0.8
0.8
0.8
0.8
0.8
1.2
1.2
1.2
1.2
1.2
1.2
1.2
1.2 | H LE
0.6
0.6
0.6
1.2
1.2
1.2
1.2
1.2
1.7
1.7
1.7
1.7
1.7
1.7
1.7
1.7
1.7 | C L
1.1
1.1
1.1
1.1
2.3
2.3
2.3
2.3
3.4
3.4
3.4
3.4
3.4
3.4
3.4
3 | HC E
1.0
1.0
1.0
1.0
2.0
2.0
2.0
2.0
3.0
3.0
3.0
3.0
3.0
3.0
3.0
3
 | HC 0.5
0.5
0.5
0.5
0.5
1.0
1.0
1.0
1.0
1.0
1.5
1.5
1.5
1.5
1.5
1.5 | WLEH 0.6
0.6
0.6
0.6
1.2
1.2
1.2
1.2
1.2
1.2
1.2
1.8
1.8
1.8
1.8
1.8
1.8
1.8
1.8
1.8 | MLEC
1.1
1.1
1.1
1.1
1.1
2.3
2.3
2.3
2.3
2.3
3.4
3.4
3.4
3.4
3.4
3.4
3.4
3 | WLHC
1.0
1.0
1.0
2.1
2.1
2.1
3.1
3.1
3.1
3.1
3.1
3.1
3.1
3 | WEHC 0.5
0.5
0.5
0.5
1.1
1.1
1.1
1.1
1.1
1.6
1.6
1.6
1.6
1.6 | EHC WLEHC 1.1 1. 1.1 1. 1.1 1. 1.1 1. 1.1 1. 1.1 1. 1.1 1. 1.1 1. 2.3 2. 2.3 2. 3.4 3. 3.4 3. 3.4 3. 3.4 3. 3.4 3. 3.4 3. 3.4 3. 3.4 3. 3.4 3. 3.4 3. 3.4 3. |
| 10
i
t
1
2
3
4
5
6
7
7
8
8
9
10
11
11
2
13
14
4 | 243,779 1 Baseline 13.9 13.9 13.9 13.9 27.8 27.8 27.8 27.8 27.8 27.8 14.7 41.7 41.7 41.7 41.7 41.7 41.7 41.7 | per day per day f667.9 667.9 W 0.0 0.0 0.0 0.0 0.0 0.0 0.0 0.0 0.0 0 | Ver hour 1
27.83
3
0.5
0.5
0.5
0.5
0.5
0.5
0.5
0.5
0.5
0.5
 | 278
4
0.1
0.1
0.1
0.1
0.1
0.1
0.1
0.1
0.1
0.1 | VH C
0.0
0.0
0.0
0.0
0.0
0.0
0.0
0.0
0.0
0. | 6
0.4
0.4
0.4
0.4
0.4
0.4
0.4
0.8
0.8
0.8
0.8
0.8
1.2
1.2
1.2
1.2
1.2
1.2
1.2 | VL W
0.5
0.5
0.5
0.5
1.1
1.1
1.1
1.1
1.1
1.6
1.6
1.6
1.6
1.6 | YE V
0.1
0.1
0.1
0.1
0.1
0.2
0.2
0.2
0.2
0.2
0.2
0.2
0.2 | VH W
0.0
0.0
0.0
0.0
0.0
0.0
0.0
0.
 | C LE
0.4
0.4
0.4
0.4
0.4
0.8
0.8
0.8
0.8
0.8
1.2
1.2
1.2
1.2
1.2
1.2
1.2 | L L L L L L L L L L L L L L L L L L L
 | H LC
0.5
0.5
0.5
0.5
1.0
1.0
1.0
1.0
1.5
1.5
1.5
1.5
1.5
1.5
1.5 | E 1.0
1.0
1.0
1.0
2.0
2.0
2.0
2.0
3.0
3.0
3.0
3.0
3.0
3.0
3.0
3.0
3.0 | H EI
0.1
0.1
0.1
0.1
0.1
0.1
0.1
0.1
0.1
0.2
0.2
0.2
0.2
0.2
0.2 | C HC
0.5
0.5
0.5
0.5
1.0
1.0
1.0
1.0
1.0
1.5
1.5
1.5
1.5
1.5
1.5
1.5
1.5 | WLE 0.4 0. 0.4 0. 0.4 0. 0.4 0. 0.4 0. 0.8 1. 0.8 1. 1.2 1. 1.2 1. 1.2 1. 1.2 1. 1.2 1. 1.2 1. 1.2 1. 1.2 1.
 | WLH
6 0.5
6 0.5
6 0.5
6 0.5
6 0.5
2 1.1
2 1.1
2 1.1
2 1.1
2 1.1
2 1.1
8 1.6
8 1. | WLC V 1.0 1.0 1.0 1.0 1.0 1.0 1.0 1.0 2.1 2.1 3.1 3.1 3.1 3.1 3.1 3.1
 | VEH W
0.1
0.1
0.1
0.2
0.2
0.2
0.2
0.2
0.2
0.2
0.2
0.2
0.2
 | FEC V
0.5
0.5
0.5
0.5
1.1
1.1
1.1
1.1
1.6
1.6
1.6
1.6 | VHC LE
0.4
0.4
0.4
0.4
0.8
0.8
0.8
0.8
0.8
1.2
1.2
1.2
1.2
1.2
1.2
1.2
1.2 | H LE
0.6
0.6
0.6
0.6
1.2
1.2
1.2
1.2
1.2
1.7
1.7
1.7
1.7
1.7
1.7
1.7
1.7 | C L
1.1
1.1
1.1
1.1
2.3
2.3
2.3
2.3
2.3
3.4
3.4
3.4
3.4
3.4
3.4
3.4
3 | HC E
1.0
1.0
1.0
1.0
2.0
2.0
2.0
3.0
3.0
3.0
3.0
3.0
3.0
3.0
 | HC 0.5
0.5
0.5
0.5
0.5
1.0
1.0
1.0
1.0
1.0
1.5
1.5
1.5
1.5
1.5 | WLEH 0.6
0.6
0.6
0.6
1.2
1.2
1.2
1.2
1.2
1.2
1.2
1.2
1.2
1.2 | MLEC
1.1
1.1
1.1
1.1
1.1
2.3
2.3
2.3
2.3
2.3
3.4
3.4
3.4
3.4
3.4
3.4
3.4
3 | WLHC
1.0
1.0
1.0
1.0
2.1
2.1
2.1
3.1
3.1
3.1
3.1
3.1
3.1 | WEHC
0.5
0.5
0.5
1.1
1.1
1.1
1.1
1.6
1.6
1.6
1.6
1.6
1.6 | EHC WLEHC 1.1 1. 1.1 1. 1.1 1. 1.1 1. 1.1 1. 1.1 1. 1.1 1. 2.3 2. 2.3 2. 2.3 2. 3.4 3. 3.4 3. 3.4 3. 3.4 3. 3.4 3. 3.4 3. 3.4 3. 3.4 3. 3.4 3. 3.4 3. 3.4 3. 3.4 3. |
| 10
i
1
2
3
4
4
5
5
6
6
7
7
8
9
10
0
11
11
12
13
14
15
16
6
177
18
8 | 243,779
Baseline
139
139
139
278
278
278
278
278
278
278
278
417
417
417
417
417
417
417
417
278 | per day p
667.9
0.0
0.0
0.0
0.0
0.0
0.0
0.0
0.0
0.0
0 | er hour 1
27.83
3
0.5
0.5
0.5
0.5
1.0
1.0
1.0
1.0
1.5
1.5
1.5
1.5
1.5
1.5
1.5
1.5
 | 278
0.1
0.1
0.1
0.1
0.1
0.1
0.1
0.1 | VH C
0.0
0.0
0.0
0.0
0.0
0.0
0.0
0.0
0.0
0. | 6
V
0.4
0.4
0.4
0.4
0.4
0.4
0.8
0.8
0.8
0.8
0.8
1.2
1.2
1.2
1.2
1.2
1.2
1.2
1.2 | VL W
0.5
0.5
0.5
0.5
1.1
1.1
1.1
1.1
1.6
1.6
1.6
1.6
1.6
1.6 | YE YU 0.1 0.1 0.1 0.1 0.1 0.1 0.1 0.1 0.1 0.1 0.2 0.2 0.2 0.2 0.2 0.2 0.2 0.2 0.2 0.2 0.2 0.2 0.2 0.2 0.2 0.2 0.2 0.2 0.2 0.2 | VH W
0.0
0.0
0.0
0.0
0.0
0.0
0.0
0.0
0.0
0.
 | Image: NC Image: I | L C C C C C C C C C C C C C C C C C C C | H LC
0.5
0.5
0.5
0.5
0.5
1.0
1.0
1.0
1.5
1.5
1.5
1.5
1.5
1.5
1.5
1.5 | E 1.0
1.0
1.0
2.0
2.0
2.0
2.0
3.0
3.0
3.0
3.0
3.0
3.0
3.0
3.0
3.0
3
 | H E
0.1
0.1
0.1
0.1
0.1
0.1
0.1
0.1
0.1
0.2
0.2
0.2
0.2
0.2
0.2
0.2
0.2
0.2
0.2 | C HC
0.5
0.5
0.5
0.5
0.5
1.0
1.0
1.0
1.0
1.5
1.5
1.5
1.5
1.5
1.5
1.5
1.5 | WLE 0.4 0. 0.4 0. 0.4 0. 0.4 0. 0.4 0. 0.8 1. 0.8 1. 1.2 1. 1.2 1. 1.2 1. 1.2 1. 1.2 1. 1.2 1. 1.2 1. 1.2 1. 1.2 1. 0.8 1. 0.8 1. 0.8 1. 0.8 1.
 | WLH
6 0.5
6 0.5
6 0.5
6 0.5
6 0.5
6 0.5
2 1.1
2 1.1
2 1.1
2 1.1
2 1.1
8 1.6
8 1. | WLC V 1.0 1.0 1.0 1.0 1.0 1.0 1.0 1.0 2.1 2.1 2.1 2.1 3.1 3.1 3.1 3.1 3.1 3.1 3.1 3.1 3.1 2.1
 | VEH W
0.1
0.1
0.1
0.1
0.1
0.2
0.2
0.2
0.2
0.2
0.2
0.2
0.2 | TEC 0.5
0.5
0.5
0.5
1.1
1.1
1.1
1.1
1.1
1.6
1.6
1.6
1.6
1.6
 | VHC LE
0.4
0.4
0.4
0.4
0.4
0.8
0.8
0.8
0.8
0.8
1.2
1.2
1.2
1.2
1.2
1.2
1.2
1.2 | H LE
0.6
0.6
0.6
0.6
1.2
1.2
1.2
1.2
1.7
1.7
1.7
1.7
1.7
1.7
1.7
1.7
1.7
1.7 | C L
1.1
1.1
1.1
1.1
2.3
2.3
2.3
2.3
2.3
3.4
3.4
3.4
3.4
3.4
3.4
3.4
3 | HC E
1.0
1.0
1.0
2.0
2.0
2.0
3.0
3.0
3.0
3.0
3.0
3.0
3.0
3
 | HC 0.5
0.5
0.5
0.5
0.5
1.0
1.0
1.0
1.0
1.0
1.5
1.5
1.5
1.5
1.5
1.5
1.5
1.5
1.5
1.5 | WLEH 0.6
0.6
0.6
0.6
1.2
1.2
1.2
1.2
1.2
1.2
1.2
1.2
1.2
1.2 | MLEC
1.1
1.1
1.1
1.1
1.1
1.1
2.3
2.3
2.3
2.3
2.3
2.3
3.4
3.4
3.4
3.4
3.4
3.4
3.4
3 | WLHC
1.0
1.0
1.0
1.0
2.1
2.1
2.1
3.1
3.1
3.1
3.1
3.1
3.1
3.1
3 | WEHC
0.5
0.5
0.5
0.5
1.1
1.1
1.1
1.1
1.1
1.6
1.6
1.6
1.6
1.6 | EHC WEEHC 1.1 1. 1.1 1. 1.1 1. 1.1 1. 1.1 1. 1.1 1. 1.1 1. 2.3 2. 2.3 2. 2.3 2. 3.4 3. 3. 3. |
| 10
i
1
2
3
3
4
4
5
6
6
7
7
8
8
9
10
11
1
12
13
3
14
15
16
6
17
7
8
8
9
20
22 | 243,779
Baseline
139
139
139
139
278
278
278
278
278
278
417
417
417
417
417
417
417
417
417
417 | per day
667.9
0.0
0.0
0.0
0.0
0.0
0.0
0.0
0.0
0.0
0 | 27.83
3
3
4
5
5
5
5
5
5
5
5
5
5
5
5
5
5
5
5
 | 278
4
0.1
0.1
0.1
0.1
0.1
0.1
0.1
0.1 | VH 0.0
0.0
0.0
0.0
0.0
0.0
0.0
0.0
0.0
0.0 | 6
0.4
0.4
0.4
0.4
0.4
0.8
0.8
0.8
0.8
1.2
1.2
1.2
1.2
1.2
1.2
1.2
1.2 | VL VU VU VU 0.5
0.5
0.5
0.5
0.5
0.5
1.1
1.1
1.1
1.1
1.1
1.6
1.6
1.6
1.6
1.6 | YE YU 0.1 0.1 0.1 0.1 0.1 0.2 0.2 0.2 | VH 0.0
0.0
0.0
0.0
0.0
0.0
0.0
0.0
0.0
0.0
 | IC LE 0.4 0.4 0.4 0.4 0.4 0.4 0.8 0.8 0.8 0.8 1.2 1.2 1.2 1.2 1.2 1.2 1.2 1.2 0.8 0.8 0.8 0.8 0.8 0.8 0.8 0.8 | L C C C C C C C C C C C C C C C C C C C
 | H LC
0.5
0.5
0.5
0.5
0.5
1.0
1.0
1.0
1.0
1.0
1.5
1.5
1.5
1.5
1.5
1.5
1.5
1.5
1.5
1.5 | E E E E E E E E E E E E E E E E E E E | H 0.1
0.1
0.1
0.1
0.1
0.1
0.1
0.1
0.1
0.1 | C HC
0.5
0.5
0.5
0.5
0.5
1.0
1.0
1.0
1.0
1.5
1.5
1.5
1.5
1.5
1.5
1.5
1.5 | WLE 0.4 0. 0.4 0. 0.4 0. 0.4 0. 0.4 0. 0.4 0. 0.8 1. 0.8 1. 1.2 1. 1.2 1. 1.2 1. 1.2 1. 1.2 1. 1.2 1. 1.2 1. 1.2 1. 1.2 1. 1.2 1. 1.2 1. 1.2 1. 0.8 1. 0.8 1. 0.8 1. 0.8 1. 0.8 1. 0.8 1.
 | WLH
6
6
0.5
6
0.5
6
0.5
6
0.5
6
0.5
6
0.5
2
1.1
2
1.1
2
1.1
2
1.1
2
1.1
2
1.1
2
1.1
2
1.1
2
1.1
2
1.1
2
1.1
2
1.1
2
1.1
2
1.1
2
1.1
2
1.1
2
1.1
2
1.1
2
1.1
2
1.1
2
1.1
2
1.1
2
1.1
2
1.1
2
1.1
2
1.1
2
1.1
2
1.1
2
1.1
2
1.1
2
1.1
2
1.1
2
1.1
2
1.1
2
1.1
2
1.1
2
1.1
2
1.1
2
1.1
2
1.1
2
1.1
2
1.1
2
1.1
2
1.1
2
1.1
2
1.1
2
1.1
2
1.1
2
1.1
2
1.1
2
1.1
2
1.1
2
1.1
2
1.1
2
1.1
2
1.1
2
1.1
2
1.1
2
1.1
2
1.1
2
1.1
2
1.1
2
1.1
2
1.1
2
1.1
2
1.1
2
1.1
2
1.1
2
1.1
2
1.1
2
1.1
2
1.1
2
1.1
2
1.1
2
1.1
2
1.1
2
1.1
2
1.1
2
1.1
2
1.1
2
1.1
2
1.1
2
1.1
2
1.1
2
1.1
2
1.1
2
1.1
2
1.1
2
1.1
2
1.1
2
1.1
2
1.1
2
1.1
2
1.1
2
1.1
2
1.1
2
1.1
2
1.1
2
1.1
2
1.1
2
1.1
2
1.1
2
1.1
2
1.1
2
1.1
2
1.1
2
1.1
2
1.1
2
1.1
2
1.1
2
1.1
2
1.1
2
1.1
2
1.1
2
1.1
2
1.1
2
1.1
2
1.1
2
1.1
2
1.1
2
1.1
2
1.1
2
1.1
2
1.1
2
1.1
2
1.1
2
1.1
2
1.1
2
1.1
2
1.1
2
1.1
2
1.1
2
1.1
2
1.1
2
1.1
1.2
1.1
2
1.1
1.2
1.1
1.2
1.1
1.2
1.1
1.2
1.1
1.2
1.1
1.1
 | WLC V 1.0 1.0 1.0 1.0 1.0 1.0 1.0 2.1 2.1 2.1 3.1 3.1 3.1 3.1 3.1 3.1 3.1 3.1 3.1 3.1 3.1 2.1 2.1 2.1 2.1 2.1 | VEH W
0.1
0.1
0.1
0.1
0.1
0.2
0.2
0.2
0.2
0.2
0.2
0.2
0.2
 | TEC V
0.5
0.5
0.5
1.1
1.1
1.1
1.1
1.6
1.6
1.6
1.6
1.6
1.6 | VHC LE
0.4
0.4
0.4
0.4
0.8
0.8
0.8
0.8
0.8
0.8
1.2
1.2
1.2
1.2
1.2
1.2
1.2
1.2 | H LE
0.6
0.6
0.6
1.2
1.2
1.2
1.2
1.2
1.7
1.7
1.7
1.7
1.7
1.7
1.7
1.7
1.7
1.7 | C L 111 1.1 1.1 1.1 1.1 2.3 2.3 2.3 2.3 2.3 2.3 3.4 3.4 3.4 3.2 3.3
 | HC E
1.0
1.0
1.0
1.0
2.0
2.0
2.0
3.0
3.0
3.0
3.0
3.0
3.0
3.0
3 | HC 0.5
0.5
0.5
0.5
0.5
1.0
1.0
1.0
1.0
1.0
1.0
1.5
1.5
1.5
1.5
1.5
1.5
1.5
1.5
1.5
1.5 | WLEH 0.6
0.6
0.6
0.6
1.2
1.2
1.2
1.2
1.2
1.2
1.2
1.2
1.2
1.8
1.8
1.8
1.8
1.8
1.8
1.8
1.8
1.8
1.8 | MLEC
1.1
1.1
1.1
1.1
1.1
1.1
2.3
2.3
2.3
2.3
3.4
3.4
3.4
3.4
3.4
3.4
3.4
3 | WLHC
1.0
1.0
1.0
2.1
2.1
2.1
3.1
3.1
3.1
3.1
3.1
3.1
3.1
3 | WEHC
0.5
0.5
0.5
0.5
1.1
1.1
1.1
1.1
1.1
1.6
1.6
1.6 | EHC WHEHC 1.1 1.1 1.1 1.1 1.1 1.1 1.1 1.1 1.1 1.1 1.1 1.1 1.1 1.1 1.1 1.1 1.1 1.1 1.1 1.1 1.1 1.1 2.3 2. 2.3 2. 3.4 3.
 |
| 10
i
1
2
3
4
4
5
6
6
7
8
9
9
10
11
12
2
13
14
4
15
16
177
18
8
19
9 | 243,779
243,779
Baseline
139
139
139
139
2788
2788
2788
2788
2788
2788
2788
2788
2788
2788
2788
2788
2788
2788
2788
2788
2788
2788
2788
2788
2788
2788
2788
2788
2788
2788
2788
2788
2788
2788
2788
2788
2788
2788
2788
2788
2788
2788
2788
2788
2788
2788
2788
2788
2788
2788
2788
2788
2788
2788
2788
2788
2788
2788
2788
2788
2788
2788
2788
2788
2788
2788
2788
2788
2788
2788
2788
2788
2788
2788
2788
2788
2788
2788
2788
2788
2788
2788
2788
2788
2788
2788
2788
2788
2788
2788
2788
2788
2788
2788
2788
2788
2788
2788
2788
2788
2788
2788
2788
2788
2788
2788
2788
2788
2788
2788
2788
2788
2788
2788
2788
2788
2788
2788
2788
2788
2788
2788
2788
2788
2788
2788
2788
2788
2788
2788
2788
2788
2788
2788
2788
2788
2788
2788
2788
2788
2788
2788
2788
2788
2788
2788
2788
2788
2788
2788
2788
2788
2788
2788
2788
2788
2788
2788
2788
2788
2788
2788
2788
2788
2788
2788
2788
2788
2788
2788
2788
2788
2788
2788
2788
2788
2788
2788
2788
2788
2788
2788
2788
2788
2788
2788
2788
2788
2788
2788
2788
2788
2788
2788
2788
2788
2788
2788
2788
2788
2788
2788
2788
2788
2788
2788
2788
2788
2788
2788
2788
2788
2788
2788
2788
2788
2788
2788
2788
2788
2788
2788
2788
2788
2788
2788
2788
2788
2788
2788
2788
2788
2788
2788
2788
2788
2788
2788
2788
2788
2788
2788
2788
2788
2788
2788
2788
2788
2788
2788
2788
2788
2788
2788
2788
2788
2788
2788
2788
2788
2788
2788
2788
2788
2788
2788
2788
2788
2788
2788
2788
2788
2788
2788
2788
2788
2788
2788
2788
2788
2788
2788
2788
2788
2788
2788
2788
2788
2788
2788
2788
2788
2788
2788
2788
2788
2788
2788
2788
2788
2788
2788
2788
2788
2788
2788
2788
2788
2788
2788
2788
2788
2788
2788
2788
2788
2788
2788
2788
2788
2788
2788
2788
2788
2788
2788
2788
2788
27888
2788
2788
2788
2788
2788
2788
2788
2788 | per day
667.9
2
W N
0.0
0.0
0.0
0.0
0.0
0.0
0.0
0.0
0.0
0. | a c 27.83 3 3 A E 0.5 0.5 0.5 0.5 0.5 0.5 0.5 0.5 0.5 0.5 0.5 0.5 1.0 1.0 1.0 1.0 1.5 1.5 1.5 1.5 1.5 1.5 1.5 1.5 1.5 1.5 1.5 1.0 1.0 1.0
 | 278
4
0.1
0.1
0.1
0.1
0.1
0.1
0.1
0.1 | VH C
0.0
0.0
0.0
0.0
0.0
0.0
0.0
0.0
0.0
0. | 6
V
0.4
0.4
0.4
0.4
0.4
0.8
0.8
0.8
0.8
0.8
1.2
1.2
1.2
1.2
1.2
1.2
1.2
1.2 | VL VU VU VU 0.5
0.5
0.5
0.5
0.5
0.5
1.1
1.1
1.1
1.1
1.1
1.6
1.6
1.6
1.6
1.6 | re 0.1
0.1
0.1
0.2
0.2
0.2
0.2
0.2
0.2
0.2
0.2
0.2
0.2 | VH W
0.0
0.0
0.0
0.0
0.0
0.0
0.0
0.0
0.0
0.
 | IC LE 0.4 0.4 0.4 0.4 0.4 0.4 0.8 0.8 0.8 0.8 1.2 1.2 1.2 1.2 1.2 1.2 1.2 0.8 0.8 0.8 0.8 0.8 0.8 0.8 0.8 0.8 0.8 0.8 | L C C C C C C C C C C C C C C C C C C C
 | H LC
0.5
0.5
0.5
0.5
1.0
1.0
1.0
1.0
1.5
1.5
1.5
1.5
1.5
1.5
1.5
1.5
1.5
1.5 | E 1.0
1.0
1.0
1.0
2.0
2.0
2.0
2.0
3.0
3.0
3.0
3.0
3.0
3.0
3.0
3 | H E
0.1
0.1
0.1
0.1
0.1
0.1
0.1
0.1
0.1
0.2
0.2
0.2
0.2
0.2
0.2
0.2
0.2
0.2
0.2 | C HC
0.5
0.5
0.5
0.5
0.5
1.0
1.0
1.0
1.0
1.5
1.5
1.5
1.5
1.5
1.5
1.5
1.5 | WLE 0.4 0. 0.4 0. 0.4 0. 0.4 0. 0.4 0. 0.4 0. 0.4 0. 0.4 0. 0.8 1. 0.8 1. 1.2 1. 1.2 1. 1.2 1. 1.2 1. 1.2 1. 1.2 1. 1.2 1. 0.8 1. 0.8 1. 0.8 1. 0.8 1. 0.8 1.
 | WLH
6 0.5
6 0.5
6 0.5
6 0.5
6 0.5
2 1.1
2 1.1
2 1.1
2 1.1
2 1.1
2 1.1
8 1.6
8 1. | WLC V 1.0 1.0 1.0 1.0 1.0 1.0 1.0 1.0 1.0 2.1 2.1 2.1 2.1 3.1 3.1 3.1 3.1 3.1 3.1 3.1 3.1 3.1 3.1 3.1 2.1 2.1 2.1 2.1
 | VEH W
0.1
0.1
0.1
0.1
0.1
0.2
0.2
0.2
0.2
0.2
0.2
0.2
0.2
 | TEC V
0.5
0.5
0.5
0.5
1.1
1.1
1.1
1.1
1.6
1.6
1.6
1.6
1.6
1.6 | VHC LE
0.4
0.4
0.4
0.4
0.4
0.8
0.8
0.8
0.8
1.2
1.2
1.2
1.2
1.2
1.2
1.2
1.2 | H LE
0.6
0.6
0.6
1.2
1.2
1.2
1.2
1.2
1.2
1.7
1.7
1.7
1.7
1.7
1.7
1.7
1.7
1.7
1.7 | C L
1.1
1.1
1.1
1.1
2.3
2.3
2.3
2.3
3.4
3.4
3.4
3.4
3.4
3.4
3.4
3 | HC E
1.0
1.0
1.0
2.0
2.0
2.0
3.0
3.0
3.0
3.0
3.0
3.0
3.0
3
 | HC 0.5
0.5
0.5
0.5
0.5
1.0
1.0
1.0
1.0
1.0
1.5
1.5
1.5
1.5
1.5
1.5
1.5
1.5
1.5
1.5 | WLEH 0.6
0.6
0.6
0.6
1.2
1.2
1.2
1.2
1.2
1.2
1.2
1.2
1.8
1.8
1.8
1.8
1.8
1.8
1.8
1.8
1.8
1.8 | MLEC
1.1
1.1
1.1
1.1
1.1
2.3
2.3
2.3
3.4
3.4
3.4
3.4
3.4
3.4
3.4
3 | WLHC
1.0
1.0
1.0
2.1
2.1
2.1
3.1
3.1
3.1
3.1
3.1
3.1
3.1
3 | WEHC 0.5
0.5
0.5
0.5
0.5
1.1
1.1
1.1
1.1
1.1
1.1
1.6
1.6
1.6
1.6 | EHC WHEHC 1.1 1. 1.1 1. 1.1 1. 1.1 1. 1.1 1. 1.1 1. 1.1 1. 1.1 1. 1.1 1. 1.1 1. 1.1 1. 2.3 2. 2.3 2. 2.3 2. 3.4 3. 3.4 3. 3.4 3. 3.4 3. 3.4 3. 3.4 3. 3.4 3. 3.4 3. 3.4 3. 3.4 3. 3.4 3. 3.4 3. 3.4 3. 3.4 3. 3.4 3. 3.4 3. 3.4 3. 3.4 3. 3. 3. |
| 10
i
t
1
2
3
4
5
6
7
8
9
10
0
11
12
13
14
15
16
17
18
19
20
20
21
22
23
24 | 243,779
Baseline
Baseline
13.9
13.9
13.9
13.9
13.9
13.9
13.9
13.9
13.9
13.9
13.9
13.9
13.9
13.9
13.9
13.9
13.9
13.9
13.9
13.9
13.9
13.9
13.9
13.9
13.9
13.9
13.9
13.9
13.9
13.9
13.9
13.9
13.9
13.9
13.9
13.9
13.9
13.9
13.9
13.9
13.9
13.9
13.9
13.9
13.9
13.9
13.9
13.9
13.9
13.9
13.9
13.9
13.9
13.9
13.9
13.9
13.9
13.9
13.9
13.9
13.9
13.9
13.9
13.9
13.9
13.9
13.9
13.9
13.9
13.9
13.9
13.9
13.9
13.9
13.9
13.9
13.9
13.9
13.9
13.9
13.9
13.9
13.9
13.9
13.9
13.9
13.9
13.9
13.9
13.9
13.9
13.9
13.9
13.9
13.9
13.9
13.9
13.9
13.9
13.9
13.9
13.9
13.9
13.9
13.9
13.9
13.9
13.9
13.9
13.9
14.7
14.7
14.7
14.7
14.7
14.7
14.7
14.7
14.7
14.7
14.7
14.7
14.7
14.7
14.7
14.7
14.7
14.7
14.7
14.7
14.7
14.7
14.7
14.7
14.7
14.7
14.7
14.7
14.7
14.7
14.7
14.7
14.7
14.7
14.7
14.7
14.7
14.7
14.7
14.7
14.7
14.7
14.7
14.7
14.7
15.7
14.7
15.7
14.7
15.7
14.7
15.7
15.7
15.7
15.7
15.7
15.7
15.7
15.7
15.7
15.7
15.7
15.7
15.7
15.7
15.7
15.7
15.7
15.7
15.7
15.7
15.7
15.7
15.7
15.7
15.7
15.7
15.7
15.7
15.7
15.7
15.7
15.7
15.7
15.7
15.7
15.7
15.7
15.7
15.7
15.7
15.7
15.7
15.7
15.7
15.7
15.7
15.7
15.7
15.7
15.7
15.7
15.7
15.7
15.7
15.7
15.7
15.7
15.7
15.7
15.7
15.7
15.7
15.7
15.7
15.7
15.7
15.7
15.7
15.7
15.7
15.7
15.7
15.7
15.7
15.7
15.7
15.7
15.7
15.7
15.7
15.7
15.7
15.7
15.7
15.7
15.7
15.7
15.7
15.7
15.7
15.7
15.7
15.7
15.7
15.7
15.7
15.7
15.7
15.7
15.7
15.7
15.7
15.7
15.7
15.7
15.7
15.7
15.7
15.7
15.7
15.7
15.7
15.7
15.7
15.7
15.7
15.7
15.7
15.7
15.7
15.7
15.7
15.7
15.7
15.7
15.7
15.7
15.7
15.7
15.7
15.7
15.7
15.7
15.7
15.7
15.7
15.7
15.7
15.7
15.7
15.7
15.7
15.7
15.7
15.7
15.7
15.7
15.7
15.7
15.7
15.7
15.7
15.7
15.7
15.7
15.7
15.7
15.7
15.7
15.7
15.7
15.7
15.7
15.7
15.7
15.7
15.7
15.7
15.7
15.7
15.7
15.7
15.7
15.7
15.7
1 | per day p 667.9 9 667.9 9 667.9 9 667.9 9 667.9 9 60.0 0 | 27.83 3 3 3 4 6 0.5 0.5 0.5 0.5 0.5 0.5 0.5 0.5 0.5 1.0 1.0 1.0 1.0 1.5 1.5 1.5 1.5 1.5 1.5 1.5 1.5 1.5 1.5 1.5 1.5 1.5 1.5 1.5 1.5 5.5 1.5 5.5 1.5 5.5 1.5 5.5 1.5 5.5 1.5 5.5 1.5 5.5 1.5 5.5 1.0 1.0 1.0 1.0 1.0 5.5 0.5 0.5
 | 278
278
30
30
30
30
30
30
30
30
30
30
30
30
30 | VH 0.0
0.0
0.0
0.0
0.0
0.0
0.0
0.0
0.0
0.0 | 6
0.4
0.4
0.4
0.4
0.4
0.8
0.8
0.8
0.8
1.2
1.2
1.2
1.2
1.2
1.2
1.2
1.2 | VL VL VU
0.5
0.5
0.5
0.5
0.5
1.1
1.1
1.1
1.1
1.1
1.6
1.6
1.6
1.6
1.6 | re 0.1
0.1
0.1
0.1
0.2
0.2
0.2
0.2
0.2
0.2
0.2
0.2
0.2
0.2 | VH 0.0
0.0
0.0
0.0
0.0
0.0
0.0
0.0
0.0
0.0
 | IC IE 0.4 0.4 0.4 0.4 0.4 0.4 0.8 0.8 0.8 0.8 1.2 1.2 1.2 1.2 1.2 1.2 0.8 0.8 0.8 0.8 0.8 0.8 0.8 0.8 0.8 0.8 0.8 0.8 0.8 0.8 | L C C C C C C C C C C C C C C C C C C C
 | H LC
0.5
0.5
0.5
0.5
1.0
1.0
1.0
1.0
1.5
1.5
1.5
1.5
1.5
1.5
1.5
1.5 | E E E E E E E E E E E E E E E E E E E | H EI
0.1
0.1
0.1
0.1
0.1
0.1
0.1
0.1 | C HC
0.5
0.5
0.5
0.5
0.5
0.5
1.0
1.0
1.0
1.5
1.5
1.5
1.5
1.5
1.5
1.5
1.5
1.5
1.5
1.5
1.5
1.5
1.5
1.5
1.5
1.5
1.5
1.5
1.5
1.5
1.5
1.5
1.5
1.5
1.5
1.5
1.5
1.5
1.5
1.5
1.5
1.5
1.5
1.5
1.5
1.5
1.5
1.5
1.5
1.5
1.5
1.5
1.5
1.5
1.5
1.5
1.5
1.5
1.5
1.5
1.5
1.5
1.5
1.5
1.5
1.5
1.5
1.5
1.5
1.5
1.5
1.5
1.5
1.5
1.5
1.5
1.5
1.5
1.5
1.5
1.5
1.5
1.5
1.5
1.5
1.5
1.5
1.5
1.5
1.5
1.5
1.5
1.5
1.5
1.5
1.5
1.5
1.5
1.5
1.5
1.5
1.5
1.5
1.5
1.5
1.5
1.5
1.5
1.5
1.5
1.5
1.5
1.5
1.5
1.5
1.5
1.5
1.5
1.5
1.5
1.5
1.5
1.5
1.5
1.5
1.5
1.5
1.5
1.5
1.5
1.5
1.5
1.5
1.5
1.5
1.5
1.5
1.5
1.5
1.5
1.5
1.5
1.5
1.5
1.5
1.5
1.5
1.5
1.5
1.5
1.5
1.5
1.5
1.5
1.5
1.5
1.5
1.5
1.5
1.5
1.5
1.5
1.5
1.5
1.5
1.5
1.5
1.5
1.5
1.5
1.5
1.5
1.5
1.5
1.5
1.5
1.5
1.5
1.5
1.5
1.5
1.5
1.5
1.5
1.5
1.5
1.5
1.5
1.5
1.5
1.5
1.5
1.5
1.5
1.5
1.5
1.5
1.5
1.5
1.5
1.5
1.5
1.5
1.5
1.5
1.5
1.5
1.5
1.5
1.5
1.5
1.5
1.5
1.5
1.5
1.5
1.5
1.5
1.5
1.5
1.5
1.5
1.5
1.5
1.5
1.5
1.5
1.5
1.5
1.5
1.5
1.5
1.5
1.5
1.5
1.5
1.5
1.5
1.5
1.5
1.5
1.5
1.5
1.5
1.5
1.5
1.5
1.5
1.5
1.5
1.5
1.5
1.5
1.5
1.5
1.5
1.5
1.5
1.5
1.5
1.5
1.5
1.5
1.5
1.5
1.5
1.5
1.5
1.5
1.5
1.5
1.5
1.5
1.5
1.5
1.5
1.5
1.5
1.5
1.5
1.5
1.5
1.5
1.5
1.5
1.5
1.5
1.5
1.5
1.5
1.5
1.5
1.5
1.5
1.5
1.5
1.5
1.5
1.5
1.5
1.5
1.5
1.5
1.5
1.5
1.5
1.5
1.5
1.5
1.5
1.5
1.5
1.5
1.5
1.5
1.5
1.5
1.5
1.5
1.5
1.5
1.5
1.5
1.5
1.5
1.5
1.5
1.5
1.5
1.5
1.5
1.5
1.5
1.5
1.5
1.5
1.5
1.5
1.5
1.5 | WLE 0.4 0. 0.4 0. 0.4 0. 0.4 0. 0.4 0. 0.4 0. 0.4 0. 0.8 1. 0.8 1. 1.2 1. 1.2 1. 1.2 1. 1.2 1. 1.2 1. 1.2 1. 1.2 1. 1.2 1. 0.8 1. 0.8 1. 0.8 1. 0.8 1. 0.8 1. 0.8 1. 0.8 1. 0.8 1. 0.8 1. 0.8 1. 0.8 1. 0.8 1. 0.8 1. 0.8 1. 0.8 1. 0.8 1. 0.8
 | WLH
6 0.5
6 0.5
6 0.5
6 0.5
6 0.5
6 0.5
6 1.6
8 1. | WLC V 1.0 1.0 1.0 1.0 1.0 1.0 1.0 1.0 2.1 2.1 2.1 2.1 3.1 3.1 3.1 3.1 3.1 3.1 3.1 2.1 2.1 2.1 3.1 3.1 3.1 3.1 3.1 3.1 3.1 3.1 3.1 3.1 3.1 3.1 3.1 3.1 3.1 3.1 3.1 3.1
 | VEH W
0.1
0.1
0.1
0.1
0.2
0.2
0.2
0.2
0.2
0.2
0.2
0.2
 | TEC V
0.5
0.5
0.5
0.5
0.5
0.5
1.1
1.1
1.1
1.1
1.1
1.6
1.6
1.6
1.6
1.6 | VHC LE
0.4
0.4
0.4
0.4
0.8
0.8
0.8
0.8
1.2
1.2
1.2
1.2
1.2
1.2
1.2
1.2 | H LE
0.6
0.6
0.6
1.2
1.2
1.2
1.2
1.2
1.7
1.7
1.7
1.7
1.7
1.7
1.7
1.7
1.7
1.7 | C L 111 11 111 11 111 23 23 23 23 23 23 34 34 34 34 34 34 34 34 34 34 34 34 34 34 34 34 34 34 34 34 34 34 34 34 34 34 34 34 34 34 34 34 34 34 34 34 34 35 23 23 23 23 23 34 11 | HC E
1.0
1.0
1.0
1.0
2.0
2.0
2.0
3.0
3.0
3.0
3.0
3.0
3.0
3.0
3
 | HC V 0.5 0.5 0.5 0.5 0.5 0.5 1.0 0 1.0 1.0 1.0 1.5 1.5 1.5 1.5 1.5 1.5 1.5 1.5 1.5 1.5 1.5 1.5 1.5 1.5 1.5 1.5 1.5 1.0 1.0 1.0 0.0 0.5 5.5 | MUEH 0.6
0.6
0.6
0.6
1.2
1.2
1.2
1.2
1.2
1.2
1.2
1.2
1.2
1.2 | MLEC
1.1
1.1
1.1
1.1
1.1
1.1
2.3
2.3
2.3
2.3
3.4
3.4
3.4
3.4
3.4
3.4
3.4
3 | WLHC
1.0
1.0
1.0
2.1
2.1
2.1
3.1
3.1
3.1
3.1
3.1
3.1
3.1
3 | WEHC
0.5
0.5
0.5
0.5
0.5
1.1
1.1
1.1
1.1
1.6
1.6
1.6
1.6 | EHC WHEHC 1.1 1. 1.1 1. 1.1 1. 1.1 1. 1.1 1. 1.1 1. 1.1 1. 1.1 1. 1.1 1. 1.1 1. 1.1 1. 2.3 2. 2.3 2. 3.4 3. 3.4 3. 3.4 3. 3.4 3. 3.4 3. 3.4 3. 3.4 3. 3.4 3. 3.4 3. 3.4 3. 3.4 3. 3.4 3. 3.4 3. 3.4 3. 3.4 3. 3.4 3. 2.2 2.3 2.2 2.3 2.2 2.3 2.2 2.3 |
| 10
1
1
1
1
2
3
3
4
5
6
7
8
9
10
11
12
13
14
14
15
16
17
18
19
20
21
20
21
22
23
24
11
12
12
13
14
15
16
17
17
18
19
19
10
10
10
10
10
10
10
10
10
10 | 243,779
Baseline
Baseline
13.9
13.9
13.9
13.9
13.9
13.9
13.9
13.9
13.9
13.9
13.9
13.9
13.9
13.9
13.9
13.9
13.9
13.9
13.9
13.9
13.9
13.9
13.9
13.9
13.9
13.9
13.9
13.9
13.9
13.9
13.9
13.9
13.9
13.9
13.9
13.9
13.9
13.9
13.9
13.9
13.9
13.9
13.9
13.9
13.9
13.9
13.9
13.9
13.9
13.9
13.9
13.9
13.9
13.9
13.9
13.9
13.9
13.9
13.9
13.9
13.9
13.9
13.9
13.9
13.9
13.9
13.9
13.9
13.9
13.9
13.9
13.9
13.9
13.9
13.9
13.9
13.9
13.9
13.9
13.9
13.9
13.9
13.9
13.9
13.9
13.9
13.9
13.9
13.9
13.9
13.9
13.9
13.9
13.9
13.9
13.9
13.9
13.9
13.9
13.9
13.9
13.9
14.7
14.7
14.7
17.7
14.7
17.7
13.9
13.9
13.9
13.9
14.7
14.7
17.7
13.9
13.9
13.9
13.9
13.9
13.9
13.9
13.9
13.9
13.9
13.9
13.9
13.9
13.9
13.9
13.9
13.9
13.9
13.9
13.9
13.9
13.9
13.9
13.9
13.9
13.9
13.9
13.9
13.9
13.9
13.9
13.9
13.9
13.9
13.9
13.9
13.9
13.9
13.9
13.9
13.9
13.9
13.9
13.9
13.9
13.9
13.9
13.9
13.9
13.9
13.9
13.9
13.9
13.9
13.9
13.9
13.9
13.9
13.9
13.9
13.9
13.9
13.9
13.9
13.9
13.9
13.9
13.9
13.9
13.9
13.9
13.9
13.9
13.9
13.9
13.9
13.9
13.9
13.9
13.9
13.9
13.9
13.9
13.9
13.9
13.9
13.9
13.9
13.9
13.9
13.9
13.9
13.9
13.9
13.9
13.9
13.9
13.9
13.9
13.9
13.9
13.9
13.9
13.9
13.9
13.9
13.9
13.9
13.9
13.9
13.9
13.9
13.9
13.9
13.9
13.9
13.9
13.9
13.9
13.9
13.9
13.9
13.9
13.9
13.9
13.9
13.9
13.9
13.9
13.9
13.9
13.9
13.9
13.9
13.9
13.9
13.9
13.9
13.9
13.9
13.9
13.9
13.9
13.9
13.9
13.9
13.9
13.9
13.9
13.9
13.9
13.9
13.9
13.9
13.9
13.9
13.9
13.9
13.9
13.9
13.9
13.9
13.9
13.9
13.9
13.9
13.9
13.9
13.9
13.9
13.9
13.9
13.9
13.9
13.9
13.9
13.9
13.9
13.9
13.9
13.9
13.9
13.9
13.9
13.9
13.9
13.9
13.9
13.9
13.9
13.9
13.9
13.9
13.9
13.9
13.9
13.9
13.9
13.9
13.9
13.9
13.9
13.9
13.9
13.9
13.9
13.9
13.9
13.9
13.9
13.9
13.9
13.9
13.9
13.9
13.9
13.9
13.9
13.9
13.9
13. | per day p 667.9 9 667.9 9 667.9 9 60.0 0 | 27.83 3 3 3 4 6 0.5 0.5 0.5 0.5 0.5 0.5 0.5 0.5 0.5 0.5 1.0 1.0 1.0 1.5 1.5 1.5 1.5 1.5 1.5 1.5 1.5 1.5 1.6 0.0 1.0 1.0 1.0 1.0 1.0 1.0 1.0 1.0 1.0 1.0 1.0 1.0 1.0 1.0 1.0 0.5 0.5 0.5 0.5 0.5 0.5 0.5
 | 278 4 278 4 0.1 0.1 0.1 0.1 0.1 0.1 0.1 0.1 0.1 0.1 | 5 00
0.0 000
0.0 00000000 | 6 V
0.4
0.4
0.4
0.4
0.4
0.4
0.4
0.8
0.8
0.8
0.8
12
12
12
12
12
12
12
12
12
0.8
0.8
0.8
0.8
0.8
0.8
0.8
0.8
0.8
0.4
0.4
0.4
0.4
0.4
0.4
0.4
0.4
0.4
0.4 | VL VL VU
0.5
0.5
0.5
0.5
0.5
0.5
1.1
1.1
1.1
1.1
1.1
1.6
1.6
1.6
1.6
1.6 | YE V 0.1 0.1 0.1 0.1 0.1 0.1 0.1 0.1 0.1 0.1 0.2 0.2 0.2 0.2 0.2 0.2 0.2 0.2 0.2 0.2 0.2 0.2 0.2 0.2 0.2 0.2 0.2 0.2 0.2 0.2 0.2 0.2 0.2 0.2 0.2 0.2 0.2 0.2 0.2 0.2 0.2 0.2 0.2 0.2 0.2 0.2 0.2 0.2 | VH 0.0
0.0
0.0
0.0
0.0
0.0
0.0
0.0
0.0
0.0
 | Implement Implement 0.4 0.4 0.4 0.4 0.4 0.4 0.8 0.8 0.8 0.8 1.2 1.2 1.2 1.2 1.2 0.8 0.8 0.8 0.8 0.8 0.8 0.8 0.8 0.8 0.8 0.8 0.8 0.8 0.8 0.8 0.8 0.8 0.4 0.4 | L C C C C C C C C C C C C C C C C C C C | H LC
0.5
0.5
0.5
0.5
0.5
1.0
1.0
1.0
1.0
1.5
1.5
1.5
1.5
1.5
1.5
1.5
1.5
 | E E E E E E E E E E E E E E E E E E E | H 0.1
0.1
0.1
0.1
0.1
0.1
0.1
0.1
0.1
0.2
0.2
0.2
0.2
0.2
0.2
0.2
0.2
0.2
0.2 | C HC
0.5
0.5
0.5
0.5
0.5
1.0
1.0
1.0
1.0
1.0
1.5
1.5
1.5
1.5
1.5
1.5
1.5
1.5 | WLE 0.4 0. 0.4 0. 0.4 0. 0.4 0. 0.4 0. 0.4 0. 0.8 1. 0.8 1. 1.2 1. 1.2 1. 1.2 1. 1.2 1. 1.2 1. 1.2 1. 1.2 1. 1.2 1. 1.2 1. 1.2 1. 1.2 1. 0.8 1. 0.8 1. 0.8 1. 0.8 1. 0.8 1. 0.8 1. 0.4 0.
 | WLH
6 0.5
6 0.5
6 0.5
6 0.5
6 0.5
6 1.6
8 1. | WLC V 1.0 1.0 1.0 1.0 1.0 1.0 2.1 2.1 2.1 3.1 3.1
 | VEH W
0.1
0.1
0.1
0.1
0.1
0.2
0.2
0.2
0.2
0.2
0.2
0.2
0.2 | V V 0.5 0.5 0.5 0.5 0.5 0.5 0.5 0.5 1.1 1.1 1.1 1.1 1.6 1.6 1.6 1.6 1.6
1.6 1.6 1.6 1.1 1.1 1.1 1.1 0.5 0.5 | VHC LE
0.4
0.4
0.4
0.4
0.4
0.8
0.8
0.8
0.8
1.2
1.2
1.2
1.2
1.2
1.2
1.2
1.2 | H LE
0.6
0.6
0.6
1.2
1.2
1.2
1.2
1.7
1.7
1.7
1.7
1.7
1.7
1.7
1.7
1.7
1.7 | C L 1.1 1.1 1.1 1.1 1.1 1.1 1.1 2.3 2.3 2.3 2.4 3.4 3.4 3.4 3.4 3.4 3.4 3.4 3.4 3.4 3.4 3.4 3.4 3.4 3.4 3.4 3.4 3.4 3.4 3.4 3.4 3.4 3.4 3.4 3.4 3.4 3.4 3.4 3.4 3.4 1.1 1.1 | HC E
1.0
1.0
1.0
1.0
2.0
2.0
2.0
3.0
3.0
3.0
3.0
3.0
3.0
3.0
3
 | HC V 0.5 0.5 0.5 0.5 0.5 0.5 0.5 0.5 0.5 0.5 1.0 1.0 1.0 1.0 1.5 1.5 1.5 1.5 1.5 1.5 1.0 1.0 1.0 0.0 1.0 0.0 1.0 0.0 1.0 0.5 | MUEH 0.6
0.6
0.6
0.6
1.2
1.2
1.2
1.2
1.2
1.2
1.2
1.2
1.2
1.2 | MUEC 11
11
11
11
11
11
11
11
11
11 | WUHC
1.0
1.0
1.0
1.0
1.0
1.0
1.0
1.0 | WEHC
0.5
0.5
0.5
0.5
0.5
1.1
1.1
1.1
1.1
1.1
1.6
1.6
1.6 | EHC WHEHC 1.1 1. 1.1 1. 1.1 1. 1.1 1. 1.1 1. 1.1 1. 1.1 1. 1.1 1. 1.1 1. 1.1 1. 1.1 1. 1.1 1. 1.2 2.3 2.3 2. 2.3 2. 3.4 3. 3.4 3. 3.4 3. 3.4 3. 3.4 3. 3.4 3. 3.4 3. 3.4 3. 3.4 3. 3.4 3. 3.4 3. 2.2 2.3 2.2 2.3 2.2 2.3 2.2 2.3 2.2 2.3 2.2 2.3 2.2 2.3 |
| 10
1
1
1
1
2
3
3
4
5
6
7
8
9
10
11
12
13
14
14
15
16
17
18
19
20
21
20
21
22
23
24
11
12
12
13
14
15
16
17
17
18
19
19
10
10
10
10
10
10
10
10
10
10 | 243,779 1 Baseline Ba | per day p
667.9 2
000000000000000000000000000000000000 | er hour 1
27.83
3
4
0.5
0.5
0.5
0.5
0.5
0.5
1.0
1.0
1.0
1.0
1.0
1.5
1.5
1.5
1.5
1.5
1.5
1.5
1.5 | 278 4 278 4 0.1 0.1 0.1 0.1 0.1 0.1 0.1 0.1 0.1 0.1 | 5 00
0.0 000
0.0 00000000 | 6 V
0.4
0.4
0.4
0.4
0.4
0.4
0.4
0.4 | VL W W 0.5
0.5
0.5
0.5
0.5
0.5
0.5
0.5
0.5
0.5
 | FE V 0.1 0.1 0.1 0.1 0.1 0.1 0.1 0.1 0.1 0.1 0.2 0.2 0.2 0.2 0.2 0.2 0.2 0.2 0.2 0.2 0.2 0.2 0.2 0.2 0.2 0.2 0.2 0.2 0.2 0.2 0.2 0.2 0.2 0.2 0.2 0.2 0.2 0.2 0.2 0.2 0.2 0.2 0.1 0.1 | VH 0.0
0.0
0.0
0.0
0.0
0.0
0.0
0.0
0.0
0.0
 | IC IE 0.4 0.4 0.4 0.4 0.4 0.4 0.4 0.4 0.4 0.4 0.4 0.4 0.4 0.4 0.4 0.4 0.8 0.8 0.8 0.8 1.2 1.2 1.2 1.2 1.2 1.2 1.2 0.8 0.8 0.8 0.8 0.8 0.4 0.4 | 0.6 0.6 0.6 0.6 0.6 0.6 1.2 1.2 1.2 1.2 1.7 1.7 1.7 1.7 1.7 1.7 1.7 1.7 1.7 0.6 0.6 0.6 0.6 0.6 | 4 LC 0.5 0.5 0.5 0.5 0.5 1.0 1.0 1.0 1.0 1.5 1.5 1.5 1.5 1.5 1.5 0.0 0.0 0.0 0.0 0.0 0.0 0.0 | E E E E E E E E E E E E E E E E E E E | H E E E E E E E E E E E E E E E E E E E
 | C HC
0.5
0.5
0.5
0.5
1.0
1.0
1.0
1.0
1.0
1.0
1.5
1.5
1.5
1.5
1.5
1.5
1.5
1.5 | WLE 0.4 0. 0.4 0. 0.4 0. 0.4 0. 0.4 0. 0.4 0. 0.4 0. 0.8 1. 0.8 1. 1.2 1. 1.2 1. 1.2 1. 1.2 1. 1.2 1. 1.2 1. 1.2 1. 1.2 1. 0.8 1. 0.8 1. 0.8 1. 0.8 1. 0.8 1. 0.8 1. 0.8 1. 0.8 1. 0.8 1. 0.8 1. 0.4 0. 0.4 0.
 | WH 5 0.5 6 0.5 7 0.5 8 1.6 8 1.6 8 1.6 8 1.6 8 1.6 8 1.6 8 1.6 8 1.6 8 1.6 8 1.6 9 1.1 2 1.1 2 1.1 2 1.1 2 1.1 2 1.1 2 1.1 2 1.1 2 1.1 2 1.1 2 1.1 2 1.1 2 1.1 3 0.5 5 0.5 5 0.5 | WLC V 1.0 1.0 1.0 1.0 1.0 1.0 1.0 1.0 2.1 2.1 2.1 2.1 3.1 3.1 3.1 3.1 3.1 3.1 3.1 2.1 2.1 2.1 2.1 2.1 2.1 2.1 2.1 1.0 1.0 1.0
 | VEH 0.1
0.1
0.1
0.1
0.2
0.2
0.2
0.2
0.2
0.2
0.2
0.2
0.2
0.2
 | VEC V 0.5 0.5 0.5 0.5 0.5 0.5 1.1 1.1 1.1 1.1 1.1 1.1 1.1 1.1 1.6 1.6 1.6 1.6 1.6 1.6 1.6 1.6 1.6 0.5 0.5 0.5 | VHC 44
0.4
0.4
0.4
0.4
0.8
0.8
0.8
0.8
0.8
0.8
1.2
1.2
1.2
1.2
1.2
1.2
1.2
1.2
1.2
0.8
0.8
0.8
0.8
0.8
0.8
0.8
0.8
0.8
0.8 | H LE L L L L L L L L | C L L L L L L L L L L L L L L L L L L L | HC E E 100 100 100 100 100 100 100 100 100
 | HC V 0.5 0.5 0.5 0.5 0.5 0.5 0.5 0.5 0.5 0.5 1.0 1.0 1.0 1.0 1.5 1.5 1.5 1.5 1.5 1.5 1.5 0.0 1.0 1.0 1.0 0.5 0.5 0.5 | WLEH 0.6
0.6
0.6
0.6
0.6
1.2
1.2
1.2
1.2
1.2
1.2
1.2
1.2
1.2
1.2 | MULEC
1.1
1.1
1.1
1.1
1.1
1.1
1.1
1. | WUHC
1.0
1.0
1.0
1.0
1.0
1.0
1.0
1.0 | WEHC
05
05
05
05
05
05
05
05
05
05
05
05
05 | EHC WEEHC
1.1 1.1 1.1
1.1 1.1 1.1
1.1 1.1 1.1
1.1 1.1 1.1
2.3 2.2
2.3 2.2
2.3 2.2
2.3 2.2
3.4 3.3
3.4 4.3
3.4 |
| 100
10
1
1
1
1
1
1
3
3
4
4
5
6
6
7
7
8
8
9
9
100
11
12
12
13
14
15
16
16
17
7
8
8
9
9
10
10
11
12
13
13
14
15
16
16
16
16
17
17
18
19
10
10
11
11
12
13
13
14
15
16
16
16
16
16
16
16
16
16
16 | 243,779 1 Baseline 1 B | per day p
667.9 1
000
0.0
0.0
0.0
0.0
0.0
0.0
0.0
0.0
0. | er hour 1
2783
3
4
0.5
0.5
0.5
0.5
0.5
0.5
0.5
1.0
1.0
1.0
1.0
1.0
1.5
1.5
1.5
1.5
1.5
1.5
1.5
1.5
1.5
1.5 | 278 4 278 4 2 1 0.1 0.1 0.1 0.1 0.1 0.1 0.1 0.1 0.1 0. | 5 5 7 0 0 0 0 0 0 0 0 0 0 0 0 0 0 0 0 0 | 6 V
0.4
0.4
0.4
0.4
0.4
0.4
0.8
0.8
0.8
0.8
0.8
0.8
0.8
0.8
 | VL WL 0.5
0.5
0.5
0.5
0.5
0.5
0.5
0.5
0.5
0.5 | rE V 0.1 0.1 0.1 0.1 0.1 0.1 0.1 0.1 0.1 0.2 0.2 0.2 0.2 0.2 0.2 0.2 0.2 0.2 0.2 0.2 0.2 0.2 0.2 0.2 0.2 0.2 0.2 0.2 0.2 0.2 0.2 0.2 0.2 0.2 0.2 0.2 0.2 0.2 0.2 0.2 0.2 0.2 0.2 0.2 0.2 0.2 0.1 0.1 0.1 0.1 0.1 0.1 0.2 0.2 0.3 0.1 0.4 0.1 0.5 0.5 | WH W 0.0 0.0 0.0
 | PC LE 0.4 0.4 0.4 0.4 0.4 0.4 0.4 0.4 0.4 0.4 0.8 0.8 0.8 0.8 0.8 0.8 1.2 1.2 1.2 1.2 1.2 1.2 0.8 0.8 0.8 0.8 0.8 0.4 0.4 0.4 0.4 0.4 0.4 0.4 0.4 0.4 0.4 0.4 0.4 0.4 0.4 0.4 0.4 0.4 0.4 0.4 0.4 0.4 | Image: block of the second s | 4 LC 0.5 0.5 0.5 0.5 0.5 0.5 1.0 0.5 1.0 1.0 1.0 1.5 1.5 1.5 1.5 1.5 1.0 0.0 0.0 0.5 0.5 0.5 1.0 0.0 0.0 0.5 0.5 0.5 0.5 0.5 1.2 12 4 LC | E E E E E E E E E E E E E E E E E E E | H E E E E E E E E E E E E E E E E E E E
 | C HC 0.5
0.5
0.5
0.5
0.5
0.5
0.5
0.5
1.0
1.0
1.0
1.0
1.5
1.5
1.5
1.5
1.5
1.5
1.5
1.5
1.5
0.5
1.0
0.5
1.0
1.0
1.0
1.0
1.0
1.0
1.0
1.5
1.5
1.5
1.5
1.5
1.5
1.5
1.5
1.5
1.5 | WLE 0.4 0. 0.4 0. 0.4 0. 0.4 0. 0.4 0. 0.4 0. 0.4 0. 0.8 1. 0.8 1. 1.2 1. 1.2 1. 1.2 1. 1.2 1. 1.2 1. 1.2 1. 1.2 1. 1.2 1. 1.2 1. 0.8 1. 0.8 1. 0.8 1. 0.4 0. 0.4 0. 0.4 0. 1.1 1. 1.1 1. 0.4 0. 0.4 0. 0.4 0. 0.4 0. 1.1 1. 1.1 1. 0.4 0. 0.<
 | WHH 6 0.5 6 0.5 6 0.5 6 0.5 6 0.5 5 0.5 6 0.5 5 0.5 2 1.1 2 1.11 2 1.11 2 1.11 2 1.11 2 1.11 2 1.11 5 0.5 6 0.5 6 0.5 6 0.5 7 1.8 WLH 1.11 | WILC V 1.0 1 1.0 1 1.0 1 1.0 1 2.1 1 2.1 1 2.1 1 2.1 1 3.1 3.1 3.1 3.1 3.1 1.1 2.1 1.2 1.1 2.1 2.1 1.2 1.1 2.1 2.1 1.2 1.1 2.1 1.1 2.1 2.1 1.2 1.1 2.1 1.1 2.1 1.1 2.1 1.1 2.1 1.1 2.1 1.1 2.1 1.1 1.0 1.0 1.0 1.0 1.0 1.0 1.0
 | VEH 0.1
0.1
0.1
0.1
0.2
0.2
0.2
0.2
0.2
0.2
0.2
0.2
0.2
0.2 | VEC V 0.5 0.5 0.5 0.5 0.5 0.5 0.5 1.1 1.1 1.1 1.6 1.6 1.6 1.6 1.6 1.6 1.6 1.6
 1.6 1.6 1.6 1.6 1.1 1.1 1.1 1.1 1.6 1.6 1.6 1.6 1.6 1.6 1.1 1.1 1.1 1.1 1.1 0.5 0.5 0.5 0.5 0.5 2.1 EC | VHC LE LE CONTRACTOR LE CONTRA | H LE
0.6
0.6
0.6
0.6
1.2
1.2
1.2
1.2
1.2
1.2
1.2
1.2 | C L L
1.1
1.1
1.1
1.1
1.1
1.1
1.1
1. | HC E
100
100
100
100
200
200
200
200 | HC V 0.5 0.5 0.5 0.5 0.5 0.5 0.5 0.5 0.5 0.5 0.5 1.0 1.0 1.0 1.0 1.5 1.5 1.5 1.5 1.5 1.0 1.0 1.0 0.0 0.0 0.5 0.5 0.5 0.5 0.5 0.5 0.5 0.5 0.5 0.6 0.5 2.6 4C
 | WLEH V
0.6
0.6
0.6
0.6
1.2
1.2
1.2
1.2
1.2
1.2
1.2
1.2 | MULEC 1.1 1.1 1.1 1.1 1.1 1.1 1.1 1.1 1.1 1. | WUHC
1.0
1.0
1.0
1.0
1.0
1.0
1.0
1.0 | WEHC
0.5
0.5
0.5
0.5
0.5
0.5
0.5
0.5 | EHC WEEHC
1.1 1.1 1.1
1.1 1.1
1.1 1.1
1.1 1.1
1.1 1.1
1.2 3 2.2
2.3 2.2
2.3 2.2
2.3 2.2
3.4 3.3
3.4 4.3
3.5 4.5 1.5 1.5 1.5 1.5 1.5 1.5 1.5 1.5 1.5 1 |
| 100
11
1
1
1
1
2
3
3
4
5
6
7
8
9
10
11
12
13
14
15
16
17
18
19
20
21
22
23
24
11
1
1
1
2
22
24
11
1
1
1
1
1
1
1
1
1
1
1
1 | 243,779 1 Baseline 1 Baseline 1 1 1 1 1 1 1 1 1 1 1 1 1 1 1 1 1 1 1 | per day p 667.9 2 667.9 2 0.0 0.0 0.0 | er hour 1
2783
3
4
0.5
0.5
0.5
0.5
0.5
0.5
0.5
0.5
0.5
0.5
 | 278 4
4
4
0.1
0.1
0.1
0.1
0.1
0.1
0.1
0.1 | 5
0.0
0.0
0.0
0.0
0.0
0.0
0.0
0. | 6 V V V 0.4 V 0.4 0.4 0.4 0.4 0.4 0.4 0.4 0.4 0.4 0.8 0.8 0.8 0.8 0.8 0.2 1.2 1.2 1.2 1.2 1.2 1.2 1.2 1.2 1.2 1 | VL WL 0.5
0.5
0.5
0.5
0.5
0.5
0.5
0.5
0.5
1.1
1.1
1.1
1.1
1.1
1.1
1.1
1.6
1.6
1.6 | FE V 0.1 0.1 0.1 0.1 0.1 0.1 0.1 0.1 0.1 0.2 0.2 0.2 0.2 0.2 0.2 0.2 0.2 0.2 0.2 0.2 0.2 0.2 0.2 0.2 0.2 0.2 0.2 0.2 0.2 0.2 0.2 0.2 0.1 0.1 | <pre>WH W W 0.0 0.0 0.0 0.0 0.0 0.0 0.0 0.0 0.0 0.</pre>
 | PC UL 0.4 0.4 0.4 0.4 0.4 0.4 0.4 0.8 0.8 0.8 0.8 0.8 1.2 1.2 1.2 1.2 1.2 1.2 1.2 0.8 0.8 0.8 0.8 0.8 0.4 0.4 0.4 0.4 0.4 0.4 0.4 0.4 0.4 0.4 | u u | 4 LC 0.5 0.5 0.5 0.5 0.5 0.5 1.0 0.5 1.0 1.0 1.5 1.5 1.5 1.5 1.5 1.0 1.0 0.0 0.5 0.5 1.0 0.0 0.5 0.5 1.0 1.0 1.0 0.5 0.5 0.5 1.2 1.2
 | E E E E E E E E E E E E E E E E E E E | H 0.1
0.1
0.1
0.1
0.1
0.1
0.1
0.1
0.1
0.1 | C HC 0.5 0.5 0.5 0.5 0.5 0.5 1.0 1.0 1.0 1.5 1.5 1.5 1.5 1.5 1.0 0.5 0.5 0.5 0.5 0.5 1.0 1.0 1.0 1.5 1.5 1.5 1.6 0.5 0.5 0.5 1.5 1.5 1.0 1.0 1.0 1.0 1.0 1.5 0.5 0.5 0.5 0.5 | WE 0.4 0. 0.4 0. 0.4 0. 0.4 0. 0.4 0. 0.4 0. 0.4 0. 0.8 1. 0.8 1. 1.2 1. 1.2 1. 1.2 1. 1.2 1. 1.2 1. 1.2 1. 1.2 1. 0.8 1. 0.8 1. 0.8 1. 0.8 1. 0.8 1. 0.8 1. 0.4 0. 0.4 0. 0.4 0. 16 WE 0.0 2
 | WLH 5 0.5 5 0.5 0.5 5 0.5 0.5 5 0.5 0.5 2 1.1 1 2 1.1 1 2 1.1 1 2 1.1 1 8 1.6 8 8 1.6 1.6 2 1.1 1 2 1.1 1 2 1.1 1 2 1.1 1 2 1.1 1 2 1.1 1 2 1.1 1 3 1.6 0.5 5 0.55 5 6 0.5 5 9 1.8 WLH | WILC V 1.0 1.0 1.0 1.0 1.0 1.0 1.0 2.1 2.1 2.1 2.1 3.1 3.1 3.1 3.1 3.1
 3.1 3.1 3.1 | VEH (U) (U
 | VEC V 0.5 0.5 0.5 0.5 0.5 0.5 1.1 1.1 1.1 1.1 1.1 1.1 1.1 1.1 1.6 1.6 1.6 1.6 1.6 0.5 0.5 0.5 21 EC W | VHC LE | H LE
0.6
0.6
0.6
1.2
1.2
1.2
1.2
1.2
1.2
1.2
1.7
1.7
1.7
1.7
1.7
1.7
1.7
1.7 | C L L L L L L L L L L L L L L L L L L L
 | HC E 1.0 1.0 1.0 1.0 1.0 2.0 2.0 2.0 | HC 0.5
0.5
0.5
0.5
0.5
0.5
0.5
0.5
0.5
0.5 | WLEH V
0.6
0.6
0.6
0.6
1.2
1.2
1.2
1.2
1.2
1.2
1.2
1.2 | MULEC 1.1 1 1.1 1 1.1 1 1 1 1 1 1 1 1 1 1 1 | NULHC
100
10
10
10
10
10
10
10
10
1 | WEHC
05
05
05
11
11
11
11
11
11
11
11
11
1 | EHC WEEHC
11
11
11
11
11
11
11
11
11
1 |
| 100
1 1
1
1
2
3
4
4
5
6
6
7
7
8
9
100
111
122
13
144
15
16
17
18
19
100
201
21
22
23
24
21
11
12
13
14
14
15
16
16
17
18
18
19
100
101
11
12
13
14
14
15
15
16
16
17
17
18
18
19
100
101
11
12
12
13
14
14
15
16
16
17
17
18
18
19
100
101
11
12
12
12
12
12
12
12
12
1 | 243,779 1 Baseline 1 Baseline 1 Baseline 1 139 139 139 2728 2728 2728 2728 2728 417 41,7 41,7 41,7 41,7 41,7 41,7 41,7 | per day p
667.9
667.9
2
2
0
0
0
0
0
0
0
0
0
0
0
0
0 | er hour 1
2783
3
4 E
0.5
0.5
0.5
0.5
0.5
0.5
0.5
0.5
0.5
1.0
1.0
1.0
1.0
1.0
1.0
1.5
1.5
1.5
1.5
1.5
1.5
1.5
1.5
1.5
1.5
 | 278 4 4 4 4 4 1 1 1 1 1 1 1 1 1 1 1 1 1 1 | 5 5 4 4 0 0 0 0 0 0 0 0 0 0 0 0 0 0 0 0 | 6
6
7
7
7
7
7
7
7
7
7
7
7
7
7 | VL VL W
0.5
0.5
0.5
0.5
0.5
0.5
0.5
0.5 | rE W 0.1 0.1 0.1 0.1 0.1 0.1 0.1 0.1 0.1 0.1 0.2 0.2 0.2 0.2 0.2 0.2 0.2 0.2 0.2 0.2 0.2 0.2 0.2 0.2 0.2 0.2 0.2 0.2 0.2 0.2 0.2 0.2 0.2 0.2 0.2 0.2 0.2 0.2 0.2 0.2 0.2 0.2 0.2 0.2 0.2 0.2 0.1 0.1 | WH W 0.0 0.0 0.0
 | PC LE 0.4 0.4 0.4 0.4 0.4 0.4 0.4 0.4 0.8 0.8 0.8 0.8 0.8 0.8 1.2 1.2 1.2 1.2 1.2 1.2 1.2 1.2 1.2 0.8 0.8 0.8 0.8 0.4 0.4 0.4 0.4 0.4 0.4 0.4 0.1 0.1 | 0.6 0.6 0.6 0.6 0.6 1.2 1.2 1.2 1.7 1.7 1.7 1.7 1.7 1.7 1.7 1.7 1.7 1.7 1.7 1.7 1.7 1.7 1.7 1.7 1.7 2.2 0.6 0.6 0.6 0.6 0.6 0.6 2.5 2.5
 | 4 LC 0.5 0.5 0.5 0.5 0.5 0.5 1.0 0.5 1.0 1.0 1.5 1.5 1.5 1.5 1.5 0.5 0.5 0.5 0.5 0.5 0.5 0.5 0.5 0.5 1.5 1.5 1.5 0.5 0.5 0.5 1.2 1.2 1.2 1.2 1.2 1.2 1.2 1.2 1.5 1.5 1.5 1.5 1.5 1.5 1.0 0.5 0.5 0.5 1.2 1.2 1.2 1.2 2.5 2.5 | E E E E E E E E E E E E E E E E E E E | H 0.1
0.1
0.1
0.1
0.1
0.1
0.1
0.1
0.1
0.1 | C HC 0.5 0.5 0.5 0.5 0.5 0.5 1.0 1.0 1.0 1.0 1.0 1.0 1.5 1.5 1.5 1.5 1.5 0.0 0.0 0.0 0.0 0.5 0.5 0.5 0.5 0.5 0.5 0.6 0.0 0.0 | WLE 0.4 0. 0.4 0. 0.4 0. 0.8 1. 0.8 1. 0.8 1. 1.2 1. 1.2 1. 1.2 1. 1.2 1. 1.2 1. 1.2 1. 1.2 1. 1.2 1. 0.8 1. 0.8 1. 0.8 1. 0.8 1. 0.8 1. 0.8 1. 0.8 1. 0.8 1. 0.4 0.0 0.4 0.0 16 WLE 10.0 2. 0.0 2. 0.0 2. 0.0 2.
 | WHH WHH 6 0.55 0.55 0.55 0.55 0.55 5 0.55 0.55 6 0.57 0.11 2 1.11 2 1.11 2 1.11 2 1.11 2 1.11 2 1.11 2 1.11 2 1.11 2 1.11 2 1.11 2 1.11 2 1.11 2 1.11 2 1.11 2 1.11 2 1.11 2 1.11 2 1.11 2 1.11 2 1.11 2 1.11 2 1.11 2 1.11 2 1.11 2 1.11 2 1.11 3 2.6 0.5 5 4 1.11 2 1.11 5 0.5 2.6 2.6 5 <t< th=""><th>WHC V 1.0 1.0 1.0 1.0 1.0 1.0 1.0 1.0 1.0 1.0 1.0 1.0 1.0 1.0 1.1 3.1 3.1 3.1 3.1 3.1 3.1 3.1 3.1 3.1 3.1 3.1 3.1 1.1 1.1 1.1 1.1 1.1 1.1 1.1 1.1 1.1 1.1 1.1 1.1 1.1 1.1 1.1 1.1 1.1 1.1 1.1 1.1 1.1 1.1 1.1 1.1 1.1 1.1 1.1 1.1 1.1 1.1 1.1 1.1 1.1 1.1 1.1 1.1 1.1 1.2</th><th>VEH 0.1
0.1
0.1
0.1
0.1
0.2
0.2
0.2
0.2
0.2
0.2
0.2
0.2
0.2
0.2</th><th>VEC V 0.5 0.5 0.5 0.5 0.5 0.5 1.1 1.1 1.1 1.1 1.1 1.1 1.1 1.1 1.6 1.6 1.6 1.6 1.6 0.5 0.5 0.5 0.5 0.5 21 V 0.1 0.1</th><th>VHC LE C L L C L C L C L C L C L C L C L C</th><th>H 0.6
0.6
0.6
1.2
1.2
1.2
1.2
1.2
1.2
1.2
1.7
1.7
1.7
1.7
1.7
1.7
1.7
1.7
1.7
1.7</th><th>C L L L L L L L L L L L L L L L L L L L</th><th>HC E
1.0
1.0
1.0
1.0
2.0
2.0
2.0
2.0
3.0
3.0
3.0
3.0
3.0
3.0
3.0
3</th><th>HC 0.5
0.5
0.5
0.5
0.5
0.5
0.5
0.5
1.0
1.0
1.0
1.0
1.0
1.0
1.5
1.5
1.5
1.5
1.5
1.5
0.5
0.5
0.5
0.5
0.5
0.5
0.5
0.5
0.5
0</th><th>WLEH 4
0.6
0.6
0.6
0.6
1.2
1.2
1.2
1.2
1.2
1.2
1.2
1.2
1.2
1.2</th><th>MLEC 1.1 1.1 1.1 1.1 1.1 1.1 1.1 1.1 2.3 2.3 2.3 2.3 2.3 3.4 3.4 3.4 3.4 3.4 3.4 3.4 3.4 3.4 3</th><th>WUHC
100
10
10
10
10
10
10
10
10
1</th><th>WEHC
05
05
05
05
05
05
05
05
05
11
11
11
11
11
16
16
16
16
16</th><th>EHC WEEHC 11 1 11 1 11 1 11 1 11 1 11 1 12 2 23 2 23 2 23 2 34 3 34 3 34 3 34 3 34 3 34 3 34 3 34 3 34 3 34 3 34 3 34 3 34 3 34 3 35 2 23 2 31 WEHC 29 3 29 3 29 3 29 3 29 3 29 3 29 3 <t< th=""></t<></th></t<>
 | WHC V 1.0 1.0 1.0 1.0 1.0 1.0 1.0 1.0 1.0 1.0 1.0 1.0 1.0 1.0 1.1 3.1 3.1 3.1 3.1 3.1 3.1 3.1 3.1 3.1 3.1 3.1 3.1 1.1 1.1 1.1 1.1 1.1 1.1 1.1 1.1 1.1 1.1 1.1 1.1 1.1 1.1 1.1 1.1 1.1 1.1 1.1 1.1 1.1 1.1 1.1 1.1 1.1 1.1 1.1 1.1 1.1 1.1 1.1 1.1 1.1 1.1 1.1 1.1 1.1 1.2 | VEH 0.1
0.1
0.1
0.1
0.1
0.2
0.2
0.2
0.2
0.2
0.2
0.2
0.2
0.2
0.2
 | VEC V 0.5 0.5 0.5 0.5 0.5 0.5 1.1 1.1 1.1 1.1 1.1 1.1 1.1 1.1 1.6 1.6 1.6 1.6 1.6 0.5 0.5 0.5 0.5 0.5 21 V 0.1 0.1 | VHC LE C L L C L C L C L C L C L C L C L C | H 0.6
0.6
0.6
1.2
1.2
1.2
1.2
1.2
1.2
1.2
1.7
1.7
1.7
1.7
1.7
1.7
1.7
1.7
1.7
1.7 | C L L L L L L L L L L L L L L L L L L L
 | HC E
1.0
1.0
1.0
1.0
2.0
2.0
2.0
2.0
3.0
3.0
3.0
3.0
3.0
3.0
3.0
3 | HC 0.5
0.5
0.5
0.5
0.5
0.5
0.5
0.5
1.0
1.0
1.0
1.0
1.0
1.0
1.5
1.5
1.5
1.5
1.5
1.5
0.5
0.5
0.5
0.5
0.5
0.5
0.5
0.5
0.5
0 | WLEH 4
0.6
0.6
0.6
0.6
1.2
1.2
1.2
1.2
1.2
1.2
1.2
1.2
1.2
1.2 | MLEC 1.1 1.1 1.1 1.1 1.1 1.1 1.1 1.1 2.3 2.3 2.3 2.3 2.3 3.4 3.4 3.4 3.4 3.4 3.4 3.4 3.4 3.4 3 | WUHC
100
10
10
10
10
10
10
10
10
1 | WEHC
05
05
05
05
05
05
05
05
05
11
11
11
11
11
16
16
16
16
16 | EHC WEEHC 11 1 11 1 11 1 11 1 11 1 11 1 12 2 23 2 23 2 23 2 34 3 34 3 34 3 34 3 34 3 34 3 34 3 34 3 34 3 34 3 34 3 34 3 34 3 34 3 35 2 23 2 31 WEHC 29 3 29 3 29 3 29 3 29 3 29 3 29 3 <t< th=""></t<>
 |
| 100
10
1
1
1
2
2
3
3
4
4
5
6
6
6
7
7
8
8
9
9
100
11
12
12
13
13
14
15
16
6
6
7
7
8
8
9
9
10
10
11
12
12
13
13
14
15
16
16
16
17
17
18
19
9
10
10
11
12
12
13
13
13
14
15
16
16
16
16
16
16
16
16
16
16 | 243,779 1 Baseline 1 B | per day p
667.9 p
667.9 p
2
2
0
0
0
0
0
0
0
0
0
0
0
0
0 | er hour 1
2783
3
4
0.5
0.5
0.5
0.5
0.5
0.5
0.5
0.5
1.0
0.0
1.0
0.0
1.0
0.0
1.5
1.5
1.5
1.5
1.5
1.5
1.5
1.5
1.5
1.5 | 278 4 4 4 4 1 0.1 0.1 0.1 0.1 0.1 0.1 0.1 0.1 0.1 0 | 5 5 4 C 0.0 5 5 5 6 0.0 0 0 0 0 0 0 0 0 0 0 0 0 0 0 0 0 0 | 6
4
4
4
4
4
4
4
4
4
4
4
4
4
 | VL WL 0.5
0.5
0.5
0.5
0.5
0.5
0.5
0.5
0.5
0.5 | rE V 0.1 0.1 0.1 0.1 0.1 0.1 0.1 0.1 0.1 0.1 0.2 0.2 0.1 0.1 | WH W 0.0 0.0
 | PC 0.4 0.4 0.4 0.4 0.4 0.4 0.4 0.8 0.8 0.8 0.8 1.2 1.2 1.2 1.2 1.2 1.2 1.2 1.2 1.2 0.8 0.8 0.8 0.8 0.4 0.4 0.4 0.4 0.4 0.4 0.4 0.4 0.4 | 0.6 0.6 0.6 0.6 0.6 0.6 1.2 1.2 1.2 1.2 1.7 1.17 1.2 1.2 1.4 1.5 1.6 1.7 1.7 1.7 1.7 1.7 1.7 1.7 1.7 | 4 CC 0.5 0.5 0.5 0.5 0.5 0.5 1.0 1.0 1.0 1.5 1.5 1.5 1.5 1.5 1.5 0.5 0.5 | E EF
E E
E E
E E
E E
E E
E E
E E
 | H 6 0.1
0.1
0.1
0.1
0.1
0.1
0.1
0.1
0.1
0.1 | C HC 0.5 0.5 0.5 0.5 0.5 0.5 1.0 1.0 1.0 1.0 1.0 1.0 1.5 1.5 1.5 1.5 1.5 1.5 1.5 0.0 0.5 0.5 0.5 0.5 0.5 0.5 0.5 0.5 0.5 0.5 | WE 0.4 0. 0.4 0. 0.4 0. 0.4 0. 0.4 0. 0.4 0. 0.8 1. 0.8 1. 0.8 1. 1.2 1. 1.2 1. 1.2 1. 1.2 1. 1.2 1. 1.2 1. 1.2 1. 0.8 1. 0.8 1. 0.8 1. 0.8 1. 0.8 1. 0.8 1. 0.8 1. 0.4 0. 0.4 0. 0.4 0. 0.4 0. 0.4 0. 0.4 0. 0.0 2. 0.0 2.
 | WLH 5 0.5 6 0.5 6 0.5 6 0.5 7 1.1 8 1.6 9 1.1 10 5 6 5 5 2.6 5 2.6 5 2.6 6 2.6 | WILC V 1.0 1.0 1.0 1.0 1.0 1.0 1.0 1.0 2.1 1.1 2.1 1.1 2.1 1.1 3.1 3.1 3.1 3.1 3.1 1.1 3.1 1.1 2.1 2.1 2.1 2.1 2.1 2.1 1.0 0.0 1.0 0.0 1.0 0.0 1.0 0.0 1.0 0.0 1.0 0.0 1.0 0.0 1.0 0.0 1.0 0.0 1.0 0.0 1.0 0.0 1.0 0.0 1.0 0.0 1.0 0.0 1.0 0.0
 1.0 0.0 1.0 0.0 1.0 0.0 1.0 | VEH 0.1
0.1
0.1
0.1
0.1
0.2
0.2
0.2
0.2
0.2
0.2
0.2
0.2
0.2
0.2
 | VEC V 0.5 0.5 0.5 0.5 0.5 0.5 0.5 0.5 1.1 1.1 1.1 1.1 1.6 1.6 1.6 1.6 1.6 1.6 1.6 0.5 0.5 0.5 0.5 0.5 0.5 0.5 0.5 0.5 0.5 0.5 0.5 0.5 0.5 0.5 0.5 0.5 0.5 0.5 0.5 0.5 0.5 0.5 | VHC LE
0.4
0.4
0.4
0.4
0.8
0.8
0.8
0.8
0.8
0.8
0.8
0.8
0.8
0.8 | H 0.6
0.6
0.6
12
12
12
12
12
12
12
12
12
12
12
12
12 | C L L L L L L L L L L L L L L L L L L L | HC E
1.0
1.0
1.0
1.0
1.0
1.0
1.0
1.0
 | HC V 0.5 0.5 0.5 0.5 0.5 0.5 0.5 0.5 0.5 1.0 1.0 1.0 1.0 1.0 1.5 1.5 1.5 1.5 1.5 1.0 1.0 1.0 0.0 0.5 0.5 0.5 0.5 0.5 0.5 0.5 0.6 0.0 | WLEH 4
0.6
0.6
0.6
0.6
1.2
1.2
1.2
1.2
1.2
1.2
1.2
1.2
1.2
1.2 | MULEC 1.1 1.1 1.1 1.1 1.1 1.1 1.1 1.1 1.1 1. | WUHC
1.0
1.0
1.0
1.0
1.0
1.0
1.0
1.0 | WEHC
0.5
0.5
0.5
0.5
0.5
0.5
0.5
0.5 | EHC WEEHC 11 1.1 1.1 1.1 1.1 1.1 1.1 1.1 1.1 1.1 1.1 1.1 1.1 1.1 1.2 3 2.3 2.2 2.3 2.2 2.3 2.2 3.4 3.3 3.4 3.3 3.4 3.3 3.4 3.3 3.4 3.3 3.4 3.3 3.4 3.3 3.4 3.3 3.4 3.3 3.4 3.3 3.4 3.3 3.4 3.3 3.4 3.3 3.2 2.3 2.2 2.3 2.2 3.2 2.3 2.2 3.2 2.3 2.2 3.2 3.1 1.1 1.1 1.1 1.1 1.1 3.1 |
| 100
1
1
1
1
2
3
4
4
5
6
6
7
7
8
9
10
11
11
13
14
15
16
6
17
7
8
9
10
11
11
12
13
14
15
16
16
17
7
8
9
10
10
11
11
12
13
14
15
16
16
17
18
19
10
10
11
11
11
11
11
11
11
11 | 243,779 1 Baseline Baseline Baseline Baseline Baseline Baseline Baseline Baseline Comparison Compar | per day p (
667.9)
667.9 (
2 k
0 0
0 0
0 0
0 0
0 0
0 0
0 0
0 | ier hour 27.83
27.83
3
4
5
5
5
5
5
5
5
5
5
5
5
5
5 | 278 4 4 4 1 0.1 1 0.1 1 0.1 1 0.1 1 0.1 1 0.1 1 0.1 1 0.1 1 0.1 1 0.1 0 1 0 | 5 VH C
0.0
0.0
0.0
0.0
0.0
0.0
0.0
0. | 6
3
4
4
4
4
4
4
4
4
4
4
4
4
4
 | VL VI 00
0.5
0.5
0.5
0.5
0.5
0.5
0.5
0.5
0.5
0 | FE W M O.1 O.1 O.1 O.1 O.1 O.2 O.1 O.1 O.1 O.2 | WH W 0.0 0.0 0.1 0.1 0.1 0.1 0.1 0.1
 | Image: region of the second | Image: book of the second se | 4 0.0 0.5 0.5 0.5 0.5 0.5 0.5 0.5 0.5 0.5 0.5 1.0 1.0 1.0 1.5 1.5 1.5 1.5 1.5 1.0 1.0 1.0 0.5 0.5 0.5 1.6 1.0 1.0 1.0 1.0 1.0 1.0 1.0 1.0 1.0 1.0 1.0 1.0 1.0 1.0 1.0 1.0 0.5 0.5 0.5 1.2 2.5 2.5 2.5 2.5 2.5 2.5 2.5 2.5 5.5 | 100
100
100
100
200
200
200
200
200
200 | H (0.1)
0.1)
0.1)
0.1)
0.1)
0.1)
0.1)
0.1)
0.1)
0.1)
0.1)
0.1)
0.1)
0.2)
0.2)
0.2)
0.2)
0.2)
0.2)
0.2)
0.2)
0.2)
0.2)
0.2)
0.2)
0.2)
0.2)
0.2)
0.2)
0.2)
0.2)
0.2)
0.2)
0.2)
0.2)
0.2)
0.2)
0.2)
0.2)
0.2)
0.2)
0.2)
0.2)
0.2)
0.2)
0.2)
0.2)
0.2)
0.2)
0.2)
0.2)
0.2)
0.2)
0.2)
0.2)
0.2)
0.2)
0.2)
0.2)
0.2)
0.2)
0.2)
0.2)
0.2)
0.2)
0.2)
0.2)
0.2)
0.2)
0.2)
0.2)
0.2)
0.2)
0.2)
0.2)
0.2)
0.2)
0.2)
0.2)
0.2)
0.2)
0.2)
0.2)
0.2)
0.2)
0.2)
0.2)
0.2)
0.2)
0.2)
0.2)
0.2)
0.2)
0.2)
0.2)
0.2)
0.2)
0.2)
0.2)
0.2)
0.2)
0.2)
0.2)
0.2)
0.2)
0.2)
0.2)
0.2)
0.2)
0.2)
0.2)
0.2)
0.2)
0.2)
0.2)
0.2)
0.2)
0.2)
0.2)
0.2)
0.2)
0.2)
0.2)
0.2)
0.2)
0.2)
0.2)
0.2)
0.2)
0.2)
0.2)
0.2)
0.2)
0.2)
0.2)
0.2)
0.2)
0.2)
0.2)
0.2)
0.2)
0.2)
0.2)
0.2)
0.2)
0.2)
0.2)
0.2)
0.2)
0.2)
0.2)
0.2)
0.2)
0.2)
0.2)
0.2)
0.2)
0.2)
0.2)
0.2)
0.2)
0.2)
0.2)
0.2)
0.2)
0.2)
0.2)
0.2)
0.2)
0.2)
0.2)
0.2)
0.2)
0.2)
0.2)
0.2)
0.2)
0.2)
0.2)
0.2)
0.2)
0.2)
0.2)
0.2)
0.2)
0.2)
0.2)
0.2)
0.2)
0.2)
0.2)
0.2)
0.2)
0.2)
0.2)
0.2)
0.2)
0.2)
0.2)
0.2)
0.2)
0.2)
0.2)
0.2)
0.2)
0.2)
0.2)
0.2)
0.2)
0.2)
0.2)
0.2)
0.2)
0.2)
0.2)
0.2)
0.2)
0.2)
0.2)
0.2)
0.2)
0.2)
0.2)
0.2)
0.2)
0.2)
0.2)
0.2)
0.2)
0.2)
0.2)
0.2)
0.2)
0.2)
0.2)
0.2)
0.2)
0.2)
0.2)
0.2)
0.2)
0.2)
0.2)
0.2)
0.2)
0.2)
0.2)
0.2)
0.2)
0.2)
0.2)
0.2)
0.2)
0.2)
0.2)
0.2)
0.2)
0.2)
0.2)
0.2)
0.2)
0.2)
0.2)
0.2)
0.2)
0.2)
0.2)
0.2)
0.2)
0.2)
0.2)
0.2)
0.2)
0.2)
0.2)
0.2)
0.2)
0.2)
0.2)
0.2)
0.2)
0.2)
0.2)
0.2)
0.2)
0.2)
0.2)
0.2)
0.2)
0.2)
0.2)
0.2)
0.2)
0.2)
0.2)
0.2)
0.2)
0.2)
0.2)
0.2)
0.2)
0.2)
0.2)
0.2)
0.2)
0.2)
0.2)
0.2)
0.2)
0.2)
0.2)
0.2)
0.2)
0.2)
0.2)
0.2)
0.2)
0.2)
0.2)
0.2)
0.2)
0.2)
0.2)
0.2)
0.2)
0.2)
0.2)
0.2)
0.2)
0.2)
0.2)
0.2)
0.2)
0.2)
0.2)
0.2)
0.2)
0.2)
0.2)
0.2)
0.2 | C HC 0.5 0.5 0.5 0.5 0.5 0.5 0.5 0.5 1.0 1.0 1.0 1.5 1.5 1.5 1.5 1.5 1.0 1.0 1.0 0.5 0.5 0.5 1.5 1.5 1.6 0.5 0.5 0.5 0.5 0.5
 | WEE 04 0 0.4 0.0 0.4 0.0 0.4 0.0 0.4 0.0 0.4 0.0 0.4 0.0 0.4 0.0 0.4 0.0 0.8 1.1 1.2 1.1 1.2 1.1 1.2 1.1 1.2 1.1 1.2 1.1 1.2 1.1 1.2 1.1 1.4 0.8 0.4 0.0 0.4 0.0 0.4 0.0 0.4 0.0 0.4 0.0 0.0 2.1 0.0 2.2 0.0 2.2 0.0 2.2 0.0 2.2 0.0 2.2 0.0 2.2 0.0 2.2 0.0 2.2 | WLH 0
 | WIC V 1.0 1.0 1.0 1.0 1.0 1.0 1.0 1.0 1.0 1.1 2.1 1.2 3.1 3.1 3.1 3.1 3.1 3.1 3.1 1.1 2.1 1.0 1.0 1.0 2.1 2.1 3.1 3.1 3.1 3.1 3.1 1.1 2.1 1.0 1.0 1.0 1.0 1.0 2.9 2.9 2.9 2.9 2.9 2.9 2.9 2.9 2.9 2.9 2.9 2.9 2.9 2.9 2.9 2.9 2.9 2.9 2.9 2.9 2.9 2.9 2.9 2.9 2.9 2.9 3.8
 | VEH 0.1
0.1
0.1
0.1
0.1
0.2
0.2
0.2
0.2
0.2
0.2
0.2
0.2
0.2
0.2 | VEC V 0.5 0.5 0.5 0.5 0.5 0.5 0.5 0.5 0.5 0.5 1.1 1.1 1.1 1.1 1.1 1.1 1.6 1.6 1.6 1.6 1.6 1.6 1.6 0.5 0.5 0.5 0.5 0.5 21 0.5 221 0.1 0.1 0.1 0.1 0.1 0.2 0.2 | VHC 44
0.4
0.4
0.4
0.4
0.4
0.4
0.4
0
 | H LE 0.6 0.6 0.6 0.6 1.2 1.2 1.2 1.2 1.2 1.7 1.7 1.7 1.7 1.7 1.7 1.7 1.2 1.2 1.2 1.2 1.2 1.7 1.7 1.7 1.2 1.2 1.2 1.2 1.2 1.2 1.2 1.2 1.2 1.2 1.2 1.2 1.2 1.2 1.2 1.2 1.2 1.2 1.2 1.2 1.2 1.2 1.2 1.2 1.2 1.2 1.2 1.2 2.5 2.5 2.5 2.5 2.5 2.5 | C L L L L L L L L L L L L L L L L L L L | HC E 1.0 1.0 1.0 1.0 1.0 1.0 1.0 1.0 1.0 1.0 | HC 0.5
0.5
0.5
0.5
0.5
0.5
0.5
0.5
0.5
0.5 | WLEH 0.6
0.6
0.6
0.6
0.6
0.6
0.6
0.6
0.6
0.6
 | MULEC 1.1 1.1 1.1 1.1 1.1 1.1 1.1 1.1 1.1 1. | WUHC
100
100
100
100
100
100
100
10 | WEHC
0.5
0.5
0.5
0.5
0.5
0.5
0.5
0.5
0.5
0.5 | EHC WEEHC 11 11 11 11 11 11 13 1 14 1 15 2 23 2 23 2 23 2 23 2 23 2 34 3 34 3 34 3 34 3 34 3 34 3 34 3 34 3 34 3 34 3 34 3 35 2 23 2 23 2 23 2 31 3 31 3 4 3 4 3 54 6 58 6 |
| 100
1
1
1
1
2
3
4
4
5
6
6
7
7
8
9
100
111
122
133
144
155
166
7
7
8
9
100
111
122
133
144
155
166
177
8
9
100
101
112
122
133
144
155
122
133
144
155
122
133
144
145
155
122
123
133
144
145
155
122
123
134
145
145
156
157
157
157
157
157
157
157
157 | 243,779 1 Baseline Baseline Baseline Baseline Baseline Baseline Baseline Baseline Comparison Compar | per day p
667.9
667.9
2
4
0
0
0
0
0
0
0
0
0
0
0
0
0 | ier hour 27.83
27.83
3
4
5
5
5
5
5
5
5
5
5
5
5
5
5 | 278
4
4
0.1
1
0.1
0.1
0.1
0.1
0.1
0.1
0.1
0.1
0 | 5 00
000 0000 | 6 V
V 0.4
0.4
0.4
0.4
0.8
0.8
0.8
0.8
0.8
0.8
0.8
0.8
 | VL WL W
0.5
0.5
0.5
0.5
0.5
0.5
0.5
0.5 | re W 0.1 0.1 0.1 0.1 0.1 0.1 0.1 0.1 0.1 0.1 0.1 0.1 0.1 0.1 0.1 0.1 0.2 0.2 0.2 0.2 0.2 0.2 0.2 0.2 0.2 0.2 0.2 0.2 0.2 0.2 0.1 0.1 0.1 0.1 0.2 0.2 0.2 0.2 | WH W 0.0 0.0 0.1 0.1 0.1 0.1 0.1 0.1 0.2 0.2
 | Image: region of the second | 0.6 0.6 0.6 0.6 0.6 0.6 1.2 1.2 1.2 1.7 1.7 1.7 1.7 1.7 1.7 1.7 1.7 1.7 2.2 2.5 2.5 2.5 2.5 5.1 5.1 | 4 0.5 0.5 0.5 0.5 0.5 0.5 0.5 0.5 0.5 0.5 0.5 1.0 1.0 1.0 1.0 1.5 1.5 1.5 1.5 1.5 1.5 1.5 0.5 0.5 0.5 0.5 0.5 1.0 0.0 1.0 0.5 0.5 0.5 2.5 2.5 2.5 2.5 2.5 2.5 2.5 5.1 5.1 5.1 | 100
100
100
100
200
200
200
200
200
200 | H 60 0.1 0.1 0.1 0.1 0.1 0.1 0.1 0.1 0.1 0.
 | C HC 0.5 0.5 0.5 0.5 0.5 0.5 0.5 0.5 1.0 1.0 1.0 1.0 1.0 1.0 1.5 1.5 1.5 1.5 1.5 1.5 1.0 0.0 0.0 0.5 0.5 0.5 0.5 0.5 0.5 0.5 0.5 0.5 0.5 0.5 0.6 0.0 0.0 0.0 0.0 0.0 0.0 0.0 | WEE 0.4 0 0.4 0.0 0.4 0.0 0.4 0.0 0.4 0.0 0.4 0.0 0.4 0.0 0.4 0.0 0.4 0.0 0.8 1.1 1.2 1.1 1.2 1.1 1.2 1.1 1.2 1.1 1.2 1.1 1.2 1.1 1.2 1.1 1.2 1.1 1.2 1.1 1.2 1.1 1.4 0.8 0.4 0.0 0.4 0.0 0.4 0.0 0.4 0.0 0.0 2.2 0.0 2.2 0.0 2.2 0.0 2.2 0.0 2.2 0.0 2.2 0.0 2.2 0.0 2.2 | WH WH 5 0.5 6 0.5 5 0.5 6 0.5 6 0.5 7 11 2 1.1 2
1.1 2 1.1 2 1.1 2 1.1 2 <td< th=""><th>WIC V 100 10 100 10 100 10 100 10 110 11 211 21 211 21 311 31 311 31 311 31 311 31 211 21 211 21 211 21 211 21 211 21 211 21 212 21 214 21 215 21 216 21 217 21 218 21 219 21 210 21 211 21 212 21 213 21 214 21 215 21 216 21 217 21 218 21 <</th><th>VEH W 0.1 0.1 0.1 0.1 0.1 0.1 0.1 0.1 0.2 0.2 0.2 0.2 0.2 0.2 0.2 0.2 0.2 0.2 0.2 0.2 0.2 0.2 0.2 0.2 0.2 0.2 0.2 0.2 0.1 0.1 0.1 0.1 0.1 0.1 0.1 0.1 0.1 0.1 0.1 0.1 0.1 0.1</th><th>VEC V 0.5 0.5 0.5 0.5 0.5 0.5 0.5 0.5 1.1 1.1 1.1 1.6 1.6 1.6 1.6 1.6 1.6 0.5 0.5 0.5 0.5 0.5 0.5 0.5 0.5 0.5 0.5 0.5 0.5 0.5 0.5 0.5 0.1 0.1 0.1 0.1 0.2 0.2</th><th>VHC 44
0.4
0.4
0.4
0.4
0.4
0.4
0.4
0</th><th>H 0.6
0.6
0.6
0.6
12
12
12
12
12
12
12
12
12
12
12
12
12</th><th>C L L L L L L L L L L L L L L L L L L L</th><th>HC E E E E E E E E E E E E E E E E E E E</th><th>HC 0.5
0.5
0.5
0.5
0.5
0.5
0.5
0.5
0.5
0.5</th><th>WIEH 0.6
0.6
0.6
0.6
0.6
0.6
0.6
0.6
0.6
0.6</th><th>NULEC 1.1 1.1 1.1 1.1 1.1 1.1 1.1 1.1 1.1 1.1 1.1 1.1 1.1 1.1 1.1 1.1 1.1 1.1 1.1 1.1 1.1 1.1 1.1 3.4 3.4 3.4 3.4 3.4 3.4 3.4 3.4 3.4 3.4 3.4 3.4 3.4 3.4 3.4 3.4 3.4 3.4 3.4 3.4 3.4 3.4 3.4 3.4 3.4 3.4 3.4 3.4 3.4 3.4 3.4 3.4 3.4 3.4 3.4 3.4 3.6 3.0 3.0 3.0 3.0 3.0 3.0</th><th>WUHC
100
100
100
100
100
100
100
10</th><th>WEHC 0.5 0.5 0.5 0.5 0.5 0.5 0.5 0.5 0.5 0.5</th><th>EHC WEEHC 11 11 11 11 11 11 13 1 14 1 15 2 23 2 23 2 23 2 23 2 23 2 34 3 34 3 34 3 34 3 34 3 34 3 34 3 33 4 33 34 33 34 33 34 33 34 31 3 23 2 23 2 31 3 32 2 31 3 29 33 29 3 29 3 29 3 29 3</th></td<> | WIC V 100 10 100 10 100 10 100 10 110 11 211 21 211 21 311 31 311 31 311 31 311 31 211 21 211 21 211 21 211 21 211 21 211 21 212 21 214 21 215 21 216 21 217 21 218 21 219 21 210 21 211 21 212 21 213 21 214 21 215 21 216 21 217 21 218 21 <
 | VEH W 0.1 0.1 0.1 0.1 0.1 0.1 0.1 0.1 0.2 0.2 0.2 0.2 0.2 0.2 0.2 0.2 0.2 0.2 0.2 0.2 0.2 0.2 0.2 0.2 0.2 0.2 0.2 0.2 0.1 0.1 0.1 0.1 0.1 0.1 0.1 0.1 0.1 0.1 0.1 0.1 0.1 0.1 | VEC V 0.5 0.5 0.5 0.5 0.5 0.5 0.5 0.5 1.1 1.1 1.1 1.6 1.6 1.6 1.6 1.6 1.6 0.5 0.5 0.5 0.5 0.5 0.5 0.5 0.5 0.5 0.5 0.5 0.5 0.5 0.5 0.5 0.1 0.1 0.1 0.1 0.2 0.2 | VHC 44
0.4
0.4
0.4
0.4
0.4
0.4
0.4
0
 | H 0.6
0.6
0.6
0.6
12
12
12
12
12
12
12
12
12
12
12
12
12 | C L L L L L L L L L L L L L L L L L L L | HC E E E E E E E E E E E E E E E E E E E
 | HC 0.5
0.5
0.5
0.5
0.5
0.5
0.5
0.5
0.5
0.5 | WIEH 0.6
0.6
0.6
0.6
0.6
0.6
0.6
0.6
0.6
0.6 | NULEC 1.1 1.1 1.1 1.1 1.1 1.1 1.1 1.1 1.1 1.1 1.1 1.1 1.1 1.1 1.1 1.1 1.1 1.1 1.1 1.1 1.1 1.1 1.1 3.4 3.4 3.4 3.4 3.4 3.4 3.4 3.4 3.4 3.4 3.4 3.4 3.4 3.4 3.4 3.4 3.4 3.4 3.4 3.4 3.4 3.4 3.4 3.4 3.4 3.4 3.4 3.4 3.4 3.4 3.4 3.4 3.4 3.4 3.4 3.4 3.6 3.0 3.0 3.0 3.0 3.0 3.0 | WUHC
100
100
100
100
100
100
100
10 | WEHC 0.5 0.5 0.5 0.5 0.5 0.5 0.5 0.5 0.5 0.5 | EHC WEEHC 11 11 11 11 11 11 13 1 14 1 15 2 23 2 23 2 23 2 23 2 23 2 34 3 34 3 34 3 34 3 34 3 34 3 34 3 33 4 33 34 33 34 33 34 33 34 31 3 23 2 23 2 31 3 32 2 31 3 29 33 29 3 29 3 29 3 29 3 |
| 100
1
1
1
1
2
3
4
4
5
6
6
7
7
8
9
9
100
111
122
13
144
15
16
17
18
19
200
201
122
23
24
21
11
12
13
14
14
15
16
11
12
13
14
14
15
16
16
17
18
18
19
100
101
11
12
13
14
14
15
16
16
17
17
18
19
100
101
11
12
12
13
14
14
15
16
17
17
18
19
20
20
20
21
17
18
19
20
20
21
12
22
23
24
24
11
11
12
25
26
27
10
10
11
12
22
23
24
24
11
11
12
25
26
10
11
12
22
23
24
4
11
11
12
25
26
26
11
11
12
27
26
26
27
18
27
26
26
27
18
27
26
26
27
27
27
26
26
27
27
27
27
27
27
27
27
27
27 | 243,779 1 Baseline 1 B | per day p (
667.9)
667.9)
2 2 2
2 0
0 0
0 0
0 0
0 0
0 0
0 | ier hour ier hour 27.83 3 3 4 6 0.5 0.5 0.5 0.5 0.5 0.5 0.5 0.5 0.5 0.5 0.5 0.5 0.5 0.5 0.5 0.5 0.5 1.0 1.0 0.1 0.5 1.5 1.5 1.5 1.5 1.5 1.5 1.6 0.0 0.0 0.0 0.0 0.0 0.0 0.0 0.0 0.0 0.0 0.0 0.0 0.0 0.0 0.0 0.0 0.0 0.0 0.0 0.0 0.0 0.0 0.0 0.0 0.0 0.0 0.2 2.5 2.5 2.5 2.5 2.5 0.5 1.1 1.1 | 278 4 4 4 4 0.1 0.1 0.1 0.1 0.1 0.1 0.1 0.1 0.1 0.1 | 5
0
0
0
0
0
0
0
0
0
0
0
0
0 | 6
4
4
4
4
4
4
4
4
4
4
4
4
4
 | VL WL WA
0.5
0.5
0.5
0.5
0.5
0.5
0.5
0.5 | re W 0.1 0.1 0.1 0.1 0.1 0.1 0.1 0.1 0.1 0.1 0.1 0.1 0.1 0.1 0.2 0.2 0.2 0.2 0.2 0.2 0.2 0.2 0.2 0.2 0.2 0.2 0.2 0.2 0.1 0.1 0.1 0.1 0.1 0.1 0.1 0.1 0.2 0.2 0.2 0.2 | WH W 0.0 0.0 0.1 0.1 0.2 0.2 0.2 0.2
 | Image: region of the second | U U 0.6 0.6 0.6 0.6 0.6 1.2 1.2 1.2 1.2 1.2 1.7 1.7 1.7 1.7 1.7 1.7 1.7 2.2 2.2 2.5 2.5 5.1 5.1 5.1 5.1 5.1 | 4 0.0 0.5 0.5 0.5 0.5 0.5 0.5 0.5 0.5 1.0 1.0 1.0 1.0 1.0 1.5 1.5 1.5 1.5 1.5 1.5 0.5 0.5 0.5 0.5 0.5 1.0 1.0 0.0 0.5 0.5 0.5 1.2 2.5 2.5 2.5 2.5 5.1 5.1 5.1 5.1 5.1 | 100
100
100
100
200
200
200
200
200
200 | H 0.1
0.1
0.1
0.1
0.1
0.1
0.1
0.1
0.1
0.1
 | C HC 0.5 0.5 0.5 0.5 0.5 0.5 0.5 0.5 0.5 0.5 1.0 1.0 1.0 1.5 1.5 1.5 1.6 0.5 0.5 0.5 1.5 1.5 1.6 0.5 0.5 0.5 1.5 1.5 1.6 0.5 0.5 0.5 1.5 1.6 0.0 0.5 0.5 0.5 1.5 0.5 1.6 0.5 0.5 0.5 0.6 0.0 0.0 0.0 | UNLE Interface 0.4 0.4 0.0 0.4 0.0 0.4 0.0 0.4 0.0 0.4 0.0 0.4 0.0 0.8 1.0 0.8 0.1 0.8 1.1 1.1 1.2 1.1 1.2 1.2 1.1 1.2 1.1 1.2 1.1 1.2 1.1 1.2 1.1 1.2 1.1 1.2 1.1 1.2 1.1 1.2 1.1 1.2 1.1 1.2 1.1 1.2 1.1 1.2 1.1 1.2 1.1 1.2 1.1 1.2 1.1 1.2 1.1 1.2 1.1 1.2 1.1 1.2 1.1 1.2 1.1 1.2 1.1 1.3 1.2 1.1 1.2 1.4 1.0 1.2 1.1 1.4 <t< th=""><th>WLH 5 0.5 5 0.5 5 0.5 5 0.5 5 0.5 5 0.5 5 0.5 5 0.5 5 0.5 6 0.5 7 1.1 2 1.1 2 1.1 2 1.1 2 1.1 2 1.1 2 1.1 2 1.1 2 1.1 2 1.1 2 1.1 2 1.1 2 1.1 2 1.1 2 1.1 2 1.1 3 1.6 4 0.5 5 0.5 5 2.6 5 2.6 5 2.6 5 2.6 5 2.6 <th>WIC V 10 10 10 10 10 10 10 10 11 11 21 1 21 1 21 1 21 1 31 31 331 31 311 31 <t< th=""><th>VEH 01
0.1
0.1
0.1
0.1
0.2
0.2
0.2
0.2
0.2
0.2
0.2
0.2
0.2
0.2</th><th>VEC V 0.5 0.5 0.5 0.5 0.5 0.5 0.5 0.5 0.5 0.5 1.1 1.1 0.1 0.1 0.1 0.1 0.2 0.2 0.2 0.2</th><th>VHC 44
0.4
0.4
0.4
0.4
0.4
0.4
0.4
0.4
0.4
0</th><th>H 0.6
0.6
0.6
0.6
12
12
12
12
12
12
12
12
17
17
17
17
17
17
17
17
17
17
17
17
17</th><th>C </th><th>HC E E E E 28 28 28 28 28 56 6 56 56 56 56 56 56 56 56 56 56 56 5</th><th>HC 0.5
0.5
0.5
0.5
0.5
0.5
0.5
0.5
0.5
0.5</th><th>WUEH 1
0.6
0.6
0.6
0.6
0.6
0.6
0.6
0.6
0.6
1.2
1.2
1.2
1.2
1.2
1.2
1.2
1.2
1.2
1.2</th><th>MULEC 1.1 1 1.1 1.1 1.1 1.1 1.1 1.1 1.1 1.1</th><th>WUHC
100
100
100
100
100
100
100
10</th><th>WEHC
0.5
0.5
0.5
0.5
0.5
0.5
0.5
0.5</th><th>EHC WEEHC 11 1.1 1.1 1.1 1.1 1.1 1.1 1.1 1.1 1.1 1.1 1.1 1.1 1.1 1.1 1.1 1.2.3 2.2 2.3 2.2 2.3 2.2 3.4 3.3 3.4 3.3 3.4 3.3 2.3 2.2 2.3 2.2 2.3 2.3 2.3 2.2 2.3 2.3 2.3 2.2 2.3 2.2 2.3 2.2 2.3 2.2 2.3 2.2 2.3 2.2 2.3 2.2 2.3 2.2 3.1 1.1 1.1 1.1 1.1 1.1 1.1 1.1 1.1 1.1 1.1</th></t<></th></th></t<>
 | WLH 5 0.5 5 0.5 5 0.5 5 0.5 5 0.5 5 0.5 5 0.5 5 0.5 5 0.5 6 0.5 7 1.1 2 1.1 2 1.1 2 1.1 2 1.1 2 1.1 2 1.1 2 1.1 2 1.1 2 1.1 2 1.1 2 1.1 2 1.1 2 1.1 2 1.1 2 1.1 3 1.6 4 0.5 5 0.5 5 2.6 5 2.6 5 2.6 5 2.6 5 2.6 <th>WIC V 10 10 10 10 10 10 10 10 11 11 21 1 21 1 21 1 21 1 31 31 331 31 311 31 <t< th=""><th>VEH 01
0.1
0.1
0.1
0.1
0.2
0.2
0.2
0.2
0.2
0.2
0.2
0.2
0.2
0.2</th><th>VEC V 0.5 0.5 0.5 0.5 0.5 0.5 0.5 0.5 0.5 0.5 1.1 1.1 0.1 0.1 0.1 0.1 0.2 0.2 0.2 0.2</th><th>VHC 44
0.4
0.4
0.4
0.4
0.4
0.4
0.4
0.4
0.4
0</th><th>H 0.6
0.6
0.6
0.6
12
12
12
12
12
12
12
12
17
17
17
17
17
17
17
17
17
17
17
17
17</th><th>C </th><th>HC E E E E 28 28 28 28 28 56 6 56 56 56 56 56 56 56 56 56 56 56 5</th><th>HC 0.5
0.5
0.5
0.5
0.5
0.5
0.5
0.5
0.5
0.5</th><th>WUEH 1
0.6
0.6
0.6
0.6
0.6
0.6
0.6
0.6
0.6
1.2
1.2
1.2
1.2
1.2
1.2
1.2
1.2
1.2
1.2</th><th>MULEC 1.1 1 1.1 1.1 1.1 1.1 1.1 1.1 1.1 1.1</th><th>WUHC
100
100
100
100
100
100
100
10</th><th>WEHC
0.5
0.5
0.5
0.5
0.5
0.5
0.5
0.5</th><th>EHC WEEHC 11 1.1 1.1 1.1 1.1 1.1 1.1 1.1 1.1 1.1 1.1 1.1 1.1 1.1 1.1 1.1 1.2.3 2.2 2.3 2.2 2.3 2.2 3.4 3.3 3.4 3.3 3.4 3.3 2.3 2.2 2.3 2.2 2.3 2.3 2.3 2.2 2.3 2.3 2.3 2.2 2.3 2.2 2.3 2.2 2.3 2.2 2.3 2.2 2.3 2.2 2.3 2.2 2.3 2.2 3.1 1.1 1.1 1.1 1.1 1.1 1.1 1.1 1.1 1.1 1.1</th></t<></th> | WIC V 10 10 10 10 10 10 10 10 11 11 21 1 21 1 21 1 21 1 31 31 331 31 311 31 <t< th=""><th>VEH 01
0.1
0.1
0.1
0.1
0.2
0.2
0.2
0.2
0.2
0.2
0.2
0.2
0.2
0.2</th><th>VEC V 0.5 0.5 0.5 0.5 0.5 0.5 0.5 0.5 0.5 0.5 1.1 1.1 0.1 0.1 0.1 0.1 0.2 0.2 0.2 0.2</th><th>VHC 44
0.4
0.4
0.4
0.4
0.4
0.4
0.4
0.4
0.4
0</th><th>H 0.6
0.6
0.6
0.6
12
12
12
12
12
12
12
12
17
17
17
17
17
17
17
17
17
17
17
17
17</th><th>C </th><th>HC E E E E 28 28 28 28 28 56 6 56 56 56 56 56 56 56 56 56 56 56 5</th><th>HC 0.5
0.5
0.5
0.5
0.5
0.5
0.5
0.5
0.5
0.5</th><th>WUEH 1
0.6
0.6
0.6
0.6
0.6
0.6
0.6
0.6
0.6
1.2
1.2
1.2
1.2
1.2
1.2
1.2
1.2
1.2
1.2</th><th>MULEC 1.1 1 1.1 1.1 1.1 1.1 1.1 1.1 1.1 1.1</th><th>WUHC
100
100
100
100
100
100
100
10</th><th>WEHC
0.5
0.5
0.5
0.5
0.5
0.5
0.5
0.5</th><th>EHC WEEHC 11 1.1 1.1 1.1 1.1 1.1 1.1
1.1 1.1 1.1 1.1 1.1 1.1 1.1 1.1 1.1 1.2.3 2.2 2.3 2.2 2.3 2.2 3.4 3.3 3.4 3.3 3.4 3.3 2.3 2.2 2.3 2.2 2.3 2.3 2.3 2.2 2.3 2.3 2.3 2.2 2.3 2.2 2.3 2.2 2.3 2.2 2.3 2.2 2.3 2.2 2.3 2.2 2.3 2.2 3.1 1.1 1.1 1.1 1.1 1.1 1.1 1.1 1.1 1.1 1.1</th></t<> | VEH 01
0.1
0.1
0.1
0.1
0.2
0.2
0.2
0.2
0.2
0.2
0.2
0.2
0.2
0.2 | VEC V 0.5 0.5 0.5 0.5 0.5 0.5 0.5 0.5 0.5 0.5 1.1 1.1 1.1 1.1 1.1 1.1 1.1
1.1 1.1 1.1 1.1 1.1 1.1 1.1 1.1 1.1 1.1 1.1 1.1 1.1 1.1 1.1 1.1 1.1 1.1 1.1 1.1 1.1 1.1 1.1 1.1 1.1 1.1 1.1 1.1 1.1 1.1 1.1 1.1 1.1 1.1 1.1 1.1 1.1 0.1 0.1 0.1 0.1 0.2 0.2 0.2 0.2 | VHC 44
0.4
0.4
0.4
0.4
0.4
0.4
0.4
0.4
0.4
0 | H 0.6
0.6
0.6
0.6
12
12
12
12
12
12
12
12
17
17
17
17
17
17
17
17
17
17
17
17
17 | C | HC E E E E 28 28 28 28 28 56 6 56 56 56 56 56 56 56 56 56 56 56 5
 | HC 0.5
0.5
0.5
0.5
0.5
0.5
0.5
0.5
0.5
0.5 | WUEH 1
0.6
0.6
0.6
0.6
0.6
0.6
0.6
0.6
0.6
1.2
1.2
1.2
1.2
1.2
1.2
1.2
1.2
1.2
1.2 | MULEC 1.1 1 1.1 1.1 1.1 1.1 1.1 1.1 1.1 1.1 | WUHC
100
100
100
100
100
100
100
10 | WEHC
0.5
0.5
0.5
0.5
0.5
0.5
0.5
0.5 | EHC WEEHC 11 1.1 1.1 1.1 1.1 1.1 1.1 1.1 1.1 1.1 1.1 1.1 1.1 1.1 1.1 1.1 1.2.3 2.2 2.3 2.2 2.3 2.2 3.4 3.3 3.4 3.3 3.4 3.3 2.3 2.2 2.3 2.2 2.3 2.3 2.3 2.2 2.3 2.3 2.3 2.2 2.3 2.2 2.3 2.2 2.3 2.2 2.3 2.2 2.3 2.2 2.3 2.2 2.3 2.2 3.1 1.1 1.1 1.1 1.1 1.1 1.1 1.1 1.1 1.1 1.1 |
| 100
1
1
1
1
2
3
4
4
5
6
6
7
7
8
9
100
111
122
13
144
15
16
17
18
19
200
201
122
23
24
11
12
13
14
15
16
17
18
19
10
10
11
12
13
14
14
15
16
17
18
18
19
10
10
11
12
12
13
14
14
15
16
17
18
18
19
10
10
11
12
12
12
12
12
12
12
12
12 | 243,779 1 Baseline 1 B | per day p (
667.9)
667.9)
2 | ier hour 1
2783
3
4
5
5
5
5
5
5
5
5
5
5
5
5
5
5
5
5
5 | 278 4 4 4 4 1 0.1 0.1 0.1 0.1 0.1 0.1 0.1 0.1 0.1 0 | 5
VH 0
0
0
0
0
0
0
0
0
0
0
0
0
0 | 6
4
4
4
4
4
4
4
4
4
4
4
4
4
 | VL WL WA CONTROLLED WA CONTROLLED WA CONTROLLED WASHINGTON CONTROL CONTROLLED WASHINGTON CONTROL CONTROL CONTROL CONTROL CONTROL CON | FE W 0.1 0.1 0.1 0.1 0.1 0.1 0.1 0.1 0.1 0.1 0.2 0.2 0.2 0.2 0.2 0.2 0.2 0.2 0.2 0.2 0.2 0.2 0.2 0.2 0.2 0.2 0.2 0.2 0.1 0.1 0.1 0.1 0.1 0.1 0.1 0.1 0.1 0.1 0.1 0.1 0.1 0.1 0.1 0.1 0.1 0.1 0.2 0.2 0.2 0.2 | VH WH 0.0
0.0
0.0
0.0
0.0
0.0
0.0
0.0
0.0
0.0
 | Image: constraint of the second sec | U U 0.66 0.66 0.6 0.66 1.2 1.2 1.2 1.2 1.2 1.2 1.7 1.7 1.7 1.7 1.7 2.2 1.2 2.2 2.5 2.5 2.5 2.5 2.5 5.1 5.1 5.1 7.6 7.6 | 4 0.5 0.5 0.5 0.5 0.5 0.5 0.5 0.5 0.5 0.5 0.5 0.5 0.5 1.0 0 1.5 1.5 1.5 1.5 1.0 0.5 0.5 0.5 1.0 0.5 0.5 0.5 1.0 0.5 0.5 0.5 1.0 0.5 1.0 0.5 1.0 0.5 1.0 0.5 1.0 0.5 1.0 0.5 1.0 0.5 1.0 0.5 1.0 0.5 2.5 2.5 2.5 1.5 5.1 5.1 5.1 7.6 | 100 101 101 101 101 102 103 103 100 | H 0.1
0.1
0.1
0.1
0.1
0.1
0.1
0.1
0.1
0.1 | C 65
05
05
05
05
05
10
10
10
10
15
15
15
15
15
15
15
15
15
15
 | WHE WHE 0.4 0.4 0.0 0.4 0.0 0.4 0.0 0.4 0.0 0.4 0.0 0.4 0.0 0.8 1.1 0.8 0.1 0.8 1.1 1.2 1.1 1.2 1.1 1.2 1.1 1.2 1.1 1.2 1.1 1.2 1.1 0.8 1.1 0.8 1.1 0.8 1.1 0.8 1.1 0.8 1.1 0.8 1.1 0.8 1.1 0.8 1.1 0.8 1.1 0.8 1.1 0.8 1.1 0.8 1.1 0.8 1.1 0.8 1.1 0.8 1.1 0.1 0.0 0.1 0.0 0.1 0.1 0.1 0.1 0.0 0.1 0.1 0.1 0.1 | WH WH 5 0.5 5 0.5 5 0.5 6 0.5 6 0.5 7 1.1 2 1.1 3 2.6 5 2.6 5 2.6 5 2.6 2 <t< th=""><th>WIC V 100 10 10 10 10 10 10 12 11 2.11 2.11 2.11 3.11 3.11 3.11
3.11<!--</th--><th>VEH W 0.1 0.1 0.1 0.1 0.1 0.1 0.1 0.1 0.1 0.2 0.2 0.2 0.2 0.2 0.2 0.2 0.2 0.2 0.2 0.2 0.2 0.2 0.2 0.2 0.2 0.2 0.2 0.2 0.2 0.2 0.1 0.1 0.1 0.1 0.1 0.1 0.1 0.1 0.1 0.1 0.1 0.1 0.1 0.1 0.1 0.1 0.2 0.2 0.2 0.2 0.2 0.2 0.2 0.2 0.2 0.2 0.2 0.2</th><th>rec v 0.5 0.5 0.5 0.5 0.5 0.5 1.1 1.1 1.1 1.1 1.1 1.1 1.6 1.6 1.6 1.6 1.6 1.6 1.6 0.5 0.5 0.5 0.1 0.1 0.1 0.1 0.1 0.1 0.1 0.1 0.1 0.1 0.1 0.1 0.1 0.1 0.1 0.1 0.2 0.2 0.2 0.2 0.3 3.3</th><th>VHC 44
0.4
0.4
0.4
0.4
0.4
0.4
0.4
0.8
0.8
0.8
0.8
0.8
0.8
0.8
0.8
0.8
0.8</th><th>H 0.6
0.6
0.6
0.6
12
12
12
12
12
17
17
17
17
17
17
17
17
17
17
17
17
17</th><th>C L L L L L L L L L L L L L L L L L L L</th><th>HC E E E E E E E E E E E E E E E E E E E</th><th>HC 0.0
0.5
0.5
0.5
0.5
0.5
0.5
0.5
0.5
0.5</th><th>VALEH V 0.6 0.6 0.6 0.6 0.6 1.2 1.2 1.2 1.2 1.2 1.2 1.2 1.2 1.2 1.2 1.2 1.2 1.2 1.2 1.2 1.8 1.8 1.8 1.8 1.8 1.8 1.8 2.6 0.6 0.6 0.6 0.6 0.6 0.6 0.6 0.6 0.6 0.6 0.6 0.6 0.6 0.6 0.6 0.6 0.6 0.6 0.6 0.6 0.6 0.6 0.6 0.6 0.6 0.6 0.6 0.6 0.6 0.6 0.6 0.6 0.6 0.6 0.7 0.2 0.7</th><th>NULEC 1.11 1.1 1.1 1.1 1.1 1.1 1.1 1.1 1.1 1.1 1.1 1.1 1.1 1.1 1.1 1.1 1.1 1.1 1.1 1.3 3.4 3.4 3.4 3.4 3.4 3.4 3.4 3.4 3.4 3.4 3.4 3.4 3.4 3.4 3.4 3.4 3.4 3.4 3.4 3.4 3.4 3.4 3.4 3.4 3.5 3.6 3.6 3.7 3.7 3.7 3.7 3.8 4.7 3.7 3.8 4.8 4.9 4.9 4.9 4.9 4.9 4.9 4.9</th><th>WUHC
100
10
10
10
10
10
10
10
10
1</th><th>WEHC 0.5
0.5
0.5
0.5
0.5
0.5
0.5
0.5
0.5
0.5</th><th>EHC WEEHC 11 1.1 1.1 1.1 1.1 1.1 1.1 1.1 1.1 1.1 1.1 1.1 1.1 1.1 1.2 3 2.3 2.2 2.3 2.2 3.4 3.3 3.4 3.3 3.4 3.3 2.3 2.2 2.3 2.2 2.3 2.2 2.3 2.3 2.3 2.2 2.3 2.2 2.3 2.2 2.3 2.2 2.3 2.2 2.3 2.2 2.3 2.2 2.3 2.2 2.3 2.2 2.3 2.2 3.1 1 1.1 1.1 1.1 1.1 1.1 1.1 1.1 1.1 2.9</th></th></t<> | WIC V 100 10 10 10 10 10 10 12 11 2.11 2.11 2.11 3.11 3.11 </th <th>VEH W 0.1 0.1 0.1 0.1 0.1 0.1 0.1 0.1 0.1 0.2 0.2 0.2 0.2 0.2 0.2 0.2 0.2 0.2 0.2 0.2 0.2 0.2 0.2 0.2 0.2 0.2 0.2 0.2 0.2 0.2 0.1 0.1 0.1 0.1 0.1 0.1 0.1 0.1 0.1 0.1 0.1 0.1 0.1 0.1 0.1 0.1 0.2 0.2 0.2 0.2 0.2 0.2 0.2 0.2 0.2 0.2 0.2 0.2</th> <th>rec v 0.5 0.5 0.5 0.5 0.5 0.5 1.1 1.1 1.1 1.1 1.1 1.1 1.6 1.6 1.6 1.6 1.6 1.6 1.6 0.5 0.5 0.5 0.1 0.1 0.1 0.1 0.1 0.1 0.1 0.1 0.1 0.1 0.1 0.1 0.1 0.1 0.1 0.1 0.2 0.2 0.2 0.2 0.3 3.3</th> <th>VHC 44
0.4
0.4
0.4
0.4
0.4
0.4
0.4
0.8
0.8
0.8
0.8
0.8
0.8
0.8
0.8
0.8
0.8</th> <th>H 0.6
0.6
0.6
0.6
12
12
12
12
12
17
17
17
17
17
17
17
17
17
17
17
17
17</th> <th>C L L L L L L L L L L L L L L L L L L L</th> <th>HC E E E E E E E E E E E E E E E E E E E</th> <th>HC 0.0
0.5
0.5
0.5
0.5
0.5
0.5
0.5
0.5
0.5</th> <th>VALEH V 0.6 0.6 0.6 0.6 0.6 1.2 1.2 1.2 1.2 1.2 1.2 1.2 1.2 1.2 1.2 1.2 1.2 1.2 1.2 1.2 1.8 1.8 1.8 1.8 1.8 1.8 1.8 2.6 0.6 0.6 0.6 0.6 0.6 0.6 0.6 0.6 0.6 0.6 0.6 0.6 0.6 0.6 0.6 0.6 0.6 0.6 0.6 0.6 0.6 0.6 0.6 0.6 0.6 0.6 0.6 0.6 0.6 0.6 0.6 0.6 0.6 0.6 0.7 0.2 0.7</th> <th>NULEC 1.11 1.1 1.1 1.1 1.1 1.1 1.1 1.1 1.1 1.1 1.1 1.1 1.1 1.1 1.1 1.1 1.1 1.1 1.1 1.3 3.4 3.4 3.4 3.4 3.4 3.4 3.4 3.4 3.4 3.4 3.4 3.4 3.4 3.4 3.4 3.4 3.4 3.4 3.4 3.4 3.4 3.4 3.4 3.4 3.5 3.6 3.6 3.7 3.7 3.7 3.7 3.8 4.7 3.7 3.8 4.8 4.9 4.9 4.9 4.9 4.9 4.9 4.9</th> <th>WUHC
100
10
10
10
10
10
10
10
10
1</th> <th>WEHC 0.5
0.5
0.5
0.5
0.5
0.5
0.5
0.5
0.5
0.5</th> <th>EHC WEEHC 11 1.1 1.1 1.1 1.1 1.1
 1.1 1.1 1.1 1.1 1.1 1.1 1.1 1.1 1.2 3 2.3 2.2 2.3 2.2 3.4 3.3 3.4 3.3 3.4 3.3 2.3 2.2 2.3 2.2 2.3 2.2 2.3 2.3 2.3 2.2 2.3 2.2 2.3 2.2 2.3 2.2 2.3 2.2 2.3 2.2 2.3 2.2 2.3 2.2 2.3 2.2 2.3 2.2 3.1 1 1.1 1.1 1.1 1.1 1.1 1.1 1.1 1.1 2.9</th> | VEH W 0.1 0.1 0.1 0.1 0.1 0.1 0.1 0.1 0.1 0.2 0.2 0.2 0.2 0.2 0.2 0.2 0.2 0.2 0.2 0.2 0.2 0.2 0.2 0.2 0.2 0.2 0.2 0.2 0.2 0.2 0.1 0.1 0.1 0.1 0.1 0.1 0.1 0.1 0.1 0.1 0.1 0.1 0.1 0.1 0.1 0.1 0.2 0.2 0.2 0.2 0.2 0.2 0.2 0.2 0.2 0.2 0.2 0.2 | rec v 0.5 0.5 0.5 0.5 0.5 0.5 1.1 1.1 1.1 1.1 1.1 1.1 1.6 1.6 1.6 1.6 1.6 1.6 1.6 0.5 0.5 0.5 0.1 0.1 0.1 0.1 0.1 0.1 0.1 0.1 0.1 0.1 0.1 0.1 0.1 0.1 0.1 0.1 0.2 0.2 0.2 0.2 0.3 3.3 | VHC 44
0.4
0.4
0.4
0.4
0.4
0.4
0.4
0.8
0.8
0.8
0.8
0.8
0.8
0.8
0.8
0.8
0.8
 | H 0.6
0.6
0.6
0.6
12
12
12
12
12
17
17
17
17
17
17
17
17
17
17
17
17
17 | C L L L L L L L L L L L L L L L L L L L | HC E E E E E E E E E E E E E E E E E E E | HC 0.0
0.5
0.5
0.5
0.5
0.5
0.5
0.5
0.5
0.5
 | VALEH V 0.6 0.6 0.6 0.6 0.6 1.2 1.2 1.2 1.2 1.2 1.2 1.2 1.2 1.2 1.2 1.2 1.2 1.2 1.2 1.2 1.8 1.8 1.8 1.8 1.8 1.8 1.8 2.6 0.6 0.6 0.6 0.6 0.6 0.6 0.6 0.6 0.6 0.6 0.6 0.6 0.6 0.6 0.6 0.6 0.6 0.6 0.6 0.6 0.6 0.6 0.6 0.6 0.6 0.6 0.6 0.6 0.6 0.6 0.6 0.6 0.6 0.6 0.7 0.2 0.7 | NULEC 1.11 1.1 1.1 1.1 1.1 1.1 1.1 1.1 1.1 1.1 1.1 1.1 1.1 1.1 1.1 1.1 1.1 1.1 1.1 1.3 3.4 3.4 3.4 3.4 3.4 3.4 3.4 3.4 3.4 3.4 3.4 3.4 3.4 3.4 3.4 3.4 3.4 3.4 3.4 3.4 3.4 3.4 3.4 3.4 3.5 3.6 3.6 3.7 3.7 3.7 3.7 3.8 4.7 3.7 3.8 4.8 4.9 4.9 4.9 4.9 4.9 4.9 4.9 | WUHC
100
10
10
10
10
10
10
10
10
1 | WEHC 0.5
0.5
0.5
0.5
0.5
0.5
0.5
0.5
0.5
0.5 | EHC WEEHC 11 1.1 1.1 1.1 1.1 1.1 1.1 1.1 1.1 1.1 1.1 1.1 1.1 1.1 1.2 3 2.3 2.2 2.3 2.2 3.4 3.3 3.4 3.3 3.4 3.3 2.3 2.2 2.3 2.2 2.3 2.2 2.3 2.3 2.3 2.2 2.3 2.2 2.3 2.2 2.3 2.2 2.3 2.2 2.3 2.2 2.3 2.2 2.3 2.2 2.3 2.2 2.3 2.2 3.1 1 1.1 1.1 1.1 1.1 1.1 1.1 1.1 1.1 2.9 |
| 100
1
1
1
1
2
3
4
4
5
6
6
7
7
8
9
100
111
122
133
144
165
166
7
7
8
9
100
211
112
133
144
155
166
177
8
9
9
100
211
112
222
233
244
111
111
122
133
144
155
122
133
144
145
155
122
123
134
145
145
145
145
145
145
145
14 | 243,775 1 Baseline 1 | per day p (
667.9 (
667.9 (
0 0 0 0 0 0 0 0 0 0 0 0 0 0 0 0 0 0 0 | ier hour 2788
2788
3
4
5
5
5
5
5
5
5
5
5
5
5
5
5
5
5
5
5
5 | 278
4
4
0.1
0.1
0.1
0.1
0.1
0.1
0.1
0.1
0.1
0.1 | 5
VH C
000
000
000
000
000
000
000
0 | 6
7
7
7
7
7
7
7
7
7
7
7
7
7
 | VL VI
0.5
0.5
0.5
0.5
0.5
0.5
0.5
0.5 | <i>F</i>E W 0.1 0.1 0.1 0.1 0.1 0.2 0.1 0.1 0.1 0.1 0.1 0.1 0.2 0.2 0.2 | WH W 0.0 0.0 0.0
 | Image: region of the second | U U 0.66 0.66 0.6 0.66 1.2 1.2 1.2 1.2 1.7 1.7 1.7 1.7 1.7 1.7 1.7 2.2 0.6 0.6 0.6 0.6 1.7 1.7 1.7 2.2 2.6 0.6 0.6 0.6 1.1 1.7 2.5 2.5 2.5 2.5 5.1 5.1 5.1 5.1 5.1 5.1 | 4 0.5 0.5 0.5 0.5 0.5 0.5 0.5 0.5 0.5 0.5 0.5 1.0 1.0 1.0 1.5 1.5 1.5 1.5 1.5 0.5 0.5 0.5 0.5 0.5 0.5 0.5 0.5 0.5 0.5 0.5 0.5 0.5 0.5 0.5 0.5 0.5 0.5 0.5 0.5 0.5 5.1 5.1 5.1 5.1 5.1 5.1 5.1 5.1 5.1 | 100 100 100 100 100 100 100 200 200 200 200 300 | H = 0.1
0.1
0.1
0.1
0.1
0.1
0.1
0.1
0.1
0.1
 | c 65 0.5 0.5 0.5 0.5 0.5 0.5 0.5 0.5 1.0 1.0 1.0 1.0 1.0 1.0 1.0 1.0 1.0 1.5 1.5 1.5 1.0 0.5 0.5 0.5 0.5 0.5 1.0 0.5 0.5 0.5 0.5 0.5 0.0 0.0 0.0 0.0 0.0 0.0 0.0 0.0 0.0 0.0 0.0 0.0 0.0 0.0 0.0 0.0 | WHE ONE 0.4 0.4 0.0 0.4 0.4 0.0 0.4 0.0 0.4 0.0 0.4 0.0 0.4 0.0 0.4 0.0 0.4 0.0 0.4 0.0 0.8 1.1 0.8 1.1 1.2 1.1 1.2 1.1 1.2 1.1 1.2 1.1 1.2 1.1 1.2 1.1 1.2 1.1 0.8 1.1 0.8 1.1 0.8 1.1 0.8 1.1 0.8 1.1 0.8 1.1 0.4 0.0 0.4 0.0 0.1 1.0 0.2 0.2 0.0 2.2 0.0 2.2 0.0 0.0 2.0 0.2 0.2 0.2 0.0 2.2 0.0 2.2 0.0 0.0 2.2 0.0 2.2 0.1 | WLH WLH 5 5 0.5 5 0.5 0.5 5 0.5 0.5 5 0.5 0.5 5
0.5 0.5 5 0.5 0.5 6 0.5 0.5 6 0.5 0.5 8 1.6 0.6 8 1.6 0.6 8 1.6 0.5 5 0.5 0.5 6 0.5 5 6 0.5 5 6 0.5 5 6 0.6 2.6 6 2.6 2.2 5 2.5 2.2 2 2.5 2.2 5 0.7 9 7 9 7.9 | WIC V 100 10 100 10 100 10 101 10 101 11 111 12 <
 | VEH 01
01
01
01
01
01
02
02
02
02
02
02
02
02
02
02
02
02
02 | VEC V 0.5 0.5 0.5 0.5 0.5 0.5 0.5 0.5 1.1 1.1 1.6 1.6 1.6 1.6 1.6 1.6 1.6 1.6 1.6 1.6 1.6 1.6 1.6 1.6 1.6 1.6 1.6 1.6 1.6 1.6 1.6 1.6 1.1 1.1 0.5 0.5 2.1 0.5 2.2 0.2 0.2 0.2 0.3 0.3
 | VHC 14
04
04
04
04
04
04
04
04
04
0 | H 0.6
0.6
0.6
12
12
12
12
17
17
17
17
17
17
17
17
17
17
17
17
17 | C L L L L L L L L L L L L L L L L L L L | HC E E E E E E E E E E E E E E E E E E E
 | HC 0.5
0.5
0.5
0.5
0.5
0.5
0.5
0.5
0.5
0.5 | VNLEH V 0.6 0.6 0.6 0.6 0.6 1.2 1.2 1.2 1.2 1.2 1.8 1.8 1.8 1.8 1.8 1.8 1.8 1.8 1.8 2 1.2 2.2 1.2 2.2 1.2 2.2 1.2 2.2 1.2 2.2 1.2 2.2 2.2 0.6 0.6 0.6 0.6 0.6 0.6 0.6 0.6 0.6 0.6 0.6 0.6 0.6 0.6 0.6 2.2 0.2 2.2 5.2 5.2 5.2 5.2 5.2 5.2 5.2 | MULEC 1.1 1.1 1.1 1.1 1.1 1.1 1.1 1.1 1.1 1. | WUHC
100
100
100
100
100
100
100
10 | WEHC
055
055
055
055
055
055
055
055
111
111 | EHC WEEHC 11 11 11 11 11 11 13 1 14 1 15 2 23 2 23 2 23 2 23 2 23 2 23 2 34 3 34 3 34 3 34 3 34 3 34 3 34 3 34 3 34 3 34 3 34 3 35 2 23 2 23 2 23 2 31 3 29 3 29 3 29 3 29 3 29 3 29 3 <t< th=""></t<> |
| 100
1
1
1
1
2
3
4
4
5
6
6
7
7
8
9
100
111
122
13
144
15
16
19
100
111
122
13
144
15
10
10
10
10
11
12
13
14
15
16
10
10
10
10
10
10
10
10
10
10 | 243,775 1 Baseline 1 B | per day p
27 3
27 4
27 4
2 | ter hour 2788 278 278 278 278 278 278 278 278 27 | 278 4 4 4 4 1 0.1 0.1 0.1 0.1 0.1 0.1 0.1 0.1 0.1 0 | 5 0 0 0 0 0 0 0 0 0 0 0 0 0 0 0 0 0 0 0 | 6 V
V V
0.4 0.4 0.4 0.4 0.4 0.4 0.4 0.4 0.4 0.4 | VL W
05
05
05
05
05
05
05
05
05
05
 | re W 0.1 0.1 0.1 0.1 0.1 0.1 0.1 0.1 0.1 0.2 0.2 0.2 0.2 0.2 0.2 0.2 0.2 0.2 0.2 0.2 0.2 0.2 0.2 0.2 0.2 0.2 0.2 0.2 0.1 0.1 0.1 0.1 0.1 0.1 0.1 0.1 0.2 0.2 0.2 0.2 0.2 0.2 0.2 0.2 0.2 0.2 0.2 0.2 0.2 0.2 0.2 0.2 0.2 0.2 | WH W 0.00 0.00 0.01 0.00 0.00
 | C LE 0.4 0.4 0.4 0.4 0.4 0.4 0.8 0.8 0.8 0.8 1.2 1.2 1.2 1.2 1.2 1.2 1.2 1.2 1.2 0.8 0.8 0.8 0.8 0.8 0.8 0.4 0.4 0.4 0.4 0.4 0.4 0.4 0.4 0.4 0.1 0.1 0.1 0.1 0.1 0.1 0.2 0.2 0.2 0.2 0.2 0.2 | U U 0.6 0.6 0.6 0.6 0.6 0.6 1.2 1.2 1.2 1.2 1.7 1.7 1.7 1.7 1.7 1.7 1.7 1.7 1.7 2.2 2.2 2.6 0.6 0.6 0.6 0.6 11 1.7 2.5 2.5 2.5 2.5 5.1 5.1 7.6 7.6 7.6 7.6 7.6 7.6 | H 0.5 0.5 0.5 0.5 0.5 0.5 0.5 0.5 0.5 0.5 0.5 0.5 1.0 1.0 1.0 1.0 1.5 1.5 1.5 1.5 1.5 1.0 0.0 0.5 0.5 0.5 0.5 1.0 0.0 0.5 0.5 1.2 2.5 2.5 5.1 5.1 5.1 5.1 5.1 5.1 5.1 5.1 5.1 5.1 5.1 5.1 5.1 5.1 5.1 5.1 7.6 7.6 7.6 | 100
100
100
100
200
200
200
200
200
200 | H 6 1 1 1 1 1 1 1 1 1 1 1 1 1 1 1 1 1 1
 | C BC 0.5 0.5 0.5 0.5 0.5 0.5 1.0 1.0 1.0 1.0 1.0 1.0 1.0 1.0 1.1 1.5 1.5 1.5 1.5 1.5 1.5 1.5 1.5 1.5 1.6 0.0 0.5 HC 0.0 0.0 0.0 0.0 0.0 0.0 0.0 0.0 0.0 0.0 0.0 0.0 0.0 0.0 0.0 0.0 0.0 0.0 0.0 0.0 | WHE Control 0.4 0.4 0.0 0.4 0.4 0.0 0.4 0.0 0.4 0.0 0.4 0.0 0.4 0.0 0.4 0.0 0.4 0.0 0.4 0.0 0.8 1.1 0.8 0.1 1.2 1.1 1.2 1.1 1.2 1.1 1.2 1.1 1.2 1.1 1.2 1.1 1.2 1.1 0.8 1.1 1.2 1.1 0.8 1.1 1.2 1.1 0.8 1.1 1.2 1.1 0.8 1.1 1.4 1.4 0.4 0.0 0.4 0.0 0.1 0.2 0.2 0.0 2.0 0.0 0.2 0.0 0.2 0.0 3.0 0.0 0.2 0.0 0.2 0.0 3.0 0.0 0.1 <td< th=""><th>WH WH 5 0.5 0.5 5 0.5 0.5 5 0.5 0.5 5 0.5 0.5 5 0.5 0.5 5 0.5 0.5 5 0.5 1.1 2 1.1 1 2 1.1 1 2 1.1 1 2 1.1 1 2 1.1 1 2 1.1 1 2 1.1 1 2 1.1 1 2 1.1 1 2 1.1 1 2 1.1 1 2 1.1 1 2 1.1 1 2 1.1 1 3 2.6 0.5 5 2.6 2.6 5 2.6 2.2 5 2.5 2.2</th><th>WIC V
100
100
100
100
100
100
100
10</th><th>VEH W VEH W 0.1 0.1 0.1 0.2</th><th>FEC V 0.5 0.5 0.5 0.5 0.5 0.5 0.5 0.5 1.1 1.1 1.6 1.6 1.6 1.6 1.6 1.6 1.6 1.6 1.6 1.6 1.6 1.6 1.6 1.6 1.6 1.6 1.6 1.6 1.6 1.6 1.6 1.6 1.1 1.1 1.1 1.1 1.1 1.1 1.1 1.1 1.1 1.1 1.1 1.1 1.1 1.1 1.1 1.1 1.1 1.1 1.1 1.1 1.1 1.1 1.1 1.1 1.1 1.1 1.1 1.1 1.1 1.1 1.1 1.1 1.1</th><th>HVHC LE LE</th><th>H 0.6
0.6
0.6
0.6
1.2
1.2
1.2
1.2
1.2
1.2
1.2
1.2
1.2
1.2</th><th>C L L L L L L L L L L L L L L L L L L L</th><th>HC E E E E E E E E E E E E E E E E E E E</th><th>HC V
0.5
0.5
0.5
0.5
0.5
0.5
0.5
0.5
0.5
0.5</th><th>VULEH 1
0.6
0.6
0.6
0.6
0.6
0.6
1.2
1.2
1.2
1.2
1.2
1.2
1.2
1.2</th><th>NULEC 1.1 1.1 1.1 1.1 1.1 1.1 1.1 1.1 1.1 1.</th><th>WUHC
100
10
10
10
10
10
10
10
10
1</th><th>WEHC
05
05
05
05
05
05
05
05
05
05
05
05
05</th><th>EHC WEEHC 11 11 11 11 11 11 11 11 12 3 23 2 23 2 23 2 23 2 34 3 34 3 34 3 34 3 34 3 34 3 34 3 34 3 34 3 34 3 34 3 4 3 34 3 4 3 34 3 4 3 23 2 23 2 32 2 31 3 32 2 33 3 4 3 29 3 29 3 2</th></td<> | WH WH 5 0.5 0.5 5 0.5 0.5 5 0.5 0.5 5 0.5 0.5 5 0.5 0.5 5 0.5 0.5 5 0.5 1.1 2 1.1 1 2 1.1 1 2 1.1 1 2 1.1 1 2 1.1 1 2 1.1 1 2 1.1 1 2 1.1 1
 2 1.1 1 2 1.1 1 2 1.1 1 2 1.1 1 2 1.1 1 2 1.1 1 3 2.6 0.5 5 2.6 2.6 5 2.6 2.2 5 2.5 2.2 | WIC V
100
100
100
100
100
100
100
10
 | VEH W VEH W 0.1 0.1 0.1 0.2 | FEC V 0.5 0.5 0.5 0.5 0.5 0.5 0.5 0.5 1.1 1.1 1.6 1.6 1.6 1.6 1.6 1.6 1.6 1.6 1.6 1.6 1.6 1.6 1.6 1.6 1.6 1.6 1.6 1.6 1.6 1.6 1.6 1.6 1.1 1.1 1.1 1.1 1.1 1.1 1.1 1.1 1.1 1.1 1.1 1.1 1.1 1.1 1.1 1.1 1.1 1.1 1.1 1.1 1.1 1.1 1.1 1.1 1.1 1.1 1.1 1.1 1.1 1.1 1.1 1.1 1.1 | HVHC LE
 | H 0.6
0.6
0.6
0.6
1.2
1.2
1.2
1.2
1.2
1.2
1.2
1.2
1.2
1.2 | C L L L L L L L L L L L L L L L L L L L | HC E E E E E E E E E E E E E E E E E E E
 | HC V
0.5
0.5
0.5
0.5
0.5
0.5
0.5
0.5
0.5
0.5 | VULEH 1
0.6
0.6
0.6
0.6
0.6
0.6
1.2
1.2
1.2
1.2
1.2
1.2
1.2
1.2 | NULEC 1.1 1.1 1.1 1.1 1.1 1.1 1.1 1.1 1.1 1. | WUHC
100
10
10
10
10
10
10
10
10
1 | WEHC
05
05
05
05
05
05
05
05
05
05
05
05
05 | EHC WEEHC 11 11 11 11 11 11 11 11 12 3 23 2 23 2 23 2 23 2 34 3 34 3 34 3 34 3 34 3 34 3 34 3 34 3 34 3 34 3 34 3 4 3 34 3 4 3 34 3 4 3 23 2 23 2 32 2 31 3 32 2 33 3 4 3 29 3 29 3 2 |
| 100
1
1
1
1
2
3
4
4
5
6
6
7
7
8
9
100
111
122
23
24
11
1
1
2
20
211
122
23
24
11
12
23
24
11
12
13
14
15
16
16
17
18
18
19
100
101
11
12
13
14
14
15
16
16
17
18
18
19
100
101
11
12
12
13
14
14
15
16
17
18
19
100
101
11
12
12
12
13
14
14
15
16
17
18
19
100
101
11
12
22
23
24
11
11
12
22
23
24
11
11
12
22
23
24
11
11
12
22
23
24
11
11
12
25
16
16
17
18
19
20
20
21
12
22
23
24
11
11
12
2
3
24
11
11
12
2
3
24
11
11
12
2
3
24
11
11
12
2
3
24
11
11
12
2
3
24
11
11
12
2
3
24
11
11
12
2
3
24
11
11
12
2
3
24
11
11
12
2
3
24
4
5
5
6
6
7
7
8
8
9
10
11
11
1
1
1
1
1
1
1
1
1
1 | 243,779 1 Baseline 1 B | per day p
267.9
267.9
267.9
200
200
200
200
200
200
200
20 | ier hour 27283
27283
3
3
4
5
5
5
5
5
5
5
5
5
5
5
5
5
5
5
5 | 278
4
4
0.1
0.1
0.1
0.1
0.1
0.1
0.1
0.1
0.1
0.1 | 5
VH 0
0
0
0
0
0
0
0
0
0
0
0
0
0 | 6 V
V
V
0,4
0,4
0,4
0,4
0,4
0,4
0,4
0,4
0,4
0,8
0,8
0,8
0,8
0,8
0,8
0,8
0,8
0,8
0,8
 | VL 05
05
05
05
05
05
05
05
11
11
11
11
11
11
11
11
11
11
11
11
11 | FE W 0.1 0.1 0.1 0.1 0.1 0.1 0.1 0.1 0.1 0.1 0.2 0.2 0.2 0.2 0.2 0.2 0.2 0.2 0.2 0.2 0.2 0.2 0.2 0.2 0.2 0.2 0.2 0.2 0.2 0.2 0.1 0.1 0.1 0.1 0.1 0.1 0.1 0.1 0.1 0.1 0.1 0.1 0.1 0.1 0.1 0.1 0.2 0.2 0.2 0.2 0.2 0.2 0.2 0.2 0.2 0.2 0.2 0.2 | WH W 0.00 0.00 0.01 0.00 0.02 0.00 0.03 0.00 0.04 0.00 0.05 0.00 0.00 0.00 0.00 0.00 0.00 0.00 0.00 0.00 0.00 0.00 0.00 0.00 0.00 0.00 0.00 0.00 0.00 0.00 0.00 0.00 0.01 0.11 0.11 0.11 0.11 0.11 0.12 0.22 0.22 0.22 0.22 0.22 0.21 0.22
 | rc LE 0.4 0.4 0.4 0.4 0.4 0.4 0.4 0.4 0.4 0.4 0.4 0.4 0.8 0.8 0.8 0.8 0.8 0.8 0.8 0.8 1.2 1.2 1.2 1.2 1.2 0.8 0.8 0.8 0.8 0.8 0.8 0.8 0.8 0.8 0.4 0.4 0.4 0.4 0.1 0.1 0.1 0.1 0.1 0.1 0.1 0.1 0.2 0.2 0.2 0.2 0.2 0.2 0.2 0.2 0.2 0.2 | Image: Constraint of the second sec | 4 0.5 0.5 0.5 0.5 0.5 0.5 0.5 0.5 0.5 0.5 0.5 0.5 0.5 1.0 0 1.0 1.0 1.0 1.5 1.5 1.5 1.0 0.5 0.5 0.5 1.0 0.0 1.0 0.5 0.5 0.5 1.0 1.0 1.0 0.5 2.5 2.5 2.5 2.5 2.5 1.5 5.1 5.1 5.1 5.1 5.1 5.1 5.1 5.1 7.6 7.6 7.6 7.6 | 100 101 101 101 102 103 100 | H = 0.1
0.1
0.1
0.1
0.1
0.1
0.1
0.1
0.1
0.1
 | C | WHE Horizan 0.4 0.0 0.4 0.0 0.4 0.0 0.4 0.0 0.4 0.0 0.4 0.0 0.4 0.0
 | WH WH 6 0.53 0.53 6 0.53 0.53 6 0.53 0.53 6 0.53 0.53 7 1.88 1.66 8 1.66 0.53 7 1.88 1.66 8 1.66 0.55 9 0.79 0.79 9 7.99 7.99 9 7.99 7.99 9 7.99 7.99 | WIC V
100
10
10
10
10
10
10
10
10
1
 | VEH W VEI 01 01 01 01 02 | FEC V 0.5 0.5 0.5 0.5 0.5 0.5 0.5 0.5 1.1 1.1 1.1 1.1 1.6 1.6 1.6 1.6 1.6
 1.6 1.6 1.6 1.6 1.6 1.6 1.6 1.6 1.6 1.6 1.6 1.6 1.6 1.6 1.6 1.6 1.6 1.6 1.6 1.6 1.6 1.6 1.6 1.6 1.1 1.1 1.1 1.1 1.1 1.1 1.1 1.1 1.1 1.1 1.1 1.1 1.1 1.1 1.1 1.1 1.1 1.1 1.1 1.1 1.1 1.1 1.1 1.1 | HYPC LE 0.4 0.4 0.4 0.4 0.4 0.4 0.4 0.4 0.4 0.4 0.8 0.8 0.8 0.8 0.8 0.8 0.8 0.8 0.8 0.8 0.8 0.8 0.8 0.8 0.8 0.8 0.8 0.8 0.8 0.8 0.8 0.8 0.8 0.8 0.8 0.8 0.8 0.8 0.8 0.8 0.8 0.8 0.8 0.8 0.4 0.4 0.4 0.4 0.1 0.1 0.1 0.1 0.1 0.1 0.2 0.2 0.2 0.2 0.2 0.2 0.2 0.2 | H 0.6
0.6
0.6
0.6
1.2
1.2
1.2
1.2
1.2
1.2
1.2
1.2
1.2
1.2 | C L L L L L L L L L L L L L L L L L L L | HC E E E E E E E E E E E E E E E E E E E
 | HC 105
0.5
0.5
0.5
0.5
0.5
0.5
0.5
0.5
1.0
1.0
1.0
1.0
1.0
1.0
1.0
1.0
1.5
1.5
1.5
1.5
1.5
1.5
0.5
0.5
0.5
0.5
0.5
0.5
0.5
0.5
0.5
0 | VALEN 1
0.6
0.6
0.6
1.2
1.2
1.2
1.2
1.2
1.2
1.2
1.2 | MULEC 1.1 1.1 1.1 1.1 1.1 1.1 1.1 1.1 1.1 1. | WUHC
100
10
10
10
10
10
10
10
10
1 | WEHC
05
05
05
05
05
05
05
05
05
05
11
11
11
11
11
11
11
11
11
11
11
11
11 | EHC WEEHC 11 1.1 1.1 1.1 1.1 1.1 1.1 1.1 1.1 1.1 1.1 1.1 1.1 1.1 1.2 3 2.3 2.2 2.3 2.2 3.4 3.3 3.4 3.3 3.4 3.3 3.4 3.3 2.3 2.2 2.3 2.2 2.3 2.2 2.3 2.2 2.3 2.2 2.3 2.2 2.3 2.2 2.3 2.2 2.3 2.2 2.3 2.2 2.3 2.2 3.1 1.1 1.1 1.1 1.1 1.1 1.1 1.1 1.1 1.1 1.1 1.1 1.1 1.1 1.1 |
| 100
1
1
1
1
2
3
4
4
5
6
6
7
7
8
9
100
111
122
13
144
15
16
17
18
19
200
201
122
23
24
11
11
12
13
14
15
16
17
18
19
100
201
201
202
21
12
23
24
4
11
12
13
14
14
15
16
17
18
19
200
201
202
21
12
23
24
24
11
12
23
24
24
10
10
11
12
22
23
24
24
11
12
22
23
24
24
11
12
22
23
24
4
11
12
22
23
24
4
11
11
12
2
23
24
4
11
11
12
2
3
24
11
11
12
2
23
24
11
11
12
2
23
24
11
11
12
2
23
24
4
11
11
12
2
3
24
11
11
12
2
3
24
11
11
12
2
3
24
11
11
12
2
3
24
11
11
12
2
3
24
11
11
12
2
3
24
11
11
12
2
3
24
11
11
12
2
3
24
4
5
5
6
6
7
7
8
8
9
9
10
11
11
12
2
3
3
4
4
5
5
6
6
7
7
8
8
9
9
10
11
11
12
2
3
3
4
4
5
5
6
6
7
7
8
8
9
9
10
11
11
12
2
13
14
14
5
5
6
6
6
7
7
8
8
9
9
10
11
11
12
12
13
14
15
15
15
15
15
15
15
15
15
15 | 243,779 Baseline Base | per day p
(67,9)
27
80
0,0
0,0
0,0
0,0
0,0
0,0
0,0 | ter hour 1
272.83
3
4
5
5
5
5
5
5
5
5
5
5
5
5
5
5
5
5
5 | 278 4 4 4 4 4 1 0.1 0.1 0.1 0.1 0.1 0.1 0.1 0.1 0.1 0 | 5
5
6
6
6
6
6
6
6
6
6
6
6
6
6 | 6 V V V V V V V V V V V V V V V V V V V
 | VL 05
05
05
05
05
05
05
05
05
05
05
05
05
0 | re γ 0.1 0.1 0.1 0.1 0.1 0.1 0.1 0.1 0.1 0.1 0.1 0.1 0.1 0.1 0.1 0.2 0.2 0.2 0.2 0.2 0.2 0.2 0.2 0.2 0.2 0.2 0.2 0.2 0.1 0.1 0.1 0.1 0.1 0.1 0.1 0.1 0.1 0.2 0.2 0.2 0.2 0.2 0.2 0.2 0.2 0.2 0.2 0.2 0.2 0.2 0.2 0.2 0.2 0.2 0.2 0.2 0.2 0.2 0.2 0.2 | //H W 00 00 000 00 <t< th=""><th>re L 0.4 0.4 0.4 0.4 0.4 0.4 0.4 0.4 0.4 0.4 0.4 0.4 0.4 0.4 0.4 0.4 0.8 0.8 0.8 0.8 0.8 0.8 0.8 0.8 0.8 0.4 0.4 0.4 0.4 0.4 0.4 0.4 0.4 0.4 0.4 0.4 0.4 0.4 0.4 0.4 0.4 0.4 0.4 0.4 0.4 0.4 0.4 0.4 0.1 0.1 0.1 0.1 0.2 0.2 0.2 0.2 0.2 0.2 0.2 0.2 0.2 0.2 0.2 0.2 0.2</th><th>E G 0.6 0.6 0.6 0.6 0.6 0.6 1.2 1.2 1.2 1.2 1.2 1.2 1.2 1.7 1.7 1.7 1.7 1.7 1.7 1.7 2.2 1.2 2.5 2.5 2.5 2.5 2.5 1.1 5.1 5.1 5.1 5.1 5.1 5.1 5.1 5.1 5.1 5.1 7.6 7.6 7.6 7.6 7.6 7.6 7.6 7.6</th><th>4 0.5 0.5 0.5 0.5 0.5 0.5 0.5 0.5 0.5 0.5 0.5 0.5 0.5 0.5 0.5 0.5 0.5 1.0 1.0 1.0 1.5 1.5 1.5 1.5 1.5 0.5 0.5 0.5 0.5 0.5 0.5 1.0 1.0 1.0 1.0 1.0 1.0 1.0 1.0 1.0 0.5 0.5 0.5 0.5 0.5 1.0 1.0 1.0 1.0 1.0 1.0 1.0 1.0 1.0 0.5 2.5 2.5 2.5 1.5 5.1 5.1 5.1 5.1 5.1 5.1 5.1</th><th>100 100 100 100 100 200</th><th>H E E C C C C C C C C C C C C C C C C C</th><th>C Res 0.5 0.5 0.5 0.5 0.5 0.5 0.5 0.5 1.0 0.5 1.0 1.0 1.0 1.0 1.1 1.0 1.5 1.5 1.5 1.5 1.6 1.5 1.7 1.5 1.8 1.0 1.9 0.5 0.5 0.0 0.0 0.0 0.0 0.0 0.0 0.0 0.0 0.0 0.0 0.0 0.0 0.0 0.0 0.0 0.0 0.0 0.0 0.0 0.0 0.0 0.0 0.0 0.0 0.0 0.0 0.0</th><th>WHE Horizan 0.4 0.0 0.4 0.0 0.4 0.0 0.4 0.0 0.4 0.0 0.4 0.0 0.4 0.0 0.0 0.8 1.1 0.8 0.1 0.8 0.1 0.1 0.2 0.1 0.1 0.2 0.1 0.2 0.1 0.2 0.1 0.2 0.1 0.2 0.1</th><th>WH WH 6 0.5 0.5 6 0.5 0.5 6 0.5 0.5 6 0.5 0.5 5 0.5 0.5 2
1.1 2 1.1 2 1.1 2 1.1 2 1.1 2 1.1 2 1.1 2 1.1 2 1.1 2 1.1 2 1.1 1 1.1 2 1.1 1 1.1 2 1.1 1 1.1 2 1.1 1 1.1 2 1.1 1 1.1 2 1.1 1 1.1 3 1.6 6 0.6 2 5 0.5 5 3 7.9 7.9 7.9 3 7.9 7.9 7.9 3 7.9 7.9 7.9 </th></t<> <th>WLC V
100
100
10
10
10
10
10
10
10</th> <th>VEH W
10.1
0.1
0.1
0.1
0.1
0.1
0.1
0.2
0.2
0.2
0.2
0.2
0.2
0.2
0.2
0.2
0.2</th> <th>EC V 0.5 0.5 0.5 0.5 0.5 0.5 0.5 0.5 0.5 0.5 0.5 0.5 0.5 0.5 0.6 0.5 0.6 1.1 1.1 1.6 1.6 1.6 1.6 1.6 1.6 1.6 1.6 0.5 0.5 0.5 22 V 0.5 0.5 0.1 0.1 0.1 0.1 0.1 0.1 0.1 0.1 0.1 0.1 0.1 0.1 0.2 0.2 0.3 0.3 0.3 0.3 0.3 0.3 0.3 0.3</th> <th>HHC U 4
0.4
0.4
0.4
0.4
0.4
0.8
0.8
0.8
0.8
0.8
0.8
0.8
0.8</th> <th>H </th> <th>c 1.1 1.1 1.1 1.1 1.1 1.1 1.1 1.1 1.1 1.1 1.1 1.1 1.1 1.1 1.1 1.1 1.1 1.1 1.1 1.1 1.1 1.1 1.1 1.3 2.3 2.3 3.4 3.4 3.4 3.4 3.4 3.4 3.4 3.4 3.4 3.4 3.4 3.4 3.4 3.4 3.4 3.4 3.4 3.4 3.4 3.4 3.4 3.4 3.4 3.4 3.4 3.4 3.4 3.4 3.4 3.4 3.4 3.4 3.4 3.4 3.4 3.4 3.4 3.4 3.4 3.4<</th> <th>HC E E E E E E E E E E E E E E E E E E E</th> <th>HC V 0.5 0.5 0.5 0.5 0.5 0.5 0.5 1.0 1.0 1.0 1.0 1.0 1.5 1.5 1.5 1.5 1.5 1.5 1.5 1.5 1.6 0.0 0.0 0.5 0.5 0.5 0.5 0.5 0.5 0.5 0.6 0.0 0.0 0.0 0.0 0.0 0.0 0.0 0.0 0.0 0.0 0.0 0.0 0.0 0.0 0.0 0.0 0.0 0.0 0.0 0.0 0.0 0.0 0.0 0.0 0.0 0.0 0.0</th> <th>VULEN 1
0.66
0.66
0.66
0.66
0.66
0.66
0.66
0.62
1.2
1.2
1.2
1.2
1.2
1.2
1.2
1.</th> <th>NULEC 111
111
111
111
111
111
111
111
111
11</th> <th>WUHC
100
100
100
100
100
100
100
10</th> <th>WEHC 5
055
055
055
055
055
055
055
055
055
0</th> <th>EHC WEEHC 11 1.1 1.1 1.1 1.1 1.1 1.1 1.1 1.1 1.1 1.1 1.1 1.1 1.1 1.2 3 2.3 2.2 2.3 2.2 3.4 3.3 3.4 3.3 3.4 3.3 3.4 3.3 2.3 2.2 2.3 2.2 2.3 2.2 2.3 2.2 2.3 2.2 2.3 2.2 2.3 2.2 2.3 2.2 3.1 1.1 1.1 1.1 1.1 1.1 1.1 1.1 1.1 1.1 1.1 1.1 1.1 1.1 1.1 1.1 1.1 1.1 1.2 2.9 3.3</th> | re L 0.4 0.4 0.4 0.4 0.4 0.4 0.4 0.4 0.4 0.4 0.4 0.4 0.4 0.4 0.4 0.4 0.8 0.8 0.8 0.8 0.8 0.8 0.8 0.8 0.8 0.4 0.4 0.4 0.4 0.4 0.4 0.4 0.4 0.4 0.4 0.4 0.4 0.4 0.4 0.4 0.4 0.4 0.4 0.4 0.4 0.4 0.4 0.4 0.1 0.1 0.1 0.1 0.2 0.2 0.2 0.2 0.2 0.2 0.2 0.2 0.2 0.2 0.2 0.2 0.2 | E G 0.6 0.6 0.6 0.6 0.6 0.6 1.2 1.2 1.2 1.2 1.2 1.2 1.2 1.7 1.7 1.7 1.7 1.7 1.7 1.7 2.2 1.2 2.5 2.5 2.5 2.5 2.5 1.1 5.1 5.1 5.1 5.1 5.1 5.1 5.1 5.1 5.1 5.1 7.6 7.6 7.6 7.6 7.6 7.6 7.6 7.6 | 4 0.5 0.5 0.5 0.5 0.5 0.5 0.5 0.5 0.5 0.5 0.5 0.5 0.5 0.5 0.5 0.5 0.5 1.0 1.0 1.0 1.5 1.5 1.5 1.5 1.5 0.5 0.5 0.5 0.5 0.5 0.5 1.0 1.0 1.0 1.0 1.0 1.0 1.0 1.0 1.0 0.5 0.5 0.5 0.5 0.5 1.0 1.0 1.0 1.0 1.0 1.0 1.0 1.0 1.0 0.5 2.5 2.5 2.5 1.5 5.1 5.1 5.1 5.1 5.1 5.1 5.1 | 100 100 100 100 100 200 200 200 200 200 200 200 200 200 200 200
 200 | H E E C C C C C C C C C C C C C C C C C | C Res 0.5 0.5 0.5 0.5 0.5 0.5 0.5 0.5 1.0 0.5 1.0 1.0 1.0 1.0 1.1 1.0 1.5 1.5 1.5 1.5 1.6 1.5 1.7 1.5 1.8 1.0 1.9 0.5 0.5 0.0 0.0 0.0 0.0 0.0 0.0 0.0 0.0 0.0 0.0 0.0 0.0 0.0 0.0 0.0 0.0 0.0 0.0 0.0 0.0 0.0 0.0 0.0 0.0 0.0 0.0 0.0 | WHE Horizan 0.4 0.0 0.4 0.0 0.4 0.0 0.4 0.0 0.4 0.0 0.4 0.0 0.4 0.0 0.0 0.8 1.1 0.8 0.1 0.8 0.1 0.1 0.2 0.1 0.1 0.2 0.1 0.2 0.1 0.2 0.1 0.2 0.1 0.2 0.1
 | WH WH 6 0.5 0.5 6 0.5 0.5 6 0.5 0.5 6 0.5 0.5 5 0.5 0.5 2 1.1 2 1.1 2 1.1 2 1.1 2 1.1 2 1.1 2 1.1 2 1.1 2 1.1 2 1.1 2 1.1 1 1.1 2 1.1 1 1.1 2 1.1 1 1.1 2 1.1 1 1.1 2 1.1 1 1.1 2 1.1 1 1.1 3 1.6 6 0.6 2 5 0.5 5 3 7.9 7.9 7.9 3 7.9 7.9 7.9 3 7.9 7.9 7.9 | WLC V
100
100
10
10
10
10
10
10
10
 | VEH W
10.1
0.1
0.1
0.1
0.1
0.1
0.1
0.2
0.2
0.2
0.2
0.2
0.2
0.2
0.2
0.2
0.2
 | EC V 0.5 0.5 0.5 0.5 0.5 0.5 0.5 0.5 0.5 0.5 0.5 0.5 0.5 0.5 0.6 0.5 0.6 1.1 1.1 1.6 1.6 1.6 1.6 1.6 1.6 1.6 1.6 0.5 0.5 0.5 22 V 0.5 0.5 0.1 0.1 0.1 0.1 0.1 0.1 0.1 0.1 0.1 0.1 0.1 0.1 0.2 0.2 0.3 0.3 0.3 0.3 0.3 0.3 0.3 0.3 | HHC U 4
0.4
0.4
0.4
0.4
0.4
0.8
0.8
0.8
0.8
0.8
0.8
0.8
0.8 | H | c 1.1 1.1 1.1 1.1 1.1 1.1 1.1 1.1 1.1 1.1 1.1 1.1 1.1 1.1 1.1 1.1 1.1 1.1 1.1 1.1 1.1 1.1 1.1 1.3 2.3 2.3 3.4 3.4 3.4 3.4 3.4 3.4 3.4 3.4 3.4 3.4 3.4 3.4 3.4 3.4 3.4 3.4 3.4 3.4 3.4 3.4 3.4 3.4 3.4 3.4 3.4 3.4 3.4 3.4 3.4 3.4 3.4 3.4 3.4 3.4 3.4 3.4 3.4 3.4 3.4 3.4< | HC E E E E E E E E E E E E E E E E E E E
 | HC V 0.5 0.5 0.5 0.5 0.5 0.5 0.5 1.0 1.0 1.0 1.0 1.0 1.5 1.5 1.5 1.5 1.5 1.5 1.5 1.5 1.6 0.0 0.0 0.5 0.5 0.5 0.5 0.5 0.5 0.5 0.6 0.0 0.0 0.0 0.0 0.0 0.0 0.0 0.0 0.0 0.0 0.0 0.0 0.0 0.0 0.0 0.0 0.0 0.0 0.0 0.0 0.0 0.0 0.0 0.0 0.0 0.0 0.0 | VULEN 1
0.66
0.66
0.66
0.66
0.66
0.66
0.66
0.62
1.2
1.2
1.2
1.2
1.2
1.2
1.2
1. | NULEC 111
111
111
111
111
111
111
111
111
11 | WUHC
100
100
100
100
100
100
100
10 | WEHC 5
055
055
055
055
055
055
055
055
055
0 | EHC WEEHC 11 1.1 1.1 1.1 1.1 1.1 1.1 1.1 1.1 1.1 1.1 1.1 1.1 1.1 1.2 3 2.3 2.2 2.3 2.2 3.4 3.3 3.4 3.3 3.4 3.3 3.4 3.3 2.3 2.2 2.3 2.2 2.3 2.2 2.3 2.2 2.3 2.2 2.3 2.2 2.3 2.2 2.3 2.2 3.1 1.1 1.1 1.1 1.1 1.1 1.1 1.1 1.1 1.1 1.1 1.1 1.1 1.1 1.1 1.1 1.1 1.1 1.2 2.9 3.3 |
| 100
1
1
1
1
2
3
4
4
5
6
6
7
7
8
9
9
100
111
122
13
144
15
16
17
18
19
200
201
122
23
24
21
11
12
13
14
15
16
17
18
19
200
201
12
21
12
23
24
4
11
12
13
14
14
15
16
17
18
19
200
201
21
22
23
24
24
11
12
23
24
24
11
12
12
23
24
24
11
12
25
26
27
18
19
200
201
22
23
24
24
11
12
25
26
26
10
11
12
22
23
24
25
26
11
11
12
22
23
24
25
16
16
17
18
19
200
201
22
23
24
11
11
12
23
24
4
5
5
6
6
7
7
8
8
9
9
10
11
12
22
23
24
11
11
12
2
3
24
11
11
12
2
3
24
11
11
12
2
3
24
11
11
12
2
3
24
11
11
12
2
3
24
11
11
11
11
11
11
11
12
2
3
24
4
5
5
6
6
7
7
8
8
9
9
10
11
11
11
12
2
3
3
4
4
5
5
6
6
7
7
8
8
9
9
10
11
11
12
2
13
14
4
5
5
6
6
7
7
8
8
9
9
10
11
11
12
12
13
14
15
15
16
16
17
17
17
17
18
18
19
19
19
10
11
11
11
11
11
12
13
14
14
15
16
16
16
17
17
17
18
18
19
19
19
19
10
10
10
10
10
10
10
10
10
10 | 243,775 Baseline Base | per day p
(67,9)
27
80
00
00
00
00
00
00
00
00
00 | <pre>ier hour 27.88
27.88
3 4 6
5
0.55
0.55
0.55
0.55
0.55
0.55
0.55
0</pre> | 278
4
4
1
0.1
0.1
0.1
0.1
0.1
0.1
0.1
0.1
0.1
0 | 5
5
6
6
6
6
6
6
6
6
6
6
6
6
6 | 6 V V
0 V V V V
0 V V V V
0 V V V V
0 V V V V V V
0 V V V V V V V V V
0 V V V V V V V V V V V V V V V V V V V | VL 05
05
05
05
05
05
05
05
05
05
05
05
05
0
 | re v (1)
0,1
0,1
0,1
0,1
0,1
0,1
0,1
0,1 | //H W 0 W 0 W 0 W 0 O
 | re LE 0.4 0.4 0.4 0.4 0.4 0.4 0.4 0.4 0.4 0.4 0.4 0.4 0.8 0.8 0.8 0.8 0.8 0.8 0.8 0.8 0.8 0.8 0.8 0.8 0.8 0.8 0.8 0.8 0.8 0.8 0.8 0.8 0.8 0.8 0.8 0.8 0.8 0.8 0.8 0.8 0.8 0.8 0.8 0.8 0.8 0.4 0.4 0.4 0.1 0.1 0.1 0.1 0.1 0.1 0.2 0.2 0.2 0.2 0.2 0.2 0.2 0.2 0.2 0.2 0.2 0.2< | Image: Constraint of the second sec | 4 US 0.5 0.5 0.5 0.5 0.5 0.5 0.5 0.5 0.5 0.5 0.5 0.5 0.5 0.5 1.0 1.0 1.5 1.5 1.5 1.5 1.6 0.5 0.5 0.5 0.6 0.5 0.7 0.5 1.0 1.0 1.0 0.5 0.5 0.5 1.5 1.5 1.5 1.5 1.6 0.5 0.5 5.1 5.1 5.1 7.6 7.6 7.6 7.6 7.6 7.6 7.6 7.6 7.6 7.6 7.6 7.6 7.6 7.6 | 100 100 100 100 100 200 100 100 100 100 100 200 200 200 200 200 200 200 200 | H 6 10 1 1 1 1 1 1 1 1 1 1 1 1 1 1 1 1 1
 | C Res 0.5 0.5 0.5 0.5 0.5 0.5 0.5 0.5 1.0 0.5 1.0 1.0 1.0 1.0 1.1 1.0 1.5 1.5 1.5 1.5 1.6 0.5 0.5 0.5 0.5 0.5 0.5 0.5 0.5 0.5 0.5 0.5 0.0 0.0 0.0 0.0 0.0 0.0 0.0 0.0 0.0 0.0 0.0 0.0 0.0 0.0 0.0 0.0 0.0 0.0 0.0 0.0 0.0 0.0 0.0 0.0 0.0 0.0 0.0 0.0 0.0 0.0 | WEE 0.4 0.0 0.4 0.0 0.4 0.0 0.4 0.0 0.4 0.0 0.4 0.0 0.4 0.0 0.8 1. 1.12 1.1 1.2 1.1 1.2 1.1 1.2 1.1 1.2 1.1 1.2 1.1 1.2 1.1 1.2 1.1 1.2 1.1 1.2 1.1 1.2 1.1 1.2 1.1 1.2 1.1 1.2 1.1 1.2 1.1 1.2 1.1 1.2 1.1 1.2 1.1 0.8 1.1 0.4 0.0 1.2 1.1 1.2 1.1 1.2 1.1 1.3 1.1 1.4 1.1 | WH WH 6 0.53 6 0.54 6 0.55 6 0.57 7 1 8 1.6 8 1.6 8 1.6 8 1.6 8 1.6 8 1.6 8 1.6 8 1.6 8 1.6 8 1.6 8 1.6 8 1.6 8 1.6 8 1.6 8 1.6 8 1.6 8 1.6 9 1.11 1 1.11 1 1.11 1 1.11 1 1.11 1 1.11 1 1.11 1 1.11 1 1.11 1 1.11 1 1.11 1 <th>VNC V 100 100 101 100 101 100 101 100 101 100 101 100 101 100
 101 100 101 100 101 100 101 100 101 100 100</th> <th>VEH 01
0.1
0.1
0.1
0.1
0.1
0.1
0.1
0.2
0.2
0.2
0.2
0.2
0.2
0.2
0.2
0.2
0.2</th> <th>EC V 0.5 0.5 0.5 0.5 0.5 0.5 0.5 0.5 0.5 0.5 0.5 0.5 0.5 0.5 0.6 0.5 0.6 1.1 1.1 1.6 1.6 1.6 1.6 1.6 1.6 1.6 0.6 0.5 0.5 0.5 0.5 0.5 0.5 0.5 0.1 0.1 0.1 0.1 0.1 0.1 0.1 0.1 0.1 0.1 0.1 0.1 0.1 0.1 0.1 0.1 0.2 0.2 0.3 0.3 0.3 0.3 0.3 0.3 0.3 0.3 0.3 0.3 0.3 0.3 0.3</th> <th>HHC UE 4
0.4
0.4
0.4
0.4
0.4
0.8
0.8
0.8
0.8
0.8
0.8
0.8
0.8
0.8
0.8</th> <th>H </th> <th>c 1 11 11 11 11 11 11 12 23 23 23 23 23 24 23 344 344 344 344 344 344 344 344 344 344 344 344 344 344 343 344 344 344 344 344 343 344 344 344 344 344 344 344 345 343 341 11 111 11 111 11 111 11 111 11 111 11 111 11 111 11 111 11 112 2.9 2.9 2.9 <th>HC E
E
10
10
10
10
10
10
10
10
20
20
20
20
30
30
30
30
30
30
30
30
30
3</th><th>HC V 0.5 0.5 0.5 0.5 0.5 0.5 0.5 0.5 0.5 0.5 1.0 1.0 1.0 1.0 1.5 1.5 1.5 1.5 1.5 1.5 1.6 0.0 0.0 0.0 0.0 0.0 0.0 0.0 0.0 0.0 0.0 0.0 0.0 0.0 0.0 0.0 0.0 0.0 0.0 0.0 0.0 0.0 0.0 0.0 0.0 0.0 0.0 0.0 0.0 0.0 0.0 0.0 0.0 0.0 0.0 0.0 0.0 0.0 0.0 0.0</th><th>VULEH V 0.6.6 0.6 0.6.6 0.6 0.6.6 0.6 0.6.7 1.2 1.2 1.2 1.2 1.2 1.8 1.8 1.8 1.8 1.8 1.8 1.8 1.8 1.8 1.8 1.8 1.8 1.8 1.8 1.8 2.2 1.2 2.2 2.2 2.2 5.2 5.2 5.2 5.2 5.2 5.2 5.2 5.2 5.2 5.2</th><th>NULEC 11 11 11 11 11 11 12 23 23 23 23 23 23 34 35 360 300 300 300 300 300 300 300 300 300 300</th><th>WUHC
100
100
100
100
100
100
100
10</th><th>WEHC 0
055
055
055
055
055
055
055
055
055
0</th><th>EHC WEEHC 11 1.1 1.1 1.1 1.1 1.1 1.1 1.1 1.1 1.1 1.1 1.1 1.1 1.1 1.2 3 2.3 2.2 2.3 2.2 3.4 3.3 3.4 3.3 3.4 3.3 3.4 3.3 2.3 2.2 2.3 2.2 2.3 2.2 2.3 2.2 2.3 2.2 2.3 2.2 2.3 2.2 2.3 2.2 2.3 2.2 2.3 2.2 2.3 2.2 3.4 3.3 4 3.3 1.1 1.1 1.1 1.1 1.1 1.1 1.3 2.9 3.3 2.9 3.8</th></th> | VNC V 100 100 101 100 101 100 101 100 101 100 101 100 101 100 101 100 101 100 101 100 101 100 101 100 100
 | VEH 01
0.1
0.1
0.1
0.1
0.1
0.1
0.1
0.2
0.2
0.2
0.2
0.2
0.2
0.2
0.2
0.2
0.2 | EC V 0.5 0.5 0.5 0.5 0.5 0.5 0.5 0.5 0.5 0.5 0.5 0.5 0.5 0.5 0.6 0.5 0.6 1.1 1.1 1.6 1.6 1.6 1.6 1.6 1.6 1.6 0.6 0.5 0.5 0.5 0.5 0.5 0.5 0.5 0.1 0.1 0.1 0.1 0.1 0.1 0.1 0.1 0.1 0.1 0.1 0.1 0.1 0.1 0.1 0.1 0.2 0.2 0.3 0.3 0.3 0.3 0.3 0.3 0.3 0.3 0.3 0.3 0.3 0.3 0.3 | HHC UE 4
0.4
0.4
0.4
0.4
0.4
0.8
0.8
0.8
0.8
0.8
0.8
0.8
0.8
0.8
0.8
 | H | c 1 11 11 11 11 11 11 12 23 23 23 23 23 24 23 344 344 344 344 344 344 344 344 344 344 344 344 344 344 343 344 344 344 344 344 343 344 344 344 344 344 344 344 345 343 341 11 111 11 111 11 111 11 111 11 111 11 111 11 111 11 111 11 112 2.9 2.9 2.9 <th>HC E
E
10
10
10
10
10
10
10
10
20
20
20
20
30
30
30
30
30
30
30
30
30
3</th> <th>HC V 0.5 0.5 0.5 0.5 0.5 0.5 0.5 0.5 0.5 0.5 1.0 1.0 1.0 1.0 1.5 1.5 1.5 1.5 1.5 1.5 1.6 0.0 0.0 0.0 0.0 0.0 0.0 0.0 0.0 0.0 0.0 0.0 0.0 0.0 0.0 0.0 0.0 0.0 0.0 0.0 0.0 0.0 0.0 0.0 0.0 0.0 0.0 0.0 0.0 0.0 0.0 0.0 0.0 0.0 0.0 0.0 0.0 0.0 0.0 0.0</th> <th>VULEH V 0.6.6 0.6 0.6.6 0.6 0.6.6 0.6 0.6.7 1.2 1.2 1.2 1.2 1.2 1.8 1.8 1.8 1.8 1.8 1.8 1.8 1.8 1.8 1.8 1.8 1.8 1.8 1.8 1.8 2.2 1.2 2.2 2.2 2.2 5.2 5.2 5.2 5.2 5.2 5.2 5.2 5.2 5.2 5.2</th> <th>NULEC 11 11 11 11 11 11 12 23 23 23 23 23 23 34 35 360 300 300 300 300 300 300 300 300 300 300</th> <th>WUHC
100
100
100
100
100
100
100
10</th> <th>WEHC 0
055
055
055
055
055
055
055
055
055
0</th> <th>EHC WEEHC 11 1.1 1.1 1.1 1.1 1.1 1.1 1.1 1.1 1.1 1.1 1.1 1.1 1.1 1.2 3 2.3 2.2 2.3 2.2 3.4 3.3 3.4 3.3 3.4 3.3 3.4 3.3 2.3 2.2 2.3 2.2 2.3 2.2 2.3 2.2 2.3 2.2 2.3 2.2 2.3 2.2 2.3 2.2 2.3 2.2 2.3 2.2 2.3 2.2 3.4 3.3 4 3.3 1.1 1.1 1.1 1.1 1.1 1.1 1.3 2.9 3.3 2.9 3.8</th> | HC E
E
10
10
10
10
10
10
10
10
20
20
20
20
30
30
30
30
30
30
30
30
30
3 | HC V 0.5 0.5 0.5
 0.5 0.5 0.5 0.5 0.5 0.5 0.5 1.0 1.0 1.0 1.0 1.5 1.5 1.5 1.5 1.5 1.5 1.6 0.0 0.0 0.0 0.0 0.0 0.0 0.0 0.0 0.0 0.0 0.0 0.0 0.0 0.0 0.0 0.0 0.0 0.0 0.0 0.0 0.0 0.0 0.0 0.0 0.0 0.0 0.0 0.0 0.0 0.0 0.0 0.0 0.0 0.0 0.0 0.0 0.0 0.0 0.0 | VULEH V 0.6.6 0.6 0.6.6 0.6 0.6.6 0.6 0.6.7 1.2 1.2 1.2 1.2 1.2 1.8 1.8 1.8 1.8 1.8 1.8 1.8 1.8 1.8 1.8 1.8 1.8 1.8 1.8 1.8 2.2 1.2 2.2 2.2 2.2 5.2 5.2 5.2 5.2 5.2 5.2 5.2 5.2 5.2 5.2 | NULEC 11 11 11 11 11 11 12 23 23 23 23 23 23 34 35 360 300 300 300 300 300 300 300 300 300 300 | WUHC
100
100
100
100
100
100
100
10 | WEHC 0
055
055
055
055
055
055
055
055
055
0 | EHC WEEHC 11 1.1 1.1 1.1 1.1 1.1 1.1 1.1 1.1 1.1 1.1 1.1 1.1 1.1 1.2 3 2.3 2.2 2.3 2.2 3.4 3.3 3.4 3.3 3.4 3.3 3.4 3.3 2.3 2.2 2.3 2.2 2.3 2.2 2.3 2.2 2.3 2.2 2.3 2.2 2.3 2.2 2.3 2.2 2.3 2.2 2.3 2.2 2.3 2.2 3.4 3.3 4 3.3 1.1 1.1 1.1 1.1 1.1 1.1 1.3 2.9 3.3 2.9 3.8 |
| 100
1
1
1
1
2
3
4
4
5
6
6
7
7
8
9
100
111
122
13
144
15
107
198
100
200
211
11
122
13
144
15
202
212
213
244
11
11
12
222
233
244
11
11
12
13
144
15
10
10
200
201
21
11
12
13
144
15
15
16
10
10
10
10
10
10
10
10
10
10 | 243,775 1 Baseline 1 B | per day p (| ler hour 1
27.88
77.88
77.88
77.88
75.78
75.78
75.78
75.78
75.78
75.78
75.78
75.78
75.78
75.78
75.78
75.78
75.78
75.78
75.78
75.78
75.78
75.78
75.78
75.78
75.78
75.78
75.78
75.78
75.78
75.78
75.78
75.78
75.78
75.78
75.78
75.78
75.78
75.78
75.78
75.78
75.78
75.78
75.78
75.78
75.78
75.78
75.78
75.78
75.78
75.78
75.78
75.78
75.78
75.78
75.78
75.78
75.78
75.78
75.78
75.78
75.78
75.78
75.78
75.78
75.78
75.78
75.78
75.78
75.78
75.78
75.78
75.78
75.78
75.78
75.78
75.78
75.78
75.78
75.78
75.78
75.78
75.78
75.78
75.78
75.78
75.78
75.78
75.78
75.78
75.78
75.78
75.78
75.78
75.78
75.78
75.78
75.78
75.78
75.78
75.78
75.78
75.78
75.78
75.78
75.78
75.78
75.78
75.79
75.79
75.79
75.79
75.79
75.79
75.79
75.79
75.79
75.79
75.79
75.79
75.79
75.79
75.79
75.79
75.79
75.79
75.79
75.79
75.79
75.79
75.79
75.79
75.79
75.79
75.79
75.79
75.79
75.79
75.79
75.79
75.79
75.79
75.79
75.79
75.79
75.79
75.79
75.79
75.79
75.79
75.79
75.79
75.79
75.79
75.79
75.79
75.79
75.79
75.79
75.79
75.79
75.79
75.79
75.79
75.79
75.79
75.79
75.79
75.79
75.79
75.79
75.79
75.79
75.79
75.79
75.79
75.79
75.79
75.79
75.79
75.79
75.79
75.79
75.79
75.79
75.79
75.79
75.79
75.79
75.79
75.79
75.79
75.79
75.79
75.79
75.79
75.79
75.79
75.79
75.79
75.79
75.79
75.79
75.79
75.79
75.79
75.79
75.79
75.79
75.79
75.79
75.79
75.79
75.79
75.79
75.79
75.79
75.79
75.79
75.79
75.79
75.79
75.79
75.79
75.79
75.79
75.79
75.79
75.79
75.79
75.79
75.79
75.79
75.79
75.79
75.79
75.79
75.79
75.79
75.79
75.79
75.79
75.79
75.79
75.79
75.79
75.79
75.79
75.79
75.79
75.79
75.79
75.79
75.79
75.79
75.79
75.79
75.79
75.79
75.79
75.79
75.79
75.79
75.79
75.79
75.79
75.79
75.79
75.79
75.79
75.79
75.79
75.79
75.79
75.79
75.79
75.79
75.79
75.79
75.79
75.79
75.79
75.79
75.79
75.79
75.79
75.79
75.79
75.79
75.79
75.79
75.79
75.79
75.79
75.79
75.79
75.79
75.79
75.79
75.79
75.79
75.79
75.79
75.79
75.79
75.79
75.79
75.79
75.79
75.79
75.79
75.79
75.79
75.79
75.79
75.79
75.79
75.79
75.79
75.79
75.79
75.79
75.79
75.79
75.79
75.79
75.79
75.79
75.79
75.79
75.79
75.79
75.79
75.79
75.79
75.79
75.79
75.79
75.79
75.79
7 | 278
4
4
4
1
0.1
0.1
0.1
0.1
0.1
0.1
0.1
0.1
0.1
0 | 5
5
6
6
6
7
6
7
7
7
7
7
7
7
7
7
7
7
7
7 | 6 V
0 V
0 V
0 V
0 V
0 V
0 V
0 V
0
 | VIL 05
0.5
0.5
0.5
0.5
0.5
0.5
0.5
0.5
0.5
1.1
1.1
1.1
1.1
1.1
1.1
1.1
1.1
1.1
1 | FE W
0.1
0.1
0.1
0.1
0.1
0.1
0.1
0.1
0.2
0.2
0.2
0.2
0.2
0.2
0.2
0.2
0.2
0.2 | VH 00 00 00 00 00 00 00 00 00 00 00 00 00
 | c 4 0.4 0.4 0.4 0.4 0.4 0.4 0.4 0.4 0.4 0.4 0.8 0.8 0.8 0.8 0.8 0.8 0.8 0.8 0.8 0.8 0.8 0.8 0.8 0.8 0.8 0.8 0.8 0.8 0.4 0.4 0.4 0.4 0.4 0.4 0.1 0.1 0.1 0.1 0.1 0.1 0.1 0.1 0.2 0.2 0.2 0.2 0.2 0.2 0.2 0.2 0.2 0.2 0.2 0.2 0.2 0.2 | U 0.6 0.6 0.6 0.6 0.6 0.6 1.2 1.2 1.2 1.2 1.2 1.2 1.2 1.2 1.7 1.7 1.7 1.7 1.7 1.7 2.2 2.2 2.5 2.5 5.1 5.1 5.1 7.6 7.6 7.6 7.6 7.6 7.6 7.6 7.6 7.6 7.6 7.6 7.6 7.6 7.6 | 4 0.5 0.5 0.5 0.5 0.5 0.5 0.5 0.5 0.5 0.5 0.5 0.5 0.5 0.5 0.5 0.5 1.0 1.0 1.0 1.5 1.5 1.5 1.5 1.5 1.5 1.5 1.5 1.0 0.0 0.0 0.5 2.5 2.5 2.5 5.1 5.1 5.1 5.1 5.1 5.1 5.1 5.1 5.1 5.1 5.1 5.1 5.1 5.1 5.1 | 100 100 100 100 100 100 100 200 200 200 200 200 200 200 200 200
 200 200 200 200 200 200 200 200 100 100 100 100 100 100 100 100 100 100 100 100 100 100 28 28 28 28 28 28 28 28 28 28 28 28 28 | H E 0.1 0.1 0.2 0.2 0.3 0.3 0.4 0.5 0.5 | C BC 0.5 0.5 0.5 0.5 0.5 0.5 1.0 0.5 1.0 1.0 1.0 1.0 1.0 1.0 1.1 1.0 1.5 1.5 1.5 1.5 1.5 1.5 1.6 0.0 0.5 0.0 0.5 0.0 0.0 0.0 0.0 0.0 0.0 0.0 0.0 0.0 0.0 0.0 0.0 0.0 0.0 0.0 0.0 0.0 0.0 0.0 0.0 0.0 0.0 0.0 0.0 0.0 | WHE ONE 0.4 0.4 0.0 0.4 0.4 0.0 0.4 0.0 0.4 0.0 0.4 0.0 0.4 0.0 0.4 0.0 0.4 0.0 0.4 0.0 0.8 1.1 0.8 1.1 1.2 1.1 1.2 1.1 1.2 1.1 1.2 1.1 1.2 1.1 1.2 1.1 1.2 1.1 0.8 1.1 0.8 1.1 0.8 1.1 0.8 1.1 0.8 1.1 0.8 1.1 0.8 1.1 0.8 1.1 0.4 0.0 0.2 0.1 0.1 0.1 0.2 0.1 0.1 0.1 0.1 0.1 0.1 0.1 0.1 0.1 0.1 0.1 0.1 0.1 0.1 0.1 0.1 </th <th>WH WH 6 0.53 6 0.53 6 0.53 6 0.53 6 0.53 7 188 8 1.66 2 1.11 2 1.11 2 1.11 2 1.11 2 1.11 2 1.11 2 1.11 2 1.11 3 1.66 3 1.66 4 1.66 5 2.67 5 2.63 5 2.64 5 2.62 5 2.52 2 5.22 5 2.52 2 5.22 5 7.9 7.99 7.9 7.99 7.9 7.90 7.9 7.92 5.22 5 2.52 2.52 2.52 <</th> <th>WAC V
V
10
10
10
10
10
10
10
10
10
10</th> <th>VFEH W 101
0.1
0.1
0.1
0.1
0.2
0.2
0.2
0.2
0.2
0.2
0.2
0.2
0.2
0.2</th> <th>PEC V 0.5 0.5 0.5 0.5 0.5 0.5 0.5 0.5 0.5 0.5 0.5 0.5 1.1 1.1 1.1 1.1 1.1 1.1 1.1 1.1 1.6 1.6 1.6 1.6 1.6 1.6 1.6 1.6 1.6 1.6 1.6 1.6 1.6 1.6 1.6 1.6 1.6 1.6 1.6 1.6 1.1 1.1 1.1 1.1 1.1 1.1 1.1 1.1 1.1 1.1 1.1 1.1 1.1 1.1 1.1 1.1 1.1 1.1 1.1 1.1 1.1 1.1 1.1 1.1 1.1</th> <th>HHC LE LE AL AL</th> <th>H L L 0.6 0.6 0.6 0.6 0.6 0.6 1.2 1.2 1.2 1.2 1.2 1.2 1.2 1.2 1.2 1.7 1.7 1.7 1.7 1.7 1.2 1.2 1.2 1.2 1.7 1.7 1.7 1.7 2.2 1.2 2.2 2.5 5.1 5.1 5.1 5.1 7.6 7.6 7.6 7.6 7.6 7.6 7.6 7.6 7.6</th> <th>c 11 111 11 111 11 111 11 112 23 233 23 233 24 344 34 343 34 344 34 323 23 233 344 344 34 34 34 34 34 233 23 233 23 233 23 233 23 24 2 29 29 29 29 29 29 29 29 29 5.8 5.8 5.8 5.8 8.8
8.8 8.8 8.8 8.8 8.8 8.8 8.8 8.8 8.8 8.8 8.8 8.8 8.8 8.8</th> <th>HC E
100
100
100
100
100
100
100
200
2</th> <th>HC V 0.5 0.5 0.5 0.5 0.5 0.5 0.5 0.5 0.5 0.5 0.5 0.5 1.0 1.0 1.0 1.0 1.5 1.5 1.5 1.5 1.5 0.5 0.5 0.5 0.5 0.5 0.5 0.5 0.5 0.5 0.0 0.0 0.0 0.0 0.0 0.0 0.0 0.0 0.0 0.0 0.0 0.0 0.0 0.0 0.0 0.0 0.0 0.0 0.0 0.0 0.0 0.0 0.0 0.0 0.0 0.0 0.0 0.0</th> <th>WULEH 0.6
0.6
0.6
0.6
0.6
0.6
0.6
0.6
0.6
0.6</th> <th>MULEC 1 1 1 1 1 1 1 1 1 1 1 1 1 1 1 1 1 1 1</th> <th>With:
100
100
100
100
100
100
100
10</th> <th>WEHC
0.5
0.5
0.5
0.5
0.5
0.5
0.5
0.5</th> <th>EHC WEEHC 11 11 11 11 11 11 13 1 14 1 13 2 23 2 23 2 23 2 34 3 34 3 34 3 34 3 34 3 34 3 34 3 34 3 34 3 34 3 4 3 34 3 4 3 34 3 4 3 4 3 23 2 23 2 32 2 31 3 4 3 29 3 29 3 29 3 29 3</th> | WH WH 6 0.53 6 0.53 6 0.53 6 0.53 6 0.53 7 188 8 1.66 2 1.11 2 1.11 2 1.11 2 1.11 2 1.11 2 1.11 2 1.11 2 1.11 3 1.66 3 1.66 4 1.66 5 2.67 5 2.63 5 2.64 5 2.62 5 2.52 2 5.22 5 2.52 2 5.22 5 7.9 7.99 7.9 7.99 7.9 7.90 7.9 7.92 5.22 5 2.52 2.52 2.52 < | WAC V
V
10
10
10
10
10
10
10
10
10
10
 | VFEH W 101
0.1
0.1
0.1
0.1
0.2
0.2
0.2
0.2
0.2
0.2
0.2
0.2
0.2
0.2
 | PEC V 0.5 0.5 0.5 0.5 0.5 0.5 0.5 0.5 0.5 0.5 0.5 0.5 1.1 1.1 1.1 1.1 1.1 1.1 1.1 1.1 1.6 1.6 1.6 1.6 1.6 1.6 1.6 1.6 1.6 1.6 1.6 1.6 1.6 1.6 1.6 1.6 1.6 1.6 1.6 1.6 1.1 1.1 1.1 1.1 1.1 1.1 1.1 1.1 1.1 1.1 1.1 1.1 1.1 1.1 1.1 1.1 1.1 1.1 1.1 1.1 1.1 1.1 1.1 1.1 1.1 | HHC LE LE AL | H L L 0.6 0.6 0.6 0.6 0.6 0.6 1.2 1.2 1.2 1.2 1.2 1.2 1.2 1.2 1.2 1.7 1.7 1.7 1.7 1.7 1.2 1.2 1.2 1.2 1.7 1.7 1.7 1.7 2.2 1.2 2.2 2.5 5.1 5.1 5.1 5.1 7.6 7.6 7.6 7.6 7.6 7.6 7.6 7.6 7.6 | c 11 111 11 111 11 111 11 112 23 233 23 233 24 344 34 343 34 344 34 323 23 233 344 344 34 34 34 34 34 233 23 233 23 233 23 233 23 24 2 29 29 29 29 29 29 29 29 29 5.8 5.8 5.8 5.8 8.8 8.8 8.8 8.8 8.8 8.8 8.8 8.8 8.8 8.8 8.8 8.8 8.8 8.8 8.8 | HC E
100
100
100
100
100
100
100
200
2
 | HC V 0.5 0.5 0.5 0.5 0.5 0.5 0.5 0.5 0.5 0.5 0.5 0.5 1.0 1.0 1.0 1.0 1.5 1.5 1.5 1.5 1.5 0.5 0.5 0.5 0.5 0.5 0.5 0.5 0.5 0.5 0.0 0.0 0.0 0.0 0.0 0.0 0.0 0.0 0.0 0.0 0.0 0.0 0.0 0.0 0.0 0.0 0.0 0.0 0.0 0.0 0.0 0.0 0.0 0.0 0.0 0.0 0.0 0.0 | WULEH 0.6
0.6
0.6
0.6
0.6
0.6
0.6
0.6
0.6
0.6 | MULEC 1 1 1 1 1 1 1 1 1 1 1 1 1 1 1 1 1 1 1 | With:
100
100
100
100
100
100
100
10 | WEHC
0.5
0.5
0.5
0.5
0.5
0.5
0.5
0.5 | EHC WEEHC 11 11 11 11 11 11 13 1 14 1 13 2 23 2 23 2 23 2 34 3 34 3 34 3 34 3 34 3 34 3 34 3 34 3 34 3 34 3 4 3 34 3 4 3 34 3 4 3 4 3 23 2 23 2 32 2 31 3 4 3 29 3 29 3 29 3 29 3 |
| 100
1
1
1
1
2
3
4
4
5
6
6
7
7
8
9
9
10
0
11
12
13
14
15
16
6
7
7
8
8
9
9
10
0
11
12
13
14
15
16
16
17
7
8
10
10
10
12
12
13
14
15
16
16
17
17
18
18
19
10
10
10
10
10
12
12
12
12
12
12
12
12
12
12 | 243,775 Baseline V B | per day p
(67,9)
(7,9)
(7,9)
(7,9)
(7,9)
(7,9)
(7,9)
(7,9)
(7,9)
(7,9)
(7,9)
(7,9)
(7,9)
(7,9)
(7,9)
(7,9)
(7,9)
(7,9)
(7,9)
(7,9)
(7,9)
(7,9)
(7,9)
(7,9)
(7,9)
(7,9)
(7,9)
(7,9)
(7,9)
(7,9)
(7,9)
(7,9)
(7,9)
(7,9)
(7,9)
(7,9)
(7,9)
(7,9)
(7,9)
(7,9)
(7,9)
(7,9)
(7,9)
(7,9)
(7,9)
(7,9)
(7,9)
(7,9)
(7,9)
(7,9)
(7,9)
(7,9)
(7,9)
(7,9)
(7,9)
(7,9)
(7,9)
(7,9)
(7,9)
(7,9)
(7,9)
(7,9)
(7,9)
(7,9)
(7,9)
(7,9)
(7,9)
(7,9)
(7,9)
(7,9)
(7,9)
(7,9)
(7,9)
(7,9)
(7,9)
(7,9)
(7,9)
(7,9)
(7,9)
(7,9)
(7,9)
(7,9)
(7,9)
(7,9)
(7,9)
(7,9)
(7,9)
(7,9)
(7,9)
(7,9)
(7,9)
(7,9)
(7,9)
(7,9)
(7,9)
(7,9)
(7,9)
(7,9)
(7,9)
(7,9)
(7,9)
(7,9)
(7,9)
(7,9)
(7,9)
(7,9)
(7,9)
(7,9)
(7,9)
(7,9)
(7,9)
(7,9)
(7,9)
(7,9)
(7,9)
(7,9)
(7,9)
(7,9)
(7,9)
(7,9)
(7,9)
(7,9)
(7,9)
(7,9)
(7,9)
(7,9)
(7,9)
(7,9)
(7,9)
(7,9)
(7,9)
(7,9)
(7,9)
(7,9)
(7,9)
(7,9)
(7,9)
(7,9)
(7,9)
(7,9)
(7,9)
(7,9)
(7,9)
(7,9)
(7,9)
(7,9)
(7,9)
(7,9)
(7,9)
(7,9)
(7,9)
(7,9)
(7,9)
(7,9)
(7,9)
(7,9)
(7,9)
(7,9)
(7,9)
(7,9)
(7,9)
(7,9)
(7,9)
(7,9)
(7,9)
(7,9)
(7,9)
(7,9)
(7,9)
(7,9)
(7,9)
(7,9)
(7,9)
(7,9)
(7,9)
(7,9)
(7,9)
(7,9)
(7,9)
(7,9)
(7,9)
(7,9)
(7,9)
(7,9)
(7,9)
(7,9)
(7,9)
(7,9)
(7,9)
(7,9)
(7,9)
(7,9)
(7,9)
(7,9)
(7,9)
(7,9)
(7,9)
(7,9)
(7,9)
(7,9)
(7,9)
(7,9)
(7,9)
(7,9)
(7,9)
(7,9)
(7,9)
(7,9)
(7,9)
(7,9)
(7,9)
(7,9)
(7,9)
(7,9)
(7,9)
(7,9)
(7,9)
(7,9)
(7,9)
(7,9)
(7,9)
(7,9)
(7,9)
(7,9)
(7,9)
(7,9)
(7,9)
(7,9)
(7,9)
(7,9)
(7,9)
(7,9)
(7,9)
(7,9)
(7,9)
(7,9)
(7,9)
(7,9)
(7,9)
(7,9)
(7,9)
(7,9)
(7,9)
(7,9)
(7,9)
(7,9)
(7,9)
(7,9)
(7,9)
(7,9)
(7,9)
(7,9)
(7,9)
(7,9)
(7,9)
(7,9)
(7,9)
(7,9)
(7,9)
(7,9)
(7,9)
(7,9)
(7,9)
(7,9)
(7,9)
(7,9)
(7,9)
(7,9)
(7,9)
(7,9)
(7,9)
(7,9)
(7,9)
(7,9)
(7,9)
(7,9)
(7,9)
(7,9)
(7,9)
(7,9)
(7,9)
(7,9)
(7,9)
(7,9)
(7,9)
(7,9)
(7,9)
(7,9)
(7,9)
(7,9)
(7,9 | ier hour 27.88
3 3
4 0.55
0.55
0.55
0.55
0.55
0.55
0.55
0.55
1.0
1.0
1.0
1.0
1.0
1.0
1.0
1.0 | 278 4
4
4
1
0.1
0.1
0.1
0.1
0.1
0.1
0.1 | YH 0 0 0 | 6 V
0 V
0 V
0 V
0 V
0 V
0 V
0 V
0
 | VI 05
05
05
05
05
05
05
05
05
11
11
11
11
16
16
16
16
16
16
16
16
16 | re w
τ (1)
0.1
0.1
0.1
0.1
0.1
0.1
0.1
0.1 | HH WH WH 000 000 000 000 000 000 000 000
 | re ud 0.4 0.4 0.4 0.4 0.4 0.4 0.4 0.4 0.4 0.4 0.8 0.8 0.8 0.8 0.8 0.8 0.8 0.8 0.8 0.8 0.8 0.8 0.8 0.4 0.4 0.4 0.4 0.4 0.4 0.4 0.4 0.4 0.5 0.1 0.1 0.1 0.1 0.1 0.1 0.1 0.1 0.1 0.2 0.2 0.2 0.2 0.2 0.2 0.2 0.2 0.2 0.2 0.2 0.2 0.2 0.2 0.2 0.2 0.2 0.2 0.2 0.2 0.2 0.2 0.2 | U U 0.6 0.6 0.6 0.6 0.6 0.6 0.6 0.6 0.6 0.6 0.6 0.6 1.2 1.2 1.2 1.2 1.7 1.7 1.7 1.7 1.7 1.7 1.7 2.2 2.2 0.6 0.6 0.6 1 U 2.5 5.1 5.1 5.1 5.1 5.1 5.1 5.1 5.1 5.1 5.1 5.1 5.1 5.1 5.1 5.1 5.1 5.1 5.1 5.1 5.1 5.1 5.1 5.1 5.1 5.1 5.1 5.1 5.1 5.1 5.1 5.1 5.1 5.1 5.1 < | 4 0.5 0.5 0.5 0.5 0.5 0.5 0.5 0.5 0.5 0.5 0.5 1.0 0.5 1.0 1.0 1.0 1.0 1.5 1.5 1.5 1.5 1.0 0.0 0.5 0.5 2.5 2.5 2.5 2.5 2.5 5.1 5.1 5.1 5.1 5.1 5.1 5.1 5.1 5.1 5.1 5.1 5.1 5.1 5.1 5.1 5.1 5.1 5.1 5.1 1.5 5.1 5.1 5.1 5.1 5.1 5.1 5.1 5.1 5.1 5.1 5.1 5.1 5.1 5.1 5.1 5.1 5.1 | I I 1.0 1.0 1.0 1.0 1.0 1.0 1.0 2.0 2.0 2.0 2.0 3.0 3.0 3.0 3.0 3.0
 3.0 2.0 2.0 | H = 6 (1) (1) (1) (1) (1) (1) (1) (1) (1) (1) | C BC 0.5 0.5 0.5 0.5 0.5 0.5 1.0 1.0 1.0 1.0 1.0 1.0 1.0 1.0 1.0 1.0 1.1 1.5 1.5 1.5 1.5 1.5 1.6 0.0 0.5 0.5 1.5 1.5 1.6 0.0 0.5 0.5 0.6 0.0 0.0 0.0 0.0 0.0 0.0 0.0 0.0 0.0 0.0 0.0 0.0 0.0 0.0 0.0 0.0 0.0 0.0 0.0 0.0 0.0 0.0 0.0 0.0 0.0 0.0 0.0 0.0 0.0 | WHE Control 0.4 0.0 0.4 0.0 0.4 0.0 0.4 0.0 0.4 0.0 0.4 0.0 0.4 0.0
 | WH WH 6 0.5 0.5 6 0.5 0.5 6 0.5 0.5 6 0.5 0.5 6 0.5 0.5 6 0.5 0.5 6 0.5 0.5 7 1.8 1.6 8 1.6 0.5 5 0.5 0.5 6 0.5 2.6 7 1.8 1.6 6 0.5 2.6 7 0.8 1.6 6 0.5 2.6 5 0.7.9 7 7.9 7 7.9 7 7.9 7 7.9 7 7.9 7 7.9 7 7.9 7 7.9 7 7.9 7 7.9 7 7.9 7 7.9 | WUC V
10
10
10
10
10
10
10
10
10
10
 | VFEH W 101 0.1 0.1 0.1 0.1 0.1 0.1 0.2 0.1 0.1 0.1 0.1 0.1 0.1 0.1 0.1 0.1 0.2 0.2 0.2 0.2 0.2 0.2 0.2 0.2 </th <th>FEC V 0.5 0.5 0.5 0.5 0.5 0.5 0.5 0.5 0.5 0.5 0.5 0.5 0.5 0.5 0.5 0.5 0.5 0.5 0.5 0.5 0.5 0.5 0.6 1.1 1.1</th> <th>HHC UE 0.4 0.4 0.4 0.4 0.4 0.4 0.4 0.8 0.8 0.8 0.8 0.8 1.2 1.2 1.2 1.2 1.2 1.2 1.2 1.2 0.8 0.8 0.8 0.8 0.8 0.8 0.8 0.8 0.8 0.8 0.8 0.8 0.8 0.8 0.8 0.8 0.8 0.8 0.8 0.8 0.8 0.8 0.8 0.8 0.8 0.8 0.8 0.4 0.4 0.4 0.4 0.4 0.2 0.2 0.2 0.2 0.2 0.2 0.2 0.2 0.2 0.2 0.2 0.2 0.2</th> <th>H = 0.6
0.6
0.6
0.6
0.6
0.6
1.2
1.2
1.2
1.2
1.2
1.2
1.2
1.2
1.2
1.2</th> <th>c L 1.1 1.1 1.1 1.1 1.1 1.1 1.1 1.1 1.1 1.1 1.1 1.1 1.1 1.1 1.1 1.1 1.1 1.1 1.1 1.1 1.1 1.1 1.1 1.1 2.3 2.3 3.4 3.4 3.4 3.4 3.4 3.4 3.4 3.4 3.4 3.4 3.4 3.4 3.4 3.4 3.4 3.4 3.4 3.4 3.4 3.4 3.4 3.4 3.4 3.4 3.4 3.4 3.4 3.4 3.4 3.4 3.4 3.4 3.4 3.4 3.4 3.4 3.4 3.4 3.4</th> <th>HC E E E 10 0 10 10 10 10 10 10 10 10 10 10 0 10 0 10 10 10 10 0 10 0 10 0 10 0 10 0 10 0 30 30 30 30 30 30 30 30 30 30 30 20 <td< th=""><th>HC V 0.5 0.5 0.5 0.5 0.5 0.5 0.5 0.5 0.5 1.0 1.0 1.0 1.0 1.5 1.5 1.5 1.5 1.5 1.5 1.5 1.0 0.0 0.0 0.0 0.0 0.0 0.0 0.0 0.0 0.0 0.0 0.0 0.0 0.0 0.0 0.0 0.0 0.0 0.0 0.0 0.0 0.0 0.0 0.0 0.0 0.0 0.0 0.0 0.0 0.0 0.0 0.0 0.0 0.0 0.0 0.0 0.0 0.0
 0.0 0.0 0.0 0.0</th><th>WUEH U 0.6
0.6
0.6
0.6
0.6
0.6
0.6
0.6
0.6
0.6</th><th>NULEC 11</th><th>WIHC
100
100
100
100
100
100
100
10</th><th>WEHC
0.5
0.5
0.5
0.5
0.5
0.5
0.5
0.5</th><th>EHC WEEHC 11 11 11 11 11 11 13 1 14 1 15 2 23 2 23 2 23 2 24 3 34 3 34 3 34 3 34 3 34 3 34 3 34 3 34 3 34 3 34 3 34 3 34 3 34 3 35 6 37 2 38 9 39 3 29 33 29 33 29 3 29 3 29 3 29 3 29 3</th></td<></th> | FEC V 0.5 0.5 0.5 0.5 0.5 0.5 0.5 0.5 0.5 0.5 0.5 0.5 0.5 0.5 0.5 0.5 0.5 0.5 0.5 0.5 0.5 0.5 0.6 1.1 1.1 | HHC UE 0.4 0.4 0.4 0.4 0.4 0.4 0.4 0.8 0.8 0.8 0.8 0.8 1.2 1.2 1.2 1.2 1.2 1.2 1.2 1.2 0.8 0.8 0.8 0.8 0.8 0.8 0.8 0.8 0.8 0.8 0.8 0.8 0.8 0.8 0.8 0.8 0.8 0.8 0.8 0.8 0.8 0.8 0.8 0.8 0.8 0.8 0.8 0.4 0.4 0.4 0.4 0.4 0.2 0.2 0.2 0.2 0.2 0.2 0.2 0.2 0.2 0.2 0.2 0.2 0.2 | H = 0.6
0.6
0.6
0.6
0.6
0.6
1.2
1.2
1.2
1.2
1.2
1.2
1.2
1.2
1.2
1.2 | c L 1.1 1.1 1.1 1.1 1.1 1.1 1.1 1.1 1.1 1.1 1.1 1.1 1.1 1.1 1.1 1.1 1.1 1.1 1.1 1.1 1.1 1.1 1.1 1.1 2.3 2.3 3.4 3.4 3.4 3.4 3.4 3.4 3.4 3.4 3.4 3.4 3.4 3.4 3.4 3.4 3.4 3.4 3.4 3.4 3.4 3.4 3.4 3.4 3.4 3.4 3.4 3.4 3.4 3.4 3.4 3.4 3.4 3.4 3.4 3.4 3.4 3.4 3.4 3.4 3.4 | HC E E E 10 0 10 10 10 10 10 10 10 10 10 10 0 10 0 10 10 10 10 0 10 0 10 0 10 0 10 0 10 0 30 30 30 30 30 30
30 30 30 30 30 20 <td< th=""><th>HC V 0.5 0.5 0.5 0.5 0.5 0.5 0.5 0.5 0.5 1.0 1.0 1.0 1.0 1.5 1.5 1.5 1.5 1.5 1.5 1.5 1.0 0.0 0.0 0.0</th><th>WUEH U 0.6
0.6
0.6
0.6
0.6
0.6
0.6
0.6
0.6
0.6</th><th>NULEC 11</th><th>WIHC
100
100
100
100
100
100
100
10</th><th>WEHC
0.5
0.5
0.5
0.5
0.5
0.5
0.5
0.5</th><th>EHC WEEHC 11 11 11 11 11 11 13 1 14 1 15 2 23 2 23 2 23 2 24 3 34 3 34 3 34 3 34 3 34 3 34 3 34 3 34 3 34 3 34 3 34 3 34 3 34 3 35 6 37 2 38 9 39 3 29 33 29 33 29 3 29 3 29 3 29 3 29 3</th></td<> | HC V 0.5 0.5 0.5 0.5 0.5 0.5 0.5 0.5 0.5 1.0 1.0 1.0 1.0 1.5 1.5 1.5 1.5 1.5 1.5 1.5 1.0 0.0 0.0 0.0 | WUEH U 0.6
0.6
0.6
0.6
0.6
0.6
0.6
0.6
0.6
0.6 | NULEC 11 | WIHC
100
100
100
100
100
100
100
10 | WEHC
0.5
0.5
0.5
0.5
0.5
0.5
0.5
0.5 | EHC WEEHC 11 11 11 11 11 11 13 1 14 1 15 2 23 2 23 2 23 2 24 3 34 3 34 3 34 3 34 3 34 3 34 3 34 3 34 3 34 3 34 3 34 3 34 3 34 3 35 6 37 2 38 9 39 3 29 33 29 33 29 3 29 3 29 3 29 3 29 3 |
| 100
1
1
1
1
2
3
4
4
5
6
6
7
7
8
9
9
100
111
122
13
144
15
16
17
18
19
200
201
12
23
24
4
5
6
6
7
8
8
9
10
10
111
122
13
144
15
16
17
18
19
10
10
10
111
122
13
144
15
16
17
18
19
10
10
10
111
122
13
144
15
16
17
18
19
20
0
20
21
122
23
24
24
111
122
23
24
24
111
122
23
24
111
122
23
24
111
122
23
24
111
122
23
24
111
122
23
24
111
122
23
24
111
122
23
24
111
122
23
24
111
122
23
24
111
122
23
24
111
122
23
24
111
122
23
24
111
122
23
24
111
122
23
24
111
122
23
24
111
122
23
24
111
122
23
24
111
122
23
24
111
122
23
24
111
122
23
24
111
122
23
24
111
122
23
24
111
122
23
24
14
15
16
16
17
17
17
17
18
19
20
0
111
122
23
24
4
5
5
6
6
7
7
8
9
9
9
100
111
122
23
24
4
5
5
6
6
7
7
8
8
9
9
9
00
111
122
13
14
15
16
16
17
17
17
17
17
17
17
17
17
17 | 243,775 Baseline Base | per day p
(67,9)
(7,9)
(7,9)
(7,9)
(7,9)
(7,9)
(7,9)
(7,9)
(7,9)
(7,9)
(7,9)
(7,9)
(7,9)
(7,9)
(7,9)
(7,9)
(7,9)
(7,9)
(7,9)
(7,9)
(7,9)
(7,9)
(7,9)
(7,9)
(7,9)
(7,9)
(7,9)
(7,9)
(7,9)
(7,9)
(7,9)
(7,9)
(7,9)
(7,9)
(7,9)
(7,9)
(7,9)
(7,9)
(7,9)
(7,9)
(7,9)
(7,9)
(7,9)
(7,9)
(7,9)
(7,9)
(7,9)
(7,9)
(7,9)
(7,9)
(7,9)
(7,9)
(7,9)
(7,9)
(7,9)
(7,9)
(7,9)
(7,9)
(7,9)
(7,9)
(7,9)
(7,9)
(7,9)
(7,9)
(7,9)
(7,9)
(7,9)
(7,9)
(7,9)
(7,9)
(7,9)
(7,9)
(7,9)
(7,9)
(7,9)
(7,9)
(7,9)
(7,9)
(7,9)
(7,9)
(7,9)
(7,9)
(7,9)
(7,9)
(7,9)
(7,9)
(7,9)
(7,9)
(7,9)
(7,9)
(7,9)
(7,9)
(7,9)
(7,9)
(7,9)
(7,9)
(7,9)
(7,9)
(7,9)
(7,9)
(7,9)
(7,9)
(7,9)
(7,9)
(7,9)
(7,9)
(7,9)
(7,9)
(7,9)
(7,9)
(7,9)
(7,9)
(7,9)
(7,9)
(7,9)
(7,9)
(7,9)
(7,9)
(7,9)
(7,9)
(7,9)
(7,9)
(7,9)
(7,9)
(7,9)
(7,9)
(7,9)
(7,9)
(7,9)
(7,9)
(7,9)
(7,9)
(7,9)
(7,9)
(7,9)
(7,9)
(7,9)
(7,9)
(7,9)
(7,9)
(7,9)
(7,9)
(7,9)
(7,9)
(7,9)
(7,9)
(7,9)
(7,9)
(7,9)
(7,9)
(7,9)
(7,9)
(7,9)
(7,9)
(7,9)
(7,9)
(7,9)
(7,9)
(7,9)
(7,9)
(7,9)
(7,9)
(7,9)
(7,9)
(7,9)
(7,9)
(7,9)
(7,9)
(7,9)
(7,9)
(7,9)
(7,9)
(7,9)
(7,9)
(7,9)
(7,9)
(7,9)
(7,9)
(7,9)
(7,9)
(7,9)
(7,9)
(7,9)
(7,9)
(7,9)
(7,9)
(7,9)
(7,9)
(7,9)
(7,9)
(7,9)
(7,9)
(7,9)
(7,9)
(7,9)
(7,9)
(7,9)
(7,9)
(7,9)
(7,9)
(7,9)
(7,9)
(7,9)
(7,9)
(7,9)
(7,9)
(7,9)
(7,9)
(7,9)
(7,9)
(7,9)
(7,9)
(7,9)
(7,9)
(7,9)
(7,9)
(7,9)
(7,9)
(7,9)
(7,9)
(7,9)
(7,9)
(7,9)
(7,9)
(7,9)
(7,9)
(7,9)
(7,9)
(7,9)
(7,9)
(7,9)
(7,9)
(7,9)
(7,9)
(7,9)
(7,9)
(7,9)
(7,9)
(7,9)
(7,9)
(7,9)
(7,9)
(7,9)
(7,9)
(7,9)
(7,9)
(7,9)
(7,9)
(7,9)
(7,9)
(7,9)
(7,9)
(7,9)
(7,9)
(7,9)
(7,9)
(7,9)
(7,9)
(7,9)
(7,9)
(7,9)
(7,9)
(7,9)
(7,9)
(7,9)
(7,9)
(7,9)
(7,9)
(7,9)
(7,9)
(7,9)
(7,9)
(7,9)
(7,9)
(7,9)
(7,9)
(7,9)
(7,9)
(7,9)
(7,9)
(7,9)
(7,9)
(7,9)
(7,9)
(7,9)
(7,9)
(7,9)
(7,9)
(7,9)
(7,9)
(7,9 | <pre>ier hour 27.88
27.88
34
6
55
0.55
0.55
0.55
0.55
0.55
0.55
0.55</pre> | 278
4
4
1
1
1
1
1
1
1
1
1
1
1
1
1
1
1
1
1 | 5 (
0 (
0 (
0 (
0 (
0 (
0 (
0 (
0 | 6 V V
0 V V V V
0 V V V
0 V V V V
0 V V V V
0 V V V V V
0 V V V V V V
0 V V V V V V V V V V V V V V V V V V V | VI
05
05
05
05
05
05
05
05
05
05
11
11
11
11
16
16
16
16
16
16
16
16
16 | re W = 10
0 1
0 1
0 1
0 1
0 1
0 1
0 1 | HH W 0.0 0.0 0.1
 | c 4 0.4 0.4 0.4 0.4 0.4 0.4 0.4 0.4 0.4 0.4 0.4 0.4 0.8 0.8 0.8 0.8 0.8 0.8 0.8 0.8 0.8 0.8 0.8 0.8 0.8 0.8 0.8 0.8 0.8 0.8 0.8 0.8 0.8 0.8 0.8 0.8 0.8 0.8 0.8 0.8 0.8 0.8 0.8 0.8 0.8 0.8 0.4 0.4 0.1 0.1 0.1 0.1 0.1 0.1 0.2 0.2 0.2 0.2 0.2 0.2 0.2 0.2 0.2 0.2 0.2 | U U 0.6 0.6 0.6 0.6 0.6 0.6 1.2 1.2 1.2 1.7 1.7 | 4 0.5 0.5 0.5 0.5 0.5 0.5 0.5 0.5 0.5 0.5 0.5 1.0 1.0 1.5 1.5 1.5 1.5 1.5 1.5 1.6 0.5 0.5 0.5 1.0 1.0 1.0 0.5 0.5 0.5 1.0 1.0 1.0 0.5 0.5 5.1 5.1 5.1 5.1 5.1 5.1 5.1 5.1 5.1 5.1 5.1 5.1 5.1 5.1 5.1 | I I 1.0 1.0 1.0 1.0 1.0 1.0 1.0 2.0 2.0 2.0 2.0 2.0 3.0 3.0 3.0 3.0 3.0 2.0 2.0 2.0 2.0 2.0 2.0 2.0 2.0 2.0 2.0 2.0 2.0 2.0 2.0 2.0 2.0 2.0 2.0 2.0 2.0 2.0 2.0 2.0 2.0 2.0 2.0 2.0 2.0 2.0 2.0 2.0 2.0 2.0 2.0 2.0 2.0 2.0 2.2 2.8 2.8 2.8 2.8 2.8 2.8 5.6 5.6 5.6 5.6 | H 6 1
0.1
0.1
0.1
0.1
0.1
0.1
0.1
0.
 | C Res 0.5 0.5 0.5 0.5 0.5 0.5 0.5 0.5 1.0 0.5 1.0 1.0 1.0 1.0 1.1 1.0 1.5 1.5 1.5 1.5 1.6 0.5 0.5 0.5 0.5 0.5 0.5 0.5 0.5 0.5 0.5 0.5 0.0 0.0 0.0 0.0 0.0 0.0 0.0 0.0 0.0 0.0 0.0 0.0 0.0 0.0 0.0 0.0 0.0 0.0 0.0 0.0 0.0 0.0 0.0 0.0 0.0 0.0 0.0 0.0 0.0 0.0 | WEE 0.4 0.0 0.4 0.0 0.4 0.0 0.4 0.0 0.4 0.0 0.4 0.0 0.4 0.0 0.8 1.1 1.1 1.1 1.2 1.1 1.2 1.1 1.2 1.1 1.2 1.1 1.2 1.1 1.2 1.1 1.2 1.1 1.2 1.1 1.2 1.1 1.2 1.1 1.2 1.1 1.2 1.1 1.2 1.1 1.2 1.1 0.8 1.1 0.8 1.1 0.8 1.1 0.8 1.1 0.4 0.0 0.2 2.2 0.1 7.2 0.1 7.7 0.1 7.7 0.2 7.7
 | WH 0000 6 0.53 6 0.53 6 0.53 6 0.53 5 0.52 1 2 2 1.11 2 1.11 2 1.11 8 1.66 8 1.66 8 1.66 8 1.61 8 1.61 8 1.61 8 1.61 8 1.61 8 1.61 8 1.61 8 1.61 8 1.61 8 1.61 9 1.71 2 1.11 2 1.11 2 1.11 2 1.11 2 1.12 3 2.62 5 2.62 5 2.62 5 2.62 2 5.22 <td>WIC V V
100
101
101
101
101
101
101
10</td> <td>VFH W 1 0.1 0.1 0.1 0.2</td> <td>FEC V 0.5 0.5 0.5 0.5 0.5 0.5 0.5 0.5 0.5 0.5 0.5 0.5 1.1 1.1 1.1 1.1 1.1 1.1 1.1 1.1 1.6 1.6 1.6 1.6 1.6 1.6 1.6 1.6 1.7 0.1 0.1 0.1 0.1 0.1 0.1 0.1 0.1 0.1 0.1 0.1 0.1 0.1 0.1 0.1 0.1 0.1 0.1 0.1 0.2 0.2 0.3 0.3 0.3 0.3 0.3 0.3 0.3 0.3 0.3 0.3 0.3 0.3 0.3 0.3 0.3 0.3<</td> <td>HHC Li 0.4 0.4 0.4 0.4 0.4 0.8 0.8 0.8 1.2 1.2 1.2 1.2 1.2 0.8 0.8 0.8 0.8 0.8 0.8 0.8 0.8 0.8 0.8 0.8 0.8 0.8 0.8 0.8 0.8 0.8 0.8 0.8 0.8 0.4 0.4 0.4 0.4 0.4 0.4 0.4 0.4 0.4 0.5 0.2 0.2 0.2 0.2 0.2 0.2 0.2 0.2 0.2 0.2 0.2 0.2 0.2 0.2 0.2 0.2 0.2 0.2 0.2 0.2 0.2 0.2</td> <td>H 0.6
0.6
0.6
0.6
0.6
0.6
0.6
1.2
1.2
1.2
1.2
1.2
1.2
1.2
1.2
1.2
1.2</td> <td>C </td> <td>HC E
E
10
10
10
10
10
10
10
10
20
20
20
20
20
30
30
30
30
30
30
30
30
30
3</td> <td>HC V 0.5 0.5 0.5 0.5 0.5 0.5 0.5 0.5 1.0 1.0 1.0 1.5 1.5 1.5 1.5 1.5 1.5 1.5 1.6 0.0 0.0 0.0 0.5 0.5 0.5 0.5 0.5 0.5 0.5 0.5 0.5 0.5 0.6 0.0 0.0 0.0 0.0 0.0 0.0 0.0 0.0 0.0 0.0 0.0 0.0 0.0 0.0 0.0 0.0 0.0 0.0 0.0 0.0 0.0 0.0 0.0 0.0 0.0 0.0 0.0 0.0 0.0 0.0 0.0 0.0</td> <td>WLEH 1 0.6 0 0.6 0.6 0.6 0.6 0.6 0.6 0.6 0.6 0.6 0.6 0.6 0.6 0.6 0.6 0.6 0.6 0.6 0.6 0.7 1.2 1.2 1.2 1.2 1.2 1.8 1.8 1.8 1.8 1.8 1.8 1.8 1.8 1.8 1.8 1.8 1.8 1.8 1.8 1.8 1.8 1.8 1.8 1.8 1.8 1.8 1.8 1.8 1.8 1.8 1.8 1.8 1.8 1.8 1.8 1.8 1.8 1.8 1.8 1.8 1.8 1.8 1.8 2.2</td> <td>MULEC 1
111 111 111 111 111 111 111 111 111</td> <td>WIHC
100
100
100
100
100
100
100
10</td> <td>WEHC
055
055
055
055
055
055
055
05</td> <td>EHC WEEHC 11 1.1 1.1 1.1 1.1 1.1 1.1 1.1 1.1 1.1 1.1 1.1 1.1 1.1 1.2 3 2.3 2.2 2.3 2.2 3.4 3.3 3.4 3.3 3.4 3.3 2.3 2.2 2.3 2.2 2.3 2.2 2.3 2.2 2.3 2.2 2.3 2.2 2.3 2.2 2.3 2.2 2.3 2.2 2.3 2.2 2.3 2.2 2.3 2.2 3.4 3.3 2.3 2.2 2.3 2.2 3.1 1.1 1.1 1.1 1.1 1.1 1.3 2.9 3.2</td> | WIC V V
100
101
101
101
101
101
101
10
 | VFH W 1 0.1 0.1 0.1 0.2
 | FEC V 0.5 0.5 0.5 0.5 0.5 0.5 0.5 0.5 0.5 0.5 0.5 0.5 1.1 1.1 1.1 1.1 1.1 1.1 1.1 1.1 1.6 1.6 1.6 1.6 1.6 1.6 1.6 1.6 1.7 0.1 0.1 0.1 0.1 0.1 0.1 0.1 0.1 0.1 0.1 0.1 0.1 0.1 0.1 0.1 0.1 0.1 0.1 0.1 0.2 0.2 0.3 0.3 0.3 0.3 0.3 0.3 0.3 0.3 0.3 0.3 0.3 0.3 0.3 0.3 0.3 0.3< | HHC Li 0.4 0.4 0.4 0.4 0.4 0.8 0.8 0.8 1.2 1.2 1.2 1.2 1.2 0.8 0.8 0.8 0.8 0.8 0.8 0.8 0.8 0.8 0.8 0.8 0.8 0.8 0.8 0.8 0.8 0.8 0.8 0.8 0.8 0.4 0.4 0.4 0.4 0.4 0.4 0.4 0.4 0.4 0.5 0.2 0.2 0.2 0.2 0.2 0.2 0.2 0.2 0.2 0.2 0.2 0.2 0.2 0.2 0.2 0.2 0.2 0.2 0.2 0.2 0.2 0.2 | H 0.6
0.6
0.6
0.6
0.6
0.6
0.6
1.2
1.2
1.2
1.2
1.2
1.2
1.2
1.2
1.2
1.2 | C | HC E
E
10
10
10
10
10
10
10
10
20
20
20
20
20
30
30
30
30
30
30
30
30
30
3
 | HC V 0.5 0.5 0.5 0.5 0.5 0.5 0.5 0.5 1.0 1.0 1.0 1.5 1.5 1.5 1.5 1.5 1.5 1.5 1.6 0.0 0.0 0.0 0.5 0.5 0.5 0.5 0.5 0.5 0.5 0.5 0.5 0.5 0.6 0.0 0.0 0.0 0.0 0.0 0.0 0.0 0.0 0.0 0.0 0.0 0.0 0.0 0.0 0.0 0.0 0.0 0.0 0.0 0.0 0.0 0.0 0.0 0.0 0.0 0.0 0.0 0.0 0.0 0.0 0.0 0.0 | WLEH 1 0.6 0 0.6 0.6 0.6 0.6 0.6 0.6 0.6 0.6 0.6 0.6 0.6 0.6 0.6 0.6 0.6 0.6 0.6 0.6 0.7 1.2 1.2 1.2 1.2 1.2 1.8 1.8 1.8 1.8 1.8 1.8 1.8 1.8 1.8 1.8 1.8 1.8 1.8 1.8 1.8 1.8 1.8 1.8 1.8 1.8 1.8 1.8 1.8 1.8 1.8 1.8 1.8 1.8 1.8 1.8 1.8 1.8 1.8 1.8 1.8 1.8 1.8 1.8 2.2 | MULEC 1
111 111 111 111 111 111 111 111 111 | WIHC
100
100
100
100
100
100
100
10 | WEHC
055
055
055
055
055
055
055
05 | EHC WEEHC 11 1.1 1.1 1.1 1.1 1.1 1.1 1.1 1.1 1.1 1.1 1.1 1.1 1.1 1.2 3 2.3 2.2 2.3 2.2 3.4 3.3 3.4 3.3 3.4 3.3 2.3 2.2 2.3 2.2 2.3 2.2 2.3 2.2 2.3 2.2 2.3 2.2 2.3 2.2 2.3 2.2 2.3 2.2 2.3 2.2 2.3 2.2 2.3 2.2 3.4 3.3 2.3 2.2 2.3 2.2 3.1 1.1 1.1 1.1 1.1 1.1 1.3 2.9 3.2 |

|
 | 12 Bidg 700 PAC

 |
 |
 | |

 | | | | | | |
 | | | | |
 | | | | |
 | | | | |
 | | | | | |

--
--
--
--
--
--|--
--
---|--|--
--|--|---|---|--|---
---|---|---
--|--|---|--|---
---	--	--	---
---	--	---	
 |

 |
 |
 | | ulb equiv

 | velant | | | | | |
 | | | | |
 | | | | |
 | | | | |
 | | | | | |
|
 | 1

 | 1
 | 2
N
 | 3 4 | 5

 | 6 | 7 | 8
WF | 9
WH 1 | | |
 | | | | |
 | | | | |
 | | | | |
 | | | | | |
|
 | 1 406

 | .0 1
 |
 | 9 1.3 | 0.0

 | 0.0 | 51.0 | 2.3 | 1.1 | 1.1 | 51.2 | 49.9
 | 54.9 | 1.3 | 1.4 | 0.0 | 52.3
 | 51.0 | 56.1 | 2.3 | 2.6 | 1.1
 | 51.2 | 58.9 | 54.9 | | 52.3
 | 60.1 | 56.1 | 2.6 | 58.9 | 60.1 |
|
 |

 |
 |
 | |

 | | | | | | |
 | | | | |
 | | | | |
 | | | | 1.4 |
 | | | | | |
|
 |

 |
 |
 | |

 | | | | | | |
 | | | | |
 | | | | |
 | | | | |
 | | | | | |
|
 | 6 812

 | .0 2
 | .1 99.
 | 8 2.6 |

 | 0.0 | 101.9 | 4.7 | | | 102.4 | 99.8
 | 109.8 | | 2.8 | 0.0 | 104.5
 | 101.9 | | | |
 | | | 109.8 | | 104.5
 | | | | | 120.2 |
|
 |

 |
 |
 | |

 | | | | | | |
 | | | | |
 | | | | |
 | | | | |
 | | | | | |
|
 | 9 812

 | .0 2
 | .1 99.
 | 8 2.6 | 0.0

 | 0.0 | 101.9 | 4.7 | 2.1 | 2.1 | 102.4 | 99.8
 | 109.8 | 2.6 | 2.8 | 0.0 | 104.5
 | 101.9 | 112.1 | 4.7 | 5.2 | 2.1
 | 102.4 | 117.8 | 109.8 | 2.8 | 104.5
 | 120.2 | 112.1 | 5.2 | 117.8 | 120.2 |
|
 |

 |
 |
 | |

 | | | | | | |
 | | | | |
 | | | | |
 | | | | |
 | | | | | |
|
 |

 |
 |
 | |

 | | | | | | |
 | | | | |
 | | | | |
 | | | | |
 | | | | | |
|
 | 14 1217

 | .9 3
 | .2 149.
 | 7 3.9 | 0.0

 | 0.0 | 152.9 | 7.0 | 3.2 | 3.2 | 153.6 | 149.7
 | 164.7 | 3.9 | 4.3 | 0.0 | 156.8
 | 152.9 | 168.2 | 7.0 | 7.7 | 3.2
 | 153.6 | 176.7 | 164.7 | 4.3 | 156.8
 | 180.3 | 168.2 | 7.7 | 176.7 | 180.3 |
|
 |

 |
 |
 | |

 | | | | | | |
 | | | | |
 | | | | |
 | | | | |
 | | | | | |
|
 |

 |
 |
 | |

 | | | | | | |
 | | | | |
 | | | | |
 | | | | |
 | | | | | |
|
 | 19 812

 | .0 2
 | .1 99.
 | 8 2.6 | 0.0

 | 0.0 | 101.9 | 4.7 | 2.1 | 2.1 | 102.4 | 99.8
 | 109.8 | 2.6 | 2.8 | 0.0 | 104.5
 | 101.9 | 112.1 | 4.7 | 5.2 | 2.1
 | 102.4 | 117.8 | 109.8 | 2.8 | 104.5
 | 120.2 | 112.1 | 5.2 | 117.8 | 120.2 |
|
 |

 |
 |
 | |

 | | | | | | |
 | | | | |
 | | | | |
 | | | | |
 | | | | | |
|
 | 22 406

 | .0 1
 | .1 49.
 | 9 1.3 | 0.0

 | 0.0 | 51.0 | 2.3 | 1.1 | 1.1 | 51.2 | 49.9
 | 54.9 | 1.3 | 1.4 | 0.0 | 52.3
 | 51.0 | 56.1 | | 2.6 | 1.1
 | 51.2 | 58.9 | 54.9 | | 52.3
 | 60.1 | 56.1 | 2.6 | 58.9 | 60.1 |
| Image: Note: No
 |
 |
 |

 | |
 |
 | | | | | | | |
 | | | |
 | | | |
 | | | | |
 | | | | | |
|
 |

 |
 |
 | 100 watt bul | lh oquiyo

 | lant | | | | | |
 | | | | | _
 | | | | | |
 | | | | |
 | | | | | |
|
 |

 |
 |
 | | ib equive

 | iant | | | | | |
 | | | | |
 | | | | |
 | | | | |
 | | | | | |
|
 | i 1
t Baseline

 | 2
W
 | 3
VH
 | 4
E L |

 | | 7
. W | 8
/E W | 9
/H W | | |
 | | | | |
 | | | | |
 | | | | |
 | | | | | |
|
 | 1 19.0

 | 11.7
 | 0.1
 | | 0.0

 | 0.0 | 11.8 | 11.7 | 11.7 | 11.7 | 0.1 | 0.1
 | 0.1 | 0.0 | 0.0 | 0.0 | 11.8
 | 11.8 | 13.0 | 11.7 | 12.9 | 11.7
 | 0.1 | 0.1 | 0.1 | 0.0 | 11.8
 | 13.6 | 13.0 | 12.9 | 0.1 | 13.6 |
|
 |

 |
 |
 | 0.0 | 0.0

 | 0.0 | 11.8 | 11.7 | | | | 0.1
 | 0.1 | 0.0 | | 0.0 | 11.8
 | 11.8 | 13.0 | 11.7 | 12.9 |
 | 0.1 | 0.1 | | 0.0 | 11.8
 | | 13.0 | 12.9 | | 13.6 |
| I
 |

 |
 |
 | |

 | | | | | | |
 | | | | |
 | | | | |
 | | | | |
 | | | | | |
| I
 | 6 38.0

 | 23.4
 | 0.2
 | 0.0 | 0.0

 | 0.0 | 23.6 | 23.4 | 23.4 | 23.4 | 0.2 | 0.2
 | 0.2 | 0.0 | 0.0 | 0.0 | 23.6
 | 23.6 | 25.9 | 23.4 | 25.8 | 23.4
 | 0.2 | 0.2 | 0.2 | 0.0 | 23.6
 | 27.1 | 25.9 | 25.8 | 0.2 | 27.1 |
| I
 |

 |
 |
 | |

 | | 23.6 | | | | | 0.2
 | 0.2 | | | 0.0 | 23.6
 | 23.6 | 25.9 | 23.4 | | |
 | 0.2 | 0.2 | | |
 | | | | | |
|
 | 9 38.0

 | 23.4
 | 0.2
 | 0.0 | 0.0

 | 0.0 | 23.6 | 23.4 | 23.4 | 23.4 | 0.2 | 0.2
 | 0.2 | 0.0 | 0.0 | 0.0 | 23.6
 | 23.6 | 25.9 | 23.4 | 25.8 | 23.4
 | 0.2 | 0.2 | 0.2 | 0.0 | 23.6
 | 27.1 | 25.9 | 25.8 | 0.2 | 27.1 |
| 1 1 1 1 0
 | 11 57.0

 | 35.1
 | 0.2
 | 0.0 | 0.0

 | 0.0 | 35.4 | 35.1 | 35.1 | 35.1 | 0.2 | 0.2
 | 0.3 | 0.0 | 0.0 | 0.0 | 35.4
 | 35.4 | 38.9 | 35.1 | 38.6 | 35.1
 | 0.2 | 0.3 | 0.3 | 0.0 | 35.4
 | 40.7 | 38.9 | 38.6 | 0.3 | 40.7 |
| 1 1 1 1 0
 |

 |
 |
 | |

 | | | | | | |
 | | | | |
 | | | | |
 | | | | |
 | | | | | |
| 1 1 1 1 0
 | 14 57.0

 | 35.1
 | 0.2
 | 0.0 | 0.0

 | | | 35.1 | 35.1 | | 0.2 | 0.2
 | 0.3 | 0.0 | 0.0 | 0.0 |
 | 35.4 | | 35.1 | | 35.1
 | 0.2 | 0.3 | 0.3 | 0.0 | 35.4
 | | | 38.6 | 0.3 | 40.7 |
| No. No. <td></td>
 |
 |
 |

 | |
 |
 | | | | | | | |
 | | | |
 | | | |
 | | | | |
 | | | | | |
| Image Image <th< td=""><td></td><td></td><td></td><td></td><td></td><td></td><td></td><td></td><td></td><td></td><td></td><td></td><td></td><td></td><td></td><td></td><td></td><td></td><td></td><td></td><td></td><td></td><td></td><td></td><td></td><td></td><td></td><td></td><td></td><td></td><td></td><td></td></th<>
 |
 |
 |

 | |

 | | | | | | | | |
 | | |
 | | | | |
 | | | | |
 | | | | | |
| 1 1 1 0
 | 19 38.0

 | 23.4
 | 0.2
 | 0.0 | 0.0

 | 0.0 | 23.6 | 23.4 | 23.4 | 23.4 | 0.2 | 0.2
 | 0.2 | | | 0.0 | 23.6
 | 23.6 | 25.9 | 23.4 | 25.8 | 23.4
 | 0.2 | 0.2 | 0.2 | 0.0 | 23.6
 | 27.1 | 25.9 | 25.8 | | 27.1 |
| 1
 |

 |
 |
 | |

 | | | | | | |
 | | | | |
 | | | | |
 | | | | |
 | | | | | |
| 1 10 10 00 00 10 11 </td <td></td> <td></td> <td>0.1</td> <td>0.0</td> <td>0.0</td> <td>0.0</td> <td></td> <td></td> <td></td> <td></td> <td>0.1</td> <td>0.1</td> <td>0.1</td> <td>0.0</td> <td>0.0</td> <td>0.0</td> <td>11.8</td> <td>11.8</td> <td>13.0</td> <td></td> <td></td> <td></td> <td>0.1</td> <td>0.1</td> <td>0.1</td> <td>0.0</td> <td></td> <td>13.6</td> <td></td> <td>12.9</td> <td>0.1</td> <td>13.6</td>
 |

 |
 | 0.1
 | 0.0 | 0.0

 | 0.0 | | | | | 0.1 | 0.1
 | 0.1 | 0.0 | 0.0 | 0.0 | 11.8
 | 11.8 | 13.0 | | | |
 | 0.1 | 0.1 | 0.1 | 0.0 |
 | 13.6 | | 12.9 | 0.1 | 13.6 |
| Image: Part with the base
 | 25 19.0
 |
 |

 | | 0.0
 | 0.0
 | 11.0 | | | | | | |
 | | | |
 | 13.0 | 11.7 | 12.9 |
 | | | | |
 | | | | | 13.0 |
| I
 |

 |
 | 0.1
 | 0.0 | 0.0

 | 0.0 | 11.8 | 11.7 | | | |
 | | | | |
 | | 13.0 | 11.7 | 12.9 | 11.7
 | 0.1 | 0.1 | 0.1 | |
 | | | | 0.1 | 13.6 |
| I N E N C W
 | 14 Maintenance

 | B600
 |
 | |

 | | 11.8 | 11.7 | | | |
 | | | | |
 | | 13.0 | 11.7 | 12.9 | 11.7
 | 0.1 | 0.1 | 0.1 | |
 | | | | 0.1 | 13.6 |
| 2 8.3 0.0 0.0 0.0 0.0
 | 14 Maintenance
Demand (kW

 | B600
h per day
 | perhou
 | 100 watt bu |

 | | 11.8 | 11.7 | | 11.7 | 0.1 | 0.1
 | 0.1 | 0.0 | 0.0 | 0.0 | 11.8
 | 11.8 | | | |
 | | | | 0.0 | 11.8
 | 13.6 | 13.0 | 12.9 | | |
| 4 8.1 0.0 0.0 0.0 0.0
 | 14 Maintenance
Demand (kW
14 144,713
i 1
t Baseline

 | B600
h per day
396.5
1 2
W
 | perhou
5 16.52
2 3
H
 | 100 watt bu
165
4
E N | Ib equive
5
C

 | elant
6
W | 7
L V | 8
VE V | 11.7
9
VH W | 11.7
10
VC LE | 0.1
11 | 0.1
12
H L0
 | 0.1
13 | 0.0
14 | 0.0
15
HC | 0.0 | 11.8
17
 | 11.8
18
LH WL | 19
.C W | 20
/EH W | 21
/EC W | 22
HC LE
 | 23
EH LE | 24
C LF | 25
HC E | 0.0
26
HC V | 11.8
27
/LEH V
 | 13.6
28
WLEC | 13.0
29
VLHC | 12.9
30
WEHC LE | 31
EHC W | 32
/LEHC |
| 5 8.3 0.0 0.0 0.0 0.0
 | 14 Maintenance Demand (kW) 14 14 144,713 i 1 t Baseline 1 8.3

 | B600
h per day
396.1
1
W
3 0.0
 | perhou
5 16.52
2 3
H
0 0.8
 | 100 watt bu
165
4
E N
0.0 | Ib equive
5
C
0.0

 | elant
6
W
0.0 | 7
L V
0.8 | 8
VE V
0.0 | 11.7
9
VH W
0.0 | 11.7
10
VC LE
0.0 | 0.1
11
0.8 | 0.1
12
H L0
0.8
 | 0.1
13
2 EH | 0.0
14
0.0 | 0.0
15
HC
0.0 | 0.0
16
WL | 11.8
17

 | 11.8
18
LH WL
0.8 | 19
.C W
0.9 | 20
/EH W
0.0 | 21
/EC W | 22
HC LE
0.0
 | 23
EH LE
0.8 | 24
IC LF
0.9 | 25
HC E
0.9 | 0.0
26
HC W
0.0 | 11.8
27
/LEH V
0.8
 | 13.6
28
WLEC V
0.9 | 13.0
29
VLHC
0.9 | 12.9
30
WEHC LE
0.0 | 31
EHC W
0.9 | 32
/LEHC
0.9 |
| 7 165 00 16 00 16 16 17 00 00 16 18 17 00 16 18 17 00 16 18 17 00 16 18 17 00 18 18 17 00 18 18 17 00 18 18 17 00 18 18 17 00 18 18 17 00 18 18 17 00 18 18 17 00 18 18 17 00 18 18 17 00 18 18 17 00 18 18 17 00 18 18 17 00 18 18 17 00 18 18 18 18 <td>14 Maintenance Demand (kW) 14 144,713 i 1 1 t Baseline 1 2 8.3 3</td> <td>B600
h per day
396.
W
W
3 0.0
3 0.0
3 0.0</td> <td>perhou
5 16.52
2 3
H
0 0.8
0 0.8</td> <td>100 watt bu
165
4
E N
0.0
0.0
0.0</td> <td>1b equive
5
0.0
0.0
0.0</td> <td>elant
6
W
0.0
0.0
0.0</td> <td>7
L V
0.8
0.8</td> <td>8
VE V
0.0
0.0
0.0</td> <td>9
VH W
0.0
0.0
0.0</td> <td>11.7
10
VC LE
0.0
0.0
0.0</td> <td>0.1
11
0.8
0.8
0.8</td> <td>0.1
12
H L0
0.8
0.8
0.8</td> <td>0.1
13
0.9
0.9
0.9</td> <td>0.0
14
0.0
0.0
0.0</td> <td>0.0
15
HC
0.0
0.0
0.0</td> <td>0.0
16
WLI
0.0
0.0
0.0</td> <td>11.8
17
0.8
0.8
0.8</td> <td>11.8
18
LH WL
0.8
0.8
0.8</td> <td>19
.C W
0.9
0.9
0.9</td> <td>20
/EH W
0.0
0.0
0.0</td> <td>21
/EC W
0.0
0.0
0.0</td> <td>22
HC LE
0.0
0.0
0.0</td> <td>23
H LE
0.8
0.8
0.8</td> <td>24
C LF
0.9
0.9
0.9</td> <td>25
HC E
0.9
0.9
0.9</td> <td>0.0
26
HC V
0.0
0.0
0.0</td> <td>11.8
27
/LEH
0.8
0.8
0.8</td> <td>13.6
28
WLEC V
0.9
0.9
0.9</td> <td>29
VLHC
0.9
0.9
0.9</td> <td>30
WEHC LE
0.0
0.0
0.0
0.0</td> <td>31
EHC W
0.9
0.9
0.9</td> <td>32
VLEHC
0.9
0.9
0.9</td>
 | 14 Maintenance Demand (kW) 14 144,713 i 1 1 t Baseline 1 2 8.3 3

 | B600
h per day
396.
W
W
3 0.0
3 0.0
3 0.0
 | perhou
5 16.52
2 3
H
0 0.8
0 0.8
 | 100 watt bu
165
4
E N
0.0
0.0
0.0 | 1b equive
5
0.0
0.0
0.0

 | elant
6
W
0.0
0.0
0.0 | 7
L V
0.8
0.8 | 8
VE V
0.0
0.0
0.0 | 9
VH W
0.0
0.0
0.0 | 11.7
10
VC LE
0.0
0.0
0.0 | 0.1
11
0.8
0.8
0.8 | 0.1
12
H L0
0.8
0.8
0.8
 | 0.1
13
0.9
0.9
0.9 | 0.0
14
0.0
0.0
0.0 | 0.0
15
HC
0.0
0.0
0.0 | 0.0
16
WLI
0.0
0.0
0.0 | 11.8
17
0.8
0.8
0.8
 | 11.8
18
LH WL
0.8
0.8
0.8 | 19
.C W
0.9
0.9
0.9 | 20
/EH W
0.0
0.0
0.0 | 21
/EC W
0.0
0.0
0.0 | 22
HC LE
0.0
0.0
0.0
 | 23
H LE
0.8
0.8
0.8 | 24
C LF
0.9
0.9
0.9 | 25
HC E
0.9
0.9
0.9 | 0.0
26
HC V
0.0
0.0
0.0 | 11.8
27
/LEH
0.8
0.8
0.8
 | 13.6
28
WLEC V
0.9
0.9
0.9 | 29
VLHC
0.9
0.9
0.9 | 30
WEHC LE
0.0
0.0
0.0
0.0 | 31
EHC W
0.9
0.9
0.9 | 32
VLEHC
0.9
0.9
0.9 |
| i iiiiiiiii iiiiii iiiiii iiiiiiii iiiiiiii iiiiiiiiiiiiiiiiiiiiiiiiiiiiiiiiiiii
 | 14 Maintenance
Demand (kW
14 144,713
i
t Baseline
1 8.3
3 8.3
4 8.5

 | B600
h per day
396.9
W
3 0.0
3 0.0
3 0.0
3 0.0
 | perhou
5 16.52
2 3
H
0 0.8
0 0.8
0 0.8
0 0.8
 | 100 watt bu
165
4
E N
0.0
0.0
0.0
0.0 | 1b equive
5
0.0
0.0
0.0
0.0
0.0

 | elant
6
W
0.0
0.0
0.0
0.0 | 7
1. V
0.8
0.8
0.8
0.8 | 8
VE V
0.0
0.0
0.0
0.0 | 9
VH W
0.0
0.0
0.0
0.0 | 11.7
10
VC LE
0.0
0.0
0.0
0.0
0.0 | 0.1
11
0.8
0.8
0.8
0.8
0.8 | 0.1
12
H
L0
0.8
0.8
0.8
0.8
0.8 | 0.1
13
0.9
0.9
0.9
0.9
0.9 | 0.0
14
0.0
0.0
0.0
0.0
0.0 | 0.0
15
0.0
0.0
0.0
0.0
0.0 | 0.0
16
0.0
0.0
0.0
0.0 | 11.8
17
0.8
0.8
0.8
0.8
0.8
 | 11.8
18
LH WL
0.8
0.8
0.8
0.8
0.8 | 19
.C W
0.9
0.9
0.9
0.9 | 20
/EH W
0.0
0.0
0.0
0.0 | 21
VEC W
0.0
0.0
0.0
0.0 | 22
HC LE
0.0
0.0
0.0
0.0
 | 23
H LE
0.8
0.8
0.8
0.8 | 24
C LF
0.9
0.9
0.9
0.9 | 25
HC E
0.9
0.9
0.9
0.9 | 0.0
26
HC V
0.0
0.0
0.0
0.0
0.0 | 11.8
27
/LEH
0.8
0.8
0.8
0.8
0.8
 | 13.6
28
WLEC V
0.9
0.9
0.9
0.9 | 13.0
29
VLHC
0.9
0.9
0.9
0.9 | 30
WEHC LI
0.0
0.0
0.0
0.0
0.0 | 31
EHC W
0.9
0.9
0.9
0.9
0.9 | 32
VLEHC
0.9
0.9
0.9
0.9 |
| 1 1 2 2 1 2 2 1 2 2 1 2 2 1 2 2 1 2 1 2 1 2 1 2 1 2 1 2 1 2 1 2 1 2 1 2 1 2 1 2
 | 14 Maintenance Demand (kw) 14 14 144,713 i 1 t Baseline 1 8.8 3 8.3 4 8.3 5 8.8 6 16.5

 | B600
b per day
396.5
W
3
0.0
3
0.0
3
0.0
3
0.0
3
0.0
5
0.0
 | perhou
5 16.52
2 3
H
0 0.8
0 0.8
 | 100 watt bu
165
4
E N
0.0
0.0
0.0
0.0
0.0
0.0
0.0
0. | 1b equive
5
0.0
0.0
0.0
0.0
0.0
0.0
0.0
0.0

 | elant
6
W
0.0
0.0
0.0
0.0
0.0
0.0
0.0 | 7
L W
0.8
0.8
0.8
0.8
0.8
0.8
1.6 | 8
VE V
0.0
0.0
0.0
0.0
0.0
0.0 | 11.7
9
VH W
0.0
0.0
0.0
0.0
0.0
0.0 | 11.7
10
VC L4
0.0
0.0
0.0
0.0
0.0
0.0
0.0 | 0.1
11
0.8
0.8
0.8
0.8
0.8
0.8
0.8
1.6 | 0.1
12
H L0
0.8
0.8
0.8
0.8
0.8
0.8
0.8
1.6
 | 0.1
13
EH
0.9
0.9
0.9
0.9
0.9
0.9
0.9
0.9 | 0.0
14
0.0
0.0
0.0
0.0
0.0
0.0
0.0
0.0
0.0 | 0.0
15
HC
0.0
0.0
0.0
0.0
0.0
0.0
0.0
0. | 0.0
16
WL
0.0
0.0
0.0
0.0
0.0
0.0
0.0
0. | 11.8
17
0.8
0.8
0.8
0.8
0.8
0.8
0.8
1.6
 | 11.8
18
UH WL
0.8
0.8
0.8
0.8
0.8
0.8
0.8
0.8 | 19
.C W
0.9
0.9
0.9
0.9
0.9
0.9
1.7 | 20
/EH W
0.0
0.0
0.0
0.0
0.0
0.0
0.0 | 21
VEC W
0.0
0.0
0.0
0.0
0.0
0.0
0.0
0.0 | 22
HC LE
0.0
0.0
0.0
0.0
0.0
0.0
0.0
 | 23
H LE
0.8
0.8
0.8
0.8
0.8
0.8
1.6 | 24
C LF
0.9
0.9
0.9
0.9
0.9
0.9
1.8 | 25
HC E
0.9
0.9
0.9
0.9
0.9
0.9
1.7 | 0.0
26
HC V
0.0
0.0
0.0
0.0
0.0
0.0
0.0 | 11.8
27
/LEH V
0.8
0.8
0.8
0.8
0.8
0.8
1.6
 | 13.6
28
WLEC
0.9
0.9
0.9
0.9
0.9
0.9
0.9
0.9
1.8 | 13.0
29
WLHC
0.9
0.9
0.9
0.9
0.9
0.9
0.9
1.7 | 30
WEHC L4
0.0
0.0
0.0
0.0
0.0
0.0 | 31
EHC W
0.9
0.9
0.9
0.9
0.9
0.9
1.8 | 32
VLEHC
0.9
0.9
0.9
0.9
0.9
0.9
0.9
1.8 |
| 1 2 8 0 2 4 0 0 2 2 6 0
 | 14 Maintenance
Demand (KW) 14 144,713 i 1 1 8.811e 1 8.811e 3 8.83 4 8.3 5 8.8 6 16.6 7 16.5 8 16.5

 | B600
h per day
396.5
W
W
3 0.0
3 0.0
3 0.0
3 0.0
3 0.0
3 0.0
5 0.0
5 0.0
5 0.0
 | perhou
5 16.52
2 3
H
0 0.8
0 0.8
00 0.8
0 0.8
0 0.8
0 0.8
0000000000
 | r 100 watt bu
165
4
E N
0.0
0.0
0.0
0.0
0.0
0.0
0.0
0. | 5
C
0.0
0.0
0.0
0.0
0.0
0.0
0.0
0.0
0.0
0
 | elant
6
W
0.0
0.0
0.0
0.0
0.0
0.0
0.0
0.0
0.0
0
 | 7
L W
0.8
0.8
0.8
0.8
0.8
1.6
1.6
1.6 | 8
VE V
0.0
0.0
0.0
0.0
0.0
0.0
0.0
0.0
0.0 | 9
9
VH W
0.0
0.0
0.0
0.0
0.0
0.0
0.0
0.0
0.0 | 11.7
10
VC L4
0.0
0.0
0.0
0.0
0.0
0.0
0.0
0. | 0.1
11
0.8
0.8
0.8
0.8
0.8
0.8
0.8
1.6
1.6
1.6 | 0.1
12
H L0
0.8
0.8
0.8
0.8
0.8
0.8
1.6
1.6
1.6 | 0.1
13
EH
0.9
0.9
0.9
0.9
0.9
0.9
0.9
1.7
1.7
1.7 | 0.0
14
0.0
0.0
0.0
0.0
0.0
0.0
0.0
0.0
0.0
0.
 | 0.0
15
HC
0.0
0.0
0.0
0.0
0.0
0.0
0.0
0. | 0.0
16
WL
0.0
0.0
0.0
0.0
0.0
0.0
0.0
0. | 11.8
17
0.8
0.8
0.8
0.8
0.8
1.6
1.6
1.6
1.6 | 11.8
18
UH WL
0.8
0.8
0.8
0.8
0.8
0.8
1.6
1.6
1.6 | 19
.C W
0.9
0.9
0.9
0.9
0.9
0.9
1.7
1.7
1.7 | 20
/EH W
0.0
0.0
0.0
0.0
0.0
0.0
0.0
0.0
 | 21
VEC W
0.0
0.0
0.0
0.0
0.0
0.0
0.0
0.0
0.0 | 22
HC LE
0.0
0.0
0.0
0.0
0.0
0.0
0.0
0.0
0.0
0.
 | 23
0.8
0.8
0.8
0.8
0.8
0.8
1.6
1.6
1.6 | 24
C LF
0.9
0.9
0.9
0.9
0.9
1.8
1.8
1.8 | 25
HC E
0.9
0.9
0.9
0.9
0.9
1.7
1.7
1.7 | 26
HC V
0.0
0.0
0.0
0.0
0.0
0.0
0.0
0.0
0.0 | 11.8
27
/LEH V
0.8
0.8
0.8
0.8
0.8
1.6
1.6
1.6 | 13.6
28
WLEC V
0.9
0.9
0.9
0.9
0.9
0.9
0.9
1.8
1.8
1.8
 | 13.0
29
WLHC 0
0.9
0.9
0.9
0.9
0.9
0.9
1.7
1.7 | 30
WEHC L4
0.0
0.0
0.0
0.0
0.0
0.0
0.0
0.0
0.0
0. | 31
EHC W
0.9
0.9
0.9
0.9
0.9
1.8
1.8
1.8 | 32
//EHC
0.9
0.9
0.9
0.9
0.9
1.8
1.8
1.8 |
| 1 2.4 0.0 0.0 2.4 0.0 0.0 2.4 2.4 2.6 0.0 2.7 2.6 0.0 2.4 2.7 2.6 0.0 2.4 2.7 2.6 0.0 2.4 2.7 2.6 0.0 2.4 2.7 2.6 0.0 2.4 2.7 2.6 0.0 2.4 2.7 2.6 0.0 2.4 2.7 2.6 0.0 2.4 2.7 2.6 0.0 2.4 2.7 2.6 0.0 2.4 2.7 2.6 0.0 2.4 2.7 2.6 0.0 2.4 2.7 2.6 0.0 2.4 2.7 2.6 0.0 2.4 2.7 2.6 0.0 2.4 2.7 2.6 0.0 2.4 2.7 2.6 0.0 2.4 2.7 2.6 0.0 2.4 2.7 2.6 0.0 2.4 2.7 2.6 0.0 2.7 2.6 0.0 2.7 2.6 0.0 2.7
 | 14 Maintenance Demand (KW) 14 144,713 i 144,713 1 t Baseline 1 2 8.3 3 8.3 4 8.3 5 8.3 5 8.3 6 15.5 7 16.6 8 16.5 9 16.5 9 16.5

 | B600 h per day 396.5 W 3 0.0 3 0.03 0.03 0.03 0.03 0.03 0.03 0.03 0.03 0.03 0.03 0.03 0.03 0.03 0.03 0.03 0.03 0.03 0.03 0.04 0.05 0.05 0.04
 | perhou
5 16.52
2 3
H
0 0.8
0 0.8
00 0.8
0 0.8
00
 | r 100 watt bu
165
4
E N
0.0
0.0
0.0
0.0
0.0
0.0
0.0
0. | S
C
0.0
0.0
0.0
0.0
0.0
0.0
0.0
0.0
0.0
0
 | elant
6
W
0.0
0.0
0.0
0.0
0.0
0.0
0.0
0.0
0.0
0
 | 7
L W
0.8
0.8
0.8
0.8
1.6
1.6
1.6
1.6 | 8
VE V
0.0
0.0
0.0
0.0
0.0
0.0
0.0
0.0
0.0 | 9
9
VH W
0.0
0.0
0.0
0.0
0.0
0.0
0.0
0.0
0.0
0. | 11.7
10
VC L4
0.0
0.0
0.0
0.0
0.0
0.0
0.0
0. | 0.1
11
0.8
0.8
0.8
0.8
0.8
0.8
1.6
1.6
1.6
1.6 | 0.1
12
H U
0.8
0.8
0.8
0.8
0.8
1.6
1.6
1.6
1.6
1.6 | 0.1
13
EH
0.9
0.9
0.9
0.9
0.9
0.9
0.9
1.7
1.7
1.7
1.7 | 0.0
14
0.0
0.0
0.0
0.0
0.0
0.0
0.0
0.0
0.0
0.
 | 0.0
15
HC
0.0
0.0
0.0
0.0
0.0
0.0
0.0
0. | 0.0
16
WL
0.0
0.0
0.0
0.0
0.0
0.0
0.0
0. | 11.8
17
0.8
0.8
0.8
0.8
0.8
0.8
0.8
0.8
1.6
1.6
1.6
1.6
1.6 | 11.8
18
UH WL
0.8
0.8
0.8
0.8
0.8
0.8
0.8
0.8 | 19
.C W
0.9
0.9
0.9
0.9
0.9
0.9
1.7
1.7
1.7 | 20
/EH W
0.0
0.0
0.0
0.0
0.0
0.0
0.0
0.0
0.0
 | 21
VEC W
0.0
0.0
0.0
0.0
0.0
0.0
0.0
0.0
0.0
0. | 22
HC LE
0.0
0.0
0.0
0.0
0.0
0.0
0.0
0.0
0.0
0.
 | 23
EH LE
0.8
0.8
0.8
0.8
0.8
1.6
1.6
1.6
1.6 | 24
C LF
0.9
0.9
0.9
0.9
0.9
1.8
1.8
1.8
1.8 | 25
HC E
0.9
0.9
0.9
0.9
0.9
1.7
1.7
1.7
1.7 | 26
HC V
0.0
0.0
0.0
0.0
0.0
0.0
0.0
0.0
0.0
0. | 27
/LEH
0.8
0.8
0.8
0.8
0.8
0.8
1.6
1.6
1.6
1.6 | 13.6
28
WLEC
0.9
0.9
0.9
0.9
0.9
0.9
0.9
1.8
1.8
1.8
1.8
 | 13.0
29
NLHC
0.9
0.9
0.9
0.9
0.9
0.9
1.7
1.7
1.7
1.7 | 30
WEHC L4
0.0
0.0
0.0
0.0
0.0
0.0
0.0
0.0
0.0
0. | 31
EHC V
0.9
0.9
0.9
0.9
1.8
1.8
1.8
1.8 | 32
//EHC
0.9
0.9
0.9
0.9
0.9
1.8
1.8
1.8
1.8 |
| 15 25 26 00 24 00 00 00 24 25 00 00 24 25 00 00 24 25 00 00 00 00 00 24 27 25 00 24 27 25 00 24 27 25 00 24 27 25 00 24 27 25 00 24 27 25 00 24 27 25 00 24 27 25 00 24 27 25 00 24 24 24 24 24 24 24 24 24 24 24 24 25 00 24 24 24 24 <td>14 Maintenance
Demand (kW) 14 144,713 1 8.81 2 8.8 3 8.8 6 16.5 7 16.5 9 16.5 10 2.4 11 2.4</td> <td>B600 'h per day 396.5 1 2 W 3 0.03 3 0.03 3 0.03 3 0.04 5 0.05 0.05 0.05 0.08 0.08</td> <td>perhou
5 16.52
2 3
H
0 0.8
0 0.8
0 0.8
0 0.8
0 0.8
0 0.8
0 0.8
0 0.8
0 1.6
0 1.6
0 1.6
0 1.6
0 2.4
0 2.4
0 2.4</td> <td>100 watt bu
165
E N
0.0
0.0
0.0
0.0
0.0
0.0
0.0
0.</td> <td>31b equive
5
C
0.0
0.0
0.0
0.0
0.0
0.0
0.0
0.0
0.0
0</td> <td>elant
6
W
0.0
0.0
0.0
0.0
0.0
0.0
0.0
0.0
0.0
0</td> <td>7
L V
0.8
0.8
0.8
0.8
0.8
1.6
1.6
1.6
1.6
2.4
2.4</td> <td>8
VE V
0.0
0.0
0.0
0.0
0.0
0.0
0.0
0.0
0.0
0.</td> <td>11.7
9
VH W
0.0
0.0
0.0
0.0
0.0
0.0
0.0
0.0
0.0
0.</td> <td>11.7
10
VC
0.0
0.0
0.0
0.0
0.0
0.0
0.0
0.</td> <td>0.1
11
0.8
0.8
0.8
0.8
0.8
0.8
0.8
0.8</td> <td>0.1
12
H U
0.8
0.8
0.8
0.8
0.8
0.8
1.6
1.6
1.6
1.6
2.4
2.4</td> <td>0.1
13
0.9
0.9
0.9
0.9
0.9
0.9
0.9
1.7
1.7
1.7
1.7
2.6
2.6</td> <td>0.0
14
0.0
0.0
0.0
0.0
0.0
0.0
0.0
0.</td> <td>0.0
15
HC
0.0
0.0
0.0
0.0
0.0
0.0
0.0
0.</td> <td>0.0
16
WIL
0.0
0.0
0.0
0.0
0.0
0.0
0.0
0.</td> <td>11.8
17
0.8
0.8
0.8
0.8
0.8
0.8
0.8
1.6
1.6
1.6
1.6
1.6
2.4
2.4</td> <td>11.8
18
UH WL
0.8
0.8
0.8
0.8
0.8
0.8
1.6
1.6
1.6
1.6
1.6
2.4
2.4</td> <td>19
.C W
0.9
0.9
0.9
0.9
1.7
1.7
1.7
1.7
2.6
2.6</td> <td>20
/EH W
0.0
0.0
0.0
0.0
0.0
0.0
0.0
0.0
0.0
0.</td> <td>21
W
0.0
0.0
0.0
0.0
0.0
0.0
0.0
0.0
0.0
0</td> <td>22
HC LE
0.0
0.0
0.0
0.0
0.0
0.0
0.0
0.0
0.0
0.</td> <td>23
H LE
0.8
0.8
0.8
0.8
0.8
1.6
1.6
1.6
1.6
1.6
2.4
2.4</td> <td>24
0.9
0.9
0.9
0.9
1.8
1.8
1.8
1.8
1.8
1.8
2.7
2.7</td> <td>25
HC E
0.9
0.9
0.9
0.9
0.9
1.7
1.7
1.7
1.7
1.7
2.6
2.6</td> <td>26
HC W
0.0
0.0
0.0
0.0
0.0
0.0
0.0
0.0
0.0
0.</td> <td>11.8
27
/LEH
0.8
0.8
0.8
0.8
0.8
0.8
0.8
1.6
1.6
1.6
1.6
1.6
2.4
2.4</td> <td>13.6
28
WLEC
0.9
0.9
0.9
0.9
0.9
0.9
0.9
0.9
1.8
1.8
1.8
1.8
1.8
1.8
2.7
2.7</td> <td>13.0
29
MLHC
0.9
0.9
0.9
0.9
0.9
1.7
1.7
1.7
1.7
2.6
2.6</td> <td>12.9
30
WEHC LE
0.0
0.0
0.0
0.0
0.0
0.0
0.0
0.</td> <td>31
EHC V
0.9
0.9
0.9
0.9
0.9
1.8
1.8
1.8
1.8
1.8
1.8
2.7
2.7</td> <td>32
/LEHC
0.9
0.9
0.9
0.9
1.8
1.8
1.8
1.8
1.8
1.8
2.7
2.7</td>
 | 14 Maintenance
Demand (kW) 14 144,713 1 8.81 2 8.8 3 8.8 6 16.5 7 16.5 9 16.5 10 2.4 11 2.4

 | B600 'h per day 396.5 1 2 W 3 0.03 3 0.03 3 0.03 3 0.04 5 0.05 0.05 0.05 0.08 0.08
 | perhou
5 16.52
2 3
H
0 0.8
0 0.8
0 0.8
0 0.8
0 0.8
0 0.8
0 0.8
0 0.8
0 1.6
0 1.6
0 1.6
0 1.6
0 2.4
0 2.4
0 2.4
 | 100 watt bu
165
E N
0.0
0.0
0.0
0.0
0.0
0.0
0.0
0. | 31b equive
5
C
0.0
0.0
0.0
0.0
0.0
0.0
0.0
0.0
0.0
0

 | elant
6
W
0.0
0.0
0.0
0.0
0.0
0.0
0.0
0.0
0.0
0 | 7
L V
0.8
0.8
0.8
0.8
0.8
1.6
1.6
1.6
1.6
2.4
2.4 | 8
VE V
0.0
0.0
0.0
0.0
0.0
0.0
0.0
0.0
0.0
0. | 11.7
9
VH W
0.0
0.0
0.0
0.0
0.0
0.0
0.0
0.0
0.0
0. | 11.7
10
VC
0.0
0.0
0.0
0.0
0.0
0.0
0.0
0. | 0.1
11
0.8
0.8
0.8
0.8
0.8
0.8
0.8
0.8 | 0.1
12
H
U
0.8
0.8
0.8
0.8
0.8
0.8
1.6
1.6
1.6
1.6
2.4
2.4 | 0.1
13
0.9
0.9
0.9
0.9
0.9
0.9
0.9
1.7
1.7
1.7
1.7
2.6
2.6 | 0.0
14
0.0
0.0
0.0
0.0
0.0
0.0
0.0
0. | 0.0
15
HC
0.0
0.0
0.0
0.0
0.0
0.0
0.0
0. | 0.0
16
WIL
0.0
0.0
0.0
0.0
0.0
0.0
0.0
0. | 11.8
17
0.8
0.8
0.8
0.8
0.8
0.8
0.8
1.6
1.6
1.6
1.6
1.6
2.4
2.4
 | 11.8
18
UH WL
0.8
0.8
0.8
0.8
0.8
0.8
1.6
1.6
1.6
1.6
1.6
2.4
2.4 | 19
.C W
0.9
0.9
0.9
0.9
1.7
1.7
1.7
1.7
2.6
2.6 | 20
/EH W
0.0
0.0
0.0
0.0
0.0
0.0
0.0
0.0
0.0
0. | 21
W
0.0
0.0
0.0
0.0
0.0
0.0
0.0
0.0
0.0
0 | 22
HC LE
0.0
0.0
0.0
0.0
0.0
0.0
0.0
0.0
0.0
0.
 | 23
H LE
0.8
0.8
0.8
0.8
0.8
1.6
1.6
1.6
1.6
1.6
2.4
2.4 | 24
0.9
0.9
0.9
0.9
1.8
1.8
1.8
1.8
1.8
1.8
2.7
2.7 | 25
HC E
0.9
0.9
0.9
0.9
0.9
1.7
1.7
1.7
1.7
1.7
2.6
2.6 | 26
HC W
0.0
0.0
0.0
0.0
0.0
0.0
0.0
0.0
0.0
0. | 11.8
27
/LEH
0.8
0.8
0.8
0.8
0.8
0.8
0.8
1.6
1.6
1.6
1.6
1.6
2.4
2.4
 | 13.6
28
WLEC
0.9
0.9
0.9
0.9
0.9
0.9
0.9
0.9
1.8
1.8
1.8
1.8
1.8
1.8
2.7
2.7 | 13.0
29
MLHC
0.9
0.9
0.9
0.9
0.9
1.7
1.7
1.7
1.7
2.6
2.6 | 12.9
30
WEHC LE
0.0
0.0
0.0
0.0
0.0
0.0
0.0
0. | 31
EHC V
0.9
0.9
0.9
0.9
0.9
1.8
1.8
1.8
1.8
1.8
1.8
2.7
2.7 | 32
/LEHC
0.9
0.9
0.9
0.9
1.8
1.8
1.8
1.8
1.8
1.8
2.7
2.7 |
| 16 248 00 24 00 0.0 0.0 24 2.4 2.6 00 0.0 0.0 2.4 2.7 2.6 00 2.4 2.7 2.6 00 2.4 2.7 2.6 00 2.4 2.7 2.6 00 2.4 2.7 2.6 00 2.4 2.7 2.6 00 2.4 2.7 2.6 00 2.4 2.7 2.6 00 2.4 2.7 2.6 00 2.4 2.7 2.6 00 2.4 2.7 2.6 00 2.4 2.7 2.6 00 0.6 1.8 1.7 00 1.6 1.8 1.7 00 1.6 1.8 1.7 00 1.6 1.8 1.7 00 0.6 1.8 1.7 0.0 0.6 1.8 1.7 0.0 0.6 1.8 1.7 0.0 0.6 1.8 1.7 0.0 0.6 1.8 1.7 0.0 0.6
 | Image: Second
 | B600
P per day
396.5
W
W
3 0.0
3 0.0
3 0.0
3 0.0
3 0.0
3 0.0
3 0.0
3 0.0
3 0.0
3 0.0
5 0.0
5 0.0
5 0.0
5 0.0
8 0.0
 | <pre>per hou 5 16.52 2 3 H 0 0.8 0 0</pre>
 | 100 watt bu
160 w | JIb equive
5
C
0.0
0.0
0.0
0.0
0.0
0.0
0.0

 | elant
6
W
0.0
0.0
0.0
0.0
0.0
0.0
0.0
0.0
0.0
0 | 7
0.8
0.8
0.8
0.8
0.8
0.8
1.6
1.6
1.6
1.6
1.6
2.4
2.4
2.4
2.4
2.4 | 8
VE V
0.0
0.0
0.0
0.0
0.0
0.0
0.0
0.0
0.0
0.
 | 11.7
9
VH W
0.0
0.0
0.0
0.0
0.0
0.0
0.0
0.0
0.0
0. | 11.7
10
VC 45
0.0
0.0
0.0
0.0
0.0
0.0
0.0
0. | 0.1
11
0.8
0.8
0.8
0.8
0.8
0.8
0.8
0.8 | 0.1
12
H U
0.8
0.8
0.8
0.8
0.8
0.8
0.8
1.6
1.6
1.6
1.6
1.6
1.6
2.4
2.4
2.4
2.4 | 0.1
13
EH
0.9
0.9
0.9
0.9
0.9
1.7
1.7
1.7
1.7
2.6
2.6
2.6
2.6 | 0.0
14
0.0
0.0
0.0
0.0
0.0
0.0
0.0
0.
 | 0.0
15
HC
0.0
0.0
0.0
0.0
0.0
0.0
0.0
0. | 0.0
16
WLI
0.0
0.0
0.0
0.0
0.0
0.0
0.0
0. | 11.8
17
0.8
0.8
0.8
0.8
0.8
0.8
1.6
1.6
1.6
1.6
1.6
2.4
2.4
2.4
2.4 | 11.8
18
UH WL
0.8
0.8
0.8
0.8
0.8
1.6
1.6
1.6
1.6
1.6
1.6
1.4
2.4
2.4
2.4
2.4 | 19
0.9
0.9
0.9
0.9
1.7
1.7
1.7
1.7
2.6
2.6
2.6
2.6
2.6 | 20
/EH W
0.0
0.0
0.0
0.0
0.0
0.0
0.0
0.0
0.0
0. | 21
W
0.0
0.0
0.0
0.0
0.0
0.0
0.0
0.0
0.0
0
 | 22
HC LE
0.0
0.0
0.0
0.0
0.0
0.0
0.0
0.0
0.0
0. | 23
H Lf
0.8
0.8
0.8
0.8
0.8
1.6
1.6
1.6
1.6
1.6
2.4
2.4
2.4
2.4 | 24
0.9
0.9
0.9
0.9
0.9
1.8
1.8
1.8
1.8
1.8
2.7
2.7
2.7
2.7
2.7 | 25
0.9
0.9
0.9
0.9
0.9
1.7
1.7
1.7
1.7
2.6
2.6
2.6
2.6
2.6
2.6 | 26
HC V
0.0
0.0
0.0
0.0
0.0
0.0
0.0
0.0
0.0
0.
 | 11.8
27
/LEH
0.8
0.8
0.8
0.8
0.8
0.8
0.8
0.8
1.6
1.6
1.6
1.6
1.6
2.4
2.4
2.4
2.4 | 13.6
28
WLEC 0
0.9
0.9
0.9
0.9
0.9
0.9
1.8
1.8
1.8
1.8
1.8
1.8
2.7
2.7
2.7 | 13.0
29
0.9
0.9
0.9
0.9
0.9
0.9
1.7
1.7
1.7
1.7
2.6
2.6
2.6
2.6 | 30
WEHC LI
0.0
0.0
0.0
0.0
0.0
0.0
0.0
0.0
0.0
0.
 | 31
6HC W
0.9
0.9
0.9
0.9
1.8
1.8
1.8
1.8
1.8
1.8
1.8
7.7
2.7
2.7
2.7 | 32
//EHC
0.9
0.9
0.9
0.9
1.8
1.8
1.8
1.8
1.8
2.7
2.7
2.7
2.7
2.7 |
| 18 155 00 16 00 00 00 00 00 00 16 18 17 00 16 18 17 00 16 18 17 00 16 18 17 00 16 18 17 00 16 18 17 00 16 18 17 00 16 18 17 00 16 18 17 00 16 18 17 00 16 18 17 00 16 16 16<
 | Beam Maintensor 1 Dermand (W) 2 Baseline 1 8.8 2 8.1 3 6.1 5 8.2 6 1.6 7 1.6 9 1.6 10 2.4 11 2.4 12 2.4 13 2.4 14 2.4 13 2.4

 | B600
F per day
396.5
W
3
0.03
0.03
0.03
0.03
0.03
0.03
0.03
0.03
0.03
0.03
0.03
0.03
0.03
0.03
0.03
0.03
0.03
0.03
0.03
0.03
0.03
0.03
0.03
0.03
0.03
0.03
0.03
0.03
0.03
0.03
0.03
0.03
0.03
0.03
0.03
0.03
0.03
0.03
0.03
0.03
0.03
0.03
0.03
0.03
0.03
0.03
0.03
0.03
0.03
0.03
0.03
0.03
0.03
0.03
0.03
0.03
0.03
0.03
0.03
0.03
0.03
0.03
0.03
0.03
0.03
0.03
0.03
0.03
0.03
0.03
0.03
0.03
0.03
0.03
0.03
0.03
0.03
0.03
0.03
0.03
0.03
0.03
0.03
0.03
0.03
0.03
0.03
0.03
0.03
0.03
0.03
0.03
0.03
0.03
0.03
0.03
0.03
0.03
0.03
0.03
0.03
0.03
0.03
0.03
0.03
0.03
0.03
0.03
0.03
0.03
0.03
0.03
0.03
0.03
0.03
0.03
0.03
0.03
0.03
0.03
0.03
0.03
0.03
0.03
0.03
0.03
0.03
0.03
0.03
0.03
0.03
0.03
0.03
0.03
0.03
0.03
0.03
0.03
0.03
0.03
0.03
0.03
0.03
0.03
0.03
0.03
0.03
0.03
0.03
0.03
0.03
0.03
0.03
0.03
0.03
0.03
0.03
0.03
0.03
0.03
0.03
0.03
0.03
0.03
0.03
0.03
0.03
0.03
0.03
0.03
0.03
0.03
0.03
0.03
0.03
0.03
0.03
0.03
0.03
0.03
0.03
0.03
0.03
0.03
0.03
0.03
0.03
0.03
0.03
0.03
0.03
0.03
0.03
0.03
0.03
0.03
0.03
0.03
0.03
0.03
0.03
0.03
0.03
0.03
0.03
0.03
0.03
0.03
0.03
0.03
0.03
0.03
0.03
0.03
0.03
0.03
0.03
0.03
0.03
0.03
0.03
0.03
0.03
0.03
0.03
0.03
0.03
0.03
0.03
0.03
0.03
0.03
0.03
0.03
0.03
0.03
0.03
0.03
0.03
0.03
0.03
0.03
0.03
0.03
0.03
0.03
0.03
0.03
0.03
0.03
0.03
0.03
0.03
0.03
0.03
0.03
0.03
0.03
0.03
0.03
0.03
0.03
0.03
0.03
0.03
0.03
0.03
0.03
0.03
0.03
0.03
0.03
0.03
0.03
0.03
0.03
0.03
0.03
0.03
0.03
0.03
0.03
0.03
0.03
0.03
0.03
0.03
0.03
0.03
0.03
0.03
0.03
0.03
0.03
0.03
0.03
0.03
0.03
0.03
0.03
0.03
0.03
0.03
0.03
0.03
0.03
0.03
0.03
0.03
0.03
0.03
0.03
0.03
0.03
0.03
0.03
0.03
0.03
0.03
0.03
0.03
0.03
0.03
0.03
0.03
0.03
0.03
0.03
0.03
0.03
0.03
0.03
0.03
0.03
0.03
0.03
 | perhou
5 16.52
2 3
H
0 0.8
0 0.8
0 0.8
0 0.8
0 0.8
0 0.8
0 1.6
0 1.6
0 1.6
0 1.6
0 2.4
0 2.4
 | 100 watt bu
165
4
E N
0.0
0.0
0.0
0.0
0.0
0.0
0.0
0. | Ilb equive
5
C
0.0
0.0
0.0
0.0
0.0
0.0
0.0
0.0
0.0
0
 | elant
6
W
0.0
0.0
0.0
0.0
0.0
0.0
0.0
0.0
0.0
0
 | 7 V
0.8 0.8
0.8 0.8
0.8 0.8
1.6
1.6
1.6
1.6
1.6
2.4
2.4
2.4
2.4
2.4
2.4 | 8
VE V
0.0
0.0
0.0
0.0
0.0
0.0
0.0
0.0
0.0
0. | 11.7
9
VH W
0.0
0.0
0.0
0.0
0.0
0.0
0.0
0.0
0.0
0. | 11.7
10
VC
0.0
0.0
0.0
0.0
0.0
0.0
0.0
0. | 0.1
11
0.8
0.8
0.8
0.8
0.8
0.8
0.8
0.8 | 0.1
12
H 0.8
0.8
0.8
0.8
0.8
0.8
0.8
1.6
1.6
1.6
1.6
1.6
2.4
2.4
2.4
2.4
2.4 | 0.1
13
0.9
0.9
0.9
0.9
0.9
0.9
0.9
1.7
1.7
1.7
1.7
1.7
2.6
2.6
2.6
2.6 | 0.0
14
0.0
0.0
0.0
0.0
0.0
0.0
0.0
0.
 | 0.0
15
HC
0.0
0.0
0.0
0.0
0.0
0.0
0.0
0. | 0.0
16
WLI
0.0
0.0
0.0
0.0
0.0
0.0
0.0
0. | 11.8
17
0.8
0.8
0.8
0.8
0.8
0.8
0.8
0.8 | 11.8
18
WI
0.8
0.8
0.8
0.8
0.8
0.8
0.8
0.8 | 19
0.9
0.9
0.9
0.9
0.9
1.7
1.7
1.7
1.7
2.6
2.6
2.6
2.6
2.6
2.6 | 20 V/EH WW
0.0
0.0
0.0
0.0
0.0
0.0
0.0
0.0
0.0
0
 | 21
WEC W
0.0
0.0
0.0
0.0
0.0
0.0
0.0
0.0
0.0
0. | 22
HC LE
0.0
0.0
0.0
0.0
0.0
0.0
0.0
0.0
0.0
0.
 | 23
H LL
0.8
0.8
0.8
0.8
0.8
0.8
1.6
1.6
1.6
1.6
1.6
2.4
2.4
2.4
2.4
2.4 | 24
0.9
0.9
0.9
0.9
0.9
0.9
1.8
1.8
1.8
1.8
1.8
1.8
2.7
2.7
2.7
2.7
2.7
2.7
2.7 | 25
HC E
0.9
0.9
0.9
0.9
1.7
1.7
1.7
1.7
2.6
2.6
2.6
2.6
2.6 | 0.0
26
HC W
0.0
0.0
0.0
0.0
0.0
0.0
0.0
0. | 11.8
27
/LEH
0.8
0.8
0.8
0.8
0.8
0.8
0.8
0.8 | 13.6
28
WLEC
0.9
0.9
0.9
0.9
0.9
0.9
0.9
1.8
1.8
1.8
1.8
1.8
1.8
1.8
2.7
2.7
2.7
2.7
 | 13.0
29
0.9
0.9
0.9
0.9
1.7
1.7
1.7
1.7
1.7
2.6
2.6
2.6
2.6
2.6 | 30
WEHC L4
0.0
0.0
0.0
0.0
0.0
0.0
0.0
0.0
0.0
0. | 31
EHC W
0.9
0.9
0.9
0.9
0.9
0.9
0.9
0.9
1.8
1.8
1.8
1.8
1.8
2.7
2.7
2.7
2.7
2.7
2.7 | 32
VLEHC
0.9
0.9
0.9
1.8
1.8
1.8
1.8
1.8
1.8
2.7
2.7
2.7
2.7
2.7
2.7 |
| 19 165 00 1.6 0.0 0.0 1.6 1.7 0.0
 | Beam Maintensor 1 Dermard (W) 1 8seline 2 8seline 3 0.1 4 0.2 5 0.1 6 1.6 7 16.5 9 16.5 10 244 11 244 12 244 13 244 14 244 15 244 16 244

 | B600
b per day
396.5
W
W
3 0.0
3 0.0
3 0.0
3 0.0
3 0.0
3 0.0
3 0.0
3 0.0
3 0.0
5 0.0
5 0.0
5 0.0
5 0.0
8 0.0 | perhou
5 16.52
2 3
H
0 0.8
0 0.2
4
0 0.2
0 0
 | 100 watt bu
165
4
E N
0.0
0.0
0.0
0.0
0.0
0.0
0.0
0.
 | alb equive
5
C
0.0
0.0
0.0
0.0
0.0
0.0
0.0
0.0
0.0
0
 | elant
6
W
0.0
0.0
0.0
0.0
0.0
0.0
0.0
0.0
0.0
0 | 7
U 0.8
0.8
0.8
0.8
0.8
1.6
1.6
1.6
1.6
1.6
2.4
2.4
2.4
2.4
2.4
2.4
2.4
2.4 | 8 VE V 0.0 0.0 0.0 0.0 0.0 0.0 0.0 0.0 0.0 0.
 | 11.7
9
WH W
0.0
0.0
0.0
0.0
0.0
0.0
0.0
0.0
0.0
0. | 11.7
10
0.0
0.0
0.0
0.0
0.0
0.0
0.0 | 0.1
11
0.8
0.8
0.8
0.8
0.8
0.8
1.6
1.6
1.6
1.6
1.6
1.4
2.4
2.4
2.4
2.4
2.4
2.4 | 0.1
12
H U
0.8
0.8
0.8
0.8
0.8
0.8
1.6
1.6
1.6
1.6
1.6
2.4
2.4
2.4
2.4
2.4
2.4
2.4 | 0.1
13
0.9
0.9
0.9
0.9
0.9
0.9
0.9
1.7
1.7
1.7
1.7
2.6
2.6
2.6
2.6
2.6
2.6
2.6 | 0.0
14
0.0
0.0
0.0
0.0
0.0
0.0
0.0
0.
 | 0.0
15
HC
0.0
0.0
0.0
0.0
0.0
0.0
0.0
0. | 0.0
16
WL
0.0
0.0
0.0
0.0
0.0
0.0
0.0
0. | 11.8
17
0.8
0.8
0.8
0.8
0.8
0.8
0.8
0.8 | 11.8
18
WH WH
0.8
0.8
0.8
0.8
0.8
0.8
0.8
1.6
1.6
1.6
1.6
1.6
1.6
2.4
2.4
2.4
2.4
2.4 | 19
0.9
0.9
0.9
0.9
1.7
1.7
1.7
1.7
2.6
2.6
2.6
2.6
2.6
2.6
2.6
2.6
2.6 | 20
//EH W
0.0
0.0
0.0
0.0
0.0
0.0
0.0
0. | 21 W
(C) 00
0.0
0.0
0.0
0.0
0.0
0.0
0.0
 | 22
HC LE
0.0
0.0
0.0
0.0
0.0
0.0
0.0
0.0
0.0
0. | 23
H LE
0.8
0.8
0.8
0.8
1.6
1.6
1.6
1.6
1.6
2.4
2.4
2.4
2.4
2.4
2.4
2.4
2.4
 | 24
C U
0.9
0.9
0.9
1.8
1.8
1.8
1.8
1.8
2.7
2.7
2.7
2.7
2.7
2.7
2.7
2.7
2.7
2.7 | 25
HC E
0.9
0.9
0.9
0.9
1.7
1.7
1.7
1.7
2.6
2.6
2.6
2.6
2.6
2.6
2.6 | 26
HC W
0.0
0.0
0.0
0.0
0.0
0.0
0.0
0.0
0.0
0. | 27
/LEH
0.8
0.8
0.8
0.8
0.8
1.6
1.6
1.6
1.6
1.6
1.6
1.6
1.4
2.4
2.4
2.4
2.4
2.4
2.4
2.4
2 | 13.6
28
WLEC
0.9
0.9
0.9
0.9
0.9
0.9
0.9
1.8
1.8
1.8
1.8
1.8
1.8
2.7
2.7
2.7
2.7
2.7
2.7
2.7
2.7 | 13.0
29
0.9
0.9
0.9
0.9
0.9
0.9
1.7
1.7
1.7
1.7
1.7
2.6
2.6
2.6
2.6
2.6
2.6
2.6
2.6 | 30
WEHC L4
0.0
0.0
0.0
0.0
0.0
0.0
0.0
0.0
0.0
0.
 | 31
EHC W
0.9
0.9
0.9
1.8
1.8
1.8
1.8
1.8
1.8
1.8
7
2.7
2.7
2.7
2.7
2.7
2.7
2.7 | 32
VLEHC
0.9
0.9
0.9
1.8
1.8
1.8
1.8
1.8
2.7
2.7
2.7
2.7
2.7
2.7
2.7
2.7 |
| 1 155 0.0 1.6 0.0 0.0 0.0 1.6 1.6 1.7 0.0
 | Beam Maintensor 1 Dermard (W) 1 16,713 2 Bsseller 3 61 4 62 5 61 6 165 7 165 8 161 9 165 10 244 11 244 13 244 14 244 15 244 16 244 17 244 18 165

 | B600 h per day 396.5 1 2 3 3 0.03 3 0.03 0.03 0.03 0.03 0.03 0.03 0.04 5 0.05 0.06 8 0.06 8 0.06 8 0.07 8 0.08 0.04 8 0.05
 | per hou
5 16.52
2 3
H
0 0.8
0 1.6
0 1.6
0 1.6
0 1.6
0 1.6
0 1.6
0 1.6
0 2.4
0 2.
 | 100 watt bu
165
4
8
0.0
0.0
0.0
0.0
0.0
0.0
0.0 | Ib equive 5 C 0.0
 | elant
6
W
0.0
0.0
0.0
0.0
0.0
0.0
0.0
0.0
0.0
0
 | 7 U 0.8
0.8
0.8
0.8
0.8
0.8
0.8
0.8
0.8
0.8 | 8 VE V 0.0 0.0 0.0 0.0 0.0 0.0 0.0 0.0 0.0 0. | 11.7
9
VH W
0.0
0.0
0.0
0.0
0.0
0.0
0.0
0.0
0.0
0. | 11.7
10
10
0.0
0.0
0.0
0.0
0.0
0.0 | 0.1
11
0.8
0.8
0.8
0.8
0.8
0.8
0.8
0.8 | 0.1
12
H 0.8
0.8
0.8
0.8
0.8
0.8
1.6
1.6
1.6
1.6
1.6
1.6
1.4
2.4
2.4
2.4
2.4
2.4
2.4
2.4
1.6 | 0.1
13
EH
0.9
0.9
0.9
0.9
0.9
1.7
1.7
1.7
1.7
1.7
2.6
2.6
2.6
2.6
2.6
2.6
2.6
2.6 | 0.0
14
0.0
0.0
0.0
0.0
0.0
0.0
0.0
0.
 | 0.0
15
0.0
0.0
0.0
0.0
0.0
0.0
0.0
0. | 0.0
16
WLI
0.0
0.0
0.0
0.0
0.0
0.0
0.0
0. | 11.8
17
0.8
0.8
0.8
0.8
0.8
0.8
0.8
0.8 | 11.8
18
UH
0.8
0.8
0.8
0.8
0.8
0.8
0.8
1.6
1.6
1.6
1.6
1.6
1.6
2.4
2.4
2.4
2.4
2.4
2.4
2.4
1.6 | 19
C W
0.9
0.9
0.9
0.9
0.9
0.9
1.7
1.7
1.7
2.6
2.6
2.6
2.6
2.6
2.6
2.6
2.6 | 20
//EH W
0.0
0.0
0.0
0.0
0.0
0.0
0.0
0.
 | 21
WEC W
0.0
0.0
0.0
0.0
0.0
0.0
0.0
0.0
0.0
0. | 22
HC LE
0.0
0.0
0.0
0.0
0.0
0.0
0.0
0.0
0.0
0.
 | 23
0.8
0.8
0.8
0.8
0.8
0.8
0.8
0.8
0.8
1.6
1.6
1.6
1.6
2.4
2.4
2.4
2.4
2.4
2.4
2.4
2.4
1.6 | 24
C L
0.9
0.9
0.9
0.9
0.9
1.8
1.8
1.8
1.8
1.8
2.7
2.7
2.7
2.7
2.7
2.7
2.7
2.7
1.8 | 25
HC E
0.9
0.9
0.9
0.9
1.7
1.7
1.7
2.6
2.6
2.6
2.6
2.6
2.6
2.6
2.6
2.6
2.6 | 0.0
26
HC V
0.0
0.0
0.0
0.0
0.0
0.0
0.0
0. | 11.8
27
0.8
0.8
0.8
0.8
0.8
0.8
0.8
0.8
0.8
0.8 | 13.6
28
WLEC
0.9
0.9
0.9
0.9
0.9
1.8
1.8
1.8
1.8
1.8
2.7
2.7
2.7
2.7
2.7
2.7
2.7
2.7
1.8
 | 13.0
29
0.9
0.9
0.9
0.9
0.9
0.9
0.9
0.9
0.9
0. | 12.9
WEHC L4
0.0
0.0
0.0
0.0
0.0
0.0
0.0
0. | 31
EHC W
0.9
0.9
0.9
0.9
0.9
1.8
1.8
1.8
1.8
1.8
2.7
2.7
2.7
2.7
2.7
2.7
2.7
1.8 | 32
VLEHC
0.9
0.9
0.9
0.9
1.8
1.8
1.8
1.8
1.8
1.8
2.7
2.7
2.7
2.7
2.7
2.7
2.7
1.8 |
| 23 8.3 0.0 0.8 0.0 0.0 0.0 0.0
 | B Waintenzee permand (W) 144,133 1 t Baseline 2 8.8 3 3 3 8.8 4 9.8 16 7 16.6 8 9 16.1 2.44 10 2.44 13 2 2.8 14 10 2.44 13 2 2.43 14 12 2.44 14 13 2.44 14 14 2.44 15 16 2.44 14 13 2.44 14 14 2.44 14 15 2.44 14 16 2.44 14 18 16.1 14 18 16.1 16 19 16.1 16

 | B600 per day 396.3 W 3 0.03 3 0.03 3 0.03 0.03 0.04 5 0.05 5 0.08 0.08 0.08 0.08 0.08 0.08 0.010 5 0.020 5 0.030 6 0.040 5 0.05
 | perhouses
16.52
2 33
H
0 0.88
0 0.88
0 0.88
0 0.88
0 0.88
0 0.88
0 0.88
0 1.66
0 1.66
0 1.66
0 1.66
0 2.44
0 2
 | 100 watt bu
165
4
8
8
0.0
0.0
0.0
0.0
0.0
0.0
0. | Ib equive 5 C 0.0
 | elant
6
W
0.0
0.0
0.0
0.0
0.0
0.0
0.0
0.0
0.0
0
 | 7 U W 0.8 0.8 0.8 0.8 0.8 0.8 1.6 1.6 1.6 1.6 2.4 2.4 2.4 2.4 2.4 2.4 2.4 1.6 1.6 1.6 1.6 1.6 1.6 1.6 1.6 1.6 1.6 | 8 VE V 0.0 0.0 0.0 0.0 0.0 0.0 0.0 0.0 0.0 0. | 11.7
9
0.0
0.0
0.0
0.0
0.0
0.0
0.0
0.0
0.0
0 | 11.7
10
0.0
0.0
0.0
0.0
0.0
0.0
0.0 | 0.1
11
0.8
0.8
0.8
0.8
0.8
0.8
0.8
0.8 | 0.1
12
H
0.8
0.8
0.8
0.8
0.8
0.8
1.6
1.6
1.6
1.6
2.4
2.4
2.4
2.4
2.4
2.4
2.4
2.4 | 0.1
13
0.9
0.9
0.9
0.9
0.9
0.9
1.7
1.7
1.7
1.7
2.6
2.6
2.6
2.6
2.6
2.6
2.6
2.6 | 0.0 14 14 10 0.0 0.0 0.0 0.0 0.0 0.0 0.0 0.0 0.0
 | 0.0
15
HC
0.0
0.0
0.0
0.0
0.0
0.0
0.0
0. | 0.0
16
4
4
4
4
4
4
4
4
4
4
4
4
4 | 11.8
17
0.8
0.8
0.8
0.8
0.8
0.8
0.8
0.8 | 11.8
18
0.8
0.8
0.8
0.8
0.8
0.8
0.8
0. | 19
C W
0.9
0.9
0.9
0.9
1.7
1.7
1.7
1.7
2.6
2.6
2.6
2.6
2.6
2.6
2.6
2.6 | 20
/EH W
0.0
0.0
0.0
0.0
0.0
0.0
0.0
0.
 | 21
WEC W
0.0
0.0
0.0
0.0
0.0
0.0
0.0
0.0
0.0
0. | 22
HC LE
0.0
0.0
0.0
0.0
0.0
0.0
0.0
0.0
0.0
0.
 | 23
0.8
0.8
0.8
0.8
0.8
0.8
1.6
1.6
1.6
1.6
2.4
2.4
2.4
2.4
2.4
2.4
2.4
2.4
2.4
1.6
1.6 | 24
C U
0.9
0.9
0.9
0.9
0.9
0.9
0.9
0.9
0.9
1.8
1.8
1.8
1.8
2.7
2.7
2.7
2.7
2.7
2.7
1.8
1.8
1.8 | 25
HC E
0.9
0.9
0.9
0.9
1.7
1.7
1.7
2.6
2.6
2.6
2.6
2.6
2.6
2.6
2.6
2.6
2.6 | 0.0
HC 0.0
HC 0.0
0.0
0.0
0.0
0.0
0.0
0.0
0.0
0.0
0.0 | 11.8
27
7/LEH V
0.8
0.8
0.8
0.8
0.8
0.8
0.8
0.8
0.8
0.8 |
13.6
28
0.9
0.9
0.9
0.9
0.9
0.9
0.9
0.9
0.9
0.9 | 13.0
29
WLHC V
0.9
0.9
0.9
0.9
0.9
0.9
0.9
0.9
0.9
0.9 | 12.9
30
WEHC 4
0.0
0.0
0.0
0.0
0.0
0.0
0.0
0. | 31
EHC 0.9
0.9
0.9
0.9
0.9
1.8
1.8
1.8
1.8
1.8
1.8
2.7
2.7
2.7
2.7
2.7
2.7
2.7
2.7
2.7
2.7 | 32
VLEHC
0.9
0.9
0.9
0.9
0.9
1.8
1.8
1.8
1.8
1.8
1.8
1.8
1.8 |
| bit bit <td>B Waintenzes permand (W) 144,713 1 t Baseline 2 8.8 3 3 8.3 4 8.8 16 5 8.8 6 16.6 7 7 16.6 8 16.6 10 244,84 12 244,84 14 244,14 13 244,14 14 244,14 14 244,14 14 244,14 15 244,14 16 244,14 16 244,14 16 244,14 16 244,14 16 244,14 16 244,14 16 244,14 16 244,14 16 244,14 16 244,14 16 244,14 16 244,14 16 244,14 16 244,14 16 244,14 16 244,14 16 24 16 24 16 24 16 24 16 24 16 24 16 24 16 24</td> <td>BB00 396.3 396.3 3 3 0.0 3 0.0 3 0.0 3 0.0 3 0.0 3 0.0 3 0.0 5 0.0 5 0.0 5 0.0 8 0.0 8 0.0 8 0.0 5 0.0 5 0.0 5 0.0 5 0.0 5 0.0 5 0.0 5 0.0 5 0.0 5 0.0 5 0.0 5 0.0 5 0.0 5 0.0</td> <td>perhouse
5 16522
2 3 3
9 0.88
0 0.</td> <td>100 watth but
165
4
0.0
0.0
0.0
0.0
0.0
0.0
0.0</td> <td>LIb equive
C 0.0
C 0.0
0.0
0.0
0.0
0.0
0.0
0.0
0.0</td> <td>elant
0
0
0
0
0
0
0
0
0
0
0
0
0</td> <td>7 W W 0.8 0.8 0.8 0.8 0.8 0.8 0.8 0.8 0.8 0.8</td> <td>8
0
0
0
0
0
0
0
0
0
0
0
0
0</td> <td>11.7
9
9
VH W
0.0
0.0
0.0
0.0
0.0
0.0
0.0
0.0
0.0
0.</td> <td>11.7
10
10
0.0
0.0
0.0
0.0
0.0
0.0</td> <td>0.1
111
0.8
0.8
0.8
0.8
0.8
0.8
0.8
0.8</td> <td>0.1
12
H US
0.8
0.8
0.8
0.8
0.8
0.8
0.8
0.8</td> <td>01
13
0.9
0.9
0.9
0.9
0.9
0.9
0.9
0.9</td> <td>0.0 14 1 1 EE 0.0 0.0 0.0 0.0 0.0 0.0 0.0 0.0 0.0</td> <td>0.0 15 HC 0.0 0.0 0.0 0.0 0.0 0.0 0.0 0.0 0.0 0.</td> <td>600
16
WLU
00
00
00
00
00
00
00
00
00
0</td> <td>111.8
117
10
10
10
10
10
10
10
10
10
10</td> <td>11.8
18
W WU
0.8
0.8
0.8
0.8
0.8
0.8
0.8
0.8</td> <td>19
C W
0.9
0.9
0.9
0.9
0.9
0.9
0.9
0.9
0.9
0.9</td> <td>20
EH W
0.0
0.0
0.0
0.0
0.0
0.0
0.0
0.</td> <td>21 W
0.0
0.0
0.0
0.0
0.0
0.0
0.0
0.0
0.0
0.</td> <td>22 LE CONTRACTOR CONTE</td> <td>23
HH LE
0.8
0.8
0.8
0.8
0.8
0.8
0.8
0.8
0.8
0.8</td> <td>24
0.9
0.9
0.9
0.9
1.8
1.8
1.8
1.8
2.7
2.7
2.7
2.7
2.7
2.7
2.7
1.8
1.8
1.8
1.8</td> <td>25
HC E
0.9
0.9
0.9
0.9
0.9
0.9
0.9
0.9
0.9
0.9</td> <td>26
26
0
0
0
0
0
0
0
0
0
0
0
0
0
0
0
0
0</td> <td>11.8
27
7/LEH
0.8
0.8
0.8
0.8
0.8
0.8
0.8
0.8
0.8
0.8</td> <td>28
28
09
0.9
0.9
0.9
0.9
0.9
0.9
0.9
0.9
0.9</td> <td>13.0
29
0.9
0.9
0.9
0.9
0.9
0.9
0.9
0.9
0.9
0.</td> <td>30
WEHC LL
0.0
0.0
0.0
0.0
0.0
0.0
0.0
0</td> <td>31 W
0.9
0.9
0.9
0.9
0.9
0.9
0.9
0.9
0.9
0.9</td> <td>32
//EHC
0.9
0.9
0.9
0.9
1.8
1.8
1.8
1.8
2.7
2.7
2.7
2.7
2.7
2.7
2.7
2.7</td>
 | B Waintenzes permand (W) 144,713 1 t Baseline 2 8.8 3 3 8.3 4 8.8 16 5 8.8 6 16.6 7 7 16.6 8 16.6 10 244,84 12 244,84 14 244,14 13 244,14 14 244,14 14 244,14 14 244,14 15 244,14 16 244,14 16 244,14 16 244,14 16 244,14 16 244,14 16 244,14 16 244,14 16 244,14 16 244,14 16 244,14 16 244,14 16 244,14 16 244,14 16 244,14 16 244,14 16 244,14 16 24 16 24 16 24 16 24 16 24 16 24 16 24 16 24
 | BB00 396.3 396.3 3 3 0.0 3 0.0 3 0.0 3 0.0 3 0.0 3 0.0 3 0.0 5 0.0 5 0.0 5 0.0 8 0.0 8 0.0 8 0.0 5 0.0 5 0.0 5 0.0 5 0.0 5 0.0 5 0.0 5 0.0 5 0.0 5 0.0 5 0.0 5 0.0 5 0.0 5 0.0
 | perhouse
5 16522
2 3 3
9 0.88
0 0.
 | 100 watth but
165
4
0.0
0.0
0.0
0.0
0.0
0.0
0.0 | LIb equive
C 0.0
C 0.0
0.0
0.0
0.0
0.0
0.0
0.0
0.0

 | elant
0
0
0
0
0
0
0
0
0
0
0
0
0 | 7 W W 0.8 0.8 0.8 0.8 0.8 0.8 0.8 0.8 0.8 0.8 | 8
0
0
0
0
0
0
0
0
0
0
0
0
0 | 11.7
9
9
VH W
0.0
0.0
0.0
0.0
0.0
0.0
0.0
0.0
0.0
0. | 11.7
10
10
0.0
0.0
0.0
0.0
0.0
0.0
 | 0.1
111
0.8
0.8
0.8
0.8
0.8
0.8
0.8
0.8 | 0.1
12
H US
0.8
0.8
0.8
0.8
0.8
0.8
0.8
0.8 | 01
13
0.9
0.9
0.9
0.9
0.9
0.9
0.9
0.9 | 0.0 14 1 1 EE 0.0 0.0 0.0 0.0 0.0 0.0 0.0 0.0 0.0 | 0.0 15 HC 0.0 0.0 0.0 0.0 0.0 0.0 0.0 0.0 0.0 0.
 | 600
16
WLU
00
00
00
00
00
00
00
00
00
0 | 111.8
117
10
10
10
10
10
10
10
10
10
10 | 11.8
18
W WU
0.8
0.8
0.8
0.8
0.8
0.8
0.8
0.8 | 19
C W
0.9
0.9
0.9
0.9
0.9
0.9
0.9
0.9
0.9
0.9 | 20
EH W
0.0
0.0
0.0
0.0
0.0
0.0
0.0
0. | 21 W
0.0
0.0
0.0
0.0
0.0
0.0
0.0
0.0
0.0
0. | 22 LE CONTRACTOR CONTE
 | 23
HH LE
0.8
0.8
0.8
0.8
0.8
0.8
0.8
0.8
0.8
0.8 | 24
0.9
0.9
0.9
0.9
1.8
1.8
1.8
1.8
2.7
2.7
2.7
2.7
2.7
2.7
2.7
1.8
1.8
1.8
1.8 | 25
HC E
0.9
0.9
0.9
0.9
0.9
0.9
0.9
0.9
0.9
0.9 | 26
26
0
0
0
0
0
0
0
0
0
0
0
0
0
0
0
0
0 | 11.8
27
7/LEH
0.8
0.8
0.8
0.8
0.8
0.8
0.8
0.8
0.8
0.8
 | 28
28
09
0.9
0.9
0.9
0.9
0.9
0.9
0.9
0.9
0.9 | 13.0
29
0.9
0.9
0.9
0.9
0.9
0.9
0.9
0.9
0.9
0. | 30
WEHC LL
0.0
0.0
0.0
0.0
0.0
0.0
0.0
0 | 31 W
0.9
0.9
0.9
0.9
0.9
0.9
0.9
0.9
0.9
0.9 | 32
//EHC
0.9
0.9
0.9
0.9
1.8
1.8
1.8
1.8
2.7
2.7
2.7
2.7
2.7
2.7
2.7
2.7 |
| Demand (W) Demand
 | Baseline Serverand (W) 1 8sseline 2 8ss 3 8 4 8 5 9 6 155 7 165 8 16 9 165 10 244 11 244 13 244 14 244 15 244 16 244 16 244 16 244 17 244 18 16 19 16 20 16 21 16 22 16 21 16
 | BEOD Second 396-32 396-32 W W W W W Second S 0.01 3 0.01 S 0.01 Second Second
 | perhouse
5 1652
2 3
H
0 0.88
0 0.
 | 100 watt but
165
4
8
0.0
0.0
0.0
0.0
0.0
0.0
0.0
 | Ib equive 5 C 0.0
 | elant
6
0.0
0.0
0.0
0.0
0.0
0.0
0.0
0.0
0.0
0 | 7 W W 0.8 0.8 0.8 0.8 0.8 0.8 0.8 0.8 0.8 0.8 | Ke VE V
V | 11.7
9
9
9
9
9
9
9
0
0
0
0
0
0
0
0
0
0
0
0 | 11.7
10
10
10
10
00
0.0
0.0
0.0
0.0 | 0.1
11
11
11
11
10
10
10
10
10
1 | 0.1
12
H U
0.8
0.8
0.8
0.8
0.8
0.8
0.8
0.8 | 0.1
13
5
6
6
7
0.9
0.9
0.9
0.9
0.9
0.9
0.9
0.9 | 0.0 14 1 0 0 0 0 0 0 0 0 0 0 0 0 0 0 0 0 0
 | 0.0 15 16 0.0 0.0 0.0 0.0 0.0 0.0 0.0 0.0 0.0 0. | 0.0
16
WL
0.0
0.0
0.0
0.0
0.0
0.0
0.0
0. | 111.8
117
0.8
0.8
0.8
0.8
0.8
0.8
0.8
0.8 | 11.8
18
WH
0.8
0.8
0.8
0.8
0.8
0.8
0.8
0.8 | 19
C W
0.9
0.9
0.9
0.9
0.9
0.9
0.9
1.7
1.7
1.7
2.6
2.6
2.6
2.6
2.6
2.6
2.6
2.6
2.6
2.6 | 20 WEH W
0.0 0
0.0 0.0 | 21
VEC W
0.0
0.0
0.0
0.0
0.0
0.0
0.0
0.0
0.0
0.
 | 22 LE
HC 0.0
0.0
0.0
0.0
0.0
0.0
0.0
0.0
0.0
0.0 | 23
H 0.8
0.8
0.8
0.8
0.8
0.8
0.8
0.8 | 24
0.9
0.9
0.9
0.9
0.9
0.9
0.9
0.9
0.9
0.9 | 25
HC 0.9
0.9
0.9
0.9
1.7
1.7
1.7
1.7
2.6
2.6
2.6
2.6
2.6
2.6
2.6
2.6
2.6
1.7
1.7
1.7
1.7
0.9
0.9
 | 26
26
00
00
00
00
00
00
00
00
00
00
00
00
00 | 11.8
27
7
7
7
7
7
7
7
7
7
8
8
8
8
8
8
8
8
8 | 13.6
28
0.9
0.9
0.9
0.9
0.9
0.9
0.9
0.9
0.9
0.9 | 29 VILIC 09 09 09 09 09 09 09 01 77 177 177 177 177 126 626 266 266 266 266 266 266 177 177 177 177 177 177 09 | 12.9
30
0
0.0
0.0
0.0
0.0
0.0
0.0
0.0
0.0
0.
 | 31 V
CHC V
0.9
0.9
0.9
0.9
0.9
0.9
0.9
0.9
1.8
1.8
1.8
1.8
2.7
2.7
2.7
2.7
2.7
2.7
2.7
2.7
2.7
2.7 | 32
0.9
0.9
0.9
0.9
0.9
1.8
1.8
1.8
1.8
2.7
2.7
2.7
2.7
2.7
2.7
2.7
1.8
1.8
1.8
1.8
9.0
9 |
| I
 | Baseline Control 1 8.8 2 8.8 3 4 4 8.8 5 8.8 6 1.6 7 1.6 8 8 6 1.6 7 1.6 8 1.6 9 1.6 11 2.44 13 2.44 14 2.4 15 2.44 16 2.44 17 2.44 18 16.6 20 16.6 21 16.6 22 3.6 23 8.8 24 8.8

 | B600 F I I I I I I I I I I I I I I I I I I I I I I I I I I
 | perfou
5 16522
2 3
4 H
5 0.088
0 0.88
0 0.88
0.
 | 100 watt bu
165
4
5
0.0
0.0
0.0
0.0
0.0
0.0
0.0 | Ibb equiviliant S C O 0.0
 |
elant
0,00
0,00
0,00
0,00
0,00
0,00
0,00
0,00
0,00
0,00
0,00
0,00
0,00
0,00
0,00
0,00
0,00
0,00
0,00
0,00
0,00
0,00
0,00
0,00
0,00
0,00
0,00
0,00
0,00
0,00
0,00
0,00
0,00
0,00
0,00
0,00
0,00
0,00
0,00
0,00
0,00
0,00
0,00
0,00
0,00
0,00
0,00
0,00
0,00
0,00
0,00
0,00
0,00
0,00
0,00
0,00
0,00
0,00
0,00
0,00
0,00
0,00
0,00
0,00
0,00
0,00
0,00
0,00
0,00
0,00
0,00
0,00
0,00
0,00
0,00
0,00
0,00
0,00
0,00
0,00
0,00
0,00
0,00
0,00
0,00
0,00
0,00
0,00
0,00
0,00
0,00
0,00
0,00
0,00
0,00
0,00
0,00
0,00
0,00
0,00
0,00
0,00
0,00
0,00
0,00
0,00
0,00
0,00
0,00
0,00
0,00
0,00
0,00
0,00
0,00
0,00
0,00
0,00
0,00
0,00
0,00
0,00
0,00
0,00
0,00
0,00
0,00
0,00
0,00
0,00
0,00
0,00
0,00
0,00
0,00
0,00
0,00
0,00
0,00
0,00
0,00
0,00
0,00
0,00
0,00
0,00
0,00
0,00
0,00
0,00
0,00
0,00
0,00
0,00
0,00
0,00
0,00
0,00
0,00
0,00
0,00
0,00
0,00
0,00
0,00
0,00
0,00
0,00
0,00
0,00
0,00
0,00
0,00
0,00
0,00
0,00
0,00
0,00
0,00
0,00
0,00
0,00
0,00
0,00
0,00
0,00
0,00
0,00
0,00
0,00
0,00
0,00
0,00
0,00
0,00
0,00
0,00
0,00
0,00
0,00
0,00
0,00
0,00
0,00
0,00
0,00
0,00
0,00
0,00
0,00
0,00
0,00
0,00
0,00
0,00
0,00
0,00
0,00
0,00
0,00
0,00
0,00
0,00
0,00
0,00
0,00
0,00
0,00
0,00
0,00
0,00
0,00
0,00
0,00
0,00
0,00
0,00
0,00
0,00
0,00
0,00
0,00
0,00
0,00
0,00
0,00
0,00
0,00
0,00
0,00
0,00
0,00
0,00
0,00
0,000
0,00
0,00
0,00
0,00
0,00
0,00
0,00
0,00
0,00
0,00
0,00
0,00
0,00
0,00
0,00
0,00
0,00
0,00
0,00
0,00
0,00
0,00
0,00
0,00
0,00
0,00
0,00
0,00
0,00
0,00
0,00
0,00
0,00
0,00
0,00
0,00
0,00
0,00
0,00
0,00
0,00
0,00
0,00
0,00
0,00
0,00
0,00
0,00
0,00
0,00
0,00
0,00
0,00
0,00
0,00
0,00
0,00
0,00
0,00
0,00
0,00
0,00
0,00
0,00
0,00
0,00
0,00
0,00
0,00
0,00
0,00
0,00
0,00
0,00
0,00
0,00
0,00
0,00
0,00
0,00
0,00
0,00
0,00
0,00
0,00 | 7 V W 0.8 0.8 0.8 0.8 0.8 1.6 1.6 1.6 1.6 1.6 1.6 1.6 1.6 1.6 1.6 | 8 VE VE 0.0
0.0
0.0
0.0
0.0
0.0
0.0
0.0
0.0
0.0 | 11.7
9
9
0.0
0.0
0.0
0.0
0.0
0.0
0.0
0.0
0.0 | 11.7
10
10
10
00
0.0
0.0
0.0
0.0
0. | 0.1
11
0.8
0.8
0.8
0.8
0.8
0.8
0.8
0.8 | 0.1
12
H U
0.8
0.8
0.8
0.8
0.8
0.8
0.8
0.8 | 0.1
13
14
0.9
0.9
0.9
0.9
0.9
0.9
0.9
0.9 | 0.0 14 1 1 0.0 0 0 0 0 0 0 0 0 0 0 0 0 0 0 0 0
 | 0.0 15 16 10 10 10 10 10 10 10 10 10 10 10 10 10 | 0.0
16
WU
0.0
0.0
0.0
0.0
0.0
0.0
0.0
0. | 111.8
117
10
10
10
10
10
10
10
10
10
10
 | 11.8
18
W
0.8
0.8
0.8
0.8
0.8
0.8
0.8
0.8 | 19
0.9
0.9
0.9
0.9
0.9
0.9
0.9
0.9
0.9
0. | 20 W/EH W 0
0.0 00000000 | 21 W
0.0
0.0
0.0
0.0
0.0
0.0
0.0
0.0
0.0
0. | 22 EE
HC EE
0.0
0.0
0.0
0.0
0.0
0.0
0.0
0
 | 23
H UE
0.8
0.8
0.8
0.8
0.8
0.8
0.8
0.8
0.8
1.6
1.6
1.6
1.6
1.6
2.4
2.4
2.4
2.4
2.4
2.4
2.4
1.6
1.6
1.6
0.8
0.8
0.8
0.8
0.8
0.8
0.8
0.8
0.8
0.8 | 24
C U
0.9
0.9
0.9
0.9
1.8
1.8
1.8
1.8
1.8
1.8
1.8
2.7
2.7
2.7
2.7
2.7
2.7
2.7
1.8
1.8
1.8
1.8
1.8
1.8
1.8
1.8 | 25
HC 0.9
0.9
0.9
0.9
1.7
1.7
1.7
1.7
2.6
2.6
2.6
2.6
2.6
2.6
2.6
2.6
2.6
2.6 | 26 V
26 V
0.0 V
0. | 11.8
27
7
7
7
7
7
7
7
7
7
7
8
8
8
8
8
8
8
8 | 13.6
28
0.9
0.9
0.9
0.9
0.9
0.9
0.9
0.9
0.9
0.9 | 29
29
0.9
0.9
0.9
0.9
0.9
0.9
0.9
0.9
0.9
1.7
1.7
1.7
2.6
2.6
2.6
2.6
2.6
2.6
2.6
2.6
2.6
2.6 | 129
30
00
0.0
0.0
0.0
0.0
0.0
0.0
0.0
0.0
0
 | 31 W
COD
COD
COD
COD
COD
COD
COD
COD
COD
COD | 32
ALEHC
0.9
0.9
0.9
0.9
0.9
0.9
0.9
1.8
1.8
1.8
1.8
1.8
1.8
1.8
1.8 |
| I Baseline W K W W W W </td <td>Advintences 1 Baseline 1 8.8 2 8.8 3 8.8 4 8.8 5 8.2 6 1.5 7 1.65 8 1.6 9 1.65 10 2.4 11 2.4 12 2.44 13 2.44 14 2.44 15 2.44 16 2.44 17 2.44 16 2.44 17 2.44 18 16 20 16 21 16 22 16 23 8.3 24 8.3 23 8.3 24 8.3 23 8.3 24 8.3 25 9.5 24 8.3 25 9.5 <tr td=""></tr></td> <td>B600 It per day It a It a<td>perhouse 0 0.652 2 3 0 0.88</td><td>100 watt bu
165
4
0.0
0.0
0.0
0.0
0.0
0.0
0.0</td><td>Ib equive S C O 0.0</td><td>elant 6 W W 0 0 0 0 0 0 0 0 0 0 0 0 0 0 0 0 0</td><td>7 V W 0.8 0.8 0.8 0.8 0.8 1.6 1.6 1.6 1.6 1.6 1.6 1.6 1.6 1.6 1.6</td><td>8 VE VE 0.0
0.0
0.0
0.0
0.0
0.0
0.0
0.0
0.0
0.0</td><td>11.7
9
9
0.0
0.0
0.0
0.0
0.0
0.0
0.0
0.0
0.0</td><td>11.7
10
10
10
00
0.0
0.0
0.0
0.0
0.</td><td>0.1
11
0.8
0.8
0.8
0.8
0.8
0.8
0.8
0.8</td><td>0.1
12
H U
0.8
0.8
0.8
0.8
0.8
0.8
0.8
0.8</td><td>0.1
13
14
0.9
0.9
0.9
0.9
0.9
0.9
0.9
0.9</td><td>0.0 14 1 1 0.0 0 0 0 0 0 0 0 0 0 0 0 0 0 0 0 0</td><td>0.0 15 16 10 10 10 10 10 10 10 10 10 10 10 10 10</td><td>0.0
16
WU
0.0
0.0
0.0
0.0
0.0
0.0
0.0
0.</td><td>111.8
117
10
10
10
10
10
10
10
10
10
10</td><td>11.8
18
W
0.8
0.8
0.8
0.8
0.8
0.8
0.8
0.8</td><td>19
0.9
0.9
0.9
0.9
0.9
0.9
0.9
0.9
0.9
0.</td><td>20 W/EH W 0
0.0 00000000</td><td>21 W
0.0
0.0
0.0
0.0
0.0
0.0
0.0
0.0
0.0
0.</td><td>22 EE
HC EE
0.0
0.0
0.0
0.0
0.0
0.0
0.0
0</td><td>23
H UE
0.8
0.8
0.8
0.8
0.8
0.8
0.8
0.8
0.8
1.6
1.6
1.6
1.6
1.6
2.4
2.4
2.4
2.4
2.4
2.4
2.4
1.6
1.6
1.6
0.8
0.8
0.8
0.8
0.8
0.8
0.8
0.8
0.8
0.8</td><td>24
C U
0.9
0.9
0.9
0.9
1.8
1.8
1.8
1.8
1.8
1.8
1.8
2.7
2.7
2.7
2.7
2.7
2.7
2.7
1.8
1.8
1.8
1.8
1.8
1.8
1.8
1.8</td><td>25
HC 0.9
0.9
0.9
0.9
1.7
1.7
1.7
1.7
2.6
2.6
2.6
2.6
2.6
2.6
2.6
2.6
2.6
2.6</td><td>26 V
26 V
0.0 V
0.</td><td>11.8
27
7
7
7
7
7
7
7
7
7
7
8
8
8
8
8
8
8
8</td><td>13.6
28
0.9
0.9
0.9
0.9
0.9
0.9
0.9
0.9
0.9
0.9</td><td>29
29
0.9
0.9
0.9
0.9
0.9
0.9
0.9
0.9
0.9
1.7
1.7
1.7
2.6
2.6
2.6
2.6
2.6
2.6
2.6
2.6
2.6
2.6</td><td>129
30
00
0.0
0.0
0.0
0.0
0.0
0.0
0.0
0.0
0</td><td>31 W
COD
COD
COD
COD
COD
COD
COD
COD
COD
COD</td><td>32
ALEHC
0.9
0.9
0.9
0.9
0.9
0.9
0.9
1.8
1.8
1.8
1.8
1.8
1.8
1.8
1.8</td></td> | Advintences 1 Baseline 1 8.8 2 8.8 3 8.8 4 8.8 5 8.2 6
 1.5 7 1.65 8 1.6 9 1.65 10 2.4 11 2.4 12 2.44 13 2.44 14 2.44 15 2.44 16 2.44 17 2.44 16 2.44 17 2.44 18 16 20 16 21 16 22 16 23 8.3 24 8.3 23 8.3 24 8.3 23 8.3 24 8.3 25 9.5 24 8.3 25 9.5 <tr td=""></tr>
 | B600 It per day It a It a <td>perhouse 0 0.652 2 3 0 0.88</td> <td>100 watt bu
165
4
0.0
0.0
0.0
0.0
0.0
0.0
0.0</td> <td>Ib equive S C O 0.0</td> <td>elant 6 W W 0 0 0 0 0 0 0 0 0 0 0 0 0 0 0 0 0</td> <td>7 V W 0.8 0.8 0.8 0.8 0.8 1.6 1.6 1.6 1.6 1.6 1.6 1.6 1.6 1.6 1.6</td> <td>8 VE VE 0.0
0.0
0.0
0.0
0.0
0.0
0.0
0.0
0.0
0.0</td> <td>11.7
9
9
0.0
0.0
0.0
0.0
0.0
0.0
0.0
0.0
0.0</td> <td>11.7
10
10
10
00
0.0
0.0
0.0
0.0
0.</td> <td>0.1
11
0.8
0.8
0.8
0.8
0.8
0.8
0.8
0.8</td> <td>0.1
12
H U
0.8
0.8
0.8
0.8
0.8
0.8
0.8
0.8</td> <td>0.1
13
14
0.9
0.9
0.9
0.9
0.9
0.9
0.9
0.9</td> <td>0.0 14 1 1 0.0 0 0 0 0 0 0 0 0 0 0 0 0 0 0 0 0</td> <td>0.0 15 16 10 10 10 10 10 10 10 10 10 10 10 10 10</td> <td>0.0
16
WU
0.0
0.0
0.0
0.0
0.0
0.0
0.0
0.</td> <td>111.8
117
10
10
10
10
10
10
10
10
10
10</td> <td>11.8
18
W
0.8
0.8
0.8
0.8
0.8
0.8
0.8
0.8</td> <td>19
0.9
0.9
0.9
0.9
0.9
0.9
0.9
0.9
0.9
0.</td> <td>20 W/EH W 0
0.0 00000000</td> <td>21 W
0.0
0.0
0.0
0.0
0.0
0.0
0.0
0.0
0.0
0.</td> <td>22 EE
HC EE
0.0
0.0
0.0
0.0
0.0
0.0
0.0
0</td> <td>23
H UE
0.8
0.8
0.8
0.8
0.8
0.8
0.8
0.8
0.8
1.6
1.6
1.6
1.6
1.6
2.4
2.4
2.4
2.4
2.4
2.4
2.4
1.6
1.6
1.6
0.8
0.8
0.8
0.8
0.8
0.8
0.8
0.8
0.8
0.8</td> <td>24
C U
0.9
0.9
0.9
0.9
1.8
1.8
1.8
1.8
1.8
1.8
1.8
2.7
2.7
2.7
2.7
2.7
2.7
2.7
1.8
1.8
1.8
1.8
1.8
1.8
1.8
1.8</td> <td>25
HC 0.9
0.9
0.9
0.9
1.7
1.7
1.7
1.7
2.6
2.6
2.6
2.6
2.6
2.6
2.6
2.6
2.6
2.6</td> <td>26 V
26 V
0.0 V
0.</td> <td>11.8
27
7
7
7
7
7
7
7
7
7
7
8
8
8
8
8
8
8
8</td> <td>13.6
28
0.9
0.9
0.9
0.9
0.9
0.9
0.9
0.9
0.9
0.9</td> <td>29
29
0.9
0.9
0.9
0.9
0.9
0.9
0.9
0.9
0.9
1.7
1.7
1.7
2.6
2.6
2.6
2.6
2.6
2.6
2.6
2.6
2.6
2.6</td> <td>129
30
00
0.0
0.0
0.0
0.0
0.0
0.0
0.0
0.0
0</td> <td>31 W
COD
COD
COD
COD
COD
COD
COD
COD
COD
COD</td> <td>32
ALEHC
0.9
0.9
0.9
0.9
0.9
0.9
0.9
1.8
1.8
1.8
1.8
1.8
1.8
1.8
1.8</td> | perhouse 0 0.652 2 3 0 0.88

 | 100 watt bu
165
4
0.0
0.0
0.0
0.0
0.0
0.0
0.0 | Ib equive S C O 0.0
 | elant 6 W W 0 0 0 0 0 0 0 0 0 0 0 0 0 0 0 0 0
 | 7 V W 0.8 0.8 0.8 0.8 0.8 1.6 1.6 1.6 1.6 1.6 1.6 1.6 1.6 1.6 1.6 | 8 VE VE 0.0
0.0
0.0
0.0
0.0
0.0
0.0
0.0
0.0
0.0 | 11.7
9
9
0.0
0.0
0.0
0.0
0.0
0.0
0.0
0.0
0.0 | 11.7
10
10
10
00
0.0
0.0
0.0
0.0
0. | 0.1
11
0.8
0.8
0.8
0.8
0.8
0.8
0.8
0.8 | 0.1
12
H U
0.8
0.8
0.8
0.8
0.8
0.8
0.8
0.8 | 0.1
13
14
0.9
0.9
0.9
0.9
0.9
0.9
0.9
0.9 | 0.0 14 1 1 0.0 0 0 0 0 0 0 0 0 0 0 0 0 0 0 0 0
 | 0.0 15 16 10 10 10 10 10 10 10 10 10 10 10 10 10 | 0.0
16
WU
0.0
0.0
0.0
0.0
0.0
0.0
0.0
0. | 111.8
117
10
10
10
10
10
10
10
10
10
10 | 11.8
18
W
0.8
0.8
0.8
0.8
0.8
0.8
0.8
0.8 | 19
0.9
0.9
0.9
0.9
0.9
0.9
0.9
0.9
0.9
0. | 20
W/EH W 0
0.0 00000000 | 21 W
0.0
0.0
0.0
0.0
0.0
0.0
0.0
0.0
0.0
0. | 22 EE
HC EE
0.0
0.0
0.0
0.0
0.0
0.0
0.0
0
 | 23
H UE
0.8
0.8
0.8
0.8
0.8
0.8
0.8
0.8
0.8
1.6
1.6
1.6
1.6
1.6
2.4
2.4
2.4
2.4
2.4
2.4
2.4
1.6
1.6
1.6
0.8
0.8
0.8
0.8
0.8
0.8
0.8
0.8
0.8
0.8 | 24
C U
0.9
0.9
0.9
0.9
1.8
1.8
1.8
1.8
1.8
1.8
1.8
2.7
2.7
2.7
2.7
2.7
2.7
2.7
1.8
1.8
1.8
1.8
1.8
1.8
1.8
1.8 | 25
HC 0.9
0.9
0.9
0.9
1.7
1.7
1.7
1.7
2.6
2.6
2.6
2.6
2.6
2.6
2.6
2.6
2.6
2.6 | 26 V
26 V
0.0 V
0. | 11.8
27
7
7
7
7
7
7
7
7
7
7
8
8
8
8
8
8
8
8 | 13.6
28
0.9
0.9
0.9
0.9
0.9
0.9
0.9
0.9
0.9
0.9 | 29
29
0.9
0.9
0.9
0.9
0.9
0.9
0.9
0.9
0.9
1.7
1.7
1.7
2.6
2.6
2.6
2.6
2.6
2.6
2.6
2.6
2.6
2.6 | 129
30
00
0.0
0.0
0.0
0.0
0.0
0.0
0.0
0.0
0 | 31 W
COD
COD
COD
COD
COD
COD
COD
COD
COD
COD
 | 32
ALEHC
0.9
0.9
0.9
0.9
0.9
0.9
0.9
1.8
1.8
1.8
1.8
1.8
1.8
1.8
1.8 |
|
 |

 |
 |
 | |

 | | | | | | |
 | | | | |
 | | | | |
 | | | | |
 | | | | | |
| 2 1558 0.0
 | B Waintenzes permard (W) 144,713 1 t Baseline 2 8.8 3 2 8.8 4 8.8 16 5 8.8 6 166 6 166 106 10 11 2.48 13 2.44 13 2.44 13 2.44 16 2.44 14 2.44 16 2.44 13 2.44 16 2.44 14 2.44 16 2.44 14 2.44 16 2.44 16 2.44 16 2.44 16 2.44 17 2.42 16 2.21 16 2.21 16 2.21 16 2.21 16 2.21 8.8 2.4 8.8 2.4 8.8 2.4 8.8 2.4 8.8 2.4 8.8 2.9 9.9 <td< td=""><td>PB000 395.6 1 </td><td>perhouse 5 1652 2 3 H 0 0 0.88 0 0.88 0 0.88 0 1.652 0 0.88 0 0.88 0 1.66 0 1.61 0 1.62 2 2.44 0 2.44 0 2.44 0 2.44 0 2.44 0 2.44 0 2.44 0 2.44 0 2.44 0 2.44 0 2.44 0 1.66 0 1.68 0 0.68 0 0.68 0 0.68 0 0.68 0 0.68 0 0.68 0 0.68 0 0.68 0<!--</td--><td>100 watt bu
165
4
0
0
0
0
0
0
0
0
0
0
0
0
0</td><td>Ib equive S C 0.0</td><td>elant
6
W
0.0
0.0
0.0
0.0
0.0
0.0
0.0
0.0
0.0
0</td><td>7 V
0.8
0.8
0.8
0.8
0.8
0.8
0.8
0.8
0.8
0.8</td><td>8 8 VE V 0 0 0 0 0 0 0 0 0 0 0 0 0 0 0 0 0</td><td>11.7
9
0.0
0.0
0.0
0.0
0.0
0.0
0.0</td><td>11.7
0.0
0.0
0.0
0.0
0.0
0.0
0.0
0</td><td>0.1
11
0.8
0.8
0.8
0.8
0.8
0.8
0.8
0.8</td><td>0.1
12
H U
0.8
0.8
0.8
0.8
0.8
0.8
0.8
0.8</td><td>0.1
13
14
15
15
16
17
17
17
17
17
17
17
17
17
17</td><td>0.0 0.0 0.0 0.0 0.0 0.0 0.0 0.0 0.0 0.0</td><td>0.0
15
HC
0.0
0.0
0.0
0.0
0.0
0.0
0.0
0.</td><td>0.0
0.0
0.0
0.0
0.0
0.0
0.0
0.0
0.0
0.0</td><td>111.8
117
10
10
10
10
10
10
10
10
10
10</td><td>11.8
18
WL
0.8
0.8
0.8
0.8
0.8
0.8
0.8
0.8</td><td>19
C. W
0.9
0.9
0.9
0.9
1.7
1.7
1.7
1.7
2.6
2.6
2.6
2.6
2.6
2.6
2.6
2.6</td><td>20
VEH 00
0.0
0.0
0.0
0.0
0.0
0.0
0.0
0.0
0.0</td><td>21
00
00
00
00
00
00
00
00
00
00
00
00
00</td><td>22
L
C
C
C
C
C
C
C
C
C
C
C
C
C</td><td>23
H U
0.8
0.8
0.8
0.8
0.8
0.8
0.8
0.8</td><td>24 U
0.9
0.9
0.9
0.9
0.9
0.9
0.9
0.9
0.9
0.9</td><td>25
0.9
0.9
0.9
0.9
0.9
0.9
0.9
0.9
0.9
1.7
1.7
1.7
1.7
2.6
2.6
2.6
2.6
2.6
2.6
2.6
1.7
1.7
1.7
1.7
1.7
9.0
9
0.9
0.9
0.9
0.9
0.9
0.9
0.9
0.9
0</td><td>0.0 26 W 0.0</td><td>11.8
27
ALEH V
0.8
0.8
0.8
0.8
0.8
0.8
0.8
0.8</td><td>13.6
28
0.9
0.9
0.9
0.9
0.9
0.9
0.9
1.8
1.8
1.8
1.8
1.8
1.8
1.8
1.8</td><td>13.0
29
9
0.9
0.9
0.9
0.9
0.9
0.9
0.9
0.9
0.9</td><td>129
30
0.0
0.0
0.0
0.0
0.0
0.0
0.0
0.0
0.0</td><td>31 BHC W 0.9 0.9 0.9 0.9 1.8 1.8 1.8 2.7 2.7 2.7 2.7 2.7 2.7 2.7 1.8 1.8 1.8 1.8 0.9 0.9 0.9 0.9</td><td>32
ALEHC
0.9
0.9
0.9
0.9
1.8
1.8
1.8
1.8
1.8
2.7
2.7
2.7
2.7
2.7
2.7
2.7
2.7
2.7
2.7</td></td></td<>
 | PB000 395.6 1
 | perhouse 5 1652 2 3 H 0 0 0.88 0 0.88 0 0.88 0 1.652 0 0.88 0 0.88 0 1.66 0 1.61 0 1.62 2 2.44 0 2.44 0 2.44 0 2.44 0 2.44 0 2.44 0 2.44 0 2.44 0 2.44 0 2.44 0 2.44 0 1.66 0 1.68 0 0.68 0 0.68 0 0.68 0 0.68 0 0.68 0 0.68 0 0.68 0 0.68 0 </td <td>100 watt bu
165
4
0
0
0
0
0
0
0
0
0
0
0
0
0</td> <td>Ib equive S C 0.0</td> <td>elant
6
W
0.0
0.0
0.0
0.0
0.0
0.0
0.0
0.0
0.0
0</td> <td>7 V
0.8
0.8
0.8
0.8
0.8
0.8
0.8
0.8
0.8
0.8</td> <td>8 8 VE V 0 0 0 0 0 0 0 0 0 0 0 0 0 0 0 0 0</td> <td>11.7
9
0.0
0.0
0.0
0.0
0.0
0.0
0.0</td> <td>11.7
0.0
0.0
0.0
0.0
0.0
0.0
0.0
0</td> <td>0.1
11
0.8
0.8
0.8
0.8
0.8
0.8
0.8
0.8</td> <td>0.1
12
H U
0.8
0.8
0.8
0.8
0.8
0.8
0.8
0.8</td> <td>0.1
13
14
15
15
16
17
17
17
17
17
17
17
17
17
17</td> <td>0.0 0.0 0.0 0.0 0.0 0.0 0.0 0.0 0.0 0.0</td> <td>0.0
15
HC
0.0
0.0
0.0
0.0
0.0
0.0
0.0
0.</td> <td>0.0
0.0
0.0
0.0
0.0
0.0
0.0
0.0
0.0
0.0</td> <td>111.8
117
10
10
10
10
10
10
10
10
10
10</td> <td>11.8
18
WL
0.8
0.8
0.8
0.8
0.8
0.8
0.8
0.8</td> <td>19
C. W
0.9
0.9
0.9
0.9
1.7
1.7
1.7
1.7
2.6
2.6
2.6
2.6
2.6
2.6
2.6
2.6</td> <td>20
VEH 00
0.0
0.0
0.0
0.0
0.0
0.0
0.0
0.0
0.0</td> <td>21
00
00
00
00
00
00
00
00
00
00
00
00
00</td> <td>22 L
C
C
C
C
C
C
C
C
C
C
C
C
C</td> <td>23
H U
0.8
0.8
0.8
0.8
0.8
0.8
0.8
0.8</td> <td>24 U
0.9
0.9
0.9
0.9
0.9
0.9
0.9
0.9
0.9
0.9</td> <td>25
0.9
0.9
0.9
0.9
0.9
0.9
0.9
0.9
0.9
1.7
1.7
1.7
1.7
2.6
2.6
2.6
2.6
2.6
2.6
2.6
1.7
1.7
1.7
1.7
1.7
9.0
9
0.9
0.9
0.9
0.9
0.9
0.9
0.9
0.9
0</td> <td>0.0 26 W 0.0</td> <td>11.8
27
ALEH V
0.8
0.8
0.8
0.8
0.8
0.8
0.8
0.8</td> <td>13.6
28
0.9
0.9
0.9
0.9
0.9
0.9
0.9
1.8
1.8
1.8
1.8
1.8
1.8
1.8
1.8</td> <td>13.0
29
9
0.9
0.9
0.9
0.9
0.9
0.9
0.9
0.9
0.9</td> <td>129
30
0.0
0.0
0.0
0.0
0.0
0.0
0.0
0.0
0.0</td> <td>31 BHC W 0.9 0.9 0.9 0.9 1.8 1.8 1.8 2.7 2.7 2.7 2.7 2.7 2.7 2.7 1.8 1.8 1.8 1.8 0.9 0.9 0.9 0.9</td> <td>32
ALEHC
0.9
0.9
0.9
0.9
1.8
1.8
1.8
1.8
1.8
2.7
2.7
2.7
2.7
2.7
2.7
2.7
2.7
2.7
2.7</td>
 | 100 watt bu
165
4
0
0
0
0
0
0
0
0
0
0
0
0
0 | Ib equive S C 0.0

 | elant
6
W
0.0
0.0
0.0
0.0
0.0
0.0
0.0
0.0
0.0
0 | 7 V
0.8
0.8
0.8
0.8
0.8
0.8
0.8
0.8
0.8
0.8 | 8 8 VE V 0 0 0 0 0 0 0 0 0 0 0 0 0 0 0 0 0 | 11.7
9
0.0
0.0
0.0
0.0
0.0
0.0
0.0 | 11.7
0.0
0.0
0.0
0.0
0.0
0.0
0.0
0 | 0.1
11
0.8
0.8
0.8
0.8
0.8
0.8
0.8
0.8
 | 0.1
12
H U
0.8
0.8
0.8
0.8
0.8
0.8
0.8
0.8 | 0.1
13
14
15
15
16
17
17
17
17
17
17
17
17
17
17 | 0.0 0.0 0.0 0.0 0.0 0.0 0.0 0.0 0.0 0.0 | 0.0
15
HC
0.0
0.0
0.0
0.0
0.0
0.0
0.0
0. | 0.0
0.0
0.0
0.0
0.0
0.0
0.0
0.0
0.0
0.0 | 111.8
117
10
10
10
10
10
10
10
10
10
10
 | 11.8
18
WL
0.8
0.8
0.8
0.8
0.8
0.8
0.8
0.8 | 19
C. W
0.9
0.9
0.9
0.9
1.7
1.7
1.7
1.7
2.6
2.6
2.6
2.6
2.6
2.6
2.6
2.6 | 20
VEH 00
0.0
0.0
0.0
0.0
0.0
0.0
0.0
0.0
0.0 | 21
00
00
00
00
00
00
00
00
00
00
00
00
00 | 22 L
C
C
C
C
C
C
C
C
C
C
C
C
C
 | 23
H U
0.8
0.8
0.8
0.8
0.8
0.8
0.8
0.8 | 24 U
0.9
0.9
0.9
0.9
0.9
0.9
0.9
0.9
0.9
0.9 | 25
0.9
0.9
0.9
0.9
0.9
0.9
0.9
0.9
0.9
1.7
1.7
1.7
1.7
2.6
2.6
2.6
2.6
2.6
2.6
2.6
1.7
1.7
1.7
1.7
1.7
9.0
9
0.9
0.9
0.9
0.9
0.9
0.9
0.9
0.9
0 | 0.0 26 W 0.0 | 11.8
27
ALEH V
0.8
0.8
0.8
0.8
0.8
0.8
0.8
0.8
 | 13.6
28
0.9
0.9
0.9
0.9
0.9
0.9
0.9
1.8
1.8
1.8
1.8
1.8
1.8
1.8
1.8 | 13.0
29
9
0.9
0.9
0.9
0.9
0.9
0.9
0.9
0.9
0.9 | 129
30
0.0
0.0
0.0
0.0
0.0
0.0
0.0
0.0
0.0 | 31 BHC W 0.9 0.9 0.9 0.9 1.8 1.8 1.8 2.7 2.7 2.7 2.7 2.7 2.7 2.7 1.8 1.8 1.8 1.8 0.9 0.9 0.9 0.9 | 32
ALEHC
0.9
0.9
0.9
0.9
1.8
1.8
1.8
1.8
1.8
2.7
2.7
2.7
2.7
2.7
2.7
2.7
2.7
2.7
2.7 |
| 1 1558 0.0
 | B Waintenzes permard (W) 14(713) i t Baseline

 | Image: bit is per day 396.1 1 3 396.1 1 3 396.1 2 3 0.0 3 0.0 3 0.0 3 0.0 3 0.0 3 0.0 3 0.0 3 0.0 3 0.0 5 0.0 5 0.0 8 0.0 8 0.0 8 0.0 8 0.0 5 0.0 3 0.0 3 0.0 3 0.0 3 0.0 3 0.0 3 0.0 3 0.0 3 0.0 3 0.0 4 2 2 2 4 2 2 2 4 2 2 2
 | perhou
perhou
perhou
perhou
perhou
perhou
0
0
0
0
0
0
0
0
0
0
0
0
0
 | 100 wath to
100 wath to
000
000
000
000
000
000
000
0 | Jib equive 5 0.0

 | elant
6
W
0.0
0.0
0.0
0.0
0.0
0.0
0.0
0.0
0.0
0 | 7 0.8
0.8
0.8
0.8
0.8
0.8
0.8
0.8
0.8
0.8 | 8 VE V 0.0 0.0 0.0 0.0 0.0 0.0 0.0 0.0 0.0 0. | 11.7
VH W W
0.0
0.0
0.0
0.0
0.0
0.0
0.0
0. | 11.7
10
0.0
0.0
0.0
0.0
0.0
0.0
0.0 | 0.1
11
10
0.8
0.8
0.8
0.8
0.8
0.8
0.8
0. | 0.1
12
H U
0.8
0.8
0.8
0.8
0.8
0.8
0.8
0.8
 | 0.1
13
0.9
0.9
0.9
0.9
0.9
0.9
0.9
0.9 | 0.0
14
14
10
0.0
0.0
0.0
0.0
0.0
0.0
0.0 | 0.0
0.0
15
15
15
16
0.0
0.0
0.0
0.0
0.0
0.0
0.0
0. | 0.0
0.0
0.0
0.0
0.0
0.0
0.0
0.0 | 111.8
17
8
0.8
0.8
0.8
0.8
0.8
0.8
0.8
 | 11.8
18
WI
0.8
0.8
0.8
0.8
0.8
0.8
0.8
0.8 | 19
C. W. 0.9
0.9
0.9
0.9
0.9
0.9
0.9
0.9
0.9
0.9 | 20
20
20
20
20
20
20
20
20
20 | 21
21
00
00
00
00
00
00
00
00
00
0 | 22
HC LC
 | 23
H 0.8
0.8
0.8
0.8
0.8
0.8
0.8
0.8
0.8
0.8 | 24
0.9
0.9
0.9
0.9
0.9
0.9
0.9
0.9
0.9
0.9 | 25
0.9
0.9
0.9
0.9
0.9
0.9
0.9
0.9
0.9
0.9 | 0.0 26 W 0.0 | 11.8
277
VLEH V
0.8
0.8
0.8
0.8
0.8
0.8
0.8
0.8
 | 13.6
0.9
0.9
0.9
0.9
0.9
0.9
0.9
0.9
0.9
0.9 | 13.0
0.9
0.9
0.9
0.9
0.9
0.9
0.9
0.9
0.9
0 | 129
30
0.0
0.0
0.0
0.0
0.0
0.0
0.0
0.0
0.0 | 31 09 0.9 0.9 0.9 0.9 0.9 1.8 1.8 1.8 1.8 1.8 1.8 1.8 1.8 1.8 1.8 | 32
ALEHC
0.9
0.9
0.9
0.9
0.9
1.8
1.8
1.8
1.8
1.8
1.8
2.7
2.7
2.7
2.7
2.7
2.7
2.7
2.7
2.7
2.7 |
| 5 1558 00 0.0
 | B Waintenzes permard (W) 14(713) i 1 18aseline i 2 8.3 i 3 3.8 i 3 3.8 i 3 8.3 i 3.8 3 i 1.8 1.6 j 1.6 1.6 j 1.6 1.6 j 1.6 1.6 j 1.6 2.44 j 2.44 1.6 j 1.6 2.44 j 2.44 1.6 j 1.6 2.44 j 2.44 1.6 j 1.6 2.44 j 2.2 2.8 j 1.6 2.0 1.6 20 1.6 2.0 1.6 21 1.6 2.2 3.8 2 1.6 2.0 1.6 20 1.6

 | BEOD 396.3 1 396.3 3 396.4 3 0.0 3 0.0 3 0.0 3 0.0 3 0.0 3 0.0 3 0.0 3 0.0 5 0.0 5 0.0 5 0.0 5 0.0 8 0.0 8 0.0 8 0.0 5 0.0 5 0.0 5 0.0 5 0.0 5 0.0 5 0.0 5 0.0 7 77.2 W 0.0
 | perhou
perhou
perhou
perhou
perhou
perhou
perhou
perhou
perhou
perhou
perhou
perhou
perhou
perhou
perhou
perhou
perhou
perhou
perhou
perhou
perhou
perhou
perhou
perhou
perhou
perhou
perhou
perhou
perhou
perhou
perhou
perhou
perhou
perhou
perhou
perhou
perhou
perhou
perhou
perhou
perhou
perhou
perhou
perhou
perhou
perhou
perhou
perhou
perhou
perhou
perhou
perhou
perhou
perhou
perhou
perhou
perhou
perhou
perhou
perhou
perhou
perhou
perhou
perhou
perhou
perhou
perhou
perhou
perhou
perhou
perhou
perhou
perhou
perhou
perhou
perhou
perhou
perhou
perhou
perhou
perhou
perhou
perhou
perhou
perhou
perhou
perhou
perhou
perhou
perhou
perhou
perhou
perhou
perhou
perhou
perhou
perhou
perhou
perhou
perhou
perhou
perhou
perhou
perhou
perhou
perhou
perhou
perhou
perhou
perhou
perhou
perhou
perhou
perhou
perhou
perhou
perhou
perhou
perhou
perhou
perhou
perhou
perhou
perhou
perhou
perhou
perhou
perhou
perhou
perhou
perhou
perhou
perhou
perhou
perhou
perhou
perhou
perhou
perhou
perhou
perhou
perhou
perhou
perhou
perhou
perhou
perhou
perhou
perhou
perhou
perhou
perhou
perhou
perhou
perhou
perhou
perhou
perhou
perhou
perhou
perhou
perhou
perhou
perhou
perhou
perhou
perhou
perhou
perhou
perhou
perhou
perhou
perhou
perhou
perhou
perhou
perhou
perhou
perhou
perhou
perhou
perhou
perhou
perhou
perhou
perhou
perhou
perhou
perhou
perhou
perhou
perhou
perhou
perhou
perhou
perhou
perhou
perhou
perhou
perhou
perhou
perhou
perhou
perhou
perhou
perhou
perhou
perhou
perhou
perhou
perhou
perhou
perhou
perhou
perhou
perhou
perhou
perhou
perhou
perhou
perhou
perhou
perhou
perhou
perhou
perhou
perhou
perhou
perhou
perhou
perhou
perhou
perhou
perhou
perhou
perhou
perhou
perhou
perhou
perhou
perhou
perhou
perhou
perhou
perhou
perhou
perhou
perhou
perhou
perhou
perhou
perhou
perhou
perhou
perhou
perhou
 | 100 watt lu
365
4
8
0
0
0
0
0
0
0
0
0
0
0
0
0 | Jib equive S C C 0.0 1lb equive 4 0.0

 | elant
6
0.0
0.0
0.0
0.0
0.0
0.0
0.0
0.0
0.0
0 | 7 0.8
0.8
0.8
0.8
0.8
0.8
0.8
0.8
0.8
0.8 | 8
VE V
0.0
0.0
0.0
0.0
0.0
0.0
0.0
0. | 11.7
VH W W
0.0
0.0
0.0
0.0
0.0
0.0
0.0
0. | 11.7
10
00
00
00
00
00
00
00
00
00 | 0.1
11
10
10
10
10
10
10
10
10
1 | 0.1
12
H
U
0.8
0.8
0.8
0.8
0.8
0.8
0.8
0.8 | 0.1
13
0.9
0.9
0.9
0.9
0.9
0.9
0.9
0.9 | 0.0
0.0
0.0
0.0
0.0
0.0
0.0
0.0 | 0.0
15
15
15
16
0.0
0.0
0.0
0.0
0.0
0.0
0.0
0. | 0.0 0.0 0.0 0.0 0.0 0.0 0.0 0.0 0.0 0.0 | 111.8
17
0.8
0.8
0.8
0.8
0.8
0.8
0.8
0.8
 | 11.8
18
WH
0.8
0.8
0.8
0.8
0.8
0.8
0.8
0.8 | 19
C W 09
09
09
09
09
17
17
17
17
17
17
17
26
26
26
26
26
26
26
26
26
26 | 20
VEH W
0.0
0.0
0.0
0.0
0.0
0.0
0.0
0. | 21
21
21
21
20
20
20
20
20
20
20
20
20
20 | 22
HC LE
C LE
C LE
C LE
C LE
C LE
C LE
C LE
 | 23
0.8
0.8
0.8
0.8
0.8
0.8
0.8
0.8 | 24
0.9
0.9
0.9
0.9
0.9
0.9
0.9
0.9
0.9
1.8
1.8
1.8
1.8
1.8
2.7
2.7
2.7
2.7
2.7
2.7
2.7
2.7
2.7
2.7 | 25
HC E
0.9
0.9
0.9
0.9
0.9
0.9
0.9
0.9
0.9
0.9 | 0.0 26 W 0.0 | 11.8
27
7/LEH V
0.8
0.8
0.8
0.8
0.8
0.8
0.8
0.8
 | 13.6
28
0.9
0.9
0.9
0.9
0.9
0.9
0.9
0.9 | 13.0
29
VLHC
0.9
0.9
0.9
0.9
0.9
0.9
1.7
1.7
1.7
1.7
1.7
2.6
2.6
2.6
2.6
2.6
2.6
2.6
2.6 | 12.9
WEHC U
0.0
0.0
0.0
0.0
0.0
0.0
0.0
0. | 31 W
0.9 0.9 0.9 0.9 0.9 0.9 0.9 1.8 1.8 1.8 1.8 1.8 1.8 1.8 1.8 1.8 1.8 | 32
//LFHC
0.9
0.9
0.9
0.9
0.9
0.9
0.9
1.8
1.8
1.8
1.8
2.7
2.7
2.7
2.7
2.7
2.7
2.7
2.7 |
| 1 3137 00 0.0
 | Baseline Second (W) 1 8.8 2 8.8 3 8.8 4 8.8 5 8.8 6 1.6 7 1.6 8 8.8 6 1.6 7 1.6 8 1.6 9 1.6 10 2.44 11 2.44 12 2.44 13 2.44 14 2.44 15 2.44 16 2.44 17 2.44 16 2.44 17 2.44 18 1.6 20 1.6 21 1.6 22 8 16 2.20 17 2.20 18 1.6 19 1.6 21 1.6 22 8 14 1.5 <

 | BEOD Second 396.5 396.5 1 2 396.5 3 396.7 W 3 0.0 3 3 0.0 3 0.0 3 0.0 3 0.0 3 0.0 0.0 5 5 0.0 0.0 5 5 0.0 0.0 5 6 0.0 8 0.0 8 0.0 5 0.0 5 0.0 0.0 0.0 5 0.0 0.0 0.0 602 0.0 0.0 0.0 4 2 0.0 0.0 8 0.0 0.0 0.0 9 0.0 0.0 0.0
 | perhouse 5 1652 2 3 3 0.08.8 0 0.8.1 0 0.8.2 0 0.8.2 0 0.8.2 0 0.8.2 0 1.6.6 0 1.6.6 0 1.6.6 0 1.6.6 0 1.6.2 0 2.4.4 0 2.4.4 0 2.4.4 0 1.6.6 0 1.6.1 0 1.6.2 0 1.6.6 0 1.6.6 0 1.6.7 0 0.6.0 0 0.0 0 0.0
 | 100 watt bu
165
4
0
0
0
0
0
0
0
0
0
0
0
0
0 | Ib equive 5 C 0.0

 | elant 6 W W 0.0 0 0 0 0 0 0 0 0 0 0 0 0 0 0 0 0 | 7 0
0.8
0.8
0.8
0.8
0.8
0.8
0.8
0. | 8 8 9 0 0 0 0 0 0 0 0 0 0 0 0 0 0 0 0 0 | 11.7
VH W
VH W
00
00
00
00
00
00
00
00
00
0 | 1117
10
00
00
00
00
00
00
00
00
00 | 0.1
11
0.8
0.8
0.8
0.8
0.8
0.8
0.8
0.8 | 0.1
12
H
U
0.8
0.8
0.8
0.8
0.8
0.8
0.8
0.8 | 0.1
13
C
F
F
F
F
F
F
F
F
F
F
F
F
F | 0.0
14
10
0.0
0.0
0.0
0.0
0.0
0.0
0.0 | 0.0 0.0 15 15 0.0 0.0 0.0 0.0 0.0 0.0 0.0 0.0 0.0 0. | 0.0
0.0
0.0
0.0
0.0
0.0
0.0
0.0 | 111.8
117
10
0.8
0.8
0.8
0.8
0.8
0.8
0.8
0.
 | 11.8
18
18
18
18
18
18
16
16
16
16
16
16
16
16
16
16 | 19
0.9
0.9
0.9
0.9
0.9
0.9
0.9
0.9
0.9
0. | 20 WEH W
0.0 0
0.0 0.0 | 21
0
0
0
0
0
0
0
0
0
0
0
0
0 | 22
HC U
U
U
U
U
U
U
U
U
U
U
U
U
U
U
U
U
U
U
 | 23
H U
B U
C
C
C
C
C
C
C
C
C
C
C
C
C
C
C
C
C
C
C | 24
0.9
0.9
0.9
0.9
0.9
0.9
1.8
1.8
1.8
1.8
1.8
2.7
2.7
2.7
2.7
2.7
2.7
2.7
2.7
2.7
1.8
1.8
1.8
1.8
0.9
0.9
0.9
0.9
0.9
0.9
0.9
0.9
0.9
0.9 | 25 E
C 9
0.9
0.9
0.9
0.9
0.9
0.9
0.9
0. | 0.0 26 W 0.0 | 11.8
27
ALEH V
0.8
0.8
0.8
0.8
0.8
0.8
0.8
0.8
 | 13.6
28
0.9
0.9
0.9
0.9
0.9
0.9
0.9
0.9
0.9
0.9 | 13.0
29
WUHC 0
0.9
0.9
0.9
0.9
0.9
0.9
0.9
0. | 12.9
30
0.0
0.0
0.0
0.0
0.0
0.0
0.0 | 31 W
HC V
0.9
0.9
0.9
0.9
0.9
0.9
0.9
0.9 | 32
VLEHC
0.9
0.9
0.9
0.9
0.9
0.9
0.9
1.8
1.8
1.8
1.8
1.8
2.7
2.7
2.7
2.7
2.7
2.7
2.7
2.7
2.7
2.7 |
| 9 3137 00
 | Baseline 1 Baseline 1 8.8 2 8.8 3 8.8 4 8.8 5 8.6 6 1.6 7 1.62 8 1.6 9 1.62 10 2.4 11 2.4 12 2.44 13 2.44 14 2.44 15 2.44 16 2.44 17 2.44 16 2.44 17 2.44 16 2.44 17 2.44 18 16 20 16 21 16 22 8.8 19 16 22 8.8 10 1.5 2.200,418 1.5 2.200,418 1.5 2.200,418 1.5 1 1.5 </td <td>BEOD Second 396.5 396.5 1 2 396.7 396.7 3 0.0 3 0.0 3 0.0 3 0.0 3 0.0 3 0.0 3 0.0 5 0.0 5 0.0 5 0.0 8 0.0 8 0.0 5 0.0 5 0.0 5 0.0 5 0.0 5 0.0 5 0.0 5 0.0 602 0.0 7672-4 2 8 0.0 9 0.0 9 0.0 9 0.0 9 0.0</td> <td>perhou
5 1652
2 3 3
0 0.8 4
0 0.8 4
0 0.8 4
0 0.8 4
0 1.6 5
0 0.8 4
0 0.8 4
0 0.8 4
0 1.6 5
0 0.8 4
0 1.6 5
0 0.8 4
0 1.6 5
0 0.8 4
0 1.6 5
0 0.8 4
0 0.8 4
0 0.8 4
0 1.6 5
0 0.8 4
0 0.0 4
0 0.0 4
0 0.0 4
0 0.0 0
0 0.0 0</td> <td>100 watt bu
165
4
0
0
0
0
0
0
0
0
0
0
0
0
0</td> <td>Ib equive S C C 0.0</td> <td>elant 6 W W 0.0 0.0 0.0 0.0 0.0 0.0 0.0 0.0 0.0 0.0</td> <td>7
0.
0.8
0.8
0.8
0.8
0.8
0.8
0.8
0.8
1.6
1.6
1.6
1.6
2.4
2.4
2.4
2.4
2.4
2.4
2.4
2.4
1.6
1.6
1.6
0.8
0.8
0.8
0.8
0.8
0.8
0.8
0.8
0.8
0.8</td> <td>8 VE VE V
0.0
0.0
0.0
0.0
0.0
0.0
0.0
0.0
0.0
0.</td> <td>11.7
VH W W
VH W
VH W
V
00
00
00
00
00
00
00
00
00
00
00
00
0</td> <td>1117
10
10
00
00
00
00
00
00
00
00</td> <td>0.1
11
0.8
0.8
0.8
0.8
0.8
0.8
0.8
0.8</td> <td>0.1
12
H U
0.8
0.8
0.8
0.8
0.8
0.8
0.8
0.8</td> <td>0.1
13
F
F
F
F
F
F
F
F
F
F
F
F
F</td> <td>0.0
14
10
0.0
0.0
0.0
0.0
0.0
0.0
0.0</td> <td>0.0 15 0.0
0.0 0.0 0.0 0.0 0.0 0.0 0.0 0.0 0.0 0.0 0.0 0.0 0.0 0.0 0.0 0.0 0.0</td> <td>0.0
0.0
0.0
0.0
0.0
0.0
0.0
0.0</td> <td>111.8
0.8
0.8
0.8
0.8
0.8
0.8
0.8
0</td> <td>11.8
11.8
11.0
10.8
0.8
0.8
0.8
0.8
0.8
0.8
0.8</td> <td>19
0.9
0.9
0.9
0.9
0.9
0.9
0.9
0.9
0.9
0.</td> <td>20 V/EH W
0.00
0.0
0.0
0.0
0.0
0.0
0.0
0.0
0.0
0</td> <td>21 W
0.00
0.0
0.0
0.0
0.0
0.0
0.0
0.0
0.0
0</td> <td>22
HC EE
0.0
0.0
0.0
0.0
0.0
0.0
0.0
0.0
0.0
0</td> <td>23
H E
0.8
0.8
0.8
0.8
0.8
0.8
0.8
0.8</td> <td>24
0.9
0.9
0.9
0.9
0.9
0.9
1.8
1.8
1.8
1.8
1.8
1.8
2.7
2.7
2.7
2.7
2.7
2.7
2.7
2.7
2.7
2.7</td> <td>25 E
HC E
0.9
0.9
0.9
0.9
0.9
0.9
0.9
0.9</td> <td>0.0
HC V
0.0
0.0
0.0
0.0
0.0
0.0
0.0
0.</td> <td>11.8
27
27
27
27
24
24
24
24
24
24
24
24
24
24</td> <td>13.6
28
0.9
0.9
0.9
0.9
0.9
0.9
0.9
0.9
0.9
0.9</td> <td>13.0
29
0.9
0.9
0.9
0.9
0.9
0.9
0.9
0.</td> <td>12.9
10 U
10 U
1</td> <td>31 0
CHC V
0.9
0.9
0.9
0.9
0.9
0.9
0.9
0.9</td> <td>32
ALEHC
0.9
0.9
0.9
0.9
0.9
0.9
1.8
1.8
1.8
1.8
1.8
1.8
1.8
1.8</td> | BEOD Second 396.5 396.5 1 2 396.7 396.7 3 0.0 3 0.0 3 0.0 3 0.0 3 0.0 3 0.0 3 0.0 5 0.0 5 0.0 5 0.0 8 0.0 8 0.0 5 0.0 5 0.0 5 0.0 5 0.0 5 0.0 5 0.0 5 0.0 602 0.0 7672-4 2 8 0.0 9 0.0 9 0.0 9 0.0 9 0.0
 | perhou
5 1652
2 3 3
0 0.8 4
0 0.8 4
0 0.8 4
0 0.8 4
0 1.6 5
0 0.8 4
0 0.8 4
0 0.8 4
0 1.6 5
0 0.8 4
0 1.6 5
0 0.8 4
0 1.6 5
0 0.8 4
0 1.6 5
0 0.8 4
0 0.8 4
0 0.8 4
0 1.6 5
0 0.8 4
0 0.0 4
0 0.0 4
0 0.0 4
0 0.0 0
0 0.0 0
 | 100 watt bu
165
4
0
0
0
0
0
0
0
0
0
0
0
0
0 | Ib equive S C C 0.0

 | elant 6 W W 0.0 0.0 0.0 0.0 0.0 0.0 0.0 0.0 0.0 0.0 | 7
0.
0.8
0.8
0.8
0.8
0.8
0.8
0.8
0.8
1.6
1.6
1.6
1.6
2.4
2.4
2.4
2.4
2.4
2.4
2.4
2.4
1.6
1.6
1.6
0.8
0.8
0.8
0.8
0.8
0.8
0.8
0.8
0.8
0.8 | 8 VE VE V
0.0
0.0
0.0
0.0
0.0
0.0
0.0
0.0
0.0
0. | 11.7
VH W W
VH W
VH W
V
00
00
00
00
00
00
00
00
00
00
00
00
0 | 1117
10
10
00
00
00
00
00
00
00
00
 | 0.1
11
0.8
0.8
0.8
0.8
0.8
0.8
0.8
0.8 | 0.1
12
H U
0.8
0.8
0.8
0.8
0.8
0.8
0.8
0.8 | 0.1
13
F
F
F
F
F
F
F
F
F
F
F
F
F | 0.0
14
10
0.0
0.0
0.0
0.0
0.0
0.0
0.0 | 0.0
 15 0.0 | 0.0
0.0
0.0
0.0
0.0
0.0
0.0
0.0 | 111.8
0.8
0.8
0.8
0.8
0.8
0.8
0.8
0 | 11.8
11.8
11.0
10.8
0.8
0.8
0.8
0.8
0.8
0.8
0.8 | 19
0.9
0.9
0.9
0.9
0.9
0.9
0.9
0.9
0.9
0. | 20 V/EH W
0.00
0.0
0.0
0.0
0.0
0.0
0.0
0.0
0.0
0 | 21 W
0.00
0.0
0.0
0.0
0.0
0.0
0.0
0.0
0.0
0 | 22
HC
EE
0.0
0.0
0.0
0.0
0.0
0.0
0.0
0.0
0.0
0 | 23
H E
0.8
0.8
0.8
0.8
0.8
0.8
0.8
0.8 | 24
0.9
0.9
0.9
0.9
0.9
0.9
1.8
1.8
1.8
1.8
1.8
1.8
2.7
2.7
2.7
2.7
2.7
2.7
2.7
2.7
2.7
2.7 | 25 E
HC E
0.9
0.9
0.9
0.9
0.9
0.9
0.9
0.9 | 0.0
HC V
0.0
0.0
0.0
0.0
0.0
0.0
0.0
0.
 | 11.8
27
27
27
27
24
24
24
24
24
24
24
24
24
24 | 13.6
28
0.9
0.9
0.9
0.9
0.9
0.9
0.9
0.9
0.9
0.9 | 13.0
29
0.9
0.9
0.9
0.9
0.9
0.9
0.9
0. | 12.9
10 U
10 U
1 | 31 0
CHC V
0.9
0.9
0.9
0.9
0.9
0.9
0.9
0.9 | 32
ALEHC
0.9
0.9
0.9
0.9
0.9
0.9
1.8
1.8
1.8
1.8
1.8
1.8
1.8
1.8 |
| 10 4795 00 0
 | B Waintenzes permard (W) 14(313) i 1 1 i 1 3 i 2 8.8 i 3 3 i 3 8.8 i 3 8.8 i 3 8.8 i 16.1 10 i 10 2.44 13 2.44 13 14 2.44 14 15 2.44 16 10 2.44 13 15 2.44 13 16 2.44 14 18 16.6 20 20 16.6 20 21 16.6 22 22 2.8 3 24 18 16 20 16.6 20 16 2.2 3.8 2 15.9 9.8 3 159.8 3 <

 | BEOD 396.5 1 2 3 306.5 3 0.0 3 0.0 3 0.0 3 0.0 3 0.0 3 0.0 3 0.0 5 0.0 5 0.0 5 0.0 5 0.0 5 0.0 8 0.0 8 0.0 5 0.0 5 0.0 5 0.0 6 0.0 7672.4 0.0 0 0.0 0 0.0 0 0.0 0 0.0 0 0.0 0 0.0 0 0.0 0 0.0 0 0.0 0 0.0 0 0.0
 | perhou 5 16.52 2 3 0 0.8.2 0 0.8.2 0 0.8.2 0 0.8.2 0 0.8.2 0 0.8.2 0 0.8.2 0 0.8.2 0 0.8.2 0 0.8.2 0 1.6.6 0 1.6.6 0 1.6.6 0 2.4.2 0 2.4.2 0 2.4.2 0 2.4.2 0 2.4.2 0 2.4.2 0 2.4.2 0 2.4.2 0 2.4.2 0 2.4.2 0 0.8.2 0 0.8.8 0 0.8.8 0 0.0.0 0 0.0.0 0 0.0.0
 | 100 worth to be
165 work to be
160 w | Ib equive S C
 | elant
6
0.0
0.0
0.0
0.0
0.0
0.0
0.0
0.0
0.0
0
 | 7 V
0.8
0.8
0.8
0.8
0.8
0.8
0.8
0.8
1.6
1.6
1.6
1.6
1.6
1.6
1.6
1.6
1.6
1.6 | K | 11.7
9
WH 0.0
0.0
0.0
0.0
0.0
0.0
0.0
0.0 | 1117
110
10
10
10
10
10
10
10
10
1 | 0.1
110
0.1
0.0
0.0
0.0
0.0
0.0 | 0.1
12
H U U
0.8
0.8
0.8
0.8
0.8
0.8
0.8
0.8 | 0.1
13
5
6
6
7
7
7
7
7
7
7
7
7
7
7
7
7 | 0.0
14
0.0
0.0
0.0
0.0
0.0
0.0
0.0
0.
 | 0.0
15
0.0
0.0
0.0
0.0
0.0
0.0
0.0
0. | 6.0
16
16
16
16
16
10
10
10
10
10
10
10
10
10
10 | 111.8
0.8
0.8
0.8
0.8
0.8
0.8
0.8
0 | 1118 118 18 18 18 18 18 18 18 18 18 18 1
 | 19
0.9
0.9
0.9
0.9
0.9
0.9
0.9
0.9
0.9
0. | 20 V/EH W
0.0 0
0.0 00000000 | 21
WEC
0.0
0.0
0.0
0.0
0.0
0.0
0.0
0. | 22
0
0
0
0
0
0
0
0
0
0
0
0
0
 | 23
H II II
0.8
0.8
0.8
0.8
0.8
0.8
0.8
0.8
0.8
1.6
1.6
1.6
1.6
1.6
1.6
1.6
1.6
1.6
1.6 | 24
0.9
0.9
0.9
0.9
0.9
0.9
0.9
0.9
0.9
1.8
1.8
1.8
1.8
1.8
1.8
1.8
1.8
1.8
1.8 | 25
HC 09
0.9
0.9
0.9
0.9
0.9
0.9
0.9
1.7
1.7
1.7
1.7
1.7
2.6
2.6
2.6
2.6
2.6
2.6
2.6
2.6
2.6
2.6 | 26 26 W 0.0 | 11.8
27
7/LEH V
0.8
0.8
0.8
0.8
0.8
0.8
0.8
0.8
0.8
0.8 | 13.6
28
28
9.0
9.0
9.0
9.0
9.0
9.0
9.0
9.0
9.0
9.0 | 13.0
29
0.9
0.9
0.9
0.9
0.9
0.9
0.9
0. | 12.9
30
0.0
0.0
0.0
0.0
0.0
0.0
0.0
 | 31 W 0.9
CHC W 0.9
O.9
O.9
O.9
O.9
O.9
O.9
O.9
O.9
C.9
C.7
C.7
C.7
C.7
C.7
C.7
C.7
C.7
C.7
C.7 | 32
//LEHC
0.9
0.9
0.9
0.9
0.9
0.9
1.8
1.8
1.8
1.8
2.7
2.7
2.7
2.7
2.7
2.7
2.7
2.7 |
| 12 4775 00 0.0
 | B Waint cause permard (W) 14(373) i 1 1 i 1 3saeline i 2 3.8.3 i 3 3.8.3 i 3.8.3 3 i 1.8.3 6 i 1.9.3 1.9.3 i 1.9.3 1.9.3 i 1.9.3 1.9.4 i 1.9.4 1.1.1 i 1.9.4 1.1.1 i 2.4.4 1.3 i 1.9.4 2.4.4 1.6 2.4.4 1.6 1.9 1.6.1 1.9.4 1.9 1.6.1 1.9.4 1.9 1.9.4 1.9.4 1.9 1.9.4 1.9.4 1.9 1.9.4 1.9.4 1.9 1.9.4 1.9.4 1.9 1.9.4 1.9.4 2.0 1.6.5 1.9.2 2.1 1.9.5 1.

 | BEOD 396.5 3 306.5 3 30.0 3 30.0 3 30.0 3 30.0 3 30.0 3 30.0 3 30.0 3 30.0 3 30.0 3 30.0 3 30.0 3 30.0 5 0.0 5 0.0 8 0.0 8 0.0 8 0.0 9 0.0 70724 2 2 0.0 3 0.0 3 0.0 3 0.0 3 0.0 4 0.0 5 0.0 6 0.0 7 0.0 8 0.0 9 0.0 10 0.0 10 0.0
 | perhouse
5 1652
6 20 0.00
0
 | 100 worth to
365
4
0
0
0
0
0
0
0
0
0
0 | Ib equire S C 0.0
 | elant 6 W W 0.0 0 0 0 0 0 0 0 0 0 0 0 0 0 0 0 0
 | 7
L W
0.8
0.8
0.8
0.8
0.8
0.8
0.8
0.8 | Ke Ve | 11.7
9
WH 0
0
0
0
0
0
0
0
0
0
0
0
0
0 | 1117
110
10
10
10
10
10
10
10
10
1 | 0.1
110
0.0
0.0
0.0
0.0
0.0
0.0 | 0.1
12
H 0.8
0.8
0.8
0.8
0.8
0.8
0.8
0.8 | 0.1
13
14
15
15
15
15
15
15
15
15
15
15 | 0.0
14
5
5
5
5
5
5
5
5
5
5
5
5
5
 | 0.0 15 16 16 16 16 16 16 16 16 16 16 16 16 16 | 6.0
16
WU
0.0
0.0
0.0
0.0
0.0
0.0
0.0
0. | 111.8
0.8
0.8
0.8
0.8
0.8
0.8
0.8
0 | 11.8 11.8 18 18 18 18 18 18 18 18 18 18 18 18 18 | 19
C
V
0.9
0.9
0.9
0.9
0.9
0.9
0.9
0.9 | 20 WEH 0.0
0.0
0.0
0.0
0.0
0.0
0.0
0.0
0.0
0.0 | 21 W
0.0 U
0.0 U
0 | 22
HC
0.0
0.0
0.0
0.0
0.0
0.0
0.0
0.0
0.0
0.0 | 23
H U
0.8
0.8
0.8
0.8
0.8
0.8
0.8
0.8 | 24
0.9
0.9
0.9
0.9
0.9
0.9
0.9
0.9
0.9
0.9 | 25 E
0.9
0.9
0.9
0.9
0.9
0.9
0.9
0.9 | 0.0
HC 0
0.0
0.0
0.0
0.0
0.0
0.0
0.0
0.0
0.0
0
 | 11.8
27
7
7
7
7
7
7
7
7
7
7
7
7
7 | 13.6
28
28
9
9
0.9
9
0.9
9
0.9
9
0.9
9
0.9
9
0.9
9
0.9
9
0.9
9
0.9
1.8
1.8
8
1.8
8
1.8
8
1.8
8
1.8
8
1.8
9
0.9
9
0.9
9
0.9
9
0.9
9
0.9
9
0.9
9
0.9
9
0.9
9
0.9
9
0.9
9
0.9
9
0.9
9
0.9
9
0.9
9
0.9
9
0.9
9
0.9
9
0.9
9
0.9
9
0.9
9
0.9
9
0.9
9
0.9
9
0.9
9
0.9
9
0.9
9
0.9
9
0.9
9
0.9
9
0.9
9
0.9
9
0.9
9
0.9
9
0.9
9
0.9
9
0.9
9
0.9
9
0.9
9
0.9
9
0.9
9
0.9
9
0.9
9
0.9
9
0.9
9
0.9
9
0.9
9
0.9
9
0.9
9
0.9
9
0.9
9
0.9
9
0.9
9
0.9
9
0.9
9
0.9
9
0.9
9
0.9
9
0.9
9
0.9
9
0.9
9
0.9
9
0.9
9
0.9
9
0.9
9
0.9
9
0.9
9
0.9
9
0.9
9
0.9
9
0.9
9
0.9
9
0.9
9
0.9
9
0.9
9
0.9
9
0.9
9
0.9
9
0.9
9
0.9
9
0.9
9
0.9
9
0.9
9
0.9
9
0.9
9
0.9
9
0.9
9
0.9
9
0.9
9
0.9
9
0.9
9
0.9
9
0.9
9
0.9
9
0.9
9
0.9
9
0.9
9
0.9
9
0.9
9
0.7
7
7
7
7
7
7
7
7
7
7
7
7
7
7
7
7
7
7 | 13.0
29 VLHC V
0.9
0.9
0.9
0.9
0.9
0.9
0.9
0.9 | 12.9
30
0.0
0.0
0.0
0.0
0.0
0.0
0.0 | 31 W 0.9 0.9 0.9 0.9 1.8 1.8 1.8 1.8 2.7 2.7 2.7 2.7 2.7 2.7 8.8 1.8 9.9 0.9 0.9 0.9 1.8 1.8 1.8 1.8 1.8 1.8 0.9 0.9 0.9 0.9 0.9 0.9 0.9 0.9 0.9 0.9 0.9 0.9 0.9 0.9 0.9 0.9 0.9 0.9 0.9 0.9 0.0 0.0 0.0 0.0 0.0 0.0 0.0 0.0
 | 32
ALEHC
0.9
0.9
0.9
0.9
0.9
1.8
1.8
1.8
1.8
1.8
1.8
2.7
2.7
2.7
2.7
2.7
2.7
2.7
2.7
2.7
2.7 |
| 4 4785 00 0.0
 | B Waint cases permard (W) 14(373) i 1 1 i 1 3saeline i 2 3.8.3 i 3 3.8.3 i 3.8.3 4 9.8.3 i 1.9.3 1.9.3 1.9.3 i 1.9.3 1.9.4 1.9.3 i 1.9.3 1.9.4 1.9.3 i 1.9.3 2.4.4 1.9.3 1.9.4 1.1 1.2.4.4 1.9.4 <t< td=""><td>BEOD Comparison 1 2 2 3 0.1 3 3 0.1 3 3 0.1 3 3 0.1 3 3 0.1 3 3 0.1 3 3 0.1 3 4 2 2 5 0.0 3 6 0.0 3 8 0.1 3 9 0.1 3 10 1 1 10 1 1 10 1 1 10 1 1 10 1 1 10 1 1 10 1 1 10 1 1 11 1 2 12 1 1 12 1 1 13 0.0 0.0 14</td><td>perhous
5 16.52
6 0.68
0 0.88
0 0.00
0 0.</td><td>100 worth to
365
4
0
0
0
0
0
0
0
0
0
0</td><td>Ibb equire S C 0.0 0.0 0.0 0.0 0.0 0.0 0.0</td><td>elant 6 9 9 9 9 9 9 9 9 9 9 9 9 9 9 9 9 9 9</td><td>7 VL V
0.8
0.8
0.8
0.8
0.8
0.8
0.8
0.8</td><td>8 8 9 00 000 000 000 000 000 000 000 000</td><td>11.7
9
WH 0
0
0
0
0
0
0
0
0
0
0
0
0
0</td><td>11.7
11.7
11.7
10
10
10
10
10
10
10
10
10
10</td><td>0.1
11 U
0.8
0.8
0.8
0.8
0.8
0.8
0.8
0.8</td><td>0.1
12 U
0.1
14 U
0.0
0.0
0.0
0.0
0.0
0.0
0.0
0.</td><td>0.1
13
14
15
15
15
15
15
15
15
15
15
15</td><td>0.0
14
5
5
5
5
5
5
5
5
5
5
5
5
5</td><td>0.0 15 HC 0.0 0.0 0.0 0.0 0.0 0.0 0.0 0.0 0.0 0.</td><td>6.0
116
WL
0.0
0.0
0.0
0.0
0.0
0.0
0.0
0.</td><td>111.8
117
2
0.8
0.8
0.8
0.8
0.8
0.8
0.8
0.8</td><td>11.8 11.8 18 18 18 18 18 18 18 18 18 18 18 18 18</td><td>19
C
V
0.9
0.9
0.9
0.9
0.9
0.9
0.9
0.9</td><td>20 W
0.00
0.0
0.0
0.0
0.0
0.0
0.0
0</td><td>21
W
0.0
0.0
0.0
0.0
0.0
0.0
0.0
0.0
0.0
0.</td><td>22
HC 0.0
0.0
0.0
0.0
0.0
0.0
0.0
0.0
0.0
0.0</td><td>23
0.8
0.8
0.8
0.8
0.8
0.8
0.8
0.8
0.8
0.8</td><td>24
0.9
0.9
0.9
0.9
0.9
0.9
0.9
0.9
1.8
1.8
1.8
1.8
1.8
2.7
2.7
2.7
2.7
2.7
2.7
2.7
2.7
2.7
2.7</td><td>25 6.9 0.9 0.9 0.9 0.9 0.9 0.9 1.7 1.7 1.7 2.6 2.6 2.6 2.6 2.6 2.6 2.6 2.6 2.6 2.6 2.6 2.6 2.6 0.9 0.9 0.9 0.9 0.9 0.9 0.9 0.9 2.5 1.7 1.7 1.7 0.9 0.9 0.9 0.9 0.9 0.9 2.5 1.7 1.7 1.7 1.7 1.7 0.9 0.9 0.9 0.9 0.9 0.0 0.0 0.0 0.0 0.0 0.0 0.0 0.0 0.0</td><td>0.0 26 HC 0 0.0 0 <t< td=""><td>11.8
27
7
7
7
7
7
7
7
7
7
7
7
7
7</td><td>13.6
28
28
28
39
0.9
0.9
0.9
0.9
0.9
0.9
0.9
0.</td><td>13.0
29
VLHC U
9
0.9
0.9
0.9
0.9
0.9
0.9
0.9</td><td>12.9
30
0.0
0.0
0.0
0.0
0.0
0.0
0.0</td><td>31
EHC W
0.9
0.9
0.9
0.9
0.9
0.9
0.9
0.9</td><td>32
ALEHC
0.9
0.9
0.9
0.9
0.9
1.8
1.8
1.8
1.8
1.8
2.7
2.7
2.7
2.7
2.7
2.7
2.7
2.7
2.7
2.7</td></t<></td></t<> | BEOD Comparison 1 2 2 3 0.1 3 3 0.1 3 3 0.1 3 3 0.1 3 3 0.1 3 3 0.1 3 3 0.1 3 4 2 2 5 0.0 3 6 0.0 3 8 0.1 3 9 0.1 3 10 1 1 10 1 1 10 1 1 10 1 1 10 1 1 10 1 1 10 1 1 10 1 1 11 1 2 12 1 1 12 1 1 13 0.0 0.0 14
 | perhous
5 16.52
6 0.68
0 0.88
0 0.00
0 0.
 | 100 worth to
365
4
0
0
0
0
0
0
0
0
0
0
 | Ibb equire S C 0.0 0.0 0.0 0.0 0.0 0.0 0.0
 | elant 6 9 9 9 9 9 9 9 9 9 9 9 9 9 9 9 9 9 9 | 7 VL V
0.8
0.8
0.8
0.8
0.8
0.8
0.8
0.8 | 8 8 9 00 000 000 000 000 000 000 000 000
 | 11.7
9
WH 0
0
0
0
0
0
0
0
0
0
0
0
0
0 | 11.7
11.7
11.7
10
10
10
10
10
10
10
10
10
10 | 0.1
11 U
0.8
0.8
0.8
0.8
0.8
0.8
0.8
0.8 | 0.1
12 U
0.1
14 U
0.0
0.0
0.0
0.0
0.0
0.0
0.0
0. | 0.1
13
14
15
15
15
15
15
15
15
15
15
15 | 0.0
14
5
5
5
5
5
5
5
5
5
5
5
5
5
 | 0.0 15 HC 0.0 0.0 0.0 0.0 0.0 0.0 0.0 0.0 0.0 0. | 6.0
116
WL
0.0
0.0
0.0
0.0
0.0
0.0
0.0
0. | 111.8
117
2
0.8
0.8
0.8
0.8
0.8
0.8
0.8
0.8 | 11.8 11.8 18 18 18 18 18 18 18 18 18 18 18 18 18 | 19
C
V
0.9
0.9
0.9
0.9
0.9
0.9
0.9
0.9 | 20 W
0.00
0.0
0.0
0.0
0.0
0.0
0.0
0 | 21 W
0.0
0.0
0.0
0.0
0.0
0.0
0.0
0.0
0.0
0.
 | 22
HC 0.0
0.0
0.0
0.0
0.0
0.0
0.0
0.0
0.0
0.0 | 23
0.8
0.8
0.8
0.8
0.8
0.8
0.8
0.8
0.8
0.8
 | 24
0.9
0.9
0.9
0.9
0.9
0.9
0.9
0.9
1.8
1.8
1.8
1.8
1.8
2.7
2.7
2.7
2.7
2.7
2.7
2.7
2.7
2.7
2.7 | 25 6.9 0.9 0.9 0.9 0.9 0.9 0.9 1.7 1.7 1.7 2.6 2.6 2.6 2.6 2.6 2.6 2.6 2.6 2.6 2.6 2.6 2.6 2.6 0.9 0.9 0.9 0.9 0.9 0.9 0.9 0.9 2.5 1.7 1.7 1.7 0.9 0.9 0.9 0.9 0.9 0.9 2.5 1.7 1.7 1.7 1.7 1.7 0.9 0.9 0.9 0.9 0.9 0.0 0.0 0.0 0.0 0.0 0.0 0.0 0.0 0.0 | 0.0 26 HC 0 0.0 0 <t< td=""><td>11.8
27
7
7
7
7
7
7
7
7
7
7
7
7
7</td><td>13.6
28
28
28
39
0.9
0.9
0.9
0.9
0.9
0.9
0.9
0.</td><td>13.0
29
VLHC U
9
0.9
0.9
0.9
0.9
0.9
0.9
0.9</td><td>12.9
30
0.0
0.0
0.0
0.0
0.0
0.0
0.0</td><td>31
EHC W
0.9
0.9
0.9
0.9
0.9
0.9
0.9
0.9</td><td>32
ALEHC
0.9
0.9
0.9
0.9
0.9
1.8
1.8
1.8
1.8
1.8
2.7
2.7
2.7
2.7
2.7
2.7
2.7
2.7
2.7
2.7</td></t<> | 11.8
27
7
7
7
7
7
7
7
7
7
7
7
7
7 | 13.6
28
28
28
39
0.9
0.9
0.9
0.9
0.9
0.9
0.9
0. | 13.0
29
VLHC U
9
0.9
0.9
0.9
0.9
0.9
0.9
0.9 | 12.9
30
0.0
0.0
0.0
0.0
0.0
0.0
0.0
 | 31
EHC W
0.9
0.9
0.9
0.9
0.9
0.9
0.9
0.9 | 32
ALEHC
0.9
0.9
0.9
0.9
0.9
1.8
1.8
1.8
1.8
1.8
2.7
2.7
2.7
2.7
2.7
2.7
2.7
2.7
2.7
2.7 |
| 5 4795 00 0.0
 | B Weintenzer Dermand (W) 144, 13 1 1 14, 13 1 asseline 1 2 8.8 3 3 3 8.8 4 9.8 3 5 5.8 8 6 165.5 9 10 24.4 14 13 24.4 14 14 24.4 14 15 24.4 14 16 24.4 14 16 24.4 14 16 24.4 14 16 24.4 14 16 24.4 16 2 24.8 16.6 2 15.2 24.4 16 24.4 16 2 15.2 20.01.8 2 15.2 20.01.9 16 2.2 15.2 2 2.01.9 9.10.9 1 <

 | BEOD Constraint 3 0.0 3 0.0 3 0.0 3 0.0 3 0.0 3 0.0 3 0.0 3 0.0 3 0.0 3 0.0 3 0.0 5 0.0 5 0.0 5 0.0 5 0.0 6 0.0 8 0.0 8 0.0 9 0.0 5 0.0 9 0.0 9 0.0 9 0.0 9 0.0 9 0.0 9 0.0 9 0.0 9 0.0 9 0.0 9 0.0 9 0.0 9 0.0 10 0.0
 | perhouse 16:52 17:52 16:52 17:52 17:52 16:52 17:52 17:52 17:52 17:52 17:52 17:52 17:52 17:52 17:52 17:52 17:52 17:52 17:52 17:52 17:52 17:52 17:52 17:5
 | 100 watt bu
165
4
4
0.0
0.0
0.0
0.0
0.0
0.0
0. | Idb equivies S C 0.0

 | elant 6 W W 0.0 0 0 0 0 0 0 0 0 0 0 0 0 0 0 0 0 | 7 0
0.8
0.8
0.8
0.8
0.8
0.8
0.8
0. | 8 VE VE V
0.00
0.00
0.00
0.00
0.00
0.00
0.00
0.00
0.00
0.00
0.00
0.00
0.00
0.00
0.00
0.00
0.00
0.00
0.00
0.00
0.00
0.00
0.00
0.00
0.00
0.00
0.00
0.00
0.00
0.00
0.00
0.00
0.00
0.00
0.00
0.00
0.00
0.00
0.00
0.00
0.00
0.00
0.00
0.00
0.00
0.00
0.00
0.00
0.00
0.00
0.00
0.00
0.00
0.00
0.00
0.00
0.00
0.00
0.00
0.00
0.00
0.00
0.00
0.00
0.00
0.00
0.00
0.00
0.00
0.00
0.00
0.00
0.00
0.00
0.00
0.00
0.00
0.00
0.00
0.00
0.00
0.00
0.00
0.00
0.00
0.00
0.00
0.00
0.00
0.00
0.00
0.00
0.00
0.00
0.00
0.00
0.00
0.00
0.00
0.00
0.00
0.00
0.00
0.00
0.00
0.00
0.00
0.00
0.00
0.00
0.00
0.00
0.00
0.00
0.00
0.00
0.00
0.00
0.00
0.00
0.00
0.00
0.00
0.00
0.00
0.00
0.00
0.00
0.00
0.00
0.00
0.00
0.00
0.00
0.00
0.00
0.00
0.00
0.00
0.00
0.00
0.00
0.00
0.00
0.00
0.00
0.00
0.00
0.00
0.00
0.00
0.00
0.00
0.00
0.00
0.00
0.00
0.00
0.00
0.00
0.00
0.00
0.00
0.00
0.00
0.00
0.00
0.00
0.00
0.00
0.00
0.00
0.00
0.00
0.00
0.00
0.00
0.00
0.00
0.00
0.00
0.00
0.00
0.00
0.00
0.00
0.00
0.00
0.00
0.00
0.00
0.00
0.00
0.00
0.00
0.00
0.00
0.00
0.00
0.00
0.00
0.00
0.00
0.00
0.00
0.00
0.00
0.00
0.00
0.00
0.00
0.00
0.00
0.00
0.00
0.00
0.00
0.00
0.00
0.00
0.00
0.00
0.00
0.00
0.00
0.00
0.00
0.00
0.00
0.00
0.00
0.00
0.00
0.00
0.00
0.00
0.00
0.00
0.00
0.00
0.00
0.00
0.00
0.00
0.00
0.00
0.00
0.00
0.00
0.00
0.00
0.00
0.00
0.00
0.00
0.00
0.00
0.00
0.00
0.00
0.00
0.00
0.00
0.00
0.00
0.00
0.00
0.00
0.00
0.00
0.00
0.00
0.00
0.00
0.00
0.00
0.00
0.00
0.00
0.00
0.00
0.00
0.00
0.00
0.00
0.00
0.00
0.00
0.00
0.00
0.00
0.00
0.00
0.00
0.00
0.00
0.00
0.00
0.00
0.00
0.00
0.00
0.00
0.00
0.00
0.00
0.00
0.00
0.00
0.00
0.00
0.00
0.00
0.00
0.00
0.00
0.00
0.00
0.00
0.00
0.00
0.00
0.00
0.00
0.00
0.00
0.00
0.00
0.00
0.00
0.00
0.00
0.00
0.00
0.00
0.00
0.00
0.00
0.00
0 | 11.7
9
9
9
000
000
000
000
000
000 | 11.7
10 U
10 U
1 | 0.1
11 U
0.8
0.8
0.8
0.8
0.8
0.8
0.8
0.8 | 0.1
12
H 0.8
0.8
0.8
0.8
0.8
0.8
0.8
0.8 | 0.1
13
0.9
0.9
0.9
0.9
0.9
0.9
0.9
0.9 | 0.0 1
 | 0.0 15 40 0.0 0.0 0.0 0.0 0.0 0.0 0.0 0.0 0.0 | 6.0
16
WL
0.0
0.0
0.0
0.0
0.0
0.0
0.0
0. | 111.8
117
17
10
10
10
10
10
10
10
10
10
10 | 11.8
18
0.8
0.8
0.8
0.8
0.8
0.8
0.8
0. | 19
C
V
0.9
0.9
0.9
0.9
0.9
0.9
0.9
17
17
17
17
2.6
2.6
2.6
2.6
2.6
2.6
2.6
2.6 | 20 W
FFH W
0.0
0.0
0.0
0.0
0.0
0.0
0.0
0.
 | 21 W W 0.00 W 0. | 22 LE 0.0 LE 0.0 0.0 | 23
H U
0.8
0.8
0.8
0.8
0.8
0.8
0.8
0.8
 | 24
0.9
0.9
0.9
0.9
0.9
0.9
0.9
0.9
1.8
1.8
1.8
1.8
1.8
1.8
1.8
1.8
1.8
1.8 | 25 E
0.9
0.9
0.9
0.9
0.9
0.9
0.9
0.9 | 0.0
 | 11.8
27
ALEH V
0.8
0.8
0.8
0.8
0.8
0.8
0.8
0.8 | 13.6
28
28
0.9
0.9
0.9
0.9
0.9
0.9
0.9
0.9
0.9
0.9 | 13.0
29
VLHC 0
9
0.9
0.9
0.9
0.9
0.9
0.9
0.9 | 12.9
30
0.0
0.0
0.0
0.0
0.0
0.0
0.0
 | 31 W 0.9 0.9 0.9 0.9 1.8 1.8 1.8 1.8 1.8 1.8 1.8 1.8 1.8 1.8 1.8 1.8 1.8 1.8 1.8 1.8 1.8 1.8 1.8 1.8 1.8 1.8 1.8 1.8 1.8 1.8 1.8 1.8 1.8 1.8 1.8 1.8 1.8 1.8 1.8 1.8 1.8 1.8 1.8 1.9 0.9 0.9 0.9 0.9 0.0 0.0 0.0 0.0 0.0 0.0 0.0 0.0 0.0 0.0 0.0 0.0 | 32
ALEHC
0.9
0.9
0.9
0.9
0.9
0.9
1.8
1.8
1.8
1.8
1.8
1.8
1.8
1.8
1.8
1.8 |
| 17 4785 00 0.0
 | B Weintenzer permard (W) 144,13 1 Baseline 1 Baseline 2 8.8 3 5 3 5 3 5 4 8.8 5 5.8 6 16.6 9 16.6 10 24.4 12 2.4.8 13 24.4 14 2.4.4 15 2.4.4 16 2.4.4 16 2.4.4 16 2.4.4 16 2.4.4 16 2.4.4 16 2.4.4 16 2.4.4 16 2.4.4 16 2.4.4 16 2.4.4 16 2.4.4 16 2.4.4 16 2.4.5 2.0 1.6.5 2.0 1.6.5 2.0 1.6.5 <tr< td=""><td>EEOU 1 396.2 3 396.2 3 396.2 3 396.2 3 396.2 3 0.0 3 0.0 3 0.0 3 0.0 3 0.0 3 0.0 3 0.0 3 0.0 5 0.0 5 0.0 5 0.0 5 0.0 5 0.0 5 0.0 5 0.0 5 0.0 5 0.0 6 0.0 7 0.0 7 0.0 7 0.0 7 0.0 7 0.0 7 0.0 7 0.0 6 0.0</td><td>perhouse 16:52:10 2:33:10 2:33:10 2:33:10 2:33:10 2:33:10 2:33:10 2:33:10 2:33:10 2:33:10 2:33:10 2:33:10 2:33:10 2:44:10 3:45:10 3:45:10 3:45:10 3:45:10 <</td><td>100 worth to
165
165
100 worth to
100 worth</td><td>Idb equivies 5 6 0.0</td><td>elant 6 4 4 4 4 4 4 4 4 4 4 4 4 4 4 4 4 4 4</td><td>7 VL V
0.8
0.8
0.8
0.8
0.8
0.8
0.8
0.8
0.8
0.8</td><td>8 V 0.0 0.0 0.0
 0.0 0.0 0.0 0.0 0.0 0.0 0.0 0.0 0.0 0.0 0.0</td><td>11.7
9
9
9
000
000
000
000
000
000</td><td></td><td>0.1
11
0.0
0.8
0.8
0.8
0.8
0.8
0.8
0.8</td><td>0.1
12
12
14
16
16
16
16
16
16
16
16
16
16</td><td>0.1
13
0.9
0.9
0.9
0.9
0.9
0.9
0.9
0.9</td><td>0.0
14
1
0.0
0.0
0.0
0.0
0.0
0.0
0.0</td><td>0.0 0.0 15 16 0.0 0.0 0.0 0.0 0.0 0.0 0.0 0.0 0.0 0.</td><td>6.0
16
30
0.0
0.0
0.0
0.0
0.0
0.0
0.0</td><td>111.8
117
17
0.8
0.8
0.8
0.8
0.8
0.8
0.8
0.8</td><td>11.8 1.8 18 0.8 0.8 0.8 0.8 0.8 0.8 0.8 1.6 1.6 1.6 1.6 1.6 1.6 1.6 1.6 1.6 1.6 1.6 1.6 1.6 1.6 1.6 1.6 1.6 1.6 0.8 0.8 0.8 0.8 0.8 0.0 0.0 0.0 0.0 0.0 0.0 0.0 0.0 0.0 0.0 0.0 0.0 0.0 0.0 0.0 0.0 0.0 0.0 0.0 0.0 0.0</td><td>19 4
0.9 0.9 0.9 0.9 0.9 0.9 0.9 0.9 0.9 0.9</td><td>20 W
EH W
0.0
0.0
0.0
0.0
0.0
0.0
0.0
0.</td><td>21 W
0.0
0.0
0.0
0.0
0.0
0.0
0.0
0.</td><td>22
HC 00
00
00
00
00
00
00
00
00
00
00
00
00</td><td>23 0 0.8 0.8 0.8 0.8 0.8 0.8 0.8 0.8 0.8 0.8 0.8 0.8 0.8 0.8 0.8 0.8 0.8 0.8 0.8 0.8 0.8 0.8 0.8 0.8 0.8 0.8 0.8 0.8 0.8 0.8 0.9 0.0 0.00 0.0 0.00 0.0 0.00 0.0 0.00 0.0 0.00 0.0 0.00 0.0 0.00 0.0 0.00 0.0 0.00 0.0 0.00 0.0 0.00 0.0 0.00 0.0</td><td>24
0.9
0.9
0.9
0.9
0.9
0.9
0.9
0.9
0.9
0.9</td><td>25
0
0
0
0
0
0
0
0
0
0
0
0
0</td><td>200
28
0
0
0
0
0
0
0
0
0
0
0
0
0
0
0
0
0</td><td>11.8
277
VLEH
0.8
0.8
0.8
0.8
0.8
0.8
0.8
0.8</td><td>13.6
288
0.9
0.9
0.9
0.9
0.9
0.9
0.9
0.9
1.8
8
1.8
8
1.8
8
1.8
8
1.8
8
1.8
8
1.8
7.7
7.2.7
7.2.7
7.2.7
7.2.7
7.2.7
7.2.7
7.2.7
7.2.7
7.2.7
7.2.7
7.2.7
7.2.7
7.2.7
7.2.7
7.2.7
7.2.7
7.2.7
7.2.7
7.2.7
7.2.7
7.2.7
7.2.7
7.2.7
7.2.7
7.2.7
7.2.7
7.2.7
7.2.7
7.2.7
7.2.7
7.2.7
7.2.7
7.2.7
7.2.7
7.2.7
7.2.7
7.2.7
7.2.7
7.2.7
7.2.7
7.2.7
7.2.7
7.2.7
7.2.7
7.2.7
7.2.7
7.2.7
7.2.7
7.2.7
7.2.7
7.2.7
7.2.7
7.2.7
7.2.7
7.2.7
7.2.7
7.2.7
7.2.7
7.2.7
7.2.7
7.2.7
7.2.7
7.2.7
7.2.7
7.2.7
7.2.7
7.2.7
7.2.7
7.2.7
7.2.7
7.2.7
7.2.7
7.2.7
7.2.7
7.2.7
7.2.7
7.2.7
7.2.7
7.2.7
7.2.7
7.2.7
7.2.7
7.2.7
7.2.7
7.2.7
7.2.7
7.2.7
7.2.7
7.2.7
7.2.7
7.2.7
7.2.7
7.2.7
7.2.7
7.2.7
7.2.7
7.2.7
7.2.7
7.2.7
7.2.7
7.2.7
7.2.7
7.2.7
7.2.7
7.2.7
7.7
7</td><td>13.0
29
29
0.9
0.9
0.9
0.9
0.9
0.9
0.9
0.</td><td>12.9
300
0.0
0.0
0.0
0.0
0.0
0.0
0.0</td><td>31 4
HHC W 0.9
0.9
0.9
0.9
0.9
0.9
1.8
1.8
1.8
1.8
1.8
1.8
1.8
1.8</td><td>32
0.9
0.9
0.9
0.9
0.9
0.9
1.8
1.8
1.8
1.8
2.7
2.7
2.7
2.7
2.7
2.7
2.7
2.7</td></tr<> | EEOU 1 396.2 3 396.2 3 396.2 3 396.2 3 396.2 3 0.0 3 0.0 3 0.0 3 0.0 3 0.0 3 0.0 3 0.0 3 0.0 5 0.0 5 0.0 5 0.0 5 0.0 5 0.0 5 0.0 5 0.0 5 0.0 5 0.0 6 0.0 7 0.0 7 0.0 7 0.0 7 0.0 7 0.0 7 0.0 7 0.0 6 0.0
 | perhouse 16:52:10 2:33:10 2:33:10 2:33:10 2:33:10 2:33:10 2:33:10 2:33:10 2:33:10 2:33:10 2:33:10 2:33:10 2:33:10 2:44:10 3:45:10 3:45:10 3:45:10 3:45:10 <

 | 100 worth to
165
165
100 worth to
100 worth | Idb equivies 5 6 0.0
 | elant 6 4 4 4 4 4 4 4 4 4 4 4 4 4 4 4 4 4 4 | 7 VL V
0.8
0.8
0.8
0.8
0.8
0.8
0.8
0.8
0.8
0.8 | 8 V 0.0 0.0 0.0 0.0 0.0 0.0 0.0 0.0 0.0 0.0
 0.0 0.0 | 11.7
9
9
9
000
000
000
000
000
000 | | 0.1
11
0.0
0.8
0.8
0.8
0.8
0.8
0.8
0.8 | 0.1
12
12
14
16
16
16
16
16
16
16
16
16
16 | 0.1
13
0.9
0.9
0.9
0.9
0.9
0.9
0.9
0.9 | 0.0
14
1
0.0
0.0
0.0
0.0
0.0
0.0
0.0
 | 0.0 0.0 15 16 0.0 0.0 0.0 0.0 0.0 0.0 0.0 0.0 0.0 0. | 6.0
16
30
0.0
0.0
0.0
0.0
0.0
0.0
0.0 | 111.8
117
17
0.8
0.8
0.8
0.8
0.8
0.8
0.8
0.8 | 11.8 1.8 18 0.8 0.8 0.8 0.8 0.8 0.8 0.8 1.6 1.6 1.6 1.6 1.6 1.6 1.6 1.6 1.6 1.6 1.6 1.6 1.6 1.6 1.6 1.6 1.6 1.6 0.8 0.8 0.8 0.8 0.8 0.0 0.0 0.0 0.0 0.0 0.0 0.0 0.0 0.0 0.0 0.0 0.0 0.0 0.0 0.0 0.0 0.0 0.0 0.0 0.0 0.0 | 19 4
0.9 0.9 0.9 0.9 0.9 0.9 0.9 0.9 0.9 0.9 | 20 W
EH W
0.0
0.0
0.0
0.0
0.0
0.0
0.0
0.
 | 21 W
0.0
0.0
0.0
0.0
0.0
0.0
0.0
0. | 22
HC 00
00
00
00
00
00
00
00
00
00
00
00
00
 | 23 0 0.8 0.8 0.8 0.8 0.8 0.8 0.8 0.8 0.8 0.8 0.8 0.8 0.8 0.8 0.8 0.8 0.8 0.8 0.8 0.8 0.8 0.8 0.8 0.8 0.8 0.8 0.8 0.8 0.8 0.8 0.9 0.0 0.00 0.0 0.00 0.0 0.00 0.0 0.00 0.0 0.00 0.0 0.00 0.0 0.00 0.0 0.00 0.0 0.00 0.0 0.00 0.0 0.00 0.0 0.00 0.0 | 24
0.9
0.9
0.9
0.9
0.9
0.9
0.9
0.9
0.9
0.9 | 25
0
0
0
0
0
0
0
0
0
0
0
0
0 | 200
28
0
0
0
0
0
0
0
0
0
0
0
0
0
0
0
0
0 | 11.8
277
VLEH
0.8
0.8
0.8
0.8
0.8
0.8
0.8
0.8 | 13.6
288
0.9
0.9
0.9
0.9
0.9
0.9
0.9
0.9
1.8
8
1.8
8
1.8
8
1.8
8
1.8
8
1.8
8
1.8
7.7
7.2.7
7.2.7
7.2.7
7.2.7
7.2.7
7.2.7
7.2.7
7.2.7
7.2.7
7.2.7
7.2.7
7.2.7
7.2.7
7.2.7
7.2.7
7.2.7
7.2.7
7.2.7
7.2.7
7.2.7
7.2.7
7.2.7
7.2.7
7.2.7
7.2.7
7.2.7
7.2.7
7.2.7
7.2.7
7.2.7
7.2.7
7.2.7
7.2.7
7.2.7
7.2.7
7.2.7
7.2.7
7.2.7
7.2.7
7.2.7
7.2.7
7.2.7
7.2.7
7.2.7
7.2.7
7.2.7
7.2.7
7.2.7
7.2.7
7.2.7
7.2.7
7.2.7
7.2.7
7.2.7
7.2.7
7.2.7
7.2.7
7.2.7
7.2.7
7.2.7
7.2.7
7.2.7
7.2.7
7.2.7
7.2.7
7.2.7
7.2.7
7.2.7
7.2.7
7.2.7
7.2.7
7.2.7
7.2.7
7.2.7
7.2.7
7.2.7
7.2.7
7.2.7
7.2.7
7.2.7
7.2.7
7.2.7
7.2.7
7.2.7
7.2.7
7.2.7
7.2.7
7.2.7
7.2.7
7.2.7
7.2.7
7.2.7
7.2.7
7.2.7
7.2.7
7.2.7
7.2.7
7.2.7
7.2.7
7.2.7
7.2.7
7.2.7
7.2.7
7.2.7
7.2.7
7.7
7 | 13.0
29
29
0.9
0.9
0.9
0.9
0.9
0.9
0.9
0. | 12.9
300
0.0
0.0
0.0
0.0
0.0
0.0
0.0
 | 31 4
HHC W 0.9
0.9
0.9
0.9
0.9
0.9
1.8
1.8
1.8
1.8
1.8
1.8
1.8
1.8 | 32
0.9
0.9
0.9
0.9
0.9
0.9
1.8
1.8
1.8
1.8
2.7
2.7
2.7
2.7
2.7
2.7
2.7
2.7 |
| 18 319.7 0.0 <td>B Waint cases permard (W) 14(3)33 i 1 1 i 1 3saeline i 2 3.8.3 i 3 3.8.3 i 3.8.3 4 3.8.3 i 1.8.3 6 10.6.5 g 1.6.5 9 11.6.5 g 1.6.1 10 2.4.4 1.1 2.2.4.4 13 2.4.4 1.6 2.4.4 14 2.4.4 1.6 2.4.4 14 2.4.4 1.6 2.4.4 14 2.4.4 1.6 2.4.4 14 2.4.4 1.6 2.4.4 14 2.4.4 1.8 1.6.6 2.0 1.6.6 2.0 1.6.6 2.0 1.6.6 2.1 1.6.7 1.9 1.6.7 2.2 2.8.3 3 1.5.8 1.6 1.95.9 1.6.8 1.6.7 <!--</td--><td>BEOD Constraint 1 1 1 1 1 1 1 1 1 1 1 1 1 1 1 1 1 1 1 1 1 1 1 <</td><td>perhou 5 1652 3 H 3 0.02 3<!--</td--><td>100 worth to
165 0 worth to
16 0 worth to
10 worth t</td><td>S C C C</td><td>elant 6 0,0 0,0 0,0 0,0 0,0 0,0 0,0 0,0 0,0 0,</td><td>7 V V 0.8
0.8
0.8
0.8
0.8
0.8
0.8
0.8
0.8
0.8</td><td>8 8 00 0.0 0.0 0.0</td><td>11.7
9
9
9
9
9
9
9
9
9
9
9
9
9</td><td>11.7
10
10
10
10
10
10
10
10
10
10</td><td>0.1
11
11
10
10
10
10
10
10
10
1</td><td>0.1 12 H 0.8 0.9 0.0 0.0 0.0 0.0 0.0 0.0 0.0 0.0 0.0 0.0 0.0 0.0 0.0 0.0 0.0 0.0 </td><td>0.1
13
0.9
0.9
0.9
0.9
0.9
0.9
0.9
0.9</td><td>0.0 14 0.0 <td>0.0 15 HC 0.0 0 0 0 0 0 0 0 0 0 0 0 0 0 0 0 0 0</td><td>6.0
16
WL
0.0
0.0
0.0
0.0
0.0
0.0
0.0
0.</td><td>111.8 11.8 10.8 10.8 10.8 10.8 10.8 10.8</td><td>11.8 18 18 W 0.8 0.8 0.8 0.8 0.8 0.8 1.6 1.6 1.6 1.6 1.6 1.6 1.6 0.8 0.8 0.8 0.8 0.8 0.8 0.8 0.8 0.8 0.8 0.8 0.8 0.8 0.8 0.8 0.8 0.8 0.9 0.0 0.0 0.0 0.0 0.0 0.0 0.0 0.0 0.0 0.0 0.0 0.0 0.0 0.0 0.0</td><td>19 W
0.9
0.9
0.9
0.9
0.9
0.9
0.9
0.9
0.9
0.9</td><td>20 WEH 00 000 000 000 000 000 000 000 000 00</td><td>21 W
EC W
00
00
00
00
00
00
00
00
00
0</td><td>22 LAND CONTRACT OF CONTRACT O</td><td>23 0
0.8 0.8 0.8 0.8 0.8 0.8 0.8 0.8 0.8 0.8</td><td>24 0
0.9
0.9
0.9
0.9
0.9
0.9
0.9
0.9
0.9
0.</td><td>25 5
6 0 9
9 9
9 9
9 9
9 9
9 9
9 9
9 9</td><td>C C
 C C</td><td>11.8
27
7
7
7
7
7
7
7
7
7
7
7
7
7</td><td>13.6
28
28
9.9
0.9
0.9
0.9
0.9
0.9
0.9
0.9</td><td>13.0
299
0.9
0.9
0.9
0.9
0.9
0.9
0.9
0</td><td>12.9
30
0.0
0.0
0.0
0.0
0.0
0.0
0.0</td><td>31 V
CHC V
9 0.9
0.9
0.9
0.9
0.9
0.9
0.9
0.9
0.9
1.8
1.8
1.8
1.8
1.8
1.8
1.8
1.8
1.8
1.8</td><td>32
VEHC
0.9
0.9
0.9
0.9
0.9
0.9
0.9
0.9
0.9
1.8
1.8
1.8
1.8
1.8
1.8
1.8
1.8
1.8
1.8</td></td></td></td> | B Waint cases permard (W) 14(3)33 i 1 1 i 1 3saeline i 2 3.8.3 i 3 3.8.3 i 3.8.3 4 3.8.3 i 1.8.3 6 10.6.5 g 1.6.5 9 11.6.5 g 1.6.1 10 2.4.4 1.1 2.2.4.4 13 2.4.4 1.6 2.4.4 14 2.4.4 1.6 2.4.4 14 2.4.4 1.6 2.4.4 14 2.4.4 1.6 2.4.4 14 2.4.4 1.6 2.4.4 14 2.4.4 1.8 1.6.6 2.0 1.6.6 2.0 1.6.6 2.0 1.6.6 2.1 1.6.7 1.9 1.6.7 2.2 2.8.3 3 1.5.8 1.6 1.95.9 1.6.8 1.6.7 </td <td>BEOD Constraint 1 1 1 1 1 1 1 1 1 1 1 1 1 1 1 1 1 1 1 1 1 1 1 <</td> <td>perhou 5 1652 3 H 3 0.02 3<!--</td--><td>100 worth to
165 0 worth to
16 0 worth to
10 worth t</td><td>S C C C</td><td>elant 6 0,0 0,0 0,0 0,0 0,0 0,0 0,0 0,0 0,0 0,</td><td>7 V V 0.8
0.8
0.8
0.8
0.8
0.8
0.8
0.8
0.8
0.8</td><td>8 8 00 0.0 0.0 0.0</td><td>11.7
9
9
9
9
9
9
9
9
9
9
9
9
9</td><td>11.7
10
10
10
10
10
10
10
10
10
10</td><td>0.1
11
11
10
10
10
10
10
10
10
1</td><td>0.1 12 H 0.8 0.9 0.0 0.0 0.0 0.0 0.0 0.0 0.0 0.0 0.0 0.0 0.0 0.0 0.0 0.0 0.0 0.0 </td><td>0.1
13
0.9
0.9
0.9
0.9
0.9
0.9
0.9
0.9</td><td>0.0 14 0.0 <td>0.0 15 HC 0.0 0 0 0 0 0 0 0 0 0 0 0 0 0 0 0 0 0</td><td>6.0
16
WL
0.0
0.0
0.0
0.0
0.0
0.0
0.0
0.</td><td>111.8 11.8 10.8 10.8 10.8 10.8 10.8 10.8</td><td>11.8 18 18 W 0.8 0.8 0.8 0.8 0.8 0.8 1.6 1.6 1.6 1.6 1.6 1.6 1.6 0.8 0.8 0.8 0.8 0.8 0.8 0.8 0.8 0.8 0.8 0.8 0.8 0.8 0.8 0.8 0.8 0.8 0.9 0.0 0.0 0.0 0.0 0.0 0.0 0.0 0.0 0.0 0.0 0.0 0.0 0.0 0.0 0.0</td><td>19 W
0.9
0.9
0.9
0.9
0.9
0.9
0.9
0.9
0.9
0.9</td><td>20 WEH 00 000 000 000 000 000 000 000 000 00</td><td>21 W
EC W
00
00
00
00
00
00
00
00
00
0</td><td>22 LAND CONTRACT OF CONTRACT O</td><td>23 0
0.8 0.8 0.8 0.8 0.8 0.8 0.8 0.8 0.8 0.8</td><td>24 0
0.9
0.9
0.9
0.9
0.9
0.9
0.9
0.9
0.9
0.</td><td>25 5
6 0 9
9 9
9 9
9 9
9 9
9 9
9 9
9 9</td><td>C C
 C C</td><td>11.8
27
7
7
7
7
7
7
7
7
7
7
7
7
7</td><td>13.6
28
28
9.9
0.9
0.9
0.9
0.9
0.9
0.9
0.9</td><td>13.0
299
0.9
0.9
0.9
0.9
0.9
0.9
0.9
0</td><td>12.9
30
0.0
0.0
0.0
0.0
0.0
0.0
0.0</td><td>31 V
CHC V
9 0.9
0.9
0.9
0.9
0.9
0.9
0.9
0.9
0.9
1.8
1.8
1.8
1.8
1.8
1.8
1.8
1.8
1.8
1.8</td><td>32
VEHC
0.9
0.9
0.9
0.9
0.9
0.9
0.9
0.9
0.9
1.8
1.8
1.8
1.8
1.8
1.8
1.8
1.8
1.8
1.8</td></td></td> | BEOD Constraint 1 1 1 1 1 1 1 1 1 1 1 1 1 1 1 1 1 1 1 1 1 1 1 <
 | perhou 5 1652 3 H 3 0.02 3 </td <td>100 worth to
165 0 worth to
16 0 worth to
10 worth t</td> <td>S C C C</td> <td>elant 6 0,0 0,0 0,0 0,0 0,0 0,0 0,0 0,0 0,0 0,</td> <td>7 V V 0.8
0.8
0.8
0.8
0.8
0.8
0.8
0.8
0.8
0.8</td> <td>8 8 00 0.0 0.0 0.0</td> <td>11.7
9
9
9
9
9
9
9
9
9
9
9
9
9</td> <td>11.7
10
10
10
10
10
10
10
10
10
10</td> <td>0.1
11
11
10
10
10
10
10
10
10
1</td> <td>0.1 12 H 0.8 0.9 0.0 0.0 0.0 0.0 0.0 0.0 0.0 0.0 0.0 0.0 0.0 0.0 0.0 0.0 0.0 0.0 </td> <td>0.1
13
0.9
0.9
0.9
0.9
0.9
0.9
0.9
0.9</td> <td>0.0 14 0.0 <td>0.0 15 HC 0.0 0 0 0 0 0 0 0 0 0 0 0 0 0 0 0 0 0</td><td>6.0
16
WL
0.0
0.0
0.0
0.0
0.0
0.0
0.0
0.</td><td>111.8 11.8 10.8 10.8 10.8 10.8 10.8 10.8</td><td>11.8 18 18 W 0.8 0.8 0.8 0.8 0.8 0.8 1.6 1.6 1.6 1.6 1.6 1.6 1.6 0.8 0.8 0.8 0.8 0.8 0.8 0.8 0.8 0.8 0.8 0.8 0.8 0.8 0.8 0.8 0.8 0.8 0.9 0.0 0.0 0.0 0.0 0.0 0.0 0.0 0.0 0.0 0.0 0.0 0.0 0.0 0.0 0.0</td><td>19 W
0.9
0.9
0.9
0.9
0.9
0.9
0.9
0.9
0.9
0.9</td><td>20 WEH 00 000 000 000 000 000 000 000 000 00</td><td>21 W
EC W
00
00
00
00
00
00
00
00
00
0</td><td>22 LAND CONTRACT OF CONTRACT O</td><td>23 0
0.8 0.8 0.8 0.8 0.8 0.8 0.8 0.8 0.8 0.8</td><td>24 0
0.9
0.9
0.9
0.9
0.9
0.9
0.9
0.9
0.9
0.</td><td>25 5
6 0 9
9 9
9 9
9 9
9 9
9 9
9 9
9 9</td><td>C C
 C C</td><td>11.8
27
7
7
7
7
7
7
7
7
7
7
7
7
7</td><td>13.6
28
28
9.9
0.9
0.9
0.9
0.9
0.9
0.9
0.9</td><td>13.0
299
0.9
0.9
0.9
0.9
0.9
0.9
0.9
0</td><td>12.9
30
0.0
0.0
0.0
0.0
0.0
0.0
0.0</td><td>31 V
CHC V
9 0.9
0.9
0.9
0.9
0.9
0.9
0.9
0.9
0.9
1.8
1.8
1.8
1.8
1.8
1.8
1.8
1.8
1.8
1.8</td><td>32
VEHC
0.9
0.9
0.9
0.9
0.9
0.9
0.9
0.9
0.9
1.8
1.8
1.8
1.8
1.8
1.8
1.8
1.8
1.8
1.8</td></td> | 100 worth to
165 0 worth to
16 0 worth to
10 worth t | S C C C
 | elant 6 0,0 0,0 0,0 0,0 0,0 0,0 0,0 0,0 0,0 0, | 7 V V 0.8
0.8
0.8
0.8
0.8
0.8
0.8
0.8
0.8
0.8 | 8 8 00 0.0 0.0 0.0
 | 11.7
9
9
9
9
9
9
9
9
9
9
9
9
9 | 11.7
10
10
10
10
10
10
10
10
10
10 | 0.1
11
11
10
10
10
10
10
10
10
1 | 0.1 12 H 0.8 0.9 0.0 0.0 0.0 0.0 0.0 0.0 0.0 0.0 0.0 0.0 0.0 0.0 0.0 0.0 0.0 0.0 | 0.1
13
0.9
0.9
0.9
0.9
0.9
0.9
0.9
0.9 | 0.0 14 0.0 <td>0.0 15 HC 0.0 0 0 0 0 0 0 0 0 0 0 0 0 0 0 0 0 0</td> <td>6.0
16
WL
0.0
0.0
0.0
0.0
0.0
0.0
0.0
0.</td> <td>111.8 11.8 10.8 10.8 10.8 10.8 10.8 10.8</td> <td>11.8 18 18 W 0.8 0.8 0.8 0.8 0.8 0.8 1.6 1.6 1.6 1.6 1.6 1.6 1.6 0.8 0.8 0.8 0.8 0.8 0.8 0.8 0.8 0.8 0.8 0.8 0.8 0.8 0.8 0.8 0.8 0.8 0.9 0.0 0.0 0.0 0.0 0.0 0.0 0.0 0.0 0.0 0.0 0.0 0.0 0.0 0.0 0.0</td> <td>19 W
0.9
0.9
0.9
0.9
0.9
0.9
0.9
0.9
0.9
0.9</td> <td>20 WEH 00 000 000 000 000 000 000 000 000 00</td> <td>21 W
EC W
00
00
00
00
00
00
00
00
00
0</td> <td>22 LAND CONTRACT OF CONTRACT O</td> <td>23 0
0.8 0.8 0.8 0.8 0.8 0.8 0.8 0.8 0.8 0.8</td> <td>24 0
0.9
0.9
0.9
0.9
0.9
0.9
0.9
0.9
0.9
0.</td> <td>25 5
6 0 9
9 9
9 9
9 9
9 9
9 9
9 9
9 9</td> <td>C C</td>
<td>11.8
27
7
7
7
7
7
7
7
7
7
7
7
7
7</td> <td>13.6
28
28
9.9
0.9
0.9
0.9
0.9
0.9
0.9
0.9</td> <td>13.0
299
0.9
0.9
0.9
0.9
0.9
0.9
0.9
0</td> <td>12.9
30
0.0
0.0
0.0
0.0
0.0
0.0
0.0</td> <td>31 V
CHC V
9 0.9
0.9
0.9
0.9
0.9
0.9
0.9
0.9
0.9
1.8
1.8
1.8
1.8
1.8
1.8
1.8
1.8
1.8
1.8</td> <td>32
VEHC
0.9
0.9
0.9
0.9
0.9
0.9
0.9
0.9
0.9
1.8
1.8
1.8
1.8
1.8
1.8
1.8
1.8
1.8
1.8</td> | 0.0 15 HC 0.0 0 0 0 0 0 0 0 0 0 0 0 0 0 0 0 0 0 | 6.0
16
WL
0.0
0.0
0.0
0.0
0.0
0.0
0.0
0. | 111.8 11.8 10.8 10.8 10.8 10.8 10.8 10.8 | 11.8 18 18 W 0.8 0.8 0.8 0.8 0.8 0.8 1.6 1.6 1.6 1.6 1.6 1.6 1.6 0.8 0.8 0.8 0.8 0.8 0.8 0.8 0.8 0.8 0.8 0.8 0.8 0.8 0.8 0.8 0.8 0.8 0.9 0.0 0.0 0.0 0.0 0.0 0.0 0.0 0.0 0.0 0.0 0.0 0.0 0.0 0.0 0.0 | 19 W
0.9
0.9
0.9
0.9
0.9
0.9
0.9
0.9
0.9
0.9 | 20 WEH 00 000 000 000 000 000 000 000 000 00 | 21 W
EC W
00
00
00
00
00
00
00
00
00
0
 | 22 LAND CONTRACT OF CONTRACT O | 23 0
0.8 0.8 0.8 0.8 0.8 0.8 0.8 0.8 0.8 0.8 | 24 0
0.9
0.9
0.9
0.9
0.9
0.9
0.9
0.9
0.9
0. | 25 5
6 0 9
9 9
9 9
9 9
9 9
9 9
9 9
9 9 | C
 | 11.8
27
7
7
7
7
7
7
7
7
7
7
7
7
7 | 13.6
28
28
9.9
0.9
0.9
0.9
0.9
0.9
0.9
0.9 | 13.0
299
0.9
0.9
0.9
0.9
0.9
0.9
0.9
0 | 12.9
30
0.0
0.0
0.0
0.0
0.0
0.0
0.0 | 31 V
CHC V
9 0.9
0.9
0.9
0.9
0.9
0.9
0.9
0.9
0.9
1.8
1.8
1.8
1.8
1.8
1.8
1.8
1.8
1.8
1.8 | 32
VEHC
0.9
0.9
0.9
0.9
0.9
0.9
0.9
0.9
0.9
1.8
1.8
1.8
1.8
1.8
1.8
1.8
1.8
1.8
1.8 |
| 1387 00 0
 | B Waint cause permard (W) 14(313) i 1 1 i 1 3saeline i 2 3.8.3 i 3 3.8.3 i 3.8.3 4 3.8.3 i 1.8.3 6 10.6.5 g 1.6.5 9 11.6.5 g 1.6.1 10 2.4.4.4 1.1 2.2.4.4 13 12.4.4.1 1.5 2.4.4.1 14 2.4.4.1 1.6 2.4.4.1 14 2.4.4.1 1.6 2.4.4.1 14 2.4.4.1 1.6 2.4.4.1 15 2.4.4.1 1.6 2.4.4.1 16 2.4.4.1 1.6 2.4.4.1 16 2.4.4.1 1.8 1.6.6.1 2.0 1.6.6.1 2.2 1.8.3.1 1 1 1.6 1.9.4.1 1.9.2.2 1.8.3.1 1.6 1.9.4.1.1 <td< td=""><td>BEOD Constraint 1 Peer days 1 Peer days 1 W 1 W 2 W 3 0.0 3 0.0 3 0.0 3 0.0 3 0.0 3 0.0 3 0.0 3 0.0 3 0.0 5 0.0 8 0.0 8 0.0 8 0.0 8 0.0 9 0.0 9 0.0 9 0.0 9 0.0 9 0.0 9 0.0 9 0.0 9 0.0 9 0.0 9 0.0 9 0.0 9 0.0 9 0.0 9 0.0 9</td><td>perhou 5 1652 3 H 3 0.02 3<!--</td--><td>100 worth to
165 0 worth to
16 0 worth to</td><td>S C C C</td><td>elant 6 W W 0.0 0 0 0 0 0 0 0 0 0 0 0 0 0 0 0 0</td><td>7 V V 0.8
0.8
0.8
0.8
0.8
0.8
0.8
0.8
0.8
0.8</td><td>8 8 00 00 0.0 0.0 0.0 0.0 0.0 0.0 0.0 0.0 0.0 0.0 0.0 0.0 0.0 0.0 0.0 0.0 0.0 0.0 0.0 0.0 0.0
 0.0 0.0 0.0 0.0 0.0 0.0 0.0 0.0 0.0 0.0 0.0 0.0 0.0 0.0 0.0 0.0 0.0 0.0 0.0 0.0 0.0 0.0 0.0 0.0 0.0 0.0 0.0 0.0 0.0</td><td>11.7
9
9
9
9
0.0
0.0
0.0
0.0
0.0
0</td><td>11.7
10
10
10
10
10
10
10
10
10
10</td><td>0.1
11
1
0.1
1
0.1
1
0.0
0.0
0.</td><td>0.1 12 H 0.8 0.9 0.0</td><td>0.1
13
0.9
0.9
0.9
0.9
0.9
0.9
0.9
0.9</td><td>0.0 14 0.0 <td>0.0 15 16 16 10 10 10 1 15 10 10 10 10 10 10 10 10 10 10 10 10 10</td><td>6.0
16
WU
00
00
00
00
00
00
00
00
00
0</td><td>111.8 11.8 1 11.8 1 1 1 1 1 1 1 1 1 1 1</td><td>11.8 11.8 18 0.8 0.8 0.8 0.8 0.8 0.8 0.8 1.6 1.6 1.6 1.6 1.6 1.6 1.6 1.6 1.6 0.8 1.6 0.8 1.6 0.8 1.6 0.8 1.6 0.8 0.8 0.8 1.6 0.8 0.8 0.8 1.6 0.8 0.8 0.8 0.8 0.8 0.9 0.0 0.0 0.0 0.0 0.0 0.0 0.0 0.0 0.0 0.0 0.0 0.0 0.0 0.0 0.0 0.0 0.0 0.0 0.0</td><td>19
C
0.9
0.9
0.9
0.9
0.9
0.9
0.9
0.9</td><td>20 W
EH W
00
00
00
00
00
00
00
00
00
0</td><td>21
EC 00
00
00
00
00
00
00
00
00
00</td><td>22 L
HC U
0 U
0 U
0 U
0 U
0 U
0 U
0 U
0 U
0 U
0</td><td>23 U
H U
0.8
0.8
0.8
0.8
0.8
0.8
0.8
0.8</td><td>24 0
0.9
0.9
0.9
0.9
0.9
0.9
0.9
0.9
0.9
0.</td><td>25 0 0 0 0 0 0 0 0 0 0 0 0 0 0 0 0 0 0 0</td><td>26 26 26 0 0.0 0.0</td><td>11.8
27
4/LEH
0.8
0.8
0.8
0.8
0.8
0.8
0.8
0.8</td><td>13.6
28
9.9
0.9
0.9
0.9
0.9
0.9
0.9
0.9
0.9
0.9</td><td>13.0
299
0.9
0.9
0.9
0.9
0.9
0.9
0.9
0</td><td>12.9
300
300
300
300
300
300
300
30</td><td>31 W
CHC V
09
09
09
09
09
09
09
09
09
18
18
18
18
18
18
18
18
18
18</td><td>32
VLEHC
0.9
0.9
0.9
0.9
0.9
0.9
1.8
1.8
1.8
1.8
2.7
2.7
2.7
2.7
2.7
2.7
2.7
2.7
2.7
2.7</td></td></td></td<> | BEOD Constraint 1 Peer days 1 Peer days 1 W 1 W 2 W 3 0.0 3 0.0 3 0.0 3 0.0 3 0.0 3 0.0 3 0.0 3 0.0 3 0.0 5 0.0 8 0.0 8 0.0 8 0.0 8 0.0 9 0.0 9 0.0 9 0.0 9 0.0 9 0.0 9 0.0 9 0.0 9 0.0 9 0.0 9 0.0 9 0.0 9 0.0 9 0.0 9 0.0 9
 | perhou 5 1652 3 H 3 0.02 3 </td <td>100 worth to
165 0 worth to
16 0 worth to</td> <td>S C C C C C C C C C C C C C C
C C C</td> <td>elant 6 W W 0.0 0 0 0 0 0 0 0 0 0 0 0 0 0 0 0 0</td> <td>7 V V 0.8
0.8
0.8
0.8
0.8
0.8
0.8
0.8
0.8
0.8</td> <td>8 8 00 00 0.0 0.0</td> <td>11.7
9
9
9
9
0.0
0.0
0.0
0.0
0.0
0</td> <td>11.7
10
10
10
10
10
10
10
10
10
10</td> <td>0.1
11
1
0.1
1
0.1
1
0.0
0.0
0.</td> <td>0.1 12 H 0.8 0.9 0.0</td> <td>0.1
13
0.9
0.9
0.9
0.9
0.9
0.9
0.9
0.9</td> <td>0.0 14 0.0 <td>0.0 15 16 16 10 10 10 1 15 10 10 10 10 10 10 10 10 10 10 10 10 10</td><td>6.0
16
WU
00
00
00
00
00
00
00
00
00
0</td><td>111.8 11.8 1 11.8 1 1 1 1 1 1 1 1 1 1 1</td><td>11.8 11.8 18 0.8 0.8 0.8 0.8 0.8 0.8 0.8 1.6 1.6 1.6 1.6 1.6 1.6 1.6 1.6 1.6 0.8 1.6 0.8 1.6 0.8 1.6 0.8 1.6 0.8 0.8 0.8 1.6 0.8 0.8 0.8 1.6 0.8 0.8 0.8 0.8 0.8 0.9 0.0 0.0 0.0 0.0 0.0 0.0 0.0 0.0 0.0 0.0 0.0 0.0 0.0 0.0 0.0 0.0 0.0 0.0 0.0</td><td>19
C
0.9
0.9
0.9
0.9
0.9
0.9
0.9
0.9</td><td>20 W
EH W
00
00
00
00
00
00
00
00
00
0</td><td>21
EC 00
00
00
00
00
00
00
00
00
00</td><td>22 L
HC U
0 U
0 U
0 U
0 U
0 U
0 U
0 U
0 U
0 U
0</td><td>23 U
H U
0.8
0.8
0.8
0.8
0.8
0.8
0.8
0.8</td><td>24 0
0.9
0.9
0.9
0.9
0.9
0.9
0.9
0.9
0.9
0.</td><td>25 0 0 0 0 0 0 0 0 0 0 0 0 0 0 0 0 0 0 0</td><td>26 26 26 0 0.0 0.0</td><td>11.8
27
4/LEH
0.8
0.8
0.8
0.8
0.8
0.8
0.8
0.8</td><td>13.6
28
9.9
0.9
0.9
0.9
0.9
0.9
0.9
0.9
0.9
0.9</td><td>13.0
299
0.9
0.9
0.9
0.9
0.9
0.9
0.9
0</td><td>12.9
300
300
300
300
300
300
300
30</td><td>31 W
CHC V
09
09
09
09
09
09
09
09
09
18
18
18
18
18
18
18
18
18
18</td><td>32
VLEHC
0.9
0.9
0.9
0.9
0.9
0.9
1.8
1.8
1.8
1.8
2.7
2.7
2.7
2.7
2.7
2.7
2.7
2.7
2.7
2.7</td></td> | 100 worth to
165 0 worth to
16 0 worth to | S C C C C C C C C C C C C C C C C C C C C C C C C C C C C C C
 C C C
 | elant 6 W W 0.0 0 0 0 0 0 0 0 0 0 0 0 0 0 0 0 0 | 7 V V 0.8
0.8
0.8
0.8
0.8
0.8
0.8
0.8
0.8
0.8 | 8 8 00 00 0.0 0.0
 | 11.7
9
9
9
9
0.0
0.0
0.0
0.0
0.0
0 | 11.7
10
10
10
10
10
10
10
10
10
10 | 0.1
11
1
0.1
1
0.1
1
0.0
0.0
0. | 0.1 12 H 0.8 0.9 0.0 | 0.1
13
0.9
0.9
0.9
0.9
0.9
0.9
0.9
0.9 | 0.0 14 0.0 <td>0.0 15 16 16 10 10 10 1 15 10 10 10 10 10 10 10 10 10 10 10 10 10</td> <td>6.0
16
WU
00
00
00
00
00
00
00
00
00
0</td> <td>111.8 11.8 1 11.8 1 1 1 1 1 1 1 1 1 1 1</td> <td>11.8 11.8 18 0.8 0.8 0.8 0.8 0.8 0.8 0.8 1.6 1.6 1.6 1.6 1.6 1.6 1.6 1.6 1.6 0.8 1.6 0.8 1.6 0.8 1.6 0.8 1.6 0.8 0.8 0.8 1.6 0.8 0.8 0.8 1.6 0.8 0.8 0.8 0.8 0.8 0.9 0.0 0.0 0.0 0.0 0.0 0.0 0.0 0.0 0.0 0.0 0.0 0.0 0.0 0.0 0.0 0.0 0.0 0.0 0.0</td> <td>19
C
0.9
0.9
0.9
0.9
0.9
0.9
0.9
0.9</td> <td>20 W
EH W
00
00
00
00
00
00
00
00
00
0</td> <td>21
EC 00
00
00
00
00
00
00
00
00
00</td> <td>22 L
HC U
0 U
0 U
0 U
0 U
0 U
0 U
0 U
0 U
0 U
0</td> <td>23 U
H U
0.8
0.8
0.8
0.8
0.8
0.8
0.8
0.8</td> <td>24 0
0.9
0.9
0.9
0.9
0.9
0.9
0.9
0.9
0.9
0.</td> <td>25 0 0 0 0 0 0 0 0 0 0 0 0 0 0 0 0 0 0 0</td> <td>26 26 26 0 0.0 0.0</td> <td>11.8
27
4/LEH
0.8
0.8
0.8
0.8
0.8
0.8
0.8
0.8</td> <td>13.6
28
9.9
0.9
0.9
0.9
0.9
0.9
0.9
0.9
0.9
0.9</td> <td>13.0
299
0.9
0.9
0.9
0.9
0.9
0.9
0.9
0</td> <td>12.9
300
300
300
300
300
300
300
30</td> <td>31 W
CHC V
09
09
09
09
09
09
09
09
09
18
18
18
18
18
18
18
18
18
18</td> <td>32
VLEHC
0.9
0.9
0.9
0.9
0.9
0.9
1.8
1.8
1.8
1.8
2.7
2.7
2.7
2.7
2.7
2.7
2.7
2.7
2.7
2.7</td>
 | 0.0 15 16 16 10 10 10 1 15 10 10 10 10 10 10 10 10 10 10 10 10 10 | 6.0
16
WU
00
00
00
00
00
00
00
00
00
0 | 111.8 11.8 1 11.8 1 1 1 1 1 1 1 1 1 1 1 | 11.8 11.8 18 0.8 0.8 0.8 0.8 0.8 0.8 0.8 1.6 1.6 1.6 1.6 1.6 1.6 1.6 1.6 1.6 0.8 1.6 0.8 1.6 0.8 1.6 0.8 1.6 0.8 0.8 0.8 1.6 0.8 0.8 0.8 1.6 0.8 0.8 0.8 0.8 0.8 0.9 0.0 0.0 0.0 0.0 0.0 0.0 0.0 0.0 0.0 0.0 0.0 0.0 0.0 0.0 0.0 0.0 0.0 0.0 0.0 | 19
C
0.9
0.9
0.9
0.9
0.9
0.9
0.9
0.9 | 20 W
EH W
00
00
00
00
00
00
00
00
00
0 | 21
EC 00
00
00
00
00
00
00
00
00
00
 | 22 L
HC U
0 | 23 U
H U
0.8
0.8
0.8
0.8
0.8
0.8
0.8
0.8 | 24 0
0.9
0.9
0.9
0.9
0.9
0.9
0.9
0.9
0.9
0. | 25 0 0 0 0 0 0 0 0 0 0 0 0 0 0 0 0 0 0 0 | 26 26 26 0 0.0 0.0 0.0 0.0 0.0 0.0 0.0 0.0 0.0
 0.0 0.0 0.0 | 11.8
27
4/LEH
0.8
0.8
0.8
0.8
0.8
0.8
0.8
0.8 | 13.6
28
9.9
0.9
0.9
0.9
0.9
0.9
0.9
0.9
0.9
0.9 | 13.0
299
0.9
0.9
0.9
0.9
0.9
0.9
0.9
0 | 12.9
300
300
300
300
300
300
300
30
 | 31 W
CHC V
09
09
09
09
09
09
09
09
09
18
18
18
18
18
18
18
18
18
18 | 32
VLEHC
0.9
0.9
0.9
0.9
0.9
0.9
1.8
1.8
1.8
1.8
2.7
2.7
2.7
2.7
2.7
2.7
2.7
2.7
2.7
2.7 |
| 21 3187 00 <
 | B Waintenzes permand (W) 14(713) i 1 1 i 1 3seller i 2 3.8.3 i 3 3.8.3 i 3 3.8.3 i 3.8.3 3.8.3 i 3.8.3 6.9 i 1.6.6 9.9 i 1.9.2 3.8.3 i 1.9.2 2.4.4 i 1.9.2 2.4.4 i 1.9.2 2.4.4 i 1.2.2 2.4.4 i 1.2.4.4 1.9 i 1.9.2 2.4.4

 | BEOD Second 396.52 396.52 397.52 397.52 397.52 307.52 307.52 307.52 307.52 307.52 307.52 307.52 307.52 307.52 307.52 307.52 307.52
 | perhouse 5 1652 9 0.08 0 0.8 0 0.8 0 0.8 0 0.8 0 0.8 0 0.8 0 0.8 0 0.8 0 0.8 0 0.8 0 0.8 0 0.4 0 0.4 0 0.4 0 0.4 0 0.4 0 0.4 0 0.4 0 0.4 0 0.4 0 0.4 0 0.4 0 0.6 0 0.0 0 0.0 0.0 0.0 0.0 0.0 0.0 0.0 0.0 0.0 0.0 0.0
 | 100 worth to
365 0 model of
4 0 0 0 0 0 0 0 0 0 0 0 0 0 0 0 0 0 0 0 | 1/b equive 5 0.0

 | elant 6
0,00
0,00
0,00
0,00
0,00
0,00
0,00
0,00
0,00
0,00
0,00
0,00
0,00
0,00
0,00
0,00
0,00
0,00
0,00
0,00
0,00
0,00
0,00
0,00
0,00
0,00
0,00
0,00
0,00
0,00
0,00
0,00
0,00
0,00
0,00
0,00
0,00
0,00
0,00
0,00
0,00
0,00
0,00
0,00
0,00
0,00
0,00
0,00
0,00
0,00
0,00
0,00
0,00
0,00
0,00
0,00
0,00
0,00
0,00
0,00
0,00
0,00
0,00
0,00
0,00
0,00
0,00
0,00
0,00
0,00
0,00
0,00
0,00
0,00
0,00
0,00
0,00
0,00
0,00
0,00
0,00
0,00
0,00
0,00
0,00
0,00
0,00
0,00
0,00
0,00
0,00
0,00
0,00
0,00
0,00
0,00
0,00
0,00
0,00
0,00
0,00
0,00
0,00
0,00
0,00
0,00
0,00
0,00
0,00
0,00
0,00
0,00
0,00
0,00
0,00
0,00
0,00
0,00
0,00
0,00
0,00
0,00
0,00
0,00
0,00
0,00
0,00
0,00
0,00
0,00
0,00
0,00
0,00
0,00
0,00
0,00
0,00
0,00
0,00
0,00
0,00
0,00
0,00
0,00
0,00
0,00
0,00
0,00
0,00
0,00
0,00
0,00
0,00
0,00
0,00
0,00
0,00
0,00
0,00
0,00
0,00
0,00
0,00
0,00
0,00
0,00
0,00
0,00
0,00
0,00
0,00
0,00
0,00
0,00
0,00
0,00
0,00
0,00
0,00
0,00
0,00
0,00
0,00
0,00
0,00
0,00
0,00
0,00
0,00
0,00
0,00
0,00
0,00
0,00
0,00
0,00
0,00
0,00
0,00
0,00
0,00
0,00
0,00
0,00
0,00
0,00
0,00
0,00
0,00
0,00
0,00
0,00
0,00
0,00
0,00
0,00
0,00
0,00
0,00
0,00
0,00
0,00
0,00
0,00
0,00
0,00
0,00
0,00
0,00
0,00
0,00
0,00
0,00
0,00
0,00
0,00
0,00
0,00
0,00
0,00
0,00
0,00
0,00
0,00
0,00
0,00
0,00
0,00
0,00
0,00
0,00
0,00
0,00
0,00
0,00
0,00
0,00
0,00
0,00
0,00
0,00
0,00
0,00
0,00
0,00
0,00
0,00
0,00
0,00
0,00
0,00
0,00
0,00
0,00
0,00
0,00
0,00
0,00
0,00
0,00
0,00
0,00
0,00
0,00
0,00
0,00
0,00
0,00
0,00
0,00
0,00
0,00
0,00
0,00
0,00
0,00
0,00
0,00
0,00
0,00
0,00
0,00
0,00
0,00
0,00
0,00
0,00
0,00
0,00
0,00
0,00
0,00
0,00
0,00
0,00
0,00
0,00
0,00
0,00
0,00
0,00
0,00
0,00
0,00
0,00
0,00
0,00
0,00
0,00
0,00
0,00
0,00
0,00
0,00
0,00
0,00
0,00
0,00
0,00
0,0 | 7 V
0.8
0.8
0.8
0.8
0.8
0.8
0.8
0.8
0.8
0.8 | 8
8
9
0
0
0
0
0
0
0
0
0
0
0
0
0 | 11.7
9
9
9
9
9
0
0
0
0
0
0
0
0
0
0
0
0
0 | 11.7
10.7
10.7
10.7
10.7
10.7
10.7
10.7
10.7
10.7
10.7
10.7
10.7
10.7
10.7
10.7
10.7
10.7
10.7
10.7
10.7
10.7
10.7
10.7
10.7
10.7
10.7
10.7
10.7
10.7
10.7
10.7
10.7
10.7
10.7
10.7
10.7
10.7
10.7
10.7
10.7
10.7
10.7
10.7
10.7
10.7
10.7
10.7
10.7
10.7
10.7
10.7
10.7
10.7
10.7
10.7
10.7
10.7
10.7
10.7
10.7
10.7
10.7
10.7
10.7
10.7
10.7
10.7
10.7
10.7
10.7
10.7
10.7
10.7
10.7
10.7
10.7
10.7
10.7
10.7
10.7
10.7
10.7
10.7
10.7
10.7
10.7
10.7
10.7
10.7
10.7
10.7
10.7
10.7
10.7
10.7
10.7
10.7
10.7
10.7
10.7
10.7
10.7
10.7
10.7
10.7
10.7
10.7
10.7
10.7
10.7
10.7
10.7
10.7
10.7
10.7
10.7
10.7
10.7
10.7
10.7
10.7
10.7
10.7
10.7
10.7
10.7
10.7
10.7
10.7
10.7
10.7
10.7
10.7
10.7
10.7
10.7
10.7
10.7
10.7
10.7
10.7
10.7
10.7
10.7
10.7
10.7
10.7
10.7
10.7
10.7
10.7
10.7
10.7
10.7
10.7
10.7
10.7
10.7
10.7
10.7
10.7
10.7
10.7
10.7
10.7
10.7
10.7
10.7
10.7
10.7
10.7
10.7
10.7
10.7
10.7
10.7
10.7
10.7
10.7
10.7
10.7
10.7
10.7
10.7
10.7
10.7
10.7
10.7
10.7
10.7
10.7
10.7
10.7
10.7
10.7
10.7
10.7
10.7
10.7
10.7
10.7
10.7
10.7
10.7
10.7
10.7
10.7
10.7
10.7
10.7
10.7
10.7
10.7
10.7
10.7
10.7
10.7
10.7
10.7
10.7
10.7
10.7
10.7
10.7
10.7
10.7
10.7
10.7
10.7
10.7
10.7
10.7
10.7
10.7
10.7
10.7
10.7
10.7
10.7
10.7
10.7
10.7
10.7
10.7
10.7
10.7
10.7
10.7
10.7
10.7
10.7
10.7
10.7
10.7
10.7
10.7
10.7
10.7
10.7
10.7
10.7
10.7
10.7
10.7
10.7
10.7
10.7
10.7
10.7
10.7
10.7
10.7
10.7
10.7
10.7
10.7
10.7
10.7
10.7
10.7
10.7
10.7
10.7
10.7
10.7
10.7
10.7
10.7
10.7
10.7
10.7
10.7
10.7
10.7
10.7
10.7
10.7
10.7
10.7
10.7
10.7
10.7
10.7
10.7
10.7
10.7
10.7
10.7
10.7
10.7
10.7
10.7
10.7
10.7
10.7
10.7
10.7
10.7
10.7
10.7
10.7
10.7
10.7
10.7
10.7
10.7
10.7
10.7
10.7
10.7
10.7
10.7
10.7
10.7
10.7
10.7
10.7
10.7
10.7
10.7
1 | 0.1
11
0.8
0.8
0.8
0.8
0.8
0.8
0.8
0.8 | 0.1
12
0.8
0.8
0.8
0.8
0.8
0.8
0.8
0.8
 | 0.1
13
 | 34 50.0 14 50.0 0.0 60.0 0.0 0.0 | 0.0 15 16 10 10 10 10 10 10 10 10 10 | 6.0
16
WU
00
00
00
00
00
00
00
00
00
0 | 111.8
 | 11.8 11.8 18 0.8 0.8 0.8 0.8 0.8 1.6 1.6 1.6 1.6 1.6 1.6 1.6 1.6 1.6 1.6 1.6 1.6 1.6 1.6 1.6 1.6 1.6 1.6 1.6 1.6 1.6 1.6 1.6 1.6 1.6 1.6 0.8 0.0 0.0 0.0 0.0 0.0 0.0 0.0 0.0 0.0 0.0 0.0 0.0 0.0 0.0 0.0 0.0 0.0 0.0 0.0 0.0 0.0 0.0 0.0 | 19 4
0.9 0.9 0.9 0.9 0.9 0.9 0.9 0.9 0.9 0.9 | 20 V
0.0
0.0
0.0
0.0
0.0
0.0
0.0
0.0
0.0
0. | 21
We will be a set of the set o | 22 L
HC U
0
 | 23 U
H U
0.8
0.8
0.8
0.8
0.8
0.8
0.8
0.8 | 24 U
0.9
0.9
0.9
0.9
0.9
0.9
0.9
0.9
0.9
0.9 | 25 0 0 0 0 0 0 0 0 0 0 0 0 0 0 0 0 0 0 0 | 26 26 26 0 0.0 0.0 | 11.8
27
4/LEH
0.8
0.8
0.8
0.8
0.8
0.8
0.8
0.8 |
13.6
288
0.9
0.9
0.9
0.9
0.9
0.9
0.9
0.9
0.9
0.9 | 13.0
29
90,9
0,9
0,9
0,9
0,9
0,9
0,9
0,9
0,9
1,7
7,7
7,7
2,6
6,6
2,6
6,2
6,6
2,6
6,2
6,6
2,6
6,2
6,6
2,6
6,2
6,6
2,6
6,2
6,6
2,6
6,0
9,0
9,0
9,0
9,0
9,0
9,0
9,0
9,0
9,0
9 | 12.9
30
30
30
30
30
30
30
30
30
30 | 31 0 0.9 0.9 0.9 0.9 1.8 1.8 2.7 2.7 2.7 2.7 2.7 2.7 2.7 2.7 2.7 0.9 0.9 0.0 0.0 0.0 0.0 0.0 0.0 0.0 0.0 0.0 0.0 0.0 0.0 0.0 0.0 0.0 0.0 0.0 0.0 0.0 0.0 0.0 0.0 0.0 0.0 0.0 0.0 0.0 0.0 0.0 0.0 0.0 0.0 0.0 0.0 0.0 0.0 0.0 0.0 0.0 | 32
VLEHC
0.9
0.9
0.9
0.9
0.9
0.9
1.8
1.8
1.8
1.8
2.7
2.7
2.7
2.7
2.7
2.7
2.7
2.7
2.7
2.7 |
| 23 159.8 0.0 0.0 0.0 0.0 0.0 0.0 0.0 0.0 0.0 0
 | B Weintenzer permad (W) 144,133 1 Baseline 2 8.8 3 3 5 5.8 5 7 16 16 7 16.6 8 16.6 10 24.4 11 24.4 12 24.4 13 24.4 14 24.4 15 24.4 16 24.4 16 24.4 16 24.4 16 24.4 16 24.4 16 24.4 16 24.4 16 24.4 17 24.4 18 16.2 20 16.2 21 16.2 22 24.2 23 25.2 24 13.2 25 15.98 1 15.98 14 <td>BEOD Second 396.02 396.02 396.02 300.02 300.02</td> <td>perhouse 5 165.27 6 165.27 7 8 7 8 8 8 9 8.88 9 8.88 9 8.88 9 8.88 9 8.88 9 8.88 9 8.88 9 8.88 9 8.88 9 8.88 9 2.44 9 2.44 9 2.44 9 2.44 9 2.44 9 2.44 9 2.44 9 2.44 9 2.44 9 2.44 9 2.44 9 2.44 9 2.44 9 4.44 9 4.44 9 4.44 9 0.00 9 0.00 9<!--</td--><td>100 worth to
165
4
4
5
0
0
0
0
0
0
0
0
0
0
0
0
0</td><td>Ib equive 5 6 0</td><td>elant 6 W 00 00 00 00 00 00 00 00 00 00 00 00 0</td><td>7 V
0.8
0.8
0.8
0.8
0.8
0.8
0.8
0.8
0.8
0.8</td><td>8 8 0.0 0.0 0.0 0.0 0.0 0.0 0.0 0.0 0.0 0.0 0.0 0.0 0.0 0.0 0.0 0.0 0.0 0.0 0.0 0.0 0.0 0.0 0.0 0.0 0.0 0.0 0.0 0.0 0.0 0.0
 0.0 0.0 0.0 0.0 0.0 0.0 0.0 0.0 0.0 0.0 0.0 0.0 0.0 0.0 0.0 0.0 0.0 0.0</td><td>11.7
9
9
9
9
0
0
0
0
0
0
0
0
0
0
0
0
0</td><td>11.7
- 10
- 10
- 00
- 00</td><td>0.1
11
0.8
0.8
0.8
0.8
0.8
0.8
0.8
0.8</td><td>0.1
12
0.8
0.8
0.8
0.8
0.8
0.8
0.8
0.8</td><td>0.1
13
0.9
0.9
0.9
0.9
0.9
0.9
0.9
0.9</td><td>0.0 14 0.0 <td>0.0 0.0 15 HC 0.0 0.0 0.0</td><td>6.0
5.0
5.0
5.0
5.0
5.0
5.0
5.0
5</td><td>111.8 111.8 111.8 111.8 111.8 111.8 111.8 111.8 111.8 111.8 11.6 1.6 1.6 1.6 1.6 1.6 1.6 1.6 1.6 1.</td><td>11.8 11.8 18 0.8 0.8 0.8 0.8 0.8 0.8 0.8 1.6 1.6 1.6 1.6 1.6 1.6 1.6 1.6 1.6 1.6 1.6 1.6 1.6 1.6 1.6 1.6 1.6 1.6 0.8 0.8 0.8 0.8 0.8 0.0 0.0 0.0 0.0 0.0 0.0 0.0 0.0 0.0 0.0 0.0 0.0 0.0 0.0 0.0 0.0 0.0 0.0 0.0 0.0 0.0 0.0 0.0 0.0 0.0 0.0 0.0 0.0 0.0 0.0 0.0</td><td>19 4
0.9
0.9
0.9
0.9
0.9
0.9
0.9
0.9
0.9
0.9</td><td>20 W
WEH 0.0
0.0
0.0
0.0
0.0
0.0
0.0
0.0</td><td>21 W
FEC 00
00
00
00
00
00
00
00
00
00</td><td>22
HC 00
00
00
00
00
00
00
00
00
00
00
00
00</td><td>23 U
H U 0.8
0.8
0.8
0.8
0.8
0.8
0.8
0.8
0.8
0.8</td><td>24
0.9
0.9
0.9
0.9
0.9
0.9
0.9
0.9
1.8
1.8
1.8
1.8
2.7
2.7
2.7
2.7
2.7
2.7
2.7
2.7
2.7
2.7</td><td>25 5 0.9 0.9 0.9 0.9 0.9 0.9 0.7 1.7 1.7 2.6 2.6 2.6 2.6 2.6 2.6 2.6 2.6 2.6 2.6 0.9 0.9 0.9 0.7 1.7 1.7 1.7 1.7 1.7 1.7 1.7 0.9 0.9 0.9 0.9 0.0 0.0 0.0 0.0 0.0 0.0 0.0 0.0 0.0 0.0 0.0 0.0 0.0 0.0 0.0 0.0 0.0 0.0 0.0 0.0 0.0 0.0</td><td>26 26 26 0.0 0.0</td><td>11.8
227
24LEH V
0.8
0.8
0.8
0.8
0.8
0.8
0.8
0.8</td><td>13.6
28
0.9
0.9
0.9
0.9
0.9
0.9
0.9
0.9
0.9
0.9</td><td>13.0
299
099
099
099
099
099
099
09</td><td>12.9
300
0.0
0.0
0.0
0.0
0.0
0.0
0.0
0.0
0.0</td><td>31 W
HHC W 9
0.9
0.9
0.9
0.9
0.9
0.9
0.9
0.9
0.9
0.</td><td>32
VLEHC
0.9
0.9
0.9
0.9
0.9
0.9
1.8
1.8
1.8
1.8
2.7
2.7
2.7
2.7
2.7
2.7
2.7
2.7
2.7
2.7</td></td></td> | BEOD Second 396.02 396.02 396.02 300.02 300.02
 | perhouse 5 165.27 6 165.27 7 8 7 8 8 8 9 8.88 9 8.88 9 8.88 9 8.88 9 8.88 9 8.88 9 8.88 9 8.88 9 8.88 9 8.88 9 2.44 9 2.44 9 2.44 9 2.44 9 2.44 9 2.44 9 2.44 9 2.44 9 2.44 9 2.44 9 2.44 9 2.44 9 2.44 9 4.44 9 4.44 9 4.44 9 0.00 9 0.00 9 </td <td>100 worth to
165
4
4
5
0
0
0
0
0
0
0
0
0
0
0
0
0</td> <td>Ib equive 5 6 0</td> <td>elant 6 W 00 00 00 00 00 00 00 00 00 00 00 00 0</td> <td>7 V
0.8
0.8
0.8
0.8
0.8
0.8
0.8
0.8
0.8
0.8</td> <td>8 8 0.0 0.0 0.0 0.0
 0.0 0.0 0.0 0.0</td> <td>11.7
9
9
9
9
0
0
0
0
0
0
0
0
0
0
0
0
0</td> <td>11.7
- 10
- 10
- 00
- 00</td> <td>0.1
11
0.8
0.8
0.8
0.8
0.8
0.8
0.8
0.8</td> <td>0.1
12
0.8
0.8
0.8
0.8
0.8
0.8
0.8
0.8</td> <td>0.1
13
0.9
0.9
0.9
0.9
0.9
0.9
0.9
0.9</td> <td>0.0 14 0.0 <td>0.0 0.0 15 HC 0.0 0.0 0.0</td><td>6.0
5.0
5.0
5.0
5.0
5.0
5.0
5.0
5</td><td>111.8 111.8 111.8 111.8 111.8 111.8 111.8 111.8 111.8 111.8 11.6 1.6 1.6 1.6 1.6 1.6 1.6 1.6 1.6 1.</td><td>11.8 11.8 18 0.8 0.8 0.8 0.8 0.8 0.8 0.8 1.6 1.6 1.6 1.6 1.6 1.6 1.6 1.6 1.6 1.6 1.6 1.6 1.6 1.6 1.6 1.6 1.6 1.6 0.8 0.8 0.8 0.8 0.8 0.0 0.0 0.0 0.0 0.0 0.0 0.0 0.0 0.0 0.0 0.0 0.0 0.0 0.0 0.0 0.0 0.0 0.0 0.0 0.0 0.0 0.0 0.0 0.0 0.0 0.0 0.0 0.0 0.0 0.0 0.0</td><td>19 4
0.9
0.9
0.9
0.9
0.9
0.9
0.9
0.9
0.9
0.9</td><td>20 W
WEH 0.0
0.0
0.0
0.0
0.0
0.0
0.0
0.0</td><td>21 W
FEC 00
00
00
00
00
00
00
00
00
00</td><td>22
HC 00
00
00
00
00
00
00
00
00
00
00
00
00</td><td>23 U
H U 0.8
0.8
0.8
0.8
0.8
0.8
0.8
0.8
0.8
0.8</td><td>24
0.9
0.9
0.9
0.9
0.9
0.9
0.9
0.9
1.8
1.8
1.8
1.8
2.7
2.7
2.7
2.7
2.7
2.7
2.7
2.7
2.7
2.7</td><td>25 5 0.9 0.9 0.9 0.9 0.9 0.9 0.7 1.7 1.7 2.6 2.6 2.6 2.6 2.6 2.6 2.6 2.6 2.6 2.6 0.9 0.9 0.9 0.7 1.7 1.7 1.7 1.7 1.7 1.7 1.7 0.9 0.9 0.9 0.9 0.0 0.0 0.0 0.0 0.0 0.0 0.0 0.0 0.0 0.0 0.0 0.0 0.0 0.0 0.0 0.0 0.0 0.0 0.0 0.0 0.0 0.0</td><td>26 26 26 0.0 0.0</td><td>11.8
227
24LEH V
0.8
0.8
0.8
0.8
0.8
0.8
0.8
0.8</td><td>13.6
28
0.9
0.9
0.9
0.9
0.9
0.9
0.9
0.9
0.9
0.9</td><td>13.0
299
099
099
099
099
099
099
09</td><td>12.9
300
0.0
0.0
0.0
0.0
0.0
0.0
0.0
0.0
0.0</td><td>31 W
HHC W 9
0.9
0.9
0.9
0.9
0.9
0.9
0.9
0.9
0.9
0.</td><td>32
VLEHC
0.9
0.9
0.9
0.9
0.9
0.9
1.8
1.8
1.8
1.8
2.7
2.7
2.7
2.7
2.7
2.7
2.7
2.7
2.7
2.7</td></td> | 100 worth to
165
4
4
5
0
0
0
0
0
0
0
0
0
0
0
0
0
 | Ib equive 5 6 0
 | elant 6 W 00 00 00 00 00 00 00 00 00 00 00 00 0 | 7 V
0.8
0.8
0.8
0.8
0.8
0.8
0.8
0.8
0.8
0.8 | 8 8 0.0 0.0
 | 11.7
9
9
9
9
0
0
0
0
0
0
0
0
0
0
0
0
0 | 11.7
- 10
- 10
- 00
- 00 | 0.1
11
0.8
0.8
0.8
0.8
0.8
0.8
0.8
0.8 | 0.1
12
0.8
0.8
0.8
0.8
0.8
0.8
0.8
0.8 | 0.1
13
0.9
0.9
0.9
0.9
0.9
0.9
0.9
0.9 | 0.0 14 0.0 <td>0.0 0.0 15 HC 0.0 0.0 0.0</td> <td>6.0
5.0
5.0
5.0
5.0
5.0
5.0
5.0
5</td> <td>111.8 111.8 111.8 111.8 111.8 111.8 111.8 111.8 111.8 111.8 11.6 1.6 1.6 1.6 1.6 1.6 1.6 1.6 1.6 1.</td> <td>11.8 11.8 18 0.8 0.8 0.8 0.8 0.8 0.8 0.8 1.6 1.6 1.6 1.6 1.6 1.6 1.6 1.6 1.6 1.6 1.6 1.6 1.6 1.6 1.6 1.6 1.6 1.6 0.8 0.8 0.8 0.8 0.8 0.0 0.0 0.0 0.0 0.0 0.0 0.0 0.0 0.0 0.0 0.0 0.0 0.0 0.0 0.0 0.0 0.0 0.0 0.0 0.0 0.0 0.0 0.0 0.0 0.0 0.0 0.0 0.0 0.0 0.0 0.0</td> <td>19 4
0.9
0.9
0.9
0.9
0.9
0.9
0.9
0.9
0.9
0.9</td> <td>20 W
WEH 0.0
0.0
0.0
0.0
0.0
0.0
0.0
0.0</td> <td>21 W
FEC 00
00
00
00
00
00
00
00
00
00</td> <td>22
HC 00
00
00
00
00
00
00
00
00
00
00
00
00</td> <td>23 U
H U 0.8
0.8
0.8
0.8
0.8
0.8
0.8
0.8
0.8
0.8</td> <td>24
0.9
0.9
0.9
0.9
0.9
0.9
0.9
0.9
1.8
1.8
1.8
1.8
2.7
2.7
2.7
2.7
2.7
2.7
2.7
2.7
2.7
2.7</td> <td>25 5 0.9 0.9 0.9 0.9 0.9 0.9 0.7 1.7 1.7 2.6 2.6 2.6 2.6 2.6 2.6 2.6 2.6 2.6 2.6 0.9 0.9 0.9 0.7 1.7 1.7 1.7 1.7 1.7 1.7 1.7 0.9 0.9 0.9 0.9 0.0 0.0 0.0 0.0 0.0 0.0 0.0 0.0 0.0 0.0 0.0 0.0 0.0 0.0 0.0 0.0 0.0 0.0 0.0 0.0 0.0 0.0</td> <td>26 26 26 0.0 0.0</td> <td>11.8
227
24LEH V
0.8
0.8
0.8
0.8
0.8
0.8
0.8
0.8</td> <td>13.6
28
0.9
0.9
0.9
0.9
0.9
0.9
0.9
0.9
0.9
0.9</td> <td>13.0
299
099
099
099
099
099
099
09</td> <td>12.9
300
0.0
0.0
0.0
0.0
0.0
0.0
0.0
0.0
0.0</td> <td>31 W
HHC W 9
0.9
0.9
0.9
0.9
0.9
0.9
0.9
0.9
0.9
0.</td> <td>32
VLEHC
0.9
0.9
0.9
0.9
0.9
0.9
1.8
1.8
1.8
1.8
2.7
2.7
2.7
2.7
2.7
2.7
2.7
2.7
2.7
2.7</td> | 0.0 0.0 15 HC 0.0 0.0 0.0 | 6.0
5.0
5.0
5.0
5.0
5.0
5.0
5.0
5 | 111.8 111.8 111.8 111.8 111.8 111.8 111.8 111.8 111.8 111.8 11.6 1.6 1.6 1.6 1.6 1.6 1.6 1.6 1.6 1.
 | 11.8 11.8 18 0.8 0.8 0.8 0.8 0.8 0.8 0.8 1.6 1.6 1.6 1.6 1.6 1.6 1.6 1.6 1.6 1.6 1.6 1.6 1.6 1.6 1.6 1.6 1.6 1.6 0.8 0.8 0.8 0.8 0.8 0.0 0.0 0.0 0.0 0.0 0.0 0.0 0.0 0.0 0.0 0.0 0.0 0.0 0.0 0.0 0.0 0.0 0.0 0.0 0.0 0.0 0.0 0.0 0.0 0.0 0.0 0.0 0.0 0.0 0.0 0.0 | 19 4
0.9
0.9
0.9
0.9
0.9
0.9
0.9
0.9
0.9
0.9 | 20 W
WEH 0.0
0.0
0.0
0.0
0.0
0.0
0.0
0.0 | 21 W
FEC 00
00
00
00
00
00
00
00
00
00 | 22
HC 00
00
00
00
00
00
00
00
00
00
00
00
00
 | 23 U
H U 0.8
0.8
0.8
0.8
0.8
0.8
0.8
0.8
0.8
0.8 | 24
0.9
0.9
0.9
0.9
0.9
0.9
0.9
0.9
1.8
1.8
1.8
1.8
2.7
2.7
2.7
2.7
2.7
2.7
2.7
2.7
2.7
2.7 | 25 5 0.9 0.9 0.9 0.9 0.9 0.9 0.7 1.7 1.7 2.6 2.6 2.6 2.6 2.6 2.6 2.6 2.6 2.6 2.6 0.9 0.9 0.9 0.7 1.7 1.7 1.7 1.7 1.7 1.7 1.7 0.9 0.9 0.9 0.9 0.0 0.0 0.0 0.0 0.0 0.0 0.0 0.0 0.0 0.0 0.0 0.0 0.0 0.0 0.0 0.0 0.0 0.0 0.0 0.0 0.0 0.0 | 26 26 26 0.0 0.0
 | 11.8
227
24LEH V
0.8
0.8
0.8
0.8
0.8
0.8
0.8
0.8 | 13.6
28
0.9
0.9
0.9
0.9
0.9
0.9
0.9
0.9
0.9
0.9 | 13.0
299
099
099
099
099
099
099
09 | 12.9
300
0.0
0.0
0.0
0.0
0.0
0.0
0.0
0.0
0.0 | 31 W
HHC W 9
0.9
0.9
0.9
0.9
0.9
0.9
0.9
0.9
0.9
0. | 32
VLEHC
0.9
0.9
0.9
0.9
0.9
0.9
1.8
1.8
1.8
1.8
2.7
2.7
2.7
2.7
2.7
2.7
2.7
2.7
2.7
2.7 |
|
 | B Weintenzer permard (W 144,133 1 Baseline 1 Baseline 2 8.8 3 Saseline 3 Saseline 4 9.8 5 Saseline 6 16.6 9 16.6 10 24.4 13 24.4 14 24.4 15 24.4 16 24.4 17 24.4 18 16.6 20 16.6 20 16.6 21 17.7 22 2.8 23 8.8 24 16 22 3.8 23 16.6 24 16 25 199.0 16 199.0 16 199.0 17 14.8 18 199.0 199.0 199.0 <

 | BEOD Second 396.20 396.20 396.20 396.20 300.20 300.20 300.20
 | perhouse 16529 16529 0
 | 100 wath bu
165
100
100
100
100
100
100
100
10 | Ib equive 5 0 0.0 </td <td>elant 6 4 4 4 4 4 4 4 4 4 4 4 4 4 4 4 4 4 4</td> <td>7 V
0.8 0.8 0.8 0.8 0.8 0.8 0.8 0.8 0.8 0.8</td> <td>Kernel (Construction) Kernel (Const</td> <td>11.7
9
9
9
9
0
0
0
0
0
0
0
0
0
0
0
0
0</td>
<td>11.7
10.7
10.7
10.7
10.7
10.7
10.7
10.7
10.7
10.7
10.7
10.7
10.7
10.7
10.7
10.7
10.7
10.7
10.7
10.7
10.7
10.7
10.7
10.7
10.7
10.7
10.7
10.7
10.7
10.7
10.7
10.7
10.7
10.7
10.7
10.7
10.7
10.7
10.7
10.7
10.7
10.7
10.7
10.7
10.7
10.7
10.7
10.7
10.7
10.7
10.7
10.7
10.7
10.7
10.7
10.7
10.7
10.7
10.7
10.7
10.7
10.7
10.7
10.7
10.7
10.7
10.7
10.7
10.7
10.7
10.7
10.7
10.7
10.7
10.7
10.7
10.7
10.7
10.7
10.7
10.7
10.7
10.7
10.7
10.7
10.7
10.7
10.7
10.7
10.7
10.7
10.7
10.7
10.7
10.7
10.7
10.7
10.7
10.7
10.7
10.7
10.7
10.7
10.7
10.7
10.7
10.7
10.7
10.7
10.7
10.7
10.7
10.7
10.7
10.7
10.7
10.7
10.7
10.7
10.7
10.7
10.7
10.7
10.7
10.7
10.7
10.7
10.7
10.7
10.7
10.7
10.7
10.7
10.7
10.7
10.7
10.7
10.7
10.7
10.7
10.7
10.7
10.7
10.7
10.7
10.7
10.7
10.7
10.7
10.7
10.7
10.7
10.7
10.7
10.7
10.7
10.7
10.7
10.7
10.7
10.7
10.7
10.7
10.7
10.7
10.7
10.7
10.7
10.7
10.7
10.7
10.7
10.7
10.7
10.7
10.7
10.7
10.7
10.7
10.7
10.7
10.7
10.7
10.7
10.7
10.7
10.7
10.7
10.7
10.7
10.7
10.7
10.7
10.7
10.7
10.7
10.7
10.7
10.7
10.7
10.7
10.7
10.7
10.7
10.7
10.7
10.7
10.7
10.7
10.7
10.7
10.7
10.7
10.7
10.7
10.7
10.7
10.7
10.7
10.7
10.7
10.7
10.7
10.7
10.7
10.7
10.7
10.7
10.7
10.7
10.7
10.7
10.7
10.7
10.7
10.7
10.7
10.7
10.7
10.7
10.7
10.7
10.7
10.7
10.7
10.7
10.7
10.7
10.7
10.7
10.7
10.7
10.7
10.7
10.7
10.7
10.7
10.7
10.7
10.7
10.7
10.7
10.7
10.7
10.7
10.7
10.7
10.7
10.7
10.7
10.7
10.7
10.7
10.7
10.7
10.7
10.7
10.7
10.7
10.7
10.7
10.7
10.7
10.7
10.7
10.7
10.7
10.7
10.7
10.7
10.7
10.7
10.7
10.7
10.7
10.7
10.7
10.7
10.7
10.7
10.7
10.7
10.7
10.7
10.7
10.7
10.7
10.7
10.7
10.7
10.7
10.7
10.7
10.7
10.7
10.7
10.7
10.7
10.7
10.7
10.7
10.7
10.7
10.7
10.7
10.7
10.7
10.7
10.7
10.7
10.7
10.7
10.7
10.7
10.7
10.7
10.7
10.7
10.7
10.7
10.7
1</td> <td>0.1
11
0.8
0.8
0.8
0.8
0.8
0.8
0.8
0.8</td> <td>0.1
12
0.8
0.8
0.8
0.8
0.8
0.8
0.8
0.8</td> <td>0.1
13
0.9
0.9
0.9
0.9
0.9
0.9
0.9
0.9</td> <td>0.0 14 0.0 <</td> <td>0.00 0.0 0.0 0.0 0.0 0.0 0.0 0.0 0.0 0.</td> <td>6.0
6.0
16
00
00
00
00
00
00
00
00
00
0</td> <td>111.8 111.8 111.8 111.8 111.8 111.8 111.8 111.8 111.8 111.8 11.8 1.8</td> <td>1118
18
0.8
0.8
0.8
0.8
0.8
0.8
0.8
0.</td> <td>19 4
0.9
0.9
0.9
0.9
0.9
0.9
0.9
0.9</td> <td>20 4
VEH 0.0
0.0
0.0
0.0
0.0
0.0
0.0
0.0</td> <td>21 W
CEC 00
00
00
00
00
00
00
00
00
00</td> <td>22 HC 0.0 0.0 0.0</td> <td>23 0
0.8 0.8 0.8 0.8 0.8 0.8 0.8 0.8 0.8 0.8</td> <td>24
C 0.9
0.9
0.9
0.9
0.9
0.9
0.9
1.8
1.8
1.8
1.8
1.8
2.7
2.7
2.7
2.7
2.7
2.7
2.7
2.7</td> <td>25 6 HC 0.9 0.9 0.9 0.9 0.9 0.9 0.9 0.9 1.7 1.7 1.7 1.6 2.6 2.6 2.6 2.6 2.6 1.7 1.7 1.7 1.7 1.7 1.7 1.7 0.9 9.9 0.9 0.9 0.9 0.9 0.9 0.9 0.9 0.9 0.9 0.9 0.9 0.9 0.9 0.9 0.9 0.9 0.9 0.9 0.9 0.0 0.0 0.0 0.0 0.0 0.0 0.0 0.0 0.0 0.0 0.0 0.0 0.0 0.0 0.0 0.0 0.0 0.0 0.0 0.0 0.0 0.0 0.0</td> <td>26 0.0 26 0.0 0.0</td>
<td>11.8
11.8
11.8
12.7
12.7
14.8
14.8
14.8
14.8
14.8
14.8
14.8
14.8
14.8
14.8
14.8
14.8
14.8
14.8
14.8
14.8
14.8
14.8
14.8
14.8
14.8
14.8
14.8
14.8
14.8
14.8
14.8
14.8
14.8
14.8
14.8
14.8
14.8
14.8
14.8
14.8
14.8
14.8
14.8
14.8
14.8
14.8
14.8
14.8
14.8
14.8
14.8
14.8
14.8
14.8
14.8
14.8
14.8
14.8
14.8
14.8
14.8
14.8
14.8
14.8
14.8
14.8
14.8
14.8
14.8
14.8
14.8
14.8
14.8
14.8
14.8
14.8
14.8
14.8
14.8
14.8
14.8
14.8
14.8
14.8
14.8
14.8
14.8
14.8
14.8
14.8
14.8
14.8
14.8
14.8
14.8
14.8
14.8
14.8
14.8
14.8
14.8
14.8
14.8
14.8
14.8
14.8
14.8
14.8
14.8
14.8
14.8
14.8
14.8
14.8
14.8
14.8
14.8
14.8
14.8
14.8
14.8
14.8
14.8
14.8
14.8
14.8
14.8
14.8
14.8
14.8
14.8
14.8
14.8
14.8
14.8
14.8
14.8
14.8
14.8
14.8
14.8
14.8
14.8
14.8
14.8
14.8
14.8
14.8
14.8
14.8
14.8
14.8
14.8
14.8
14.8
14.8
14.8
14.8
14.8
14.8
14.8
14.8
14.8
14.8
14.8
14.8
14.8
14.8
14.8
14.8
14.8
14.8
14.8
14.8
14.8
14.8
14.8
14.8
14.8
14.8
14.8
14.8
14.8
14.8
14.8
14.8
14.8
14.8
14.8
14.8
14.8
14.8
14.8
14.8
14.8
14.8
14.8
14.8
14.8
14.8
14.8
14.8
14.8
14.8
14.8
14.8
14.8
14.8
14.8
14.8
14.8
14.8
14.8
14.8
14.8
14.8
14.8
14.8
14.8
14.8
14.8
14.8
14.8
14.8
14.8
14.8
14.8
14.8
14.8
14.8
14.8
14.8
14.8
14.8
14.8
14.8
14.8
14.8
14.8
14.8
14.8
14.8
14.8
14.8
14.8
14.8
14.8
14.8
14.8
14.8
14.8
14.8
14.8
14.8
14.8
14.8
14.8
14.8
14.8
14.8
14.8
14.8
14.8
14.8
14.8
14.8
14.8
14.8
14.8
14.8
14.8
14.8
14.8
14.8
14.8
14.8
14.8
14.8
14.8
14.8
14.8
14.8
14.8
14.8
14.8
14.8
14.8
14.8
14.8
14.8
14.8
14.8
14.8
14.8
14.8
14.8
14.8
14.8
14.8
14.8
14.8
14.8
14.8
14.8
14.8
14.8
14.8
14.8
14.8
14.8
14.8
14.8
14.8
14.8
14.8
14.8
14.8
14.8
14.8
14.8
14.8
14.8
14.8
14.8
14.8
14.8
14.8
14.8
14.8
14.8
14.8
14.8
14.8
14.8
14.8
14.8
14.8
14.8
14.8
14.8
1</td> <td>13.6
28
20
0.9
0.9
0.9
0.9
0.9
0.9
0.9
0.9
0.9
18
18
18
18
18
18
18
18
18
18
18
18
18</td> <td>13.0
29
29
29
0.9
0.9
0.9
0.9
0.9
0.9
0.9
0.</td> <td>12.9
300
0.0
0.0
0.0
0.0
0.0
0.0
0.0
0.0
0.0</td> <td>31 0 CHC 0.9 0.9 0.9 0.9 0.9 1.8 1.8 1.8 1.8 2.7 2.7 2.7 2.7 2.7 2.7 3.1 8 1.8 1.8 1.8 1.8 0.9 0.9 0.0 0.0 0.0</td> <td>32
VLEHC
0.9
0.9
0.9
0.9
0.9
1.8
1.8
1.8
1.8
1.8
1.8
2.7
2.7
2.7
2.7
2.7
2.7
2.7
2.7
2.7
2.7</td> | elant 6 4 4 4 4 4 4 4 4 4 4 4 4 4 4 4 4 4 4 | 7 V
0.8 0.8 0.8 0.8 0.8 0.8 0.8 0.8 0.8 0.8 | Kernel (Construction) Kernel (Const | 11.7
9
9
9
9
0
0
0
0
0
0
0
0
0
0
0
0
0 |
11.7
10.7
10.7
10.7
10.7
10.7
10.7
10.7
10.7
10.7
10.7
10.7
10.7
10.7
10.7
10.7
10.7
10.7
10.7
10.7
10.7
10.7
10.7
10.7
10.7
10.7
10.7
10.7
10.7
10.7
10.7
10.7
10.7
10.7
10.7
10.7
10.7
10.7
10.7
10.7
10.7
10.7
10.7
10.7
10.7
10.7
10.7
10.7
10.7
10.7
10.7
10.7
10.7
10.7
10.7
10.7
10.7
10.7
10.7
10.7
10.7
10.7
10.7
10.7
10.7
10.7
10.7
10.7
10.7
10.7
10.7
10.7
10.7
10.7
10.7
10.7
10.7
10.7
10.7
10.7
10.7
10.7
10.7
10.7
10.7
10.7
10.7
10.7
10.7
10.7
10.7
10.7
10.7
10.7
10.7
10.7
10.7
10.7
10.7
10.7
10.7
10.7
10.7
10.7
10.7
10.7
10.7
10.7
10.7
10.7
10.7
10.7
10.7
10.7
10.7
10.7
10.7
10.7
10.7
10.7
10.7
10.7
10.7
10.7
10.7
10.7
10.7
10.7
10.7
10.7
10.7
10.7
10.7
10.7
10.7
10.7
10.7
10.7
10.7
10.7
10.7
10.7
10.7
10.7
10.7
10.7
10.7
10.7
10.7
10.7
10.7
10.7
10.7
10.7
10.7
10.7
10.7
10.7
10.7
10.7
10.7
10.7
10.7
10.7
10.7
10.7
10.7
10.7
10.7
10.7
10.7
10.7
10.7
10.7
10.7
10.7
10.7
10.7
10.7
10.7
10.7
10.7
10.7
10.7
10.7
10.7
10.7
10.7
10.7
10.7
10.7
10.7
10.7
10.7
10.7
10.7
10.7
10.7
10.7
10.7
10.7
10.7
10.7
10.7
10.7
10.7
10.7
10.7
10.7
10.7
10.7
10.7
10.7
10.7
10.7
10.7
10.7
10.7
10.7
10.7
10.7
10.7
10.7
10.7
10.7
10.7
10.7
10.7
10.7
10.7
10.7
10.7
10.7
10.7
10.7
10.7
10.7
10.7
10.7
10.7
10.7
10.7
10.7
10.7
10.7
10.7
10.7
10.7
10.7
10.7
10.7
10.7
10.7
10.7
10.7
10.7
10.7
10.7
10.7
10.7
10.7
10.7
10.7
10.7
10.7
10.7
10.7
10.7
10.7
10.7
10.7
10.7
10.7
10.7
10.7
10.7
10.7
10.7
10.7
10.7
10.7
10.7
10.7
10.7
10.7
10.7
10.7
10.7
10.7
10.7
10.7
10.7
10.7
10.7
10.7
10.7
10.7
10.7
10.7
10.7
10.7
10.7
10.7
10.7
10.7
10.7
10.7
10.7
10.7
10.7
10.7
10.7
10.7
10.7
10.7
10.7
10.7
10.7
10.7
10.7
10.7
10.7
10.7
10.7
10.7
10.7
10.7
10.7
10.7
10.7
10.7
10.7
10.7
10.7
10.7
10.7
10.7
10.7
10.7
10.7
10.7
1 | 0.1
11
0.8
0.8
0.8
0.8
0.8
0.8
0.8
0.8 | 0.1
12
0.8
0.8
0.8
0.8
0.8
0.8
0.8
0.8 | 0.1
13
0.9
0.9
0.9
0.9
0.9
0.9
0.9
0.9 | 0.0 14 0.0 <
 | 0.00 0.0 0.0 0.0 0.0 0.0 0.0 0.0 0.0 0. | 6.0
6.0
16
00
00
00
00
00
00
00
00
00
0 | 111.8 111.8 111.8 111.8 111.8 111.8 111.8 111.8 111.8 111.8 11.8 1.8 | 1118
18
0.8
0.8
0.8
0.8
0.8
0.8
0.8
0. | 19 4
0.9
0.9
0.9
0.9
0.9
0.9
0.9
0.9 | 20 4
VEH 0.0
0.0
0.0
0.0
0.0
0.0
0.0
0.0 | 21 W
CEC 00
00
00
00
00
00
00
00
00
00
 | 22 HC 0.0 0.0 0.0 | 23 0
0.8 0.8 0.8 0.8 0.8 0.8 0.8 0.8 0.8 0.8 | 24
C 0.9
0.9
0.9
0.9
0.9
0.9
0.9
1.8
1.8
1.8
1.8
1.8
2.7
2.7
2.7
2.7
2.7
2.7
2.7
2.7 | 25 6 HC 0.9 0.9 0.9 0.9 0.9 0.9 0.9 0.9 1.7 1.7 1.7 1.6 2.6 2.6 2.6 2.6 2.6 1.7 1.7 1.7 1.7 1.7 1.7 1.7 0.9 9.9 0.9 0.9 0.9 0.9 0.9 0.9 0.9 0.9 0.9 0.9 0.9 0.9 0.9 0.9 0.9 0.9 0.9 0.9 0.9 0.0 0.0 0.0 0.0 0.0 0.0 0.0 0.0 0.0 0.0 0.0 0.0 0.0 0.0 0.0 0.0 0.0 0.0 0.0 0.0 0.0 0.0 0.0 | 26 0.0 26 0.0 0.0
0.0 0.0 0.0 0.0 0.0 0.0 0.0 0.0 0.0 0.0 0.0 0.0 0.0 0.0 0.0 0.0 0.0 0.0 0.0 0.0 0.0 0.0 0.0 0.0 | 11.8
11.8
11.8
12.7
12.7
14.8
14.8
14.8
14.8
14.8
14.8
14.8
14.8
14.8
14.8
14.8
14.8
14.8
14.8
14.8
14.8
14.8
14.8
14.8
14.8
14.8
14.8
14.8
14.8
14.8
14.8
14.8
14.8
14.8
14.8
14.8
14.8
14.8
14.8
14.8
14.8
14.8
14.8
14.8
14.8
14.8
14.8
14.8
14.8
14.8
14.8
14.8
14.8
14.8
14.8
14.8
14.8
14.8
14.8
14.8
14.8
14.8
14.8
14.8
14.8
14.8
14.8
14.8
14.8
14.8
14.8
14.8
14.8
14.8
14.8
14.8
14.8
14.8
14.8
14.8
14.8
14.8
14.8
14.8
14.8
14.8
14.8
14.8
14.8
14.8
14.8
14.8
14.8
14.8
14.8
14.8
14.8
14.8
14.8
14.8
14.8
14.8
14.8
14.8
14.8
14.8
14.8
14.8
14.8
14.8
14.8
14.8
14.8
14.8
14.8
14.8
14.8
14.8
14.8
14.8
14.8
14.8
14.8
14.8
14.8
14.8
14.8
14.8
14.8
14.8
14.8
14.8
14.8
14.8
14.8
14.8
14.8
14.8
14.8
14.8
14.8
14.8
14.8
14.8
14.8
14.8
14.8
14.8
14.8
14.8
14.8
14.8
14.8
14.8
14.8
14.8
14.8
14.8
14.8
14.8
14.8
14.8
14.8
14.8
14.8
14.8
14.8
14.8
14.8
14.8
14.8
14.8
14.8
14.8
14.8
14.8
14.8
14.8
14.8
14.8
14.8
14.8
14.8
14.8
14.8
14.8
14.8
14.8
14.8
14.8
14.8
14.8
14.8
14.8
14.8
14.8
14.8
14.8
14.8
14.8
14.8
14.8
14.8
14.8
14.8
14.8
14.8
14.8
14.8
14.8
14.8
14.8
14.8
14.8
14.8
14.8
14.8
14.8
14.8
14.8
14.8
14.8
14.8
14.8
14.8
14.8
14.8
14.8
14.8
14.8
14.8
14.8
14.8
14.8
14.8
14.8
14.8
14.8
14.8
14.8
14.8
14.8
14.8
14.8
14.8
14.8
14.8
14.8
14.8
14.8
14.8
14.8
14.8
14.8
14.8
14.8
14.8
14.8
14.8
14.8
14.8
14.8
14.8
14.8
14.8
14.8
14.8
14.8
14.8
14.8
14.8
14.8
14.8
14.8
14.8
14.8
14.8
14.8
14.8
14.8
14.8
14.8
14.8
14.8
14.8
14.8
14.8
14.8
14.8
14.8
14.8
14.8
14.8
14.8
14.8
14.8
14.8
14.8
14.8
14.8
14.8
14.8
14.8
14.8
14.8
14.8
14.8
14.8
14.8
14.8
14.8
14.8
14.8
14.8
14.8
14.8
14.8
14.8
14.8
14.8
14.8
14.8
14.8
14.8
14.8
14.8
14.8
14.8
14.8
14.8
14.8
14.8
14.8
14.8
14.8
14.8
14.8
14.8
14.8
14.8
14.8
1 | 13.6
28
20
0.9
0.9
0.9
0.9
0.9
0.9
0.9
0.9
0.9
18
18
18
18
18
18
18
18
18
18
18
18
18 | 13.0
29
29
29
0.9
0.9
0.9
0.9
0.9
0.9
0.9
0. | 12.9
300
0.0
0.0
0.0
0.0
0.0
0.0
0.0
0.0
0.0 | 31 0 CHC 0.9 0.9 0.9 0.9 0.9 1.8 1.8 1.8 1.8 2.7 2.7 2.7 2.7 2.7 2.7 3.1
 8 1.8 1.8 1.8 1.8 0.9 0.9 0.0 0.0 0.0 | 32
VLEHC
0.9
0.9
0.9
0.9
0.9
1.8
1.8
1.8
1.8
1.8
1.8
2.7
2.7
2.7
2.7
2.7
2.7
2.7
2.7
2.7
2.7 |
|
 | B Weintenzer permand (W) 14(313) i Baseline i Baseline i Sale i <

 | BEOD Second 396.20 396.20 396.20 396.20 300.20 300.20 300.20
 | perhouse 5 165.27 6 16.27 7 0 8 0 9 0.88 9 0.89 9 0.00 9 0.00 9 0.00 9 0.00 9 0.00 9 0.00 9
 | 100 worth but
165
16
10
10
10
10
10
10
10
10
10
10 | Ib equire 5 6 0.0

 | elant 6 4 4 5 6 4 5 6 6 7 7 7 7 7 7 7 7 7 7 7 7 7 7 7 7 7 | 7 V
0.8 0.8 0.8 0.8 0.8 0.8 0.8 0.8 0.8 0.8 | Kernel (Construction) Kernel (Const | 11.7
9
9
9
9
0
0
0
0
0
0
0
0
0
0
0
0
0 | 11.7
10.7
10.7
10.7
10.7
10.7
10.7
10.7
10.7
10.7
10.7
10.7
10.7
10.7
10.7
10.7
10.7
10.7
10.7
10.7
10.7
10.7
10.7
10.7
10.7
10.7
10.7
10.7
10.7
10.7
10.7
10.7
10.7
10.7
10.7
10.7
10.7
10.7
10.7
10.7
10.7
10.7
10.7
10.7
10.7
10.7
10.7
10.7
10.7
10.7
10.7
10.7
10.7
10.7
10.7
10.7
10.7
10.7
10.7
10.7
10.7
10.7
10.7
10.7
10.7
10.7
10.7
10.7
10.7
10.7
10.7
10.7
10.7
10.7
10.7
10.7
10.7
10.7
10.7
10.7
10.7
10.7
10.7
10.7
10.7
10.7
10.7
10.7
10.7
10.7
10.7
10.7
10.7
10.7
10.7
10.7
10.7
10.7
10.7
10.7
10.7
10.7
10.7
10.7
10.7
10.7
10.7
10.7
10.7
10.7
10.7
10.7
10.7
10.7
10.7
10.7
10.7
10.7
10.7
10.7
10.7
10.7
10.7
10.7
10.7
10.7
10.7
10.7
10.7
10.7
10.7
10.7
10.7
10.7
10.7
10.7
10.7
10.7
10.7
10.7
10.7
10.7
10.7
10.7
10.7
10.7
10.7
10.7
10.7
10.7
10.7
10.7
10.7
10.7
10.7
10.7
10.7
10.7
10.7
10.7
10.7
10.7
10.7
10.7
10.7
10.7
10.7
10.7
10.7
10.7
10.7
10.7
10.7
10.7
10.7
10.7
10.7
10.7
10.7
10.7
10.7
10.7
10.7
10.7
10.7
10.7
10.7
10.7
10.7
10.7
10.7
10.7
10.7
10.7
10.7
10.7
10.7
10.7
10.7
10.7
10.7
10.7
10.7
10.7
10.7
10.7
10.7
10.7
10.7
10.7
10.7
10.7
10.7
10.7
10.7
10.7
10.7
10.7
10.7
10.7
10.7
10.7
10.7
10.7
10.7
10.7
10.7
10.7
10.7
10.7
10.7
10.7
10.7
10.7
10.7
10.7
10.7
10.7
10.7
10.7
10.7
10.7
10.7
10.7
10.7
10.7
10.7
10.7
10.7
10.7
10.7
10.7
10.7
10.7
10.7
10.7
10.7
10.7
10.7
10.7
10.7
10.7
10.7
10.7
10.7
10.7
10.7
10.7
10.7
10.7
10.7
10.7
10.7
10.7
10.7
10.7
10.7
10.7
10.7
10.7
10.7
10.7
10.7
10.7
10.7
10.7
10.7
10.7
10.7
10.7
10.7
10.7
10 | 0.1
11
0.8
0.8
0.8
0.8
0.8
0.8
0.8
0.8 | 0.1
12
0.8
0.8
0.8
0.8
0.8
0.8
0.8
0.8 | 0.1
13
0.9
0.9
0.9
0.9
0.9
0.9
0.9
0.9 | 0.0 14 0.0 <
 | 0.0 0.0 15 16 0.0 0.0 0.0 0.0 0.0 0.0 0.0 0.0 0.0 0. | 6.0
6.0
16
00
00
00
00
00
00
00
00
00
0 | 111.8
117.8
117.
117.
117.
117.
118.
119.
119.
119.
119.
119.
119.
119.
119.
119.
119.
119.
119.
119.
119.
119.
119.
119.
119.
119.
119.
119.
119.
119.
119.
119.
119.
119.
119.
119.
119.
119.
119.
119.
119.
119.
119.
119.
119.
119.
119.
119.
119.
119.
119.
119.
119.
119.
119.
119.
119.
119.
119.
119.
119.
119.
119.
119.
119.
119.
119.
119.
119.
119.
119.
119.
119.
119.
119.
119.
119.
119.
119.
119.
119.
119.
119.
119.
119.
119.
119.
119.
119.
119.
119.
119.
119.
119.
119.
119.
119.
119.
119.
119.
119.
119.
119.
119.
119.
119.
119.
119.
119.
119.
119.
119.
119.
119.
119.
119.
119.
119.
119.
119.
119.
119.
119.
119.
119.
119.
119.
119.
119.
119.
119.
119.
119.
119.
119.
119.
119.
119.
119.
119.
119.
119.
119.
119.
119.
119.
119.
119.
119.
119.
119.
119.
119.
119.
119.
119.
119.
119.
119.
119.
119.
119.
119.
119.
119.
119.
119.
119.
119.
119.
119.
119.
119.
119.
119.
119.
119.
119.
119.
119.
119.
119.
119.
119.
119.
119.
119.
119.
119.
119.
119.
119.
119.
119.
119.
119.
119.
119.
119.
119.
119.
119.
119.
119.
119.
119.
119.
119.
119.
119.
119.
119.
119.
119.
119.
119.
119.
119.
119.
119.
119.
119.
119.
119.
119.
119.
119.
119.
119.
119.
119.
119.
119.
119.
119.
119.
119.
119.
119.
119.
119.
119.
119.
119.
119.
119.
119.
119.
119.
119.
119.
119.
119.
119.
119.
119.
119.
119.
119.
119.
119.
119.
119.
119.
119.
119.
119.
119.
119.
119.
119.
119.
119.
119.
119.
119.
119.
119.
119.
119.
119.
119.
119.
119.
119.
119.
119.
119.
119.
119.
119.
119.
119.
119.
119.
119.
119.
119.
119.
119.
119.
119.
119.
119.
119.
119.
119.
119.
119.
119.
119.
119.
119.
119.
119.
119.
119.
119.
119.
119.
119.
119.
119.
119.
119.
119.
119.
119.
119.
119.
119.
119.
119.
119.
119.
119.
119.
119.
119.
119.
119. | 1118 1 18 18 18 0.8 0.8 0.8 0.8 0.8 0.8 0.8 0.8 0.8 0. | 19 4
0.9
0.9
0.9
0.9
0.9
0.9
0.9
0.9 | 200 WeH 000 000 000 000 000 000 000 000 000 0
 | 21 W
CEC 00
00
00
00
00
00
00
00
00
00 | 22 I HC 0 0.0 <t< td=""><td>23 0
0.8 0.8 0.8 0.8 0.8 0.8 0.8 0.8 0.8 0.8</td><td>24 0
0.9
0.9
0.9
0.9
0.9
0.9
0.9
0.9
0.9
0.</td><td>25 25 10,9 0,9 0,9 0,9 0,9 0,9 0,9 0,9 0,9 0,9 1,7 1,7 1,7 1,7 1,7 1,7 1,7 1,7 1,7 1,7 1,7 1,7 1,7 1,7 1,7 1,7 1,7 0,9 0,9 0,9 0,9 0,9 0,9 0,9 0,9 0,9 0,9 0,9 0,9 0,9 0,9 0,9 0,9 0,9 0,0 0,0 0,0 0,0 0,0 0,0 0,0 0,0 0,0 0,0 0,0 0,0 0,0 0,0 0,0 0,0 0,0 0,0 0,0 0,0 0,0</td><td>26 26 0.0 0.0
0.0</td><td>11.8
11.8
11.8
12.7
12.7
14.8
14.8
14.8
14.8
14.8
14.8
14.8
14.8
14.8
14.8
14.8
14.8
14.8
14.8
14.8
14.8
14.8
14.8
14.8
14.8
14.8
14.8
14.8
14.8
14.8
14.8
14.8
14.8
14.8
14.8
14.8
14.8
14.8
14.8
14.8
14.8
14.8
14.8
14.8
14.8
14.8
14.8
14.8
14.8
14.8
14.8
14.8
14.8
14.8
14.8
14.8
14.8
14.8
14.8
14.8
14.8
14.8
14.8
14.8
14.8
14.8
14.8
14.8
14.8
14.8
14.8
14.8
14.8
14.8
14.8
14.8
14.8
14.8
14.8
14.8
14.8
14.8
14.8
14.8
14.8
14.8
14.8
14.8
14.8
14.8
14.8
14.8
14.8
14.8
14.8
14.8
14.8
14.8
14.8
14.8
14.8
14.8
14.8
14.8
14.8
14.8
14.8
14.8
14.8
14.8
14.8
14.8
14.8
14.8
14.8
14.8
14.8
14.8
14.8
14.8
14.8
14.8
14.8
14.8
14.8
14.8
14.8
14.8
14.8
14.8
14.8
14.8
14.8
14.8
14.8
14.8
14.8
14.8
14.8
14.8
14.8
14.8
14.8
14.8
14.8
14.8
14.8
14.8
14.8
14.8
14.8
14.8
14.8
14.8
14.8
14.8
14.8
14.8
14.8
14.8
14.8
14.8
14.8
14.8
14.8
14.8
14.8
14.8
14.8
14.8
14.8
14.8
14.8
14.8
14.8
14.8
14.8
14.8
14.8
14.8
14.8
14.8
14.8
14.8
14.8
14.8
14.8
14.8
14.8
14.8
14.8
14.8
14.8
14.8
14.8
14.8
14.8
14.8
14.8
14.8
14.8
14.8
14.8
14.8
14.8
14.8
14.8
14.8
14.8
14.8
14.8
14.8
14.8
14.8
14.8
14.8
14.8
14.8
14.8
14.8
14.8
14.8
14.8
14.8
14.8
14.8
14.8
14.8
14.8
14.8
14.8
14.8
14.8
14.8
14.8
14.8
14.8
14.8
14.8
14.8
14.8
14.8
14.8
14.8
14.8
14.8
14.8
14.8
14.8
14.8
14.8
14.8
14.8
14.8
14.8
14.8
14.8
14.8
14.8
14.8
14.8
14.8
14.8
14.8
14.8
14.8
14.8
14.8
14.8
14.8
14.8
14.8
14.8
14.8
14.8
14.8
14.8
14.8
14.8
14.8
14.8
14.8
14.8
14.8
14.8
14.8
14.8
14.8
14.8
14.8
14.8
14.8
14.8
14.8
14.8
14.8
14.8
14.8
14.8
14.8
14.8
14.8
14.8
14.8
14.8
14.8
14.8
14.8
14.8
14.8
14.8
14.8
14.8
14.8
14.8
14.8
14.8
14.8
14.8
14.8
14.8
14.8
14.8
14.8
14.8
14.8
14.8
14.8
14.8
14.8
14.8
14.8
14.8
14.8
14.8
14.8
14.8
14.8
14.8
14.8
14.8
1</td><td>13.6
28
28
28
29
0.9
0.9
0.9
0.9
0.9
0.9
0.9
0.</td><td>13.0
29
29
0.9
0.9
0.9
0.9
0.9
0.9
0.9
0.</td><td>12.9
300
0.0
0.0
0.0
0.0
0.0
0.0
0.0</td><td>31 0 0.9 0.9 0.9 0.9 0.8 0.9 1.8 1.8 1.8 1.8 2.7 2.7 2.7 2.7 2.7 2.7 3.8 1.8 1.8 1.8 0.9 0.9 0.0 0.0</td><td>32
VLEHC
0.9
0.9
0.9
0.9
0.9
1.8
1.8
1.8
1.8
1.8
2.7
2.7
2.7
2.7
2.7
2.7
2.7
2.7
2.7
2.7</td></t<> | 23 0
0.8 0.8 0.8 0.8 0.8 0.8 0.8 0.8 0.8 0.8 | 24 0
0.9
0.9
0.9
0.9
0.9
0.9
0.9
0.9
0.9
0. | 25 25 10,9 0,9 0,9 0,9 0,9 0,9 0,9 0,9 0,9 0,9 1,7 1,7 1,7 1,7 1,7 1,7 1,7 1,7 1,7 1,7 1,7 1,7 1,7 1,7 1,7 1,7 1,7 0,9 0,9 0,9 0,9 0,9 0,9 0,9 0,9 0,9 0,9 0,9 0,9 0,9 0,9 0,9 0,9 0,9 0,0 0,0 0,0 0,0 0,0 0,0 0,0 0,0 0,0 0,0 0,0 0,0 0,0 0,0 0,0 0,0 0,0 0,0 0,0 0,0 0,0 | 26 26 0.0 0.0 0.0 |
11.8
11.8
11.8
12.7
12.7
14.8
14.8
14.8
14.8
14.8
14.8
14.8
14.8
14.8
14.8
14.8
14.8
14.8
14.8
14.8
14.8
14.8
14.8
14.8
14.8
14.8
14.8
14.8
14.8
14.8
14.8
14.8
14.8
14.8
14.8
14.8
14.8
14.8
14.8
14.8
14.8
14.8
14.8
14.8
14.8
14.8
14.8
14.8
14.8
14.8
14.8
14.8
14.8
14.8
14.8
14.8
14.8
14.8
14.8
14.8
14.8
14.8
14.8
14.8
14.8
14.8
14.8
14.8
14.8
14.8
14.8
14.8
14.8
14.8
14.8
14.8
14.8
14.8
14.8
14.8
14.8
14.8
14.8
14.8
14.8
14.8
14.8
14.8
14.8
14.8
14.8
14.8
14.8
14.8
14.8
14.8
14.8
14.8
14.8
14.8
14.8
14.8
14.8
14.8
14.8
14.8
14.8
14.8
14.8
14.8
14.8
14.8
14.8
14.8
14.8
14.8
14.8
14.8
14.8
14.8
14.8
14.8
14.8
14.8
14.8
14.8
14.8
14.8
14.8
14.8
14.8
14.8
14.8
14.8
14.8
14.8
14.8
14.8
14.8
14.8
14.8
14.8
14.8
14.8
14.8
14.8
14.8
14.8
14.8
14.8
14.8
14.8
14.8
14.8
14.8
14.8
14.8
14.8
14.8
14.8
14.8
14.8
14.8
14.8
14.8
14.8
14.8
14.8
14.8
14.8
14.8
14.8
14.8
14.8
14.8
14.8
14.8
14.8
14.8
14.8
14.8
14.8
14.8
14.8
14.8
14.8
14.8
14.8
14.8
14.8
14.8
14.8
14.8
14.8
14.8
14.8
14.8
14.8
14.8
14.8
14.8
14.8
14.8
14.8
14.8
14.8
14.8
14.8
14.8
14.8
14.8
14.8
14.8
14.8
14.8
14.8
14.8
14.8
14.8
14.8
14.8
14.8
14.8
14.8
14.8
14.8
14.8
14.8
14.8
14.8
14.8
14.8
14.8
14.8
14.8
14.8
14.8
14.8
14.8
14.8
14.8
14.8
14.8
14.8
14.8
14.8
14.8
14.8
14.8
14.8
14.8
14.8
14.8
14.8
14.8
14.8
14.8
14.8
14.8
14.8
14.8
14.8
14.8
14.8
14.8
14.8
14.8
14.8
14.8
14.8
14.8
14.8
14.8
14.8
14.8
14.8
14.8
14.8
14.8
14.8
14.8
14.8
14.8
14.8
14.8
14.8
14.8
14.8
14.8
14.8
14.8
14.8
14.8
14.8
14.8
14.8
14.8
14.8
14.8
14.8
14.8
14.8
14.8
14.8
14.8
14.8
14.8
14.8
14.8
14.8
14.8
14.8
14.8
14.8
14.8
14.8
14.8
14.8
14.8
14.8
14.8
14.8
14.8
14.8
14.8
14.8
14.8
14.8
14.8
14.8
14.8
14.8
14.8
14.8
14.8
14.8
14.8
14.8
14.8
14.8
14.8
1 | 13.6
28
28
28
29
0.9
0.9
0.9
0.9
0.9
0.9
0.9
0. | 13.0
29
29
0.9
0.9
0.9
0.9
0.9
0.9
0.9
0. | 12.9
300
0.0
0.0
0.0
0.0
0.0
0.0
0.0 | 31 0 0.9 0.9 0.9 0.9 0.8 0.9 1.8 1.8 1.8 1.8 2.7 2.7 2.7 2.7 2.7 2.7 3.8 1.8 1.8 1.8 0.9 0.9 0.0 0.0 | 32
VLEHC
0.9
0.9
0.9
0.9
0.9
1.8
1.8
1.8
1.8
1.8
2.7
2.7
2.7
2.7
2.7
2.7
2.7
2.7
2.7
2.7 |

I6 Fire Station 8612 Demand (kWh) per day per hour 100 watt bulb equivelant 16 109,966 301.3 12.55 126					
i 1 2 3 4 5 t Baseline W L E H C 1 6.3 0.0 0.0 0.0 0.0 0.0		11 12 13 14 LE LH LC EH EC 0.0 0.0 0.0 0.0	15 16 17 18 19 HC WLE WLH WLC 0.0 0.0 0.0 0.0 0.0	WEH WEC WHC LEH LEC	24 25 26 27 28 29 30 31 32 LHC EHC WLEH WLEC WLHC WEHC LEHC WLEHC .0 0.0 0.0 0.0 0.0 0.0 0.0 0.0
2 6.3 0.0 0.0 0.0 0.0 0.0 0.0 3 6.3 0.0 0.0 0.0 0.0 0.0 0.0 0.0 0.0 0.0 0	0 0.0 0.0 0.0 0.0	0.0 0.0 0.0 0.0	0.0 0.0 0.0 0.0 0.0 0.0 0.0 0.0 0.0 0.0	0 0.0 0.0 0.0 0.0 0	0 0.0
4 6.3 0.0 0.0 0.0 0.0 5 6.3 0.0 0.0 0.0 0.0 0.0			0.0 0.0 0.0 0.0 0.0 0.0 0.0 0.0 0.0 0.0		0 0.0 0.0 0.0 0.0 0.0 0.0 0.0 0 0.0 0.0 0.0 0.0 0.0 0.0 0.0
6 12.6 0.0 0.0 0.0 0.0 7 12.6 0.0 0.0 0.0 0.0 0.0	0 0.0 0.0 0.0 0.0	0.0 0.0 0.0 0.0	0.0 0.0 0.0 0.0 0.0 0.0 0.0 0.0 0.0 0.0	.0 0.0 0.0 0.0 0.0 0	.0 0.0 0.0 0.0 0.0 0.0 0.0 0.0 .0 0.0 0.0 0.0 0.0 0.0 0.0 0.0
8 12.6 0.0 0.0 0.0 0.0 0.0 9 12.6 0.0 0.0 0.0 0.0 0.0	0 0.0 0.0 0.0 0.0	0.0 0.0 0.0 0.0	0.0 0.0 0.0 0.0 0.0 0.0 0.0 0.0 0.0 0.0	0 0.0 0.0 0.0 0.0 0	.0 0.0
10 18.8 0.0 0.0 0.0 0.0 0.0 11 18.8 0.0 0.0 0.0 0.0 0.0 0.0 0.0 0.0 0.0	0 0.0 0.0 0.0 0.0	0.0 0.0 0.1 0.0	0.0 0.0 0.0 0.0 0.1 0.0 0.0 0.0 0.0 0.1	1 0.0 0.0 0.0 0.0 0	1 0.1 0.0 0.0 0.1 0.1 0.0 0.1 0.1 1 0.1 0.0 0.0 0.1 0.1 0.1 0.1 1 0.1 0.0 0.0 0.1 0.1 0.1 0.1
12 18.8 0.0 0.0 0.0 0.0 0.0 13 18.8 0.0 0.0 0.0 0.0 0.0 0.0 14 18.8 0.0 0.0 0.0 0.0 0.0 0.0	0 0.0 0.0 0.0 0.0	0.0 0.0 0.1 0.0	0.0 0.0 0.0 0.0 0.1 0.0 0.0 0.0 0.0 0.1 0.0 0.0 0.0 0.0 0.1 0.0 0.0 0.0 0.0 0.1	1 0.0 0.0 0.0 0.0 0	$\begin{array}{c ccccccccccccccccccccccccccccccccccc$
14 18.8 0.0 0.0 0.0 0.0 0.0 15 18.8 0.0 0.0 0.0 0.0 0.0 0.0 16 18.8 0.0 0.0 0.0 0.0 0.0 0.0	0 0.0 0.0 0.0 0.0	0.0 0.0 0.1 0.0	0.0 0.0 0.0 0.0 0.1 0.0 0.0 0.0 0.0 0.1	1 0.0 0.0 0.0 0.0 0	$\begin{array}{cccccccccccccccccccccccccccccccccccc$
17 18.8 0.0 0.0 0.0 0.0 0.0 18 12.6 0.0 0.0 0.0 0.0 0.0 0.0 0.0 0.0 0.0 0	0 0.0 0.0 0.0 0.0	0.0 0.0 0.1 0.0	0.0 0.0 0.0 0.0 0.0 0.1 0.0 0.0 0.0 0.0 0.0	1 0.0 0.0 0.0 0.0 0	$\begin{array}{cccccccccccccccccccccccccccccccccccc$
19 12.6 0.0 0.0 0.0 0.0 0.0 0.0 20 12.6 0.0 0.0 0.0 0.0 0.0 0.0 0.0 0.0 0.0 0	0 0.0 0.0 0.0 0.0	0.0 0.0 0.0 0.0	0.0 0.0 0.0 0.0 0.0	0 0.0 0.0 0.0 0.0 0	0 0.0 0.0 0.0 0.0 0.0 0.0 0.0 0.0 0.0 0
21 12.6 0.0 0.0 0.0 0.0 22 6.3 0.0 0.0 0.0 0.0 0.0			0.0 0.0 0.0 0.0 0.0 0.0 0.0 0.0 0.0 0.0		0 0.0 0.0 0.0 0.0 0.0 0.0 0.0 0 0.0 0.0 0.0 0.0 0.0 0.0 0.0
23 6.3 0.0 0.0 0.0 0.0 24 6.3 0.0 0.0 0.0 0.0 0.0			0.0 0.0 0.0 0.0 0.0 0.0 0.0 0.0 0.0 0.0		0 0.0
17 Everything else Demand (kV per day per hour 100 watt bulb equivelant					
17 140,028 383.6 15.98 160 i 1 2 3 4 5 6	7 8 9 10		15 16 17 18 19	20 21 22 23 24	
1 8.0 0.0 0.0 1.2 0.0 0.0	WL WE WH WC LE 0.0 1.2 0.0 0.0	1.3 0.0 0.1 1.2 1	1.3 0.0 1.3 0.0 0.1		
2 8.0 0.0 0.0 1.2 0.0 0.0 3 8.0 0.0 0.0 1.2 0.0 0.0 4 8.0 0.0 0.0 1.2 0.0 0.0	0.0 1.2 0.0 0.0 0.0 1.2 0.0 0.0 0.0 1.2 0.0 0.0	1.3 0.0 0.1 1.2 1	L3 0.0 1.3 0.0 0.1 L3 0.0 1.3 0.0 0.1 L3 0.0 1.3 0.0 0.1		0.1 1.3 1.3 1.5 0.1 1.3 1.5 1.5
4 8.0 0.0 0.0 1.2 0.0 0.0 5 8.0 0.0 0.0 1.2 0.0 0.0 6 16.0 0.0 0.1 2.5 0.0 0.0	0.0 1.2 0.0 0.0 0.0 1.2 0.0 0.0 0.1 2.5 0.0 0.0	1.3 0.0 0.1 1.2 1	I.3 0.0 1.3 0.0 0.1	1.2 1.3 0.0 1.3 1.5	0.1 1.3 1.3 1.5 0.1 1.3 1.5 1.5
6 16.0 0.0 0.1 2.5 0.0 0.0 7 16.0 0.0 0.1 2.5 0.0 0.0 8 16.0 0.0 0.1 2.5 0.0 0.0	0.1 2.5 0.0 0.0 0.1 2.5 0.0 0.0 0.1 2.5 0.0 0.0	2.5 0.1 0.1 2.5 2	2.7 0.0 2.5 0.1 0.1 2.7 0.0 2.5 0.1 0.1 2.7 0.0 2.5 0.1 0.1 2.7 0.0 2.5 0.1 0.1	2.5 2.7 0.0 2.5 2.9	0.1 2.7 2.5 2.9 0.1 2.7 2.9 2.9
9 16.0 0.0 0.1 2.5 0.0 0.0 10 24.0 0.0 0.1 3.7 0.0 0.0	0.1 2.5 0.0 0.0 0.0 0.1 3.7 0.0 0.0	2.5 0.1 0.1 2.5 2	1.7 0.0 2.5 0.1 0.1 2.7 0.0 2.5 0.1 0.1 1.0 0.0 3.8 0.1 0.2		0.1 2.7 2.5 2.9 0.1 2.7 2.9 2.9
11 24.0 0.0 0.1 3.7 0.0 0.0 12 24.0 0.0 0.1 3.7 0.0 0.0	0.1 3.7 0.0 0.0 0.1 3.7 0.0 0.0	3.8 0.1 0.2 3.7 4	1.0 0.0 3.8 0.1 0.2 1.0 0.0 3.8 0.1 0.2	3.7 4.0 0.0 3.8 4.4	0.2 4.0 3.8 4.4 0.2 4.0 4.4 4.4
13 24.0 0.0 0.1 3.7 0.0 0.0 14 24.0 0.0 0.1 3.7 0.0 0.0	0.1 3.7 0.0 0.0 0.1 3.7 0.0 0.0		1.0 0.0 3.8 0.1 0.2 1.0 0.0 3.8 0.1 0.2		
15 24.0 0.0 0.1 3.7 0.0 0.0 16 24.0 0.0 0.1 3.7 0.0 0.0	0.1 3.7 0.0 0.0 0.0 0.1 3.7 0.0 0.0		1.0 0.0 3.8 0.1 0.2 1.0 0.0 3.8 0.1 0.2	3.7 4.0 0.0 3.8 4.4 3.7 4.0 0.0 3.8 4.4	
17 24.0 0.0 0.1 3.7 0.0 0.0 18 16.0 0.0 0.1 2.5 0.0 0.0	0.1 3.7 0.0 0.0 0.1 2.5 0.0 0.0	2.5 0.1 0.1 2.5 2	1.0 0.0 3.8 0.1 0.2 2.7 0.0 2.5 0.1 0.1		0.1 2.7 2.5 2.9 0.1 2.7 2.9 2.9
19 16.0 0.0 0.1 2.5 0.0 0.0 20 16.0 0.0 0.1 2.5 0.0 0.0	0.1 2.5 0.0 0.0 0.0 0.1 2.5 0.0 0.0	2.5 0.1 0.1 2.5 2	2.7 0.0 2.5 0.1 0.1 2.7 0.0 2.5 0.1 0.1	2.5 2.7 0.0 2.5 2.9	0.1 2.7 2.5 2.9 0.1 2.7 2.9 2.9
21 16.0 0.0 0.1 2.5 0.0 0.0 22 8.0 0.0 0.0 1.2 0.0 0.0	0.1 2.5 0.0 0.0 0.0 1.2 0.0 0.0	1.3 0.0 0.1 1.2 1	2.7 0.0 2.5 0.1 0.1 1.3 0.0 1.3 0.0 0.1	1.2 1.3 0.0 1.3 1.5	0.1 1.3 1.3 1.5 0.1 1.3 1.5 1.5
23 8.0 0.0 0.0 1.2 0.0 0.0	0.0 1.2 0.0 0.0				
24 8.0 0.0 0.0 1.2 0.0 0.0	0.0 1.2 0.0 0.0		I.3 0.0 1.3 0.0 0.1 I.3 0.0 1.3 0.0 0.1	1.2 1.3 0.0 1.3 1.5 1.2 1.3 0.0 1.3 1.5	
18 NCO Club, B500 Demand (kW per day per hour 100 watt bulb equivelant	0.0 1.2 0.0 0.0				
18 NCO Club, B500 Perhour 100 watt bulb equivelant 18 172,115 471.5 19.65 i 1 2 3 4 5 6	0.0 1.2 0.0 0.0 7 8 9 10 WL WE WH WC LE	1.3 0.0 0.1 1.2 1 11 12 13 14	1.3 0.0 1.3 0.0 0.1 15 16 17 18 19		
18 NCO Club, B500 Perhour 100 watt bulb equivelant 18 172,115 471.5 19.65 i 1 2 3 4 5 6	7 8 9 10	1.3 0.0 0.1 1.2 1 1.1 12 13 14 2 UH LC EH EC 0.4 0.4 2.5 0.0 2	1.3 0.0 1.3 0.0 0.1	1.2 1.3 0.0 1.3 1.5 20 21 22 23 24	0.1 1.3 1.3 1.5 0.1 1.3 1.5 25 26 27 28 29 30 31 32 UHC EHC WLEH WLEC WUHC WEHC LEHC WLEHC 2.5 2.1 0.6 2.8 2.7 2.2 2.7 2.8
18 NCO Club, BSOD Demand (KV per day per hour 100 wait bulb equivelant 18 172, 115 471.5 106 196 i 1 2 3 4 5 6 t Baseline W H L C 1 9.8 0.1 0.4 0.0 0.0 1.9	7 8 9 10 ML WE WH WC LE 0.6 0.1 0.1 2.0	1.3 0.0 0.1 1.2 1 11 12 13 14 12 14 LC EH EC EC 0.4 0.4 2.5 0.0 2 0.4 0.4 2.5 0.0 2	L3 0.0 1.3 0.0 0.1 15 16 17 18 19 HC WLE WLH WLC 2.1 1.9 0.6 0.6 2.7	1.2 1.3 0.0 1.3 1.5 20 21 22 23 24 WEH WEC WHC LEH LEC 0.1 2.2 20 0.4 2.7	0.1 1.3 1.3 1.5 0.1 1.3 1.5 1.5 25 26 27 28 29 30 31 32 14C EHC WLEH WLEC WHC WHC WHC WHC WHC 25 2.1 0.6 2.8 2.7 2.2 2.7 2.8 25 2.1 0.6 2.8 2.7 2.2 2.7 2.8 25 2.1 0.6 2.8 2.7 2.2 2.7 2.8 25 2.1 0.6 2.8 2.7 2.2 2.7 2.8
To RCC Outp 45:00 To Brand (W per day per how 100 wath bulb equivelant 100 Demand (W per day per how 100 wath bulb equivelant 100 TO 2 19:65 19:65 19:65 I 10:2 3 4 C 6 I 19:65 19:65 10:00 I 19:65 10:00 C C I 19:65 IIII 10:00 C C IIIIIIIIIIIIIIIIIIIIIIIIIIIIIIIIIII	7 8 9 10 0.6 0.1 0.1 2.0 0.6 0.1 0.1 2.0 0.6 0.1 0.1 2.0 0.6 0.1 0.1 2.0 0.6 0.1 0.1 2.0 0.6 0.1 0.1 2.0 0.6 0.1 0.1 2.0 1.2 0.3 0.3 4.0	1.3 0.0 0.1 1.2 1 11 12 13 14 2 0.4 0.4 2.5 0.0 2 0.4 0.4 2.5 0.0 2 0.4 0.4 2.5 0.0 2 0.4 0.4 2.5 0.0 2 0.4 0.4 2.5 0.0 2 0.4 0.4 2.5 0.0 2 0.4 0.4 2.5 0.0 2 0.4 0.4 2.5 0.0 2 0.4 0.4 2.5 0.0 2 0.4 0.4 2.5 0.0 2 0.9 0.9 3.1 0.0 4	I3 0.0 1.3 0.0 0.1 I5 16 17 18 19 IC VIE WH WH WIC 12 19 0.6 0.6 2.7 12 19 0.6 0.6 2.7 11 19 0.6 0.6 2.7 11 19 0.6 0.6 2.7 11 13 8 1.2 1.2 5.4	1.2 1.3 0.0 1.3 1.5 20 21 22 23 24 0.1 2.2 2.0 0.4 2.7 0.1 2.2 2.0 0.4 2.7 0.1 2.2 2.0 0.4 2.7 0.1 2.2 2.0 0.4 2.7 0.1 2.2 2.0 0.4 2.7 0.1 2.2 2.0 0.4 2.7 0.1 2.2 2.0 0.4 2.7 0.1 2.2 2.0 0.4 2.7 0.1 2.2 2.0 0.4 2.7 0.1 2.2 2.0 0.4 2.7 0.3 4.5 4.0 0.9 3.4	0.1 1.3 1.3 1.5 0.1 1.3 1.5 1.5 25 26 27 28 29 30 31 32 HC EHC WLEH WLEC WLEH Z Z Z Z Z Z Z Z Z Z Z Z Z Z Z Z Z Z <t< td=""></t<>
NCC OLD, 95:00 NCC OLD, 95:00 NCC OLD, 95:00 NCC OLD, 95:00 Demand (W per day per how 100 wath bulb equivelant 10:00 19:65 19:65 I NC OLD, 10:00 NC OLD, 10:00 I NC OLD, 10:00 NC OLD, 10:00 I NC OLD, 10:00 I	7 8 9 10 0.6 0.1 0.1 2.0 0.6 0.1 0.1 2.0 0.6 0.1 0.1 2.0 0.6 0.1 0.1 2.0 0.6 0.1 0.1 2.0 0.6 0.1 0.1 2.0 1.2 0.3 0.3 4.0 1.2 0.3 0.3 4.0	1.3 0.0 0.1 1.2 1 11 12 13 14 2 04 0.4 2.5 0.0 2 0.4 0.4 2.5 0.0 2 0.4 0.4 2.5 0.0 2 0.4 0.4 2.5 0.0 2 0.4 0.4 2.5 0.0 2 0.4 0.4 2.5 0.0 2 0.4 0.4 2.5 0.0 2 0.4 0.4 2.5 0.0 2 0.4 0.4 2.5 0.0 2 0.6 0.4 2.5 0.0 2 0.9 0.9 5.1 0.0 4 0.9 0.9 5.1 0.0 4	3 0.0 1.3 0.0 0.1 15 1.6 17 18 19 HC WH WH WH 19 PC 19 0.6 0.6 2.7 21 1.9 0.6 0.6 2.7 21 1.9 0.6 0.6 2.7 21 1.9 0.6 0.6 2.7 21 1.9 0.6 0.6 2.7 21 1.9 0.6 0.6 2.7 21 1.9 0.6 0.6 2.7 21 1.9 0.6 0.6 2.7 21 1.9 0.6 0.6 2.7 21 1.8 1.2 1.2 5.4 41 3.8 1.2 1.2 5.4 13 3.8 1.2 1.2 5.4	12 1.3 0.0 1.3 1.5 20 21 22 23 24 0.1 2.2 2.0 0.4 2.7 0.1 2.2 2.0 0.4 2.7 0.1 2.2 2.0 0.4 2.7 0.1 2.2 2.0 0.4 2.7 0.1 2.2 2.0 0.4 2.7 0.1 2.2 2.0 0.4 2.7 0.1 2.2 2.0 0.4 2.7 0.3 4.5 4.0 0.9 5.3 0.3 4.5 4.0 0.9 5.3 0.3 4.5 4.0 0.9 5.3	0.1 1.3 1.3 1.5 0.1 1.3 1.5 1.5 25 26 27 28 29 30 31 32 LC EHC WLEH WLEC WLEH Z <td< td=""></td<>
B NCC Oub, 95:00 No. No. No. No. Demard (W per dsy per hy per No. 200 196 196 196 196 196 196 196 1 6 6 6 6 6 6 6 6 7 8 0.1 0.4 0.0 0.0 1.9 2 3.9.8 0.1 0.4 0.0 0.0 1.9 3 9.8 0.1 0.4 0.0 0.0 1.9 3 9.8 0.1 0.4 0.0 0.0 1.9 3 9.8 0.1 0.4 0.0 0.0 1.9 3 9.8 0.1 0.4 0.0 0.0 1.9 9 9 1.9 0.0 0.0 0.0 1.9 9 1.0 9 0.0 0.0 0.0 1.9 9 1.9 1.9 9 0.0 0.0 0.0 0.0 0.0 1.9 9 1.9 1.9 1.9 1.9 1.9	7 8 9 10 M. WF WH WC LE 0.6 0.1 0.1 2.0 0.6 0.1 0.1 2.0 0.6 0.1 0.1 2.0 0.6 0.1 0.1 2.0 0.6 0.1 0.1 2.0 1.2 0.3 0.3 4.0 1.2 0.3 0.3 4.0 1.2 0.3 0.3 4.0 1.2 0.3 0.4 4.0 1.7 0.4 4.4 6.1	1.3 0.0 0.1 1.2 1 11 12 13 14 2 04 0.4 2.5 0.0 2 04 0.4 2.5 0.0 2 04 0.4 2.5 0.0 2 04 0.4 2.5 0.0 2 04 0.4 2.5 0.0 2 04 0.4 2.5 0.0 2 04 0.4 2.5 0.0 2 04 0.4 2.5 0.0 2 05 0.9 5.1 0.0 4 0.9 0.9 5.1 0.0 4 0.9 0.9 5.1 0.0 4 0.9 0.9 5.1 0.0 4 1.3 1.3 7.6 0.0 6	3 0.0 1.3 0.0 0.1 15 1.6 17 18 19 16 17 18 19 17 19 0.6 0.6 27 11 19 0.6 0.6 27 12 19 0.6 0.6 27 13 19 12 12 0.6 0.6 27 13 13 12 1.2 5.4 1.1 3.8 12 1.2 5.4 14 3.8 1.2 1.2 2.5 5.4	1.2 1.3 0.0 1.3 1.5 20 21 22 23 24 0.1 2.2 2.0 0.4 2.7 0.1 2.2 2.0 0.4 2.7 0.1 2.2 2.0 0.4 2.7 0.1 2.2 2.0 0.4 2.7 0.1 2.2 2.0 0.4 2.7 0.1 2.2 2.0 0.4 2.7 0.1 2.2 2.0 0.4 2.7 0.3 4.5 4.0 0.9 5.3 0.3 4.5 4.0 0.9 5.3 0.3 4.5 4.0 0.9 5.3 0.3 4.5 4.0 0.9 5.3 0.4 6.7 6.1 1.3 8.8	0.1 1.3 1.3 1.5 0.1 1.3 1.5 1.5 25 26 27 28 29 30 31 32 LC EHC WLEH WLEC WLEH ZE Z21 Z2
Image: NCO Club, B5:00 Image: NCO Club, B5:00<	7 8 9 10 06 0.1 0.1 2.0 0.6 0.1 0.1 2.0 0.6 0.1 0.1 2.0 0.6 0.1 0.1 2.0 0.6 0.1 0.1 2.0 0.6 0.1 0.1 2.0 1.2 0.3 0.3 4.0 1.2 0.3 0.3 4.0 1.2 0.3 0.3 4.0 1.2 0.3 0.3 4.0 1.2 0.3 0.4 4.0 1.7 0.4 0.4 6.1 1.7 0.4 0.4 6.1	1.3 0.0 0.1 1.2 1 11 12 13 14 2 04 0.4 2.5 0.0 2 0.4 0.4 2.5 0.0 2 0.4 0.4 2.5 0.0 2 0.4 0.4 2.5 0.0 2 0.4 0.4 2.5 0.0 2 0.4 0.4 2.5 0.0 2 0.4 0.4 2.5 0.0 2 0.4 0.4 2.5 0.0 2 0.6 0.4 2.5 0.0 4 0.9 0.9 5.1 0.0 4 0.9 0.9 5.1 0.0 4 0.9 0.9 5.1 0.0 4 1.3 1.3 7.6 0.0 6 1.3 1.3 7.6 0.0 6	$ \begin{array}{c c c c c c c c c c c c c c c c c c c $	12 1.3 0.0 1.3 1.5 20 21 22 23 24 0.1 2.2 2.0 0.4 2.7 0.1 2.2 2.0 0.4 2.7 0.1 2.2 2.0 0.4 2.7 0.1 2.2 2.0 0.4 2.7 0.1 2.2 2.0 0.4 2.7 0.1 2.2 2.0 0.4 2.7 0.3 4.5 4.0 0.9 5.3 0.3 4.5 4.0 0.9 5.3 0.3 4.5 4.0 0.9 5.3 0.3 4.5 4.0 0.9 5.3 0.3 4.5 4.0 0.9 5.3 0.4 6.7 6.1 1.3 8.8 0.4 6.7 6.1 1.3 8.8	$ \begin{array}{c c c c c c c c c c c c c c c c c c c $
ID NCO Club, BS20 NCO Club, S20	7 8 9 10 06 0.1 0.1 2.0 0.6 0.1 0.1 2.0 0.6 0.1 0.1 2.0 0.6 0.1 0.1 2.0 0.6 0.1 0.1 2.0 0.6 0.1 0.1 2.0 0.6 0.1 0.1 2.0 1.2 0.3 0.3 4.0 1.2 0.3 0.3 4.0 1.2 0.3 0.3 4.0 1.2 0.3 0.3 4.0 1.7 0.4 0.4 6.1 1.7 0.4 0.4 6.1 1.7 0.4 0.4 6.1 1.7 0.4 0.4 6.1 1.7 0.4 0.4 6.1	1.3 0.0 0.1 1.2 1 11 12 13 14 2 04 0.4 2.5 0.0 2 0.4 0.4 2.5 0.0 2 0.4 0.4 2.5 0.0 2 0.4 0.4 2.5 0.0 2 0.4 0.4 2.5 0.0 2 0.4 0.4 2.5 0.0 2 0.4 0.4 2.5 0.0 2 0.4 0.4 2.5 0.0 2 0.6 0.4 2.5 0.0 4 0.9 0.9 5.1 0.0 4 0.9 0.9 5.1 0.0 4 0.9 0.9 5.1 0.0 6 1.3 1.3 7.6 0.0 6 1.3 1.3 7.6 0.0 6 1.3 1.3 7.6 0.0	$ \begin{array}{c c c c c c c c c c c c c c c c c c c $	12 1.3 0.0 1.3 1.5 20 21 22 23 24 0.1 2.2 2.0 0.4 2.7 0.1 2.2 2.0 0.4 2.7 0.1 2.2 2.0 0.4 2.7 0.1 2.2 2.0 0.4 2.7 0.1 2.2 2.0 0.4 2.7 0.1 2.2 2.0 0.4 2.7 0.3 4.5 4.0 0.9 5.3 0.3 4.5 4.0 0.9 5.3 0.3 4.5 4.0 0.9 5.3 0.3 4.5 4.0 0.9 5.3 0.4 6.7 6.1 1.3 8.8 0.4 6.7 6.1 1.3 8.8 0.4 6.7 6.1 1.3 8.8	$ \begin{array}{c c c c c c c c c c c c c c c c c c c $
B NCO Club, BS:00 NCO Club, BS:00 NCO Club, BS:00 NCO Club, BS:00 18 172,115 471.5 136.5 396 1 2 3 4 5 6 t Baseline W H E C C 1 2 9.8 0.1 0.4 0.0 0.0 1.9 2 9.8 0.1 0.4 0.0 0.0 1.9 3 9.8 0.1 0.4 0.0 0.0 1.9 5 9.8 0.1 0.4 0.0 0.0 1.9 6 19.6 0.3 0.9 0.0 0.0 3.8 7 19.6 0.3 0.9 0.0 0.0 3.8 9 19.6 0.3 0.9 0.0 0.0 3.8 10 29.5 0.4 1.3 0.0 0.0 5.6 11 22.95 0.4 1.3 0.0	7 8 9 10 ML WE WH WC LE 0.6 0.1 0.1 2.0 0.6 0.1 0.1 2.0 0.6 0.1 0.1 2.0 0.6 0.1 0.1 2.0 0.6 0.1 0.1 2.0 0.6 0.1 0.1 2.0 0.6 0.1 0.1 2.0 0.6 0.1 0.1 2.0 1.2 0.3 0.3 4.0 1.2 0.3 0.3 4.0 1.2 0.3 0.3 4.0 1.2 0.3 0.3 4.0 1.7 0.4 0.4 6.1 1.7 0.4 0.4 6.1 1.7 0.4 0.4 6.1	1.3 0.0 0.1 1.2 1 11 12 13 14 2 04 0.4 2.5 0.0 2 04 0.4 2.5 0.0 2 04 0.4 2.5 0.0 2 04 0.4 2.5 0.0 2 04 0.4 2.5 0.0 2 04 0.4 2.5 0.0 2 04 0.4 2.5 0.0 2 05 0.9 5.1 0.0 4 0.9 0.9 5.1 0.0 4 0.9 0.9 5.1 0.0 4 0.9 0.9 5.1 0.0 6 1.3 1.3 7.6 0.0 6 1.3 1.3 7.6 0.0 6 1.3 1.3 7.6 0.0 6 1.3 1.3 7.6 0.0 <td< td=""><td>$\begin{array}{c c c c c c c c c c c c c c c c c c c$</td><td>$\begin{array}{c c c c c c c c c c c c c c c c c c c$</td><td>$\begin{array}{c c c c c c c c c c c c c c c c c c c$</td></td<>	$ \begin{array}{c c c c c c c c c c c c c c c c c c c $	$\begin{array}{c c c c c c c c c c c c c c c c c c c $	$ \begin{array}{c c c c c c c c c c c c c c c c c c c $
Tab NCO Club, B500 No. No. No. No. No. Demand (W) er dry, per No. 19.65 296 296 1 1 2 1 5 6 6 6 1 1 2 3 4 5 6 6 1 1 9.8 0.1 0.4 0.0 0.0 1.9 2 9.8 0.1 0.4 0.0 0.0 1.9 2 9.8 0.1 0.4 0.0 0.0 1.9 3 9.8 0.1 0.4 0.0 0.0 1.9 3 9.8 0.1 0.4 0.0 0.0 1.9 3 9.8 0.1 0.4 0.0 0.0 1.9 9 1.9	7 8 9 10 06 0.1 0.1 2.0 0.6 0.1 0.1 2.0 0.6 0.1 0.1 2.0 0.6 0.1 0.1 2.0 0.6 0.1 0.1 2.0 0.6 0.1 0.1 2.0 0.6 0.1 0.1 2.0 1.2 0.3 0.3 4.0 1.2 0.3 0.3 4.0 1.2 0.3 0.3 4.0 1.7 0.4 0.4 6.1 1.7 0.4 0.4 6.1 1.7 0.4 0.4 6.1 1.7 0.4 0.4 6.1 1.7 0.4 0.4 6.1 1.7 0.4 0.4 6.1 1.7 0.4 0.4 6.1 1.7 0.4 0.4 6.1	1.3 0.0 0.1 1.2 1 11 12 13 14 2 14 12 13 14 2 04 0.4 2.5 0.0 2 04 0.4 2.5 0.0 2 04 0.4 2.5 0.0 2 04 0.4 2.5 0.0 2 04 0.4 2.5 0.0 2 04 0.4 2.5 0.0 2 05 0.9 5.1 0.0 4 0.9 0.9 5.1 0.0 4 0.9 0.9 5.1 0.0 6 1.3 1.3 7.6 0.0 6 1.3 1.3 7.6 0.0 6 1.3 1.3 7.6 0.0 6 1.3 1.3 7.6 0.0 6 1.3 1.3 7.6 0.0 6<	3 0.0 1.3 0.0 0.1 15 1.6 17 18 19 16 17 18 19 17 19 0.6 0.6 27 12 19 0.6 0.6 27 13 19 0.6 0.6 27 14 19 0.6 0.6 27 13 12 12 2.5 1.7 2.5 14 3.8 12 1.2 2.5 4.4 13 3.8 1.2 1.2 2.5 25 5.6 1.7 1.7 8.1 20 5.6 1.7 1.7 8.1 20 5.6 1.7 1.7 8.1 20 5.6 1.7 1.7 8.1 20 5.6 1.7 1.7 8.1 20 5.6 1.7 1.7 8.1 20 5.6 1.7	$\begin{array}{c c c c c c c c c c c c c c c c c c c $	$ \begin{array}{c c c c c c c c c c c c c c c c c c c $
$ \begin{array}{c c c c c c c c c c c c c c c c c c c $	7 8 9 10 M. WE WH WC E 0.6 0.1 0.1 2.0 0.6 0.1 0.1 2.0 0.6 0.1 0.1 2.0 0.6 0.1 0.1 2.0 0.6 0.1 0.1 2.0 0.6 0.1 0.1 2.0 0.6 0.1 0.1 2.0 0.6 0.1 0.1 2.0 1.2 0.3 0.3 4.0 1.2 0.3 0.3 4.0 1.2 0.3 0.3 4.0 1.7 0.4 0.4 6.1 1.7 0.4 0.4 6.1 1.7 0.4 0.4 6.1 1.7 0.4 0.4 6.1 1.7 0.4 0.4 6.1 1.7 0.4 0.4 6.1 1.7 0.4 0.4	$ \begin{array}{c ccccccccccccccccccccccccccccccccccc$	$ \begin{array}{c c c c c c c c c c c c c c c c c c c $	$ \begin{array}{c c c c c c c c c c c c c c c c c c c $	$ \begin{array}{c c c c c c c c c c c c c c c c c c c $
$ \begin{array}{c c c c c c c c c c c c c c c c c c c $	7 8 9 10 M. WE WH WC E 0.6 0.1 0.1 2.0 0.6 0.1 0.1 2.0 0.6 0.1 0.1 2.0 0.6 0.1 0.1 2.0 0.6 0.1 0.1 2.0 0.6 0.1 0.1 2.0 0.6 0.1 0.1 2.0 0.6 0.1 0.1 2.0 1.2 0.3 0.3 4.0 1.2 0.3 0.3 4.0 1.2 0.3 0.3 4.0 1.7 0.4 0.4 6.1 1.7 0.4 0.4 6.1 1.7 0.4 0.4 6.1 1.7 0.4 0.4 6.1 1.7 0.4 0.4 6.1 1.7 0.4 0.4 6.1 1.2 0.3 0.3	$ \begin{array}{c ccccccccccccccccccccccccccccccccccc$	$ \begin{array}{c c c c c c c c c c c c c c c c c c c $	$ \begin{array}{c c c c c c c c c c c c c c c c c c c $	$ \begin{array}{c c c c c c c c c c c c c c c c c c c $
TB NCO Club, BS:00 NCO Club, BS:00 NCO Club, BS:00 NCO Club, BS:00 10 122,115 171,5 19.65 394 5 6 11 122,115 171,5 19.65 394 5 6 1 928,01 0.4 0.00 0.00 1.9 2 9.8 0.1 0.4 0.00 0.01 1.9 3 9.8 0.1 0.4 0.00 0.01 1.9 3 9.8 0.1 0.4 0.00 0.00 1.9 4 9.8 0.1 0.4 0.00 0.00 3.8 7 19.6 0.3 0.9 0.00 0.00 3.8 9 19.6 0.3 0.9 0.00 0.00 3.8 10 2.9.5 0.4 1.3 0.00 0.00 5.6 12 2.9.5 0.4 1.3 0.00 0.00 5.6 12 2.9.5	7 8 9 10 06 0.1 0.1 2.0 06 0.1 0.1 2.0 06 0.1 0.1 2.0 06 0.1 0.1 2.0 06 0.1 0.1 2.0 06 0.1 0.1 2.0 0.6 0.1 0.1 2.0 0.6 0.1 0.1 2.0 0.6 0.1 0.1 2.0 1.2 0.3 0.3 4.0 1.2 0.3 0.3 4.0 1.2 0.3 0.3 4.0 1.7 0.4 0.4 6.1 1.7 0.4 0.4 6.1 1.7 0.4 0.4 6.1 1.7 0.4 0.4 6.1 1.7 0.4 0.4 6.1 1.7 0.4 0.4 6.1 1.7 0.4 0.4 6.1 <td>$\begin{array}{c ccccccccccccccccccccccccccccccccccc$</td> <td></td> <td>$\begin{array}{c c c c c c c c c c c c c c c c c c c$</td> <td>$\begin{array}{c c c c c c c c c c c c c c c c c c c$</td>	$ \begin{array}{c ccccccccccccccccccccccccccccccccccc$		$\begin{array}{c c c c c c c c c c c c c c c c c c c $	$\begin{array}{c c c c c c c c c c c c c c c c c c c $
TB NCO Club, BS:00 NCO Club, BS:00 NCO Club, BS:00 NCO Club, BS:00 18 172,115 471.5 13.65 396 S 18 172,215 471.5 13.65 396 S 6 1 2 3 4 5 6 6 1 9.88 0.1 0.4 0.0 0.0 1.9 3 9.88 0.1 0.4 0.0 0.0 1.9 3 9.88 0.1 0.4 0.0 0.0 1.9 5 9.88 0.1 0.4 0.0 0.0 0.0 7 19.6 0.3 0.9 0.0 0.0 0.88 9 19.6 0.3 0.9 0.0 0.0 3.88 10 2.95 0.4 1.3 0.0 0.0 5.6 12 2.95 0.4 1.3 0.0 0.0 5.6 13 2.95 0.4	7 8 9 10 M. WE WH WC LE 0.6 0.1 0.1 2.0 0.6 0.1 0.1 2.0 0.6 0.1 0.1 2.0 0.6 0.1 0.1 2.0 0.6 0.1 0.1 2.0 0.6 0.1 0.1 2.0 0.6 0.1 0.1 2.0 0.6 0.1 0.1 2.0 1.2 0.3 0.3 4.0 1.2 0.3 0.3 4.0 1.2 0.3 0.3 4.0 1.7 0.4 0.4 6.1 1.7 0.4 0.4 6.1 1.7 0.4 0.4 6.1 1.7 0.4 0.4 6.1 1.7 0.4 0.4 6.1 1.7 0.4 0.4 6.1 1.2 0.3 0.3	$ \begin{array}{c ccccccccccccccccccccccccccccccccccc$	$ \begin{array}{c c c c c c c c c c c c c c c c c c c $	1.2 1.3 0.0 1.3 1.5 20 21 22 23 24 WEH WEC WH UC 11 12 11 2.2 20 0.4 2.2 20 0.4 2.2 0.1 2.2 2.0 0.4 2.2 2.0 0.4 2.2 0.1 2.2 2.0 0.4 2.3 3.4	$ \begin{array}{ c c c c c c c c c c c c c c c c c c c$
TB NCO Club, BS:0 NCO Club, BS:0 NCO Club, BS:0 NCO Club, BS:0 18 172,115 471.5 19.65 394 5 6 1 21,215 471.5 19.65 394 5 6 1 21,215 471.5 19.64 0.0 0.0 1.9 1 29.8 0.1 0.4 0.0 0.0 1.9 2 9.8 0.1 0.4 0.0 0.0 1.9 3 9.8 0.1 0.4 0.0 0.0 1.9 5 9.8 0.1 0.4 0.0 0.0 0.0 3.8 9 19.6 0.3 0.9 0.0 0.0 3.8 8 19.6 0.3 0.0 0.0 3.8 8 19.6 0.3 0.0 0.0 0.8 8 10 2.25 0.4 1.3 0.0 0.0 5.6 13 2.25 0.4 1.3 0.0 0.0<	7 8 9 0 06 0.1 0.2 20 0.6 0.1 0.1 2.0 0.6 0.1 0.1 2.0 0.6 0.1 0.1 2.0 0.6 0.1 0.1 2.0 0.6 0.1 0.1 2.0 0.6 0.1 0.1 2.0 0.6 0.1 0.1 2.0 0.6 0.1 0.1 2.0 0.6 0.1 0.1 2.0 0.6 0.1 0.1 2.0 1.2 0.3 0.3 4.0 1.2 0.3 0.3 4.0 1.7 0.4 0.4 6.1 1.7 0.4 0.4 6.1 1.7 0.4 0.4 6.1 1.7 0.4 0.4 6.1 1.7 0.4 0.4 6.1 1.2 0.3 0.3 4.0	$ \begin{array}{c ccccccccccccccccccccccccccccccccccc$	$ \left \begin{array}{c c c c c c c c c c c c c c c c c c c $	1.2 1.3 0.0 1.3 1.5 20 21 22 23 24 WEH WEC UH UC 11 2.2 20 0.4 2.2 0.1 2.2 20 0.4 2.2 0.1 2.2 20 0.4 2.2 0.1 2.2 20 0.4 2.2 0.3 4.5 4.0 0.9 5.3 0.3 4.5 4.0 0.9 5.3 0.3 4.5 4.0 0.9 5.3 0.4 6.7 6.1 1.3 8.0 0.4 6.7 6.1 1.3 8.0 0.4 6.7 6.1 1.3 8.0 0.4 6.7 6.1 1.3 8.0 0.4 6.7 6.1 1.3 8.0 0.4 6.7 6.1 1.3 8.0 0.4 6.7 6.1 1.3	0.1 1.3 1.3 1.5 0.1 1.3 1.5 0.1 25 26 27 28 29 30 31 32 10C HC HC WLEH WLEG WUCH WHC WHC WHC WHC 25 2.1 0.6 2.8 2.7 2.2 2.7 2.8 25 2.1 0.6 2.8 2.7 2.2 2.7 2.8 25 2.1 0.6 2.8 2.7 2.2 2.7 2.8 25 2.1 0.6 2.8 2.7 2.2 2.7 2.8 25 2.1 0.6 2.8 2.7 2.2 2.7 2.8 5.1 4.1 1.2 5.6 5.4 4.5 5.3 5.6 5.1 4.1 1.2 5.6 5.4 4.5 5.3 5.6 2.6 2.1 7 8.5 8.1 6.7 <td< td=""></td<>
Table NCO Club, BS20 Table NCO Club, BS200 Table NC	7 8 9 10 06 0.1 0.1 2.0 0.6 0.1 0.1 2.0 0.6 0.1 0.1 2.0 0.6 0.1 0.1 2.0 0.6 0.1 0.1 2.0 0.6 0.1 0.1 2.0 0.6 0.1 0.1 2.0 0.6 0.1 0.1 2.0 0.6 0.1 0.1 2.0 0.6 0.1 0.1 2.0 0.6 0.1 0.1 2.0 0.1 2.0 0.3 4.0 1.2 0.3 0.3 4.0 1.7 0.4 0.4 6.1 1.7 0.4 0.4 6.1 1.7 0.4 0.4 6.1 1.7 0.4 0.4 6.1 1.7 0.4 0.4 6.1 1.7 0.3 0.3 0.0	$ \begin{array}{c ccccccccccccccccccccccccccccccccccc$	$ \begin{array}{c c c c c c c c c c c c c c c c c c c $	$\begin{array}{c c c c c c c c c c c c c c c c c c c $	$ \begin{array}{c c c c c c c c c c c c c c c c c c c $
TB NCO Club, BS:00 NCO Club, BS:00 NCO Club, BS:00 NCO Club, BS:00 18 172,115 471.5 136.6 396 Secondary 18 172,2115 471.5 136.6 396 Secondary 19 1 2 3 4 5 6 1 9.8 0.1 0.4 0.0 0.0 1.9 2 9.8 0.1 0.4 0.0 0.0 1.9 3 9.8 0.1 0.4 0.0 0.0 1.9 6 19.6 0.3 0.9 0.0 0.0 3.8 7 19.6 0.3 0.9 0.0 0.0 3.8 9 19.6 0.3 0.9 0.0 0.0 3.8 10 2.95 0.4 1.3 0.0 0.0 5.6 12 2.95 0.4 1.3 0.0 0.0 5.6 13 2.95 0.4	7 8 9 10 06 0.1 0.2 20 0.6 0.1 0.1 2.0 0.6 0.1 0.1 2.0 0.6 0.1 0.1 2.0 0.6 0.1 0.1 2.0 0.6 0.1 0.1 2.0 0.6 0.1 0.1 2.0 0.6 0.1 0.1 2.0 0.6 0.1 0.1 2.0 0.6 0.1 0.1 2.0 0.6 0.1 0.3 4.0 1.2 0.3 0.3 4.0 1.7 0.4 0.4 6.1 1.7 0.4 0.4 6.1 1.7 0.4 0.4 6.1 1.7 0.4 0.4 6.1 1.7 0.4 0.4 6.1 1.7 0.4 0.4 6.1 1.2 0.3 0.3 4.0	$ \begin{array}{c ccccccccccccccccccccccccccccccccccc$		$ \begin{array}{c c c c c c c c c c c c c c c c c c c $	$ \begin{array}{c c c c c c c c c c c c c c c c c c c $
TB NCO Club, BS:00 NCO Club, SS:00 NCO Club, NCO Clu	7 8 9 0 06 0.1 0.2 20 0.6 0.1 0.1 2.0 0.6 0.1 0.1 2.0 0.6 0.1 0.1 2.0 0.6 0.1 0.1 2.0 0.6 0.1 0.1 2.0 0.6 0.1 0.1 2.0 0.6 0.1 0.1 2.0 0.6 0.1 0.1 2.0 0.6 0.1 0.1 2.0 0.6 0.1 0.1 2.0 1.2 0.3 0.3 4.0 1.2 0.3 0.3 4.0 1.7 0.4 0.4 6.1 1.7 0.4 0.4 6.1 1.7 0.4 0.4 6.1 1.7 0.4 0.4 6.1 1.2 0.3 0.3 4.0 1.2 0.3 0.3 4.0	$ \begin{array}{c ccccccccccccccccccccccccccccccccccc$		$\begin{array}{c c c c c c c c c c c c c c c c c c c $	$ \begin{array}{c c c c c c c c c c c c c c c c c c c $
$\begin{array}{c c c c c c c c c c c c c c c c c c c $	7 8 9 10 0.6 0.1 0.1 2.0 0.6 0.1 0.1 2.0 0.6 0.1 0.1 2.0 0.6 0.1 0.1 2.0 0.6 0.1 0.1 2.0 0.6 0.1 0.1 2.0 0.6 0.1 0.3 4.0 1.2 0.3 0.3 4.0 1.2 0.3 0.3 4.0 1.2 0.3 0.3 4.0 1.7 0.4 0.4 6.1 1.7 0.4 0.4 6.1 1.7 0.4 0.4 6.1 1.7 0.4 0.4 6.1 1.7 0.4 0.4 6.1 1.7 0.4 0.4 6.1 1.7 0.4 0.4 6.1 1.7 0.4 0.4 6.1 1.2 0.3 0.0 0.0	$ \begin{array}{c c c c c c c c c c c c c c c c c c c $		$\begin{array}{c c c c c c c c c c c c c c c c c c c $	$ \begin{array}{c c c c c c c c c c c c c c c c c c c $
$ \begin{array}{c c c c c c c c c c c c c c c c c c c $	7 8 9 10 0.6 0.1 0.1 2.0 0.6 0.1 0.1 2.0 0.6 0.1 0.1 2.0 0.6 0.1 0.1 2.0 0.6 0.1 0.1 2.0 0.6 0.1 0.1 2.0 0.6 0.1 0.1 2.0 0.6 0.1 0.3 4.0 1.2 0.3 0.3 4.0 1.2 0.3 0.3 4.0 1.7 0.4 0.4 6.1 1.7 0.4 0.4 6.1 1.7 0.4 0.4 6.1 1.7 0.4 0.4 6.1 1.7 0.4 0.4 6.1 1.7 0.4 0.4 6.1 1.2 0.3 0.3 4.0 0.6 0.1 0.1 2.0 0.6 0.1 0.1 2.0	1.3 0.0 0.1 1.2 1.1 11 12 13 14 2 04 0.4 2.5 0.0 2 0.4 0.4 2.5 0.0 2 0.4 0.4 2.5 0.0 2 0.4 0.4 2.5 0.0 2 0.4 0.4 2.5 0.0 2 0.4 0.4 2.5 0.0 2 0.4 0.4 2.5 0.0 2 0.9 0.9 5.1 0.0 4 0.9 0.9 5.1 0.0 4 0.9 0.9 5.1 0.0 6 1.3 1.3 7.6 0.0 6 1.3 1.3 7.6 0.0 6 1.3 1.3 7.6 0.0 6 1.3 1.3 7.6 0.0 6 0.9 0.9 5.1 0.0		$\begin{array}{c c c c c c c c c c c c c c c c c c c $	$ \begin{array}{ c c c c c c c c c c c c c c c c c c c$
$ \begin{array}{c c c c c c c c c c c c c c c c c c c $	7 8 9 10 06 0.1 0.2 2.0 0.6 0.1 0.1 2.0 0.6 0.1 0.1 2.0 0.6 0.1 0.1 2.0 0.6 0.1 0.1 2.0 0.6 0.1 0.1 2.0 0.6 0.1 0.1 2.0 0.6 0.1 0.3 4.0 1.2 0.3 0.3 4.0 1.2 0.3 0.3 4.0 1.7 0.4 0.4 6.1 1.7 0.4 0.4 6.1 1.7 0.4 0.4 6.1 1.7 0.4 0.4 6.1 1.7 0.4 0.4 6.1 1.7 0.4 0.4 6.1 1.2 0.3 0.3 4.0 0.6 0.1 0.1 2.0 0.6 0.1 0.1 2.0	1.3 0.0 0.1 1.2 1.4 11 12 13 14 2 04 0.4 2.5 0.0 2 0.4 0.4 2.5 0.0 2 0.4 0.4 2.5 0.0 2 0.4 0.4 2.5 0.0 2 0.4 0.4 2.5 0.0 2 0.4 0.4 2.5 0.0 2 0.4 0.4 2.5 0.0 2 0.9 0.9 5.1 0.0 4 0.9 0.9 5.1 0.0 4 0.9 0.9 5.1 0.0 6 1.3 1.3 7.6 0.0 6 1.3 1.3 7.6 0.0 6 1.3 1.3 7.6 0.0 6 0.9 0.9 5.1 0.0 4 0.9 0.9 5.1 0.0		$\begin{array}{c c c c c c c c c c c c c c c c c c c $	$ \begin{array}{ c c c c c c c c c c c c c c c c c c c$
TB NCO Club, BS:00 18 172,115 471.5 13.66 396 T 1 12,215 471.5 13.66 396 T 1 12,2 3 4 5 6 1 98 0.1 0.4 0.0 0.0 1.9 2 9.8 0.1 0.4 0.0 0.0 1.9 3 9.8 0.1 0.4 0.0 0.0 1.9 5 9.8 0.1 0.4 0.0 0.0 0.0 3.8 7 19.6 0.3 0.9 0.0 0.0 0.0 3.8 9 19.6 0.3 0.9 0.0 0.0 0.0 3.8 10 29.5 0.4 1.3 0.0 0.0 5.6 12 29.5 0.4 1.3 0.0 0.0 5.6 13 </td <td>7 8 9 10 06 0.1 0.2 2.0 0.6 0.1 0.1 2.0 0.6 0.1 0.1 2.0 0.6 0.1 0.1 2.0 0.6 0.1 0.1 2.0 0.6 0.1 0.1 2.0 0.6 0.1 0.1 2.0 0.6 0.1 0.3 4.0 1.2 0.3 0.3 4.0 1.2 0.3 0.3 4.0 1.7 0.4 0.4 6.1 1.7 0.4 0.4 6.1 1.7 0.4 0.4 6.1 1.7 0.4 0.4 6.1 1.7 0.4 0.4 6.1 1.2 0.3 0.3 4.0 1.2 0.3 0.3 4.0 1.2 0.3 0.3 4.0 0.6 0.1 0.1 2.0</td> <td>1.3 0.0 0.1 1.2 1.1 11 12 13 14 2 04 0.4 2.5 0.0 2 0.4 0.4 2.5 0.0 2 0.4 0.4 2.5 0.0 2 0.4 0.4 2.5 0.0 2 0.4 0.4 2.5 0.0 2 0.4 0.4 2.5 0.0 2 0.4 0.4 2.5 0.0 2 0.9 0.9 5.1 0.0 4 0.9 0.9 5.1 0.0 4 0.9 0.9 5.1 0.0 6 1.3 1.3 7.6 0.0 6 1.3 1.3 7.6 0.0 6 1.3 1.3 7.6 0.0 6 0.9 0.9 5.1 0.0 4 0.9 0.9 5.1 0.0</td> <td></td> <td>$\begin{array}{c c c c c c c c c c c c c c c c c c c$</td> <td>$\begin{array}{ c c c c c c c c c c c c c c c c c c c$</td>	7 8 9 10 06 0.1 0.2 2.0 0.6 0.1 0.1 2.0 0.6 0.1 0.1 2.0 0.6 0.1 0.1 2.0 0.6 0.1 0.1 2.0 0.6 0.1 0.1 2.0 0.6 0.1 0.1 2.0 0.6 0.1 0.3 4.0 1.2 0.3 0.3 4.0 1.2 0.3 0.3 4.0 1.7 0.4 0.4 6.1 1.7 0.4 0.4 6.1 1.7 0.4 0.4 6.1 1.7 0.4 0.4 6.1 1.7 0.4 0.4 6.1 1.2 0.3 0.3 4.0 1.2 0.3 0.3 4.0 1.2 0.3 0.3 4.0 0.6 0.1 0.1 2.0	1.3 0.0 0.1 1.2 1.1 11 12 13 14 2 04 0.4 2.5 0.0 2 0.4 0.4 2.5 0.0 2 0.4 0.4 2.5 0.0 2 0.4 0.4 2.5 0.0 2 0.4 0.4 2.5 0.0 2 0.4 0.4 2.5 0.0 2 0.4 0.4 2.5 0.0 2 0.9 0.9 5.1 0.0 4 0.9 0.9 5.1 0.0 4 0.9 0.9 5.1 0.0 6 1.3 1.3 7.6 0.0 6 1.3 1.3 7.6 0.0 6 1.3 1.3 7.6 0.0 6 0.9 0.9 5.1 0.0 4 0.9 0.9 5.1 0.0		$\begin{array}{c c c c c c c c c c c c c c c c c c c $	$ \begin{array}{ c c c c c c c c c c c c c c c c c c c$
TB NCO Club, BS:00 NCO Club, BS:00 NCO Club, BS:00 NCO Club, BS:00 10 172,115 471.5 13.65 396 T 11 12,215 471.5 13.66 396 T 1 12,215 471.5 13.64 0.00 0.01 1 9,28 0.1 0.4 0.00 0.01 2 9.8 0.1 0.4 0.00 0.01 3 9.8 0.1 0.4 0.00 0.00 5 9.8 0.1 0.4 0.00 0.00 0.03 7 19.6 0.3 0.9 0.00 0.00 0.03 8.8 9 19.6 0.3 0.9 0.00 0.00 0.03 8.8 10 29.25 0.4 1.3 0.00 0.00 5.6 11 29.25 0.4 1.3 0.00 0.00 5.6 12 29.5 0.4 1.3 <	$\begin{array}{c c c c c c c c c c c c c c c c c c c $	1.3 0.0 0.1 1.2 1.4 11 12 13 14 2 04 0.4 2.5 0.0 2 0.4 0.4 2.5 0.0 2 0.4 0.4 2.5 0.0 2 0.4 0.4 2.5 0.0 2 0.4 0.4 2.5 0.0 2 0.4 0.4 2.5 0.0 2 0.4 0.4 2.5 0.0 2 0.9 0.9 5.1 0.0 4 0.9 0.9 5.1 0.0 4 0.9 0.9 5.1 0.0 6 1.3 1.3 7.6 0.0 6 1.3 1.3 7.6 0.0 6 1.3 1.3 7.6 0.0 6 0.9 0.9 5.1 0.0 4 0.9 0.9 5.1 0.0		$\begin{array}{c c c c c c c c c c c c c c c c c c c $	$ \begin{array}{ c c c c c c c c c c c c c c c c c c c$
TB NCO Club, BS:00 18 172,115 471.5 13.65 369 T 18 172,115 471.5 13.65 369 T 1 12,2 3 4 5 6 1 98 0.1 0.4 0.0 0.0 1.9 2 9.8 0.1 0.4 0.0 0.0 1.9 3 9.8 0.1 0.4 0.0 0.0 1.9 5 9.8 0.1 0.4 0.0 0.0 0.0 0.0 3.8 7 19.6 0.3 0.9 0.0 0.0 0.0 0.0 3.8 9 19.6 0.3 0.9 0.0 0.0 0.8 3 11 2.92.5 0.4 1.3 0.0 0.0 5.6 112 2.95 0.4 1.3 0.0 0.0 5.6 <	$\begin{array}{c c c c c c c c c c c c c c c c c c c $	1.3 0.0 0.1 1.2 1.4 11 12 13 14 2 0.4 0.4 2.5 0.0 2 0.4 0.4 2.5 0.0 2 0.4 0.4 2.5 0.0 2 0.4 0.4 2.5 0.0 2 0.4 0.4 2.5 0.0 2 0.4 0.4 2.5 0.0 2 0.4 0.4 2.5 0.0 2 0.9 0.9 5.1 0.0 4 0.9 0.9 5.1 0.0 4 0.9 0.9 5.1 0.0 6 1.3 1.3 7.6 0.0 6 1.3 1.3 7.6 0.0 6 1.3 1.3 7.6 0.0 6 0.9 0.9 5.1 0.0 4 0.9 0.9 5.1 0.0	B 0.0 1.3 0.00 0.1 B C C B C B C D C D B C B C D C C D C D	$\begin{array}{c c c c c c c c c c c c c c c c c c c $	$ \begin{array}{ c c c c c c c c c c c c c c c c c c c$
TB NCO Club, BS:00 NCO Club, SS:00	$\begin{array}{c c c c c c c c c c c c c c c c c c c $	1.3 0.0 0.1 1.2 1.1 11 12 13 14 2 04 0.4 2.5 0.0 2 0.4 0.4 2.5 0.0 2 0.4 0.4 2.5 0.0 2 0.4 0.4 2.5 0.0 2 0.4 0.4 2.5 0.0 2 0.4 0.4 2.5 0.0 2 0.4 0.4 2.5 0.0 2 0.9 0.9 5.1 0.0 4 0.9 0.9 5.1 0.0 4 0.9 0.9 5.1 0.0 6 1.3 1.3 7.6 0.0 6 1.3 1.3 7.6 0.0 6 1.3 1.3 7.6 0.0 6 0.9 0.9 5.1 0.0 4 0.9 0.9 5.1 0.0		$\begin{array}{c c c c c c c c c c c c c c c c c c c $	$ \begin{array}{ c c c c c c c c c c c c c c c c c c c$
TB NCO Club, BS:00 NCO Club, SS:00		13 0.0 0.1 1.2 1.1 11 12 13 14 2 0.4 0.4 2.5 0.0 2 0.4 0.4 2.5 0.0 2 0.4 0.4 2.5 0.0 2 0.4 0.4 2.5 0.0 2 0.4 0.4 2.5 0.0 2 0.4 0.4 2.5 0.0 2 0.4 0.4 2.5 0.0 2 0.9 0.9 5.1 0.0 4 0.9 0.9 5.1 0.0 4 0.9 0.9 5.1 0.0 4 1.3 1.3 7.6 0.0 6 1.3 1.3 7.6 0.0 6 1.3 1.3 7.6 0.0 6 1.3 1.3 7.6 0.0 6 0.4 0.4 2.5 0.0	3 0.0 1.3 0.0 0.1 3 0.0 1.3 0.0 0.1 4 1 1 0.0 0.1 5 1.0 1.0 1.0 1.0 5 1.0 0.0 0.0 0.0 1.0 5 1.0 0.0 0.0 0.0 0.0 21 1.9 0.0 0.0 0.0 0.0 1.1 1.9 0.0 0.0 0.0 0.0 1.1 3.8 1.2 1.2 5.4 1.1 3.8 1.2 1.2 5.4 1.3 3.8 1.2 1.2 5.4 1.1 3.8 1.2 1.2 5.4 2.0 5.6 1.7 1.7 8.1 2.2 5.6 1.7 1.7 8.1 2.2 5.6 1.7 1.7 8.1 1.2 1.2 5.4 1.1 3.8 1.2 1.2 5.4 1.1 3.	$\begin{array}{c c c c c c c } 1.3 & 0.0 & 1.3 & 1.5 \\ \hline \\ 0 & 2 & 2 & 2 & 2 & 2 & 2 \\ 0 & 1 & 2 & 2 & 2 & 0 & 4 & 2 \\ 0 & 1 & 2 & 2 & 0 & 0 & 4 & 2 \\ 0 & 1 & 2 & 2 & 0 & 0 & 4 & 2 \\ 0 & 1 & 2 & 2 & 0 & 0 & 4 & 2 \\ 0 & 1 & 2 & 2 & 0 & 0 & 4 & 2 \\ 0 & 1 & 2 & 2 & 0 & 0 & 4 & 2 \\ 0 & 1 & 2 & 2 & 0 & 0 & 4 & 2 \\ 0 & 1 & 2 & 2 & 0 & 0 & 4 & 2 \\ 0 & 1 & 2 & 2 & 0 & 0 & 4 & 2 \\ 0 & 1 & 2 & 2 & 0 & 0 & 4 & 2 \\ 0 & 1 & 2 & 2 & 0 & 0 & 4 & 2 \\ 0 & 1 & 2 & 2 & 0 & 0 & 4 & 2 \\ 0 & 1 & 2 & 2 & 0 & 0 & 4 & 2 \\ 0 & 1 & 2 & 2 & 0 & 0 & 4 & 2 \\ 0 & 3 & 4 & 5 & 4 & 0 & 0 & 9 & 5 \\ 0 & 3 & 4 & 5 & 4 & 0 & 0 & 9 & 5 \\ 0 & 3 & 4 & 5 & 4 & 0 & 0 & 9 & 5 \\ 0 & 4 & 6 & 7 & 6 & 1 & 13 & 8 \\ 0 & 0 & 0 & 0 & 0 & 0 & 0 & 0 \\ 0 & 0 &$	$ \begin{array}{ c c c c c c c c c c c c c c c c c c c$

20 Cou						1.1	_																									
	mand (kW p				ulb equiv	elant																										
20	16,557	45.4		19																												
	1	2	-	4	5	6	7	8	9	10	11	12	13	14	15	16	17	18	19	20	21	22	23	24	25	26	27	28	29		31	
Base	eline V		M B		′Н С			/E WI	H W		LH			H EC	H			VLH W	LC V	VEH 1		/HC			LHC	EHC	WLEH 1	WLEC V			LEHC	WLEH
1	0.9	0.0	0.0	0.0	0.0	0.0	0.0	0.0	0.0	0.0	0.0	0.0	0.0	0.0	0.0	0.0	0.0	0.0	0.0	0.0	0.0	0.0	0.0	0.0	0.0	0.0	0.0	0.0	0.0	0.0	0.0	
2	0.9	0.0		0.0	0.0	0.0	0.0	0.0	0.0	0.0	0.0	0.0	0.0	0.0	0.0	0.0	0.0	0.0	0.0	0.0	0.0	0.0	0.0	0.0	0.0		0.0	0.0	0.0			
3	0.9	0.0	0.0	0.0	0.0	0.0	0.0	0.0	0.0	0.0	0.0	0.0	0.0	0.0	0.0	0.0	0.0	0.0	0.0	0.0	0.0	0.0	0.0	0.0	0.0	0.0	0.0	0.0	0.0	0.0	0.0	
1	0.9	0.0	0.0	0.0	0.0	0.0	0.0	0.0	0.0	0.0	0.0	0.0	0.0	0.0	0.0	0.0	0.0	0.0	0.0	0.0	0.0	0.0	0.0	0.0	0.0	0.0	0.0	0.0	0.0	0.0	0.0	
5	0.9	0.0	0.0	0.0	0.0	0.0	0.0	0.0	0.0	0.0	0.0	0.0	0.0	0.0	0.0	0.0	0.0	0.0	0.0	0.0	0.0	0.0	0.0	0.0	0.0	0.0	0.0	0.0	0.0	0.0	0.0	
6	1.9	0.0	0.0	0.0	0.0	0.0	0.0	0.0	0.0	0.0	0.0	0.0	0.0	0.0	0.0	0.0	0.0	0.0	0.0	0.0	0.0	0.0	0.0	0.0	0.0	0.0	0.0	0.0	0.0	0.0	0.0	
7	1.9	0.0		0.0	0.0	0.0	0.0	0.0	0.0	0.0	0.0	0.0	0.0	0.0	0.0	0.0	0.0	0.0	0.0	0.0	0.0	0.0	0.0	0.0	0.0			0.0	0.0	0.0	0.0	
8	1.9	0.0	0.0	0.0	0.0	0.0	0.0	0.0	0.0	0.0	0.0	0.0	0.0	0.0	0.0	0.0	0.0	0.0	0.0	0.0	0.0	0.0	0.0	0.0	0.0	0.0	0.0	0.0	0.0		0.0	
	1.9	0.0		0.0	0.0	0.0	0.0	0.0	0.0	0.0	0.0	0.0	0.0	0.0	0.0	0.0	0.0	0.0	0.0	0.0	0.0	0.0	0.0	0.0	0.0		0.0	0.0	0.0			
D	2.8	0.0		0.0	0.0	0.0	0.0	0.0	0.0	0.0	0.0	0.0	0.0	0.0	0.0	0.0	0.0	0.0	0.0	0.0	0.0	0.0	0.0	0.0	0.0		0.0	0.0	0.0			
1	2.8	0.0		0.0	0.0	0.0	0.0	0.0	0.0	0.0	0.0	0.0	0.0	0.0	0.0	0.0	0.0	0.0	0.0	0.0	0.0	0.0	0.0	0.0	0.0		0.0	0.0	0.0			
	2.8	0.0		0.0	0.0	0.0	0.0	0.0	0.0	0.0	0.0	0.0	0.0	0.0	0.0	0.0	0.0	0.0	0.0	0.0	0.0	0.0	0.0	0.0	0.0		0.0	0.0	0.0			
	2.8							0.0			0.0											0.0										
5	2.8	0.0		0.0	0.0	0.0	0.0	0.0	0.0	0.0	0.0	0.0	0.0	0.0	0.0	0.0	0.0	0.0	0.0	0.0	0.0	0.0	0.0	0.0	0.0		0.0	0.0	0.0			
																											0.0					
	2.8	0.0		0.0	0.0	0.0	0.0	0.0	0.0	0.0	0.0	0.0	0.0	0.0	0.0	0.0	0.0	0.0	0.0	0.0	0.0	0.0	0.0	0.0	0.0		0.0	0.0	0.0			
	2.8	0.0		0.0	0.0	0.0	0.0	0.0	0.0	0.0	0.0	0.0	0.0	0.0	0.0	0.0	0.0	0.0	0.0	0.0	0.0	0.0	0.0	0.0	0.0		0.0	0.0	0.0			
	2.8	0.0		0.0	0.0	0.0	0.0	0.0	0.0	0.0	0.0	0.0	0.0	0.0	0.0	0.0	0.0	0.0	0.0	0.0	0.0	0.0	0.0	0.0	0.0		0.0	0.0	0.0			
	1.9	0.0		0.0	0.0	0.0	0.0	0.0	0.0	0.0	0.0	0.0	0.0	0.0	0.0	0.0	0.0	0.0	0.0	0.0	0.0	0.0	0.0	0.0	0.0		0.0	0.0	0.0			
	1.9	0.0		0.0	0.0	0.0	0.0	0.0	0.0	0.0	0.0	0.0	0.0	0.0	0.0	0.0	0.0	0.0	0.0	0.0	0.0	0.0	0.0	0.0	0.0		0.0	0.0	0.0			
	1.9	0.0		0.0	0.0	0.0	0.0	0.0	0.0	0.0	0.0	0.0	0.0	0.0	0.0	0.0	0.0	0.0	0.0	0.0	0.0	0.0	0.0	0.0	0.0		0.0	0.0	0.0			
	1.9	0.0		0.0	0.0	0.0	0.0	0.0	0.0	0.0	0.0	0.0	0.0	0.0	0.0	0.0	0.0	0.0	0.0	0.0	0.0	0.0	0.0	0.0			0.0	0.0	0.0			
	0.9	0.0		0.0	0.0	0.0	0.0	0.0	0.0	0.0	0.0	0.0	0.0	0.0	0.0	0.0	0.0	0.0	0.0	0.0	0.0	0.0	0.0	0.0	0.0		0.0	0.0	0.0	0.0		
	0.9	0.0		0.0	0.0	0.0	0.0	0.0	0.0	0.0	0.0	0.0	0.0	0.0	0.0	0.0	0.0	0.0	0.0	0.0	0.0	0.0	0.0	0.0	0.0		0.0	0.0	0.0			
L	0.9	0.0	0.0	0.0	0.0	0.0	0.0	0.0	0.0	0.0	0.0	0.0	0.0	0.0	0.0	0.0	0.0	0.0	0.0	0.0	0.0	0.0	0.0	0.0	0.0	0.0	0.0	0.0	0.0	0.0	0.0	
1 Bldg	g 501 Rec ce	enter																														
Den	mand (kWh)		day per h		att bulb eo	quivelant																										
1	153,0		19.4 17		75																											
		1	2			5 6		7 8											19			23							29		31	
Base		w	L	E	н	с	WL	WE								HC	WLE			WEH		WHC			LHC							WL
		8.7			0.3 0.														0.3										0.3			
		8.7			0.3 0.										0.4				0.3										0.3			
		8.7			0.3 0.														0.3										0.3			
		8.7			0.3 0.										0.4				0.3										0.3			
		8.7			0.3 0.										0.4														0.3			
		7.5			0.7 0.										0.7				0.7										0.7			
		7.5			0.7 0.																								0.7			
		7.5			0.7 0.										0.7				0.7										0.7			
		7.5	0.4		0.7 0.						0.9	0.3	0.3	0.7	0.7				0.7					1.1	0.3	8 0.7	1.3		0.7			
	2	6.2	0.5	0.4 1	LO 0.	.0 0.0	0.	9 1.5	0.5	0.5	1.4	0.4	0.4	1.0	1.1	0.0	1.9	9 0.9	1.0	1.5	5 1.7	0.5	5 1.4	1.6	0.4	1.1	1.9	2.2	1.0	1.7	1.6	
		6.2	0.5		L.O 0.						1.4	0.4	0.4	1.0	1.1	0.0	1.9	9 0.9	1.0					1.6	0.4	1.1	1.9	2.2	1.0	1.7	1.6	
	2	6.2	0.5	0.4 1	L.O 0.	.0 0.0	0.0.	9 1.5	0.5	0.5	1.4	0.4	0.4	1.0	1.1	0.0	1.9	9 0.9	1.0	1.5	5 1.7	0.5	5 1.4	1.6	0.4	1.1	1.9	2.2	1.0	1.7	1.6	
	2	6.2	0.5	0.4 1	L.O 0.	.0 0.0	0.0	9 1.5	0.5	0.5	1.4	0.4	0.4	1.0	1.1	0.0	1.9	9 0.9	1.0	1.5	5 1.7	0.5	5 1.4	1.6	0.4	1.1	1.9	2.2	1.0	1.7	1.6	
	2	6.2	0.5	0.4 1	L.O 0.	.0 0.0	0.0	9 1.5	0.5	0.5	1.4	0.4	0.4	1.0	1.1	0.0	1.9	9 0.9	1.0	1.5	5 1.7	0.5	5 1.4	1.6	0.4	1.1	1.9	2.2	1.0	1.7	1.6	
	2	6.2	0.5	0.4 1	L.O 0.	.0 0.0	0.0	9 1.5	0.5	0.5	1.4	0.4	0.4	1.0	1.1	0.0	1.9	0.9	1.0	1.5	5 1.7	0.5	5 1.4	1.6	0.4	1.1	1.9	2.2	1.0	1.7	1.6	
	2	6.2	0.5	0.4 1	L.O 0.	.0 0.0	0.	9 1.5	0.5	0.5	1.4	0.4	0.4	1.0	1.1	0.0	1.9	9 0.9	1.0	1.5	5 1.7	0.5	5 1.4	1.6	0.4	1.1	1.9	2.2	1.0	1.7	1.6	
		6.2	0.5	0.4 1	LO 0.	.0 0.0	0.0	9 1.5	0.5	0.5	1.4	0.4	0.4	1.0	1.1	0.0	1.9	9 0.9	1.0	1.5	5 1.7	0.5	5 1.4	1.6	0.4	1.1	1.9	2.2	1.0	1.7	1.6	
	2	D.2					0.	6 1.0	0.4	0.4	0.9	0.3	0.3	0.7	0.7	0.0	1.3	8 0.6	0.7	1.0	1.1	0.4	1 0.9	1.1	0.3	8 0.7	1.3	1.5	0.7	1.1	1.1	
		7.5	0.4	0.3 0).7 0.	.0 0.0																										
5 7 8	1).7 U.).7 O.									0.7	0.7	0.0	1.3	8 0.6	0.7	1.0	1.1	0.4	1 0.9	1.1	0.3	8 0.7	1.3	1.5	0.7	1.1	1.1	
6 7 8 9	1	7.5	0.4	0.3 0		.0 0.0	0.	6 1.0	0.4	0.4	0.9	0.3	0.3		0.7				0.7										0.7			
6 7 8 9 0	1	7.5 7.5	0.4 0.4	0.3 C	0.7 0.	0 0.0 0 0.0	0.0.	6 1.0 6 1.0	0 0.4	0.4	0.9	0.3	0.3	0.7		0.0	1.5	8 0.6		1.0	1.1	0.4	1 0.9	1.1	0.3	8 0.7		1.5		1.1	1.1	
6 7 8 9 0	1 1 1 1 1 1	7.5 7.5 7.5 7.5	0.4 0.4 0.4	0.3 C 0.3 C 0.3 C	0.7 0. 0.7 0. 0.7 0.	0 0.0 0 0.0 0 0.0	0 0. 0 0. 0 0.	6 1.0 6 1.0 6 1.0	0 0.4	0.4 0.4 0.4	0.9 0.9 0.9	0.3 0.3 0.3	0.3 0.3 0.3	0.7	0.7	0.0	1.3	8 0.6 8 0.6	0.7	1.0	0 1.1 0 1.1	0.4	1 0.9 1 0.9	1.1	0.3	8 0.7 8 0.7	1.3 1.3	1.5 1.5	0.7	1.1	1.1 1.1	
6 7 8 9 0 1 2	1 1 1 1	7.5 7.5 7.5	0.4 0.4 0.4 0.2	0.3 0 0.3 0 0.3 0 0.1 0).7 O.).7 O.	0 0.0 0 0.0 0 0.0 0 0.0	0 0. 0 0. 0 0.	6 1.0 6 1.0 6 1.0 3 0.5	0 0.4	0.4 0.4 0.4 0.2	0.9 0.9 0.9 0.5	0.3 0.3 0.3 0.1	0.3 0.3 0.3 0.1	0.7 0.7 0.3	0.7	0.0	1.3 1.3 0.6	8 0.6 8 0.6 5 0.3	0.7	1.0	0 1.1 0 1.1 5 0.6	0.4	1 0.9 1 0.9 2 0.5	1.1 1.1 0.5	0.3	8 0.7 8 0.7 1 0.4	1.3 1.3 0.6	1.5 1.5 0.7	0.7	1.1 1.1 0.6	1.1 1.1 0.5	
15 16 17 18 19 10 11 12 13 13	1 1 1 1 1	7.5 7.5 7.5 7.5 8.7	0.4 0.4 0.2 0.2	0.3 0 0.3 0 0.3 0 0.1 0 0.1 0	0.7 0. 0.7 0. 0.7 0. 0.3 0.	0 0.0 0 0.0 0 0.0 0 0.0 0 0.0	0 0. 0 0. 0 0. 0 0.	6 1.0 6 1.0 6 1.0 3 0.5 3 0.5	0 0.4 0 0.4 0 0.4 6 0.2 6 0.2	0.4 0.4 0.4 0.2 0.2	0.9 0.9 0.9 0.5 0.5	0.3 0.3 0.3 0.1 0.1	0.3 0.3 0.3 0.1 0.1	0.7 0.7 0.3 0.3	0.7 0.7 0.4 0.4	0.0	1.1 1.1 0.6	8 0.6 8 0.6 5 0.3 5 0.3	0.7	1.0 1.0 0.5	0 1.1 0 1.1 5 0.6 5 0.6	0.4	1 0.9 1 0.9 2 0.5 2 0.5	1.1 1.1 0.5 0.5	0.3	8 0.7 8 0.7 1 0.4 1 0.4	1.3 1.3 0.6 0.6	1.5 1.5 0.7 0.7	0.7	1.1 1.1 0.6 0.6	1.1 1.1 0.5 0.5	

Appendix D. Hourly Water Heating Demand

This appendix shows the hourly water heating energy demand for each building in the Camp Smith demonstration.

Hou		Building 20, Admin	Old Hospital, Building 1	Old Hospital, Building 2C, Admin + basement fitness center	Old Hospital, Building 2D	Old Hospital, Building 3A, Floors 1&2 admin, Floor 3 renovation	Old Hospital, Building 3B, Admin + 1st floor clinic	Old Hospital, Building 4 Admin plus food service	Old Hospital, Building 5	Old Hospital, Building 80, Admin/Control Room/Computers	Old Hospital, Building 81 phones	Old Hospital, Buildings 1A, 1B, 2AA, 3AA	Bldg 700 PACOM Center, 701, 705	barracks complex (401-404)	Maintenance B600	U PS Building 602	Fire Station B612	Everything else	NCO Club, B500	B601 Police Station	Courts	Bldg 501 Rec center
		0.51	0.49 0.74	0.66	0.32	0.26	1.05 1.57	1.67 2.51	1.28 1.93	0.64	0.06	0.28 0.42	19 28.5	17.4 26.1	0.2 0.3	0	0.11	0	3 4.5	0	0	0.28
		0.77 0.77	0.74	1	0.48 0.48	0.39 0.39	1.57	2.51	1.93	0.96 0.96	0.1	0.42	28.5	26.1	0.3	0 0	0.16	0 0	4.5 4.5	0 0	0	0.42
		0.77	0.74	1	0.48	0.39	1.57	2.51	1.93	0.96	0.1	0.42	28.5	26.1	0.3	0	0.16	0	4.5	0	0	0.42
		0.51	0.49	0.66	0.32	0.35	1.05	1.67	1.28	0.64	0.06	0.42	19	17.4	0.3	0	0.10	0	3	0	0	0.42
		0.51	0.49	0.66	0.32	0.26	1.05	1.67	1.28	0.64	0.06	0.28	19	17.4	0.2	0	0.11	0	3	0	0	0.28
		0.51	0.49	0.66	0.32	0.26	1.05	1.67	1.28	0.64	0.06	0.28	19	17.4	0.2	0	0.11	0	3	0	0	0.28
		0.51	0.49	0.66	0.32	0.26	1.05	1.67	1.28	0.64	0.06	0.28	19	17.4	0.2	0	0.11	0	3	0	0	0.28
		0.51	0.49	0.66	0.32	0.26	1.05	1.67	1.28	0.64	0.06	0.28	19	17.4	0.2	0	0.11	0	3	0	0	0.28
		0.51	0.49	0.66	0.32	0.26	1.05	1.67	1.28	0.64	0.06	0.28	19	17.4	0.2	0	0.11	0	3	0	0	0.28
	11	0.51	0.49	0.66	0.32	0.26	1.05	1.67	1.28	0.64	0.06	0.28	19	17.4	0.2	0	0.11	0	3	0	0	0.28
		0.51	0.49	0.66	0.32	0.26	1.05	1.67	1.28	0.64	0.06	0.28	19	17.4	0.2	0	0.11	0	3	0	0	0.28
		0.51	0.49	0.66	0.32	0.26	1.05	1.67	1.28	0.64	0.06	0.28	19	17.4	0.2	0	0.11	0	3	0	0	0.28
		0.51	0.49	0.66	0.32	0.26	1.05	1.67	1.28	0.64	0.06	0.28	19	17.4	0.2	0	0.11	0	3	0	0	0.28
-		0.77	0.74	1	0.48	0.39	1.57	2.51	1.93	0.96	0.1	0.42	28.5	26.1	0.3	0	0.16	0	4.5	0	0	0.42
		0.77	0.74	1	0.48	0.39	1.57	2.51	1.93	0.96	0.1	0.42	28.5	26.1	0.3	0	0.16	0	4.5	0	0	0.42
		0.77	0.74	1	0.48	0.39	1.57	2.51	1.93	0.96	0.1	0.42	28.5	26.1	0.3	0	0.16	0	4.5	0	0	0.42
		0.51	0.49	0.66	0.32	0.26	1.05	1.67	1.28	0.64	0.06	0.28	19	17.4	0.2	0	0.11	0	3	0	0	0.28
		0.26	0.25	0.33	0.16	0.13	0.52	0.84	0.64	0.32	0.03	0.14	9.51	8.72	0.1	0	0.05	0	1.5	0	0	0.14
		0.26	0.25	0.33	0.16	0.13	0.52	0.84	0.64	0.32	0.03	0.14	9.51	8.72	0.1	0	0.05	0 0	1.5	0	0	0.14
		0.26 0.26	0.25 0.25	0.33	0.16 0.16	0.13 0.13	0.52 0.52	0.84 0.84	0.64 0.64	0.32 0.32	0.03 0.03	0.14 0.14	9.51 9.51	8.72 8.72	0.1 0.1	0	0.05 0.05	0	1.5 1.5	0	0	0.14 0.14
		0.26	0.25	0.33	0.16	0.13	0.52	0.84	0.64	0.32	0.03	0.14	9.51	8.72	0.1	0	0.05	0	1.5	0	0	0.14
<i>'</i>		0.20	0.25	0.33	0.10	0.13	0.52	0.84	0.64	0.32	0.03	0.14	9.51	8.72	0.1	0	0.05	0	1.5	0	0	0.14

Appendix E. Interaction Factors for EE Combinations and Energy Savings

This appendix lists the interaction factors used for EE combinations and the resulting EE energy savings for each building. Units are in MM BTUs.

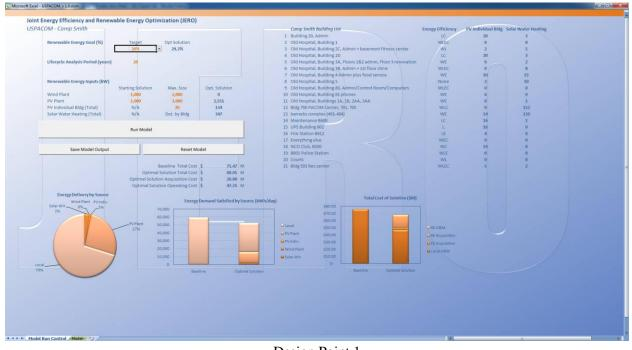
	W	L	E	Н	с	WL	WE	WH	WC	LE	LH	LC	EH	EC	HC	WLE
EE Combination Interaction Factor	-	-	-	-	-	1	1	1	1	1	1	1.1	1	1.1	1	1
Building 20, Admin	22	956			1,110	978	22	22	1,132	956	956	2,273	-	1,221	1,110	978
Old Hospital, Building 1	10	243	52			253	62	10	10	295	243	267	52	57	-	305
Old Hospital, Building 2C, Admin + basement fitness center	23	269				292	23	23	23	269	269	296	-	-	-	292
Old Hospital, Building 2D	6	199				205	6	6	6	199	199	219	-	-	-	205
Old Hospital, Building 3A, Floors 1&2 admin, Floor 3 renov.	5	182			126	187	5	5	131	182	182	339	-	139	126	187
Old Hospital, Building 3B, Admin + 1st floor clinic	39	177			20	216	39	39	59	177	177	217	-	22	20	216
Old Hospital, Building 4 Admin plus food service	60	205	255		106	265	315	60	166	460	205	342	255	397	106	520
Old Hospital, Building 5	56	99			135	155	56	56	191	99	99	257	-	149	135	155
Old Hospital, Building 80, Admin/Control Room/Computers	28	169			741	197	28	28	769	169	169	1,001	-	815	741	197
Old Hospital, Building 81 phones	1	31	4		24	32	5	1	25	35	31	61	4	31	24	36
Old Hospital, Buildings 1A, 1B, 2AA, 3AA	5	154				159	5	5	5	154	154	169	-	-	-	159
Bldg 700 PACOM Center, 701, 705	62	2,938	76			3,000	138	62	62	3,014	2,938	3,232	76	84	-	3,076
barracks complex (401-404)	718	5				723	718	718	718	5	5	6	-	-	-	723
Maintenance B600		48				48	-	-	-	48	48	53	-	-	-	48
UPS Building 602		-				-	-	-	-	-	-	-	-	-	-	-
Fire Station B612	-	1				1	-	-	-	1	1	1	-	-	-	1
Everything else		3	75			3	75	-	-	78	3	3	75	83	-	78
NCO Club, B500	9	26			114	35	9	9	123	26	26	154	-	125	114	35
B601 Police Station		-				-	-	-	-	-	-	-	-	-	-	-
Courts						-	-	-	-	-	-	-	-	-	-	-
Bldg 501 Rec center	11	8	20			19	31	11	11	28	8	9	20	22	-	39
	WLH	WLC	WEH	WEC	WHC	LEH	LEC	LHC	EHC	WLEH	WLEC	WLHC	WEHC	LEHC	WLEHC	
EE Combination Interaction Factor	WLH 1	WLC 1.1	WEH 1	WEC 1.1	WHC 1	LEH 1	LEC 1.15	LHC	EHC	WLEH 1	WLEC 1.15	WLHC	WEHC	LEHC	WLEHC	
EE Combination Interaction Factor							-	-						-		
EE Combination Interaction Factor Building 20, Admin							-	-						-		
	1	1.1	1	1.1	1	1	1.15	1.1	1.1	1	1.15	1.1	1.1	1.15	1.15	
Building 20, Admin	1 978	1.1 2,297	1 22	1.1	1	1 956	1.15 2,376	1.1	1.1	1 978	1.15 2,401	1.1	1.1	1.15 2,376	1.15 2,401	
Building 20, Admin Old Hospital, Building 1	1 978 253	1.1 2,297 278	1 22 62	1.1 1,245 68	1 1,132 10	1 956 295	1.15 2,376 339	1.1 2,273 267	1.1 1,221 57	1 978 305	1.15 2,401 351	1.1 2,297 278	1.1 1,245 68	1.15 2,376 339	1.15 2,401 351	
Building 20, Admin Old Hospital, Building 1 Old Hospital, Building 2C, Admin + basement fitness center	1 978 253 292	1.1 2,297 278 321	1 22 62 23	1.1 1,245 68 25	1 1,132 10 23	1 956 295 269	1.15 2,376 339 309	1.1 2,273 267 296	1.1 1,221 57	1 978 305 292	1.15 2,401 351 336	1.1 2,297 278 321	1.1 1,245 68 25	1.15 2,376 339 309	1.15 2,401 351 336	
Building 20, Admin Old Hospital, Building 1 Old Hospital, Building 2C, Admin + basement fitness center Old Hospital, Building 2D	1 978 253 292 205	1.1 2,297 278 321 226	1 22 62 23 6	1.1 1,245 68 25 7	1 1,132 10 23 6	1 956 295 269 199	1.15 2,376 339 309 229	1.1 2,273 267 296 219	1.1 1,221 57 -	1 978 305 292 205	1.15 2,401 351 336 236	1.1 2,297 278 321 226	1.1 1,245 68 25 7	1.15 2,376 339 309 229	1.15 2,401 351 336 236	
Building 20, Admin Old Hospital, Building 1 Old Hospital, Building 2C, Admin + basement fitness center Old Hospital, Building 2D Old Hospital, Building 3A, Floors 1&2 admin, Floor 3 renov.	1 978 253 292 205 187	1.1 2,297 278 321 226 344	1 22 62 23 6 5	1.1 1,245 68 25 7 144	1 1,132 10 23 6 131	1 956 295 269 199 182	1.15 2,376 339 309 229 354	1.1 2,273 267 296 219 339	1.1 1,221 57 - 139	1 978 305 292 205 187	1.15 2,401 351 336 236 360	1.1 2,297 278 321 226 344	1.1 1,245 68 25 7 144	1.15 2,376 339 309 229 354	1.15 2,401 351 336 236 360	
Building 20, Admin Old Hospital, Building 1 Old Hospital, Building 2C, Admin + basement fitness center Old Hospital, Building 2D Old Hospital, Building 3A, Floors 1&2 admin, Floor 3 renov. Old Hospital, Building 3B, Admin + 1st floor clinic	1 978 253 292 205 187 216	1.1 2,297 278 321 226 344 260	1 22 62 23 6 5 39	1.1 1,245 68 25 7 144 65	1 1,132 10 23 6 131 59	1 956 295 269 199 182 177	1.15 2,376 339 309 229 354 227	1.1 2,273 267 296 219 339 217	1.1 1,221 57 - 139 22	1 978 305 292 205 187 216	1.15 2,401 351 336 236 360 271	1.1 2,297 278 321 226 344 260	1.1 1,245 68 25 7 144 65	1.15 2,376 339 309 229 354 227	1.15 2,401 351 336 236 360 271	
Building 20, Admin Old Hospital, Building 1 Old Hospital, Building 2C, Admin + basement fitness center Old Hospital, Building 2D Old Hospital, Building 3A, Floors 1&2 admin, Floor 3 renov. Old Hospital, Building 3B, Admin + 1st floor clinic Old Hospital, Building 4 Admin plus food service	1 978 253 292 205 187 216 265	1.1 2,297 278 321 226 344 260 408	1 22 62 23 6 5 5 39 315	1.1 1,245 68 25 7 144 65 463	1 1,132 10 23 6 131 59 166	1 956 295 269 199 182 177 460	1.15 2,376 339 309 229 354 227 651	1.1 2,273 267 296 219 339 217 342	1.1 1,221 57 - 139 22 397	1 978 305 292 205 187 216 520	1.15 2,401 351 336 236 360 271 720	1.1 2,297 278 321 226 344 260 408	1.1 1,245 68 25 7 144 65 463	1.15 2,376 339 309 229 354 227 651	1.15 2,401 351 336 236 360 271 720	
Building 20, Admin Old Hospital, Building 1 Old Hospital, Building 2C, Admin + basement fitness center Old Hospital, Building 2D Old Hospital, Building 3A, Floors 1&2 admin, Floor 3 renov. Old Hospital, Building 3B, Admin + 1st floor clinic Old Hospital, Building 4 Admin plus food service Old Hospital, Building 5	1 978 253 292 205 187 216 265 155	1.1 2,297 278 321 226 344 260 408 319	1 22 62 23 6 5 39 315 56	1.1 1,245 68 25 7 7 144 65 463 210	1 1,132 10 23 6 131 59 166 191	1 956 295 269 199 182 177 460 99	1.15 2,376 339 309 229 354 227 651 269	1.1 2,273 267 296 219 339 217 342 257	1.1 1,221 57 - 139 22 397 149	1 978 305 292 205 187 216 520 155	1.15 2,401 351 336 236 360 271 720 334	1.1 2,297 278 321 226 344 260 408 319	1.1 1,245 68 25 7 144 65 463 210	1.15 2,376 339 309 229 354 227 651 269	1.15 2,401 351 336 236 360 271 720 334	
Building 20, Admin Old Hospital, Building 1 Old Hospital, Building 2C, Admin + basement fitness center Old Hospital, Building 2D Old Hospital, Building 3A, Floors 1&2 admin, Floor 3 renov. Old Hospital, Building 3B, Admin + 1st floor clinic Old Hospital, Building 4 Admin plus food service Old Hospital, Building 5 Old Hospital, Building 80, Admin/Control Room/Computers	1 978 253 292 205 187 216 265 155 197	1.1 2,297 278 321 226 344 260 408 319 1,032	1 22 62 23 6 5 5 39 315 56 28	1.1 1,245 68 25 7 144 65 463 210 846	1 1,132 10 23 6 131 59 166 191 769	1 956 295 269 199 182 177 460 99 169	1.15 2,376 339 309 229 354 227 651 269 1,047	1.1 2,273 267 296 219 339 217 342 257 1,001	1.1 1,221 57 - 139 22 397 149 815	1 978 305 292 205 187 216 520 155 197	1.15 2,401 3351 3366 2366 360 2711 7220 3344 1,079	1.1 2,297 278 321 226 344 260 408 319 1,032	1.1 1,245 68 25 7 144 65 463 210 846	1.15 2,376 339 309 229 354 227 651 269 1,047	1.15 2,401 351 336 236 360 271 720 334 1,079	
Building 20, Admin Old Hospital, Building 1 Old Hospital, Building 2C, Admin + basement fitness center Old Hospital, Building 2D Old Hospital, Building 3A, Floors 1&2 admin, Floor 3 renov. Old Hospital, Building 3B, Admin + 1st floor clinic Old Hospital, Building 4 Admin plus food service Old Hospital, Building 5 Old Hospital, Building 80, Admin/Control Room/Computers Old Hospital, Building 81 phones	1 978 253 292 205 187 216 265 155 197 32	1.1 2,297 278 321 226 344 260 408 319 1,032 62	1 22 62 23 6 5 39 315 56 28 5	1.1 1,245 68 255 7 144 65 463 210 846 32	1 1,132 10 23 6 131 59 166 191 769 25	1 956 295 269 199 182 177 460 99 169 35	1.15 2,376 339 309 229 354 227 651 269 1,047 68	1.1 2,273 267 296 219 339 217 342 257 1,001 61	1.1 1,221 57 - 139 22 397 149 815 31	1 978 305 292 205 187 216 520 155 197 36	1.15 2,401 351 336 236 360 271 720 334 1,079 69	1.1 2,297 278 321 226 344 260 408 319 1,032 62	1.1 1,245 68 25 7 144 65 463 210 846 32	1.15 2,376 339 309 229 354 227 651 269 1,047 68	1.15 2,401 351 336 236 360 271 720 334 1,079 69	
Building 20, Admin Old Hospital, Building 1 Old Hospital, Building 2C, Admin + basement fitness center Old Hospital, Building 2D Old Hospital, Building 3A, Floors 1&2 admin, Floor 3 renov. Old Hospital, Building 3B, Admin + 1st floor clinic Old Hospital, Building 4 Admin plus food service Old Hospital, Building 5 Old Hospital, Building 80, Admin/Control Room/Computers Old Hospital, Building 81 phones Old Hospital, Building 81, 1B, 2AA, 3AA	1 978 253 292 205 187 216 265 155 197 32 159	1.1 2,297 278 321 226 344 260 408 319 1,032 62 175	1 22 62 23 6 5 39 315 56 28 5 5 5	1.1 1,245 68 25 7 144 65 463 210 846 32 6	1 1,132 10 23 6 131 59 166 191 769 25 5	1 956 295 269 199 182 177 460 99 169 35 154	1.15 2,376 339 309 229 354 227 651 269 1,047 68 177	1.1 2,273 267 296 219 339 217 342 257 1,001 61 169	1.1 1,221 57 - 139 22 397 149 815 31 -	1 978 305 292 205 187 216 520 155 197 36 159	1.15 2,401 3351 336 236 360 271 720 334 1,079 69 183	1.1 2,297 278 321 226 344 260 408 319 1,032 62 175	1.1 1,245 68 25 7 144 65 463 210 846 32 6	1.15 2,376 339 309 229 354 227 651 269 1,047 68 177	1.15 2,401 3551 3366 2366 360 2771 7220 334 1,079 69 183	
Building 20, Admin Old Hospital, Building 1 Old Hospital, Building 2C, Admin + basement fitness center Old Hospital, Building 2D Old Hospital, Building 3A, Floors 1&2 admin, Floor 3 renov. Old Hospital, Building 3B, Admin + 1st floor clinic Old Hospital, Building 4 Admin plus food service Old Hospital, Building 5 Old Hospital, Building 80, Admin/Control Room/Computers Old Hospital, Building 81 phones Old Hospital, Building s 1A, 1B, 2AA, 3AA Bldg 700 PACOM Center, 701, 705	1 978 253 292 205 187 216 265 155 197 32 159 3,000	1.1 2,297 278 321 226 344 260 408 319 1,032 62 175 3,300	1 22 62 23 6 5 39 315 56 28 5 5 5 138	1.1 1,245 68 25 7 144 65 463 210 846 32 6 152	1 1,132 10 23 6 131 59 166 191 769 25 5 62	1 956 295 269 199 182 177 460 99 169 35 154 3,014	1.15 2,376 339 309 229 354 227 651 269 1,047 68 177 3,466	1.1 2,273 267 296 219 339 217 342 257 1,001 61 169 3,232	1.1 1,221 57 - 139 22 397 149 815 31 - 84	1 978 305 292 205 187 216 520 155 197 36 159 3,076	1.15 2,401 3351 336 236 360 271 720 334 1,079 69 183 3,537	1.1 2,297 278 321 226 344 260 408 319 1,032 62 175 3,300	1.1 1,245 68 25 7 144 65 463 210 846 32 6 152	1.15 2,376 339 309 229 354 227 651 269 1,047 68 177 3,466	1.15 2,401 351 336 236 360 271 720 334 1,079 69 183 3,537	
Building 20, Admin Old Hospital, Building 1 Old Hospital, Building 2C, Admin + basement fitness center Old Hospital, Building 2D Old Hospital, Building 3A, Floors 1&2 admin, Floor 3 renov. Old Hospital, Building 3B, Admin + 1st floor clinic Old Hospital, Building 4 Admin plus food service Old Hospital, Building 5 Old Hospital, Building 8D, Admin/Control Room/Computers Old Hospital, Building 81 phones Old Hospital, Buildings 1A, 1B, 2AA, 3AA Bidg 700 PACOM Center, 701, 705 barracks complex (401-404)	1 978 253 292 205 187 216 265 155 197 32 159 3,000 723	1.1 2,297 278 321 226 344 260 408 319 1,032 62 175 3,300 795	1 22 62 23 6 5 39 315 56 28 5 5 5 138	1.1 1,245 68 25 7 144 65 463 210 846 32 6 152 790	1 1,132 10 23 6 131 59 166 191 769 25 5 62 718	1 956 295 269 199 182 177 460 99 169 35 154 3,014 5	1.15 2,376 339 309 229 354 227 651 269 1,047 68 177 3,466 6	1.1 2,273 267 296 219 339 217 342 257 1,001 61 169 3,232 6	1.1 1,221 57 - 139 22 397 149 815 31 - 84 -	1 978 305 292 205 187 216 520 155 197 36 159 3,076 723	1.15 2,401 336 236 360 271 720 334 1,079 69 183 3,537 831	1.1 2,297 278 321 226 344 260 408 319 1,032 62 175 3,300 795	1.1 1,245 68 25 7 144 65 463 210 846 32 6 152 790	1.15 2,376 339 229 354 227 651 269 1,047 68 177 3,466 6	1.15 2,401 351 336 236 360 271 720 334 1,079 69 183 3,537 831	
Building 20, Admin Old Hospital, Building 1 Old Hospital, Building 2C, Admin + basement fitness center Old Hospital, Building 3D, Floors 1&2 admin, Floor 3 renov. Old Hospital, Building 3B, Admin + 1st floor clinic Old Hospital, Building 4 Admin plus food service Old Hospital, Building 5 Old Hospital, Building 80, Admin/Control Room/Computers Old Hospital, Building 81, phones Old Hospital, Buildings 1A, 1B, 2AA, 3AA Bidg 700 PACOM Center, 701, 705 barracks complex (401-404) Maintenance 8600	1 978 253 292 205 187 216 265 155 197 32 159 3,000 723	1.1 2,297 278 321 226 344 260 408 319 1,032 62 175 3,300 795 53	1 22 62 23 6 5 39 315 56 28 5 5 5 138	1.1 1,245 68 25 7 144 65 463 210 846 32 6 152 790 -	1 1,132 10 23 6 131 59 166 191 769 25 5 62 718 -	1 956 295 269 199 182 177 460 99 169 35 154 3,014 5	1.15 2,376 339 309 229 354 227 651 269 1,047 68 177 3,466 6 55	1.1 2,273 267 296 219 339 217 342 257 1,001 61 169 3,232 6	1.1 1,221 57 - 139 22 397 149 815 31 - 84 - - -	1 978 305 292 205 187 216 520 155 197 36 159 3,076 723	1.15 2,401 351 336 236 360 271 720 334 1,079 69 183 3,537 831 55	1.1 2,297 278 321 226 344 260 408 319 1,032 62 1,75 3,300 795 53	1.1 1,245 68 25 7 144 65 463 210 846 32 6 152 790 -	1.15 2,376 339 229 354 227 651 269 1,047 68 177 3,466 6 55	1.15 2,401 351 336 236 360 271 720 334 1,079 69 183 3,537 831 55	
Building 20, Admin Old Hospital, Building 1 Old Hospital, Building 2C, Admin + basement fitness center Old Hospital, Building 2D Old Hospital, Building 3A, Floors 1&2 admin, Floor 3 renov. Old Hospital, Building 3B, Admin + 1st floor clinic Old Hospital, Building 4 Admin plus food service Old Hospital, Building 5 Old Hospital, Building 80, Admin/Control Room/Computers Old Hospital, Building 81 phones Old Hospital, Building 81, phones Old Hospital, Building 81, phones Old Hospital, Building 81, Admin 2, 705 barracks complex (401-404) Maintenance B600 UPS Building 602	1 978 253 292 205 187 216 265 155 197 32 159 3,000 723 48 -	1.1 2,297 278 321 226 344 260 408 319 1,032 62 175 3,300 795 53 -	1 22 62 23 6 5 39 315 56 28 5 5 5 138	1.1 1,245 68 255 7 144 65 463 210 846 322 6 152 790 - -	1 1,132 10 23 6 131 59 166 191 769 25 5 62 718 -	1 956 295 269 199 182 177 460 99 169 35 154 3,014 5 48 -	1.15 2,376 339 229 354 227 651 269 1,047 68 177 3,466 6 55 -	1.1 2,273 267 296 219 339 217 342 257 1,001 61 169 3,232 6 53 -	1.1 1,221 57 - 139 22 397 149 815 31 - 84 - - -	1 978 305 292 205 187 216 520 155 197 36 159 3,076 723 48 -	1.15 2,401 351 336 236 271 720 334 1,079 69 183 3,537 831 55 -	1.1 2,297 278 321 226 344 260 408 319 1,032 62 175 3,300 795 53 -	1.1 1,245 68 25 7 144 65 463 210 846 32 6 152 790 -	1.15 2,376 339 309 229 354 227 651 269 1,047 68 177 3,466 6 55 -	1.15 2,401 351 336 236 360 271 720 334 1,079 69 183 3,537 831 55 -	
Building 20, Admin Old Hospital, Building 1 Old Hospital, Building 2C, Admin + basement fitness center Old Hospital, Building 2D Old Hospital, Building 3A, Floors 1&2 admin, Floor 3 renov. Old Hospital, Building 3B, Admin + 1st floor clinic Old Hospital, Building 4 Admin plus food service Old Hospital, Building 5 Old Hospital, Building 80, Admin/Control Room/Computers Old Hospital, Building 81, Annes Old Hospital, Building 1A, 1B, 2AA, 3AA Bildg 700 PACOM Center, 701, 705 barracks complex (401-404) Maintenance B600 UPS Building 602 Fire Station B612	1 978 253 292 205 187 216 265 155 155 155 3,000 723 3,000 723 48 - 1	1.1 2,297 278 321 226 344 260 408 319 1,032 62 175 3,300 795 53 - 1	1 22 62 23 6 5 39 315 56 28 5 138 718 - - -	1.1 1,245 68 25 7 144 65 463 210 846 322 6 152 790 - - - -	1 1,132 10 23 6 131 59 166 191 769 25 5 62 718 - - -	1 956 295 269 199 182 177 460 99 169 35 154 3,014 5 48 - 1	1.15 2,376 339 229 354 227 651 269 1,047 68 1777 3,466 6 55 - -	1.1 2,273 267 296 219 339 217 342 257 1,001 61 169 3,232 6 53 - - 1	1.1 1,221 57 - 139 22 397 149 815 31 - 84 - - - - - - - - - - - - -	1 978 305 292 205 187 216 520 155 197 36 159 3,076 723 48 - 1	1.15 2,401 351 336 236 360 271 720 334 1,079 69 183 3,537 831 55 - - 1	1.1 2,297 278 321 226 344 260 408 319 1,032 62 175 3,300 795 53 - 1	1.1 1,245 68 25 7 144 65 463 210 846 32 6 152 790 - - - - -	1.15 2,376 339 309 229 354 227 651 269 1,047 68 177 3,466 6 55 - 1	1.15 2,401 3551 336 236 271 720 334 1,079 69 183 3,537 831 55 - - 1	
Building 20, Admin Old Hospital, Building 1 Old Hospital, Building 2C, Admin + basement fitness center Old Hospital, Building 2D Old Hospital, Building 3A, Floors 1&2 admin, Floor 3 renov. Old Hospital, Building 3B, Admin + 1st floor clinic Old Hospital, Building 4 Admin plus food service Old Hospital, Building 5 Old Hospital, Building 80, Admin/Control Room/Computers Old Hospital, Building 81 phones Old Hospital, Building 1A, 1B, 2AA, 3AA Bldg 700 PACOM Center, 701, 705 barracks complex (401-404) Maintenance 8600 UPS Building 602 Fire Station B612 Everything else	1 978 253 292 205 187 216 265 155 197 32 159 3,000 723 48 - 1 3 3	1.1 2,297 278 321 226 344 260 408 319 1,032 62 175 3,300 795 53 - - 1 3,300	1 22 2 23 6 5 39 315 56 28 55 55 138 718 - - - 75	1.1 1,245 68 25 7 144 65 463 210 846 322 6 152 790 - - - 83	1 1,132 10 23 6 131 59 166 191 769 25 5 62 718 - - - -	1 956 295 269 199 182 177 460 99 169 35 154 3,014 5 48 - - 1 78	1.15 2,376 339 309 229 354 227 651 269 1,047 68 107 3,466 6 55 - - 1 90	1.1 2,273 267 296 219 339 217 342 257 1,001 61 61 9 3,232 6 53 3,- 1 1 3,3	1.1 1,221 57 - 139 22 397 149 815 311 - 844 - - 844 - - 844 - - 844 - - 844 - - - - - - - - - - - - -	1 978 305 292 205 187 216 520 155 197 36 159 3,076 723 48 - - - 78	1.15 2,401 351 336 236 360 271 720 334 1,079 69 183 3,537 831 55 - 1 90	1.1 2,297 278 321 226 344 260 408 319 1,032 62 1,032 62 3,300 795 53 - - 1 1 3	1.1 1,245 68 25 7 144 65 463 210 846 322 6 152 790 - - - - 83	1.15 2,376 339 229 354 227 651 269 1,047 68 1077 3,466 6 55 - - 1 90	1.15 2,401 351 336 236 360 271 720 334 1,079 69 183 3,537 831 55 - - - 1 90	
Building 20, Admin Old Hospital, Building 1 Old Hospital, Building 2C, Admin + basement fitness center Old Hospital, Building 2D Old Hospital, Building 3A, Floors 1&2 admin, Floor 3 renov. Old Hospital, Building 4 Admin + 1st floor clinic Old Hospital, Building 4 Admin plus food service Old Hospital, Building 5 Old Hospital, Building 80, Admin/Control Room/Computers Old Hospital, Building 81 phones Old Hospital, Building 1A, 18, 2AA, 3AA Bldg 700 PACOM Center, 701, 705 barracks complex (401-404) Maintenance B600 UPS Building 602 Fire Station B612 Everything else NCO Club, B500	1 978 253 292 205 187 216 265 155 197 32 159 3,000 723 48 - 1 1 3 3,000	1.1 2,297 278 321 226 344 260 408 319 1,032 62 175 3,300 795 53 - - 1 1 3 164	1 22 2 23 6 5 39 315 56 28 55 55 138 718 - - - 75	1.1 1,245 68 25 7 144 65 463 210 846 846 152 790 - - - - - - - - - - - - -	1 1,132 10 23 6 131 59 166 191 769 25 5 5 5 5 5 5 5 2 2 718 - - - - - - 123	1 956 269 199 182 177 460 99 169 35 54 3,014 5 48 - - 1 78 26	1.15 2,376 339 309 229 354 227 651 269 1,047 68 6 7 3,466 6 55 5 - - 1 90 90 161	1.1 2,273 267 296 219 339 217 342 257 1,001 61 61 9 3,232 6 53 3,- 1 1 3 3 154	1.1 1,221 57 - 139 22 397 149 815 - - - - - - - - - - - - -	1 978 305 292 205 187 216 520 155 197 3,676 723 48 - - 1 78 3,5	1.15 2,401 3351 336 236 360 271 720 334 1,079 69 831 183 3,537 55 - - 1 90 90 171	1.1 2,297 278 321 226 344 260 408 319 1,032 62 7,75 5,3,300 7,95 5,3 3,300 7,95 5,3 1 1 3,300	1.1 1,245 68 25 7 144 65 463 210 846 322 6 152 790 - - - 83 135	1.15 2,376 339 309 229 354 227 651 269 1,047 68 3,466 6 55 5 - - 1 90 161	1.15 2,401 3351 336 236 360 271 720 334 1,079 69 831 183 3,537 831 55 - - 1 90 171	

Appendix F. Acquisitions Costs for Various EE Combinations

This appendix provides the acquisition costs for each potential EE combination for each building considered in the Camp Smith demonstration.

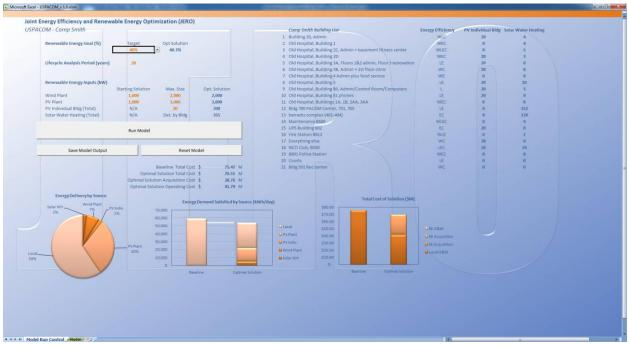
	1							1	1	-						
Bldg Name	W	L	E	н	С	WL	WE	WH	WC	LE	LH	LC	EH	EC	HC	WLE
Building 20, Admin	\$ 3,984	\$178,927			\$172,468	\$182,911	\$ 3,984	\$ 3,984	\$176,452	\$178,927	\$178,927	\$351,395	\$ -	\$172,468	\$172,468	\$182,911
Old Hospital, Building 1	\$ 673	\$107,216	\$ 30,431			\$107,889	\$ 31,104	\$ 673	\$ 673	\$137,647	\$107,216	\$107,216	\$ 30,431	\$ 30,431	\$ -	\$138,320
Old Hospital, Building 2C, Admin + basement fitness																
center	\$ 3,834	\$ 90,217				\$ 94,051	\$ 3,834	\$ 3,834	\$ 3,834	\$ 90,217	\$ 90,217	\$ 90,217	\$ -	\$ -	\$ -	\$ 94,051
Old Hospital, Building 2D	\$ 407	\$ 52,163				\$ 52,570	\$ 407	\$ 407	\$ 407	\$ 52,163	\$ 52,163	\$ 52,163	\$ -	\$ -	\$ -	\$ 52,570
Old Hospital, Building 3A, Floors 1&2 admin, Floor 3																
renovation		\$ 74,025			\$ 49,818	\$ 74,425	\$ 400	\$ 400	\$ 50,218	\$ 74,025	\$ 74,025	\$123,843	\$ -	\$ 49,818		\$ 74,425
Old Hospital, Building 3B, Admin + 1st floor clinic	\$ 3,708	\$ 61,191			\$ 19,100	\$ 64,899	\$ 3,708	\$ 3,708	\$ 22,808	\$ 61,191	\$ 61,191	\$ 80,291	\$ -	\$ 19,100	\$ 19,100	\$ 64,899
Old Hospital, Building 4 Admin plus food service		\$ 87,105	\$144,699		\$ 45,734	\$104,921	\$162,515	\$ 17,816	\$ 63,550	\$231,804	\$ 87,105	\$132,839	\$144,699	\$190,433	\$ 45,734	\$249,620
Old Hospital, Building 5	\$ 12,909	\$ 48,695			\$ 51,053	\$ 61,604	\$ 12,909	\$ 12,909	\$ 63,962	\$ 48,695	\$ 48,695	\$ 99,748	\$ -	\$ 51,053	\$ 51,053	\$ 61,604
Old Hospital, Building 80, Admin/Control																
Room/Computers	\$ 12,881	\$ 49,788			\$166,817	\$ 62,669	\$ 12,881	\$ 12,881	\$179,698	\$ 49,788	\$ 49,788	\$216,605	\$ -	\$166,817	\$166,817	\$ 62,669
Old Hospital, Building 81 phones	\$ 126	\$ 7,052	\$ 2,002		\$ 21,912	\$ 7,178	\$ 2,128	\$ 126	\$ 22,038	\$ 9,054	\$ 7,052	\$ 28,964	\$ 2,002	\$ 23,914	\$ 21,912	\$ 9,180
Old Hospital, Buildings 1A, 1B, 2AA, 3AA	\$ 562	\$ 72,139				\$ 72,701	\$ 562	\$ 562	\$ 562	\$ 72,139	\$ 72,139	\$ 72,139	\$ -	\$ -	\$ -	\$ 72,701
Bldg 700 PACOM Center, 701, 705	\$ 980	\$511,713	\$ 62,344			\$512,693	\$ 63,324	\$ 980	\$ 980	\$574,057	\$511,713	\$511,713	\$ 62,344	\$ 62,344	\$ -	\$575,037
barracks complex (401-404)	\$254,728	\$ 5,591				\$260,319	\$254,728	\$254,728	\$254,728	\$ 5,591	\$ 5,591	\$ 5,591	\$ -	\$ -	\$ -	\$260,319
Maintenance B600		\$ 26,167				\$ 26,167	\$ -	\$ -	\$ -	\$ 26,167	\$ 26,167	\$ 26,167	\$ -	\$ -	\$ -	\$ 26,167
UPS Building 602		\$ 621				\$ 621	\$ -	\$ -	\$ -	\$ 621	\$ 621	\$ 621	\$ -	\$ -	\$ -	\$ 621
Fire Station B612	\$ 112	\$ 621				\$ 733	\$ 112	\$ 112	\$ 112	\$ 621	\$ 621	\$ 621	\$ -	\$ -	\$ -	\$ 733
Everything else		\$ 3,106	\$ 59,364			\$ 3,106	\$ 59,364	\$ -	\$ -	\$ 62,470	\$ 3,106	\$ 3,106	\$ 59,364	\$ 59,364	\$ -	\$ 62,470
NCO Club, B500	\$ 123	\$ 2,626			\$ 46,306	\$ 2,749	\$ 123	\$ 123	\$ 46,429	\$ 2,626	\$ 2,626	\$ 48,932	\$ -	\$ 46,306	\$ 46,306	\$ 2,749
B601 Police Station		\$ 621				\$ 621	\$ -	\$ -	\$ -	\$ 621	\$ 621	\$ 621	\$ -	\$ -	\$ -	\$ 621
Courts						\$-	\$ -	\$ -	\$-	\$-	\$ -	\$ -	\$ -	\$-	\$ -	\$ -
Bldg 501 Rec center	\$ 2,013	\$ 2,015	\$ 18,710			\$ 4,028	\$ 20,723	\$ 2,013	\$ 2,013	\$ 20,725	\$ 2,015	\$ 2,015	\$ 18,710	\$ 18,710	\$ -	\$ 22,738
Bldg Name	WLH	WLC	WEH	WEC	WHC	LEH	LEC	LHC	EHC	WLEH	WLEC	WLHC	WEHC	LEHC	WLEHC	
		-		-	-				-		-		-			
Building 20, Admin	\$182,911	\$355,379	\$ 3,984	\$176,452	\$176,452	\$178,927	\$351,395	\$351,395	\$172,468	\$182,911	\$355,379	\$355,379	\$176,452	\$351,395	\$355,379	
Old Hospital, Building 1	\$182,911 \$107,889	-		-	\$176,452 \$673				\$172,468 \$ 30,431		-	\$355,379 \$107,889	\$176,452 \$31,104			
•	\$107,889	\$355,379 \$107,889	\$ 3,984 \$ 31,104	\$176,452 \$31,104	\$ 673	\$178,927 \$137,647	\$351,395 \$137,647	\$351,395 \$107,216	\$ 30,431	\$182,911 \$138,320	\$355,379 \$138,320	\$107,889	\$ 31,104	\$351,395 \$137,647	\$355,379 \$138,320	
Old Hospital, Building 1 Old Hospital, Building 2C, Admin + basement fitness center	\$107,889	\$355,379 \$107,889 \$ 94,051	\$ 3,984 \$ 31,104 \$ 3,834	\$176,452 \$31,104 \$3,834	\$ 673 \$ 3,834	\$178,927 \$137,647 \$ 90,217	\$351,395 \$137,647 \$ 90,217	\$351,395 \$107,216 \$ 90,217	\$ 30,431 \$ -	\$182,911 \$138,320 \$ 94,051	\$355,379 \$138,320 \$ 94,051	\$107,889 \$ 94,051	\$ 31,104 \$ 3,834	\$351,395 \$137,647 \$ 90,217	\$355,379 \$138,320 \$ 94,051	
Old Hospital, Building 1 Old Hospital, Building 2C, Admin + basement fitness center Old Hospital, Building 2D	\$107,889	\$355,379 \$107,889	\$ 3,984 \$ 31,104	\$176,452 \$31,104	\$ 673	\$178,927 \$137,647	\$351,395 \$137,647	\$351,395 \$107,216	\$ 30,431	\$182,911 \$138,320	\$355,379 \$138,320	\$107,889	\$ 31,104	\$351,395 \$137,647	\$355,379 \$138,320	
Old Hospital, Building 1 Old Hospital, Building 2C, Admin + basement fitness center	\$107,889	\$355,379 \$107,889 \$ 94,051	\$ 3,984 \$ 31,104 \$ 3,834	\$176,452 \$31,104 \$3,834	\$ 673 \$ 3,834	\$178,927 \$137,647 \$ 90,217	\$351,395 \$137,647 \$ 90,217	\$351,395 \$107,216 \$ 90,217	\$ 30,431 \$ -	\$182,911 \$138,320 \$ 94,051	\$355,379 \$138,320 \$ 94,051	\$107,889 \$ 94,051	\$ 31,104 \$ 3,834 \$ 407	\$351,395 \$137,647 \$ 90,217	\$355,379 \$138,320 \$ 94,051	
Old Hospital, Building 1 Old Hospital, Building 2C, Admin + basement fitness center Old Hospital, Building 2D Old Hospital, Building 3A, Floors 1&2 admin, Floor 3 renovation	\$107,889 \$94,051 \$52,570 \$74,425	\$355,379 \$107,889 \$ 94,051 \$ 52,570 \$124,243	\$ 3,984 \$ 31,104 \$ 3,834 \$ 407 \$ 400	\$176,452 \$31,104 \$3,834 \$407 \$50,218	\$ 673 \$ 3,834 \$ 407 \$ 50,218	\$178,927 \$137,647 \$ 90,217 \$ 52,163 \$ 74,025	\$351,395 \$137,647 \$ 90,217 \$ 52,163 \$123,843	\$351,395 \$107,216 \$ 90,217 \$ 52,163 \$123,843	\$ 30,431 \$ - \$ - \$ 49,818	\$182,911 \$138,320 \$ 94,051 \$ 52,570 \$ 74,425	\$355,379 \$138,320 \$ 94,051 \$ 52,570 \$124,243	\$107,889 \$ 94,051 \$ 52,570 \$124,243	\$ 31,104 \$ 3,834 \$ 407 \$ 50,218	\$351,395 \$137,647 \$ 90,217 \$ 52,163 \$123,843	\$355,379 \$138,320 \$ 94,051 \$ 52,570 \$124,243	
Old Hospital, Building 1 Old Hospital, Building 2C, Admin + basement fitness center Old Hospital, Building 2D Old Hospital, Building 3A, Floors 1&2 admin, Floor 3 renovation Old Hospital, Building 3B, Admin + 1st floor clinic	\$107,889 \$94,051 \$52,570 \$74,425 \$64,899	\$355,379 \$107,889 \$ 94,051 \$ 52,570 \$124,243 \$ 83,999	\$ 3,984 \$ 31,104 \$ 3,834 \$ 407 \$ 400 \$ 3,708	\$176,452 \$31,104 \$3,834 \$407 \$50,218 \$22,808	\$ 673 \$ 3,834 \$ 407 \$ 50,218 \$ 22,808	\$178,927 \$137,647 \$ 90,217 \$ 52,163 \$ 74,025 \$ 61,191	\$351,395 \$137,647 \$ 90,217 \$ 52,163 \$123,843 \$ 80,291	\$351,395 \$107,216 \$ 90,217 \$ 52,163 \$123,843 \$ 80,291	\$ 30,431 \$ - \$ - \$ 49,818 \$ 19,100	\$182,911 \$138,320 \$ 94,051 \$ 52,570 \$ 74,425 \$ 64,899	\$355,379 \$138,320 \$ 94,051 \$ 52,570 \$124,243 \$ 83,999	\$107,889 \$ 94,051 \$ 52,570 \$124,243 \$ 83,999	\$ 31,104 \$ 3,834 \$ 407 \$ 50,218 \$ 22,808	\$351,395 \$137,647 \$ 90,217 \$ 52,163 \$123,843 \$ 80,291	\$355,379 \$138,320 \$ 94,051 \$ 52,570 \$124,243 \$ 83,999	
Old Hospital, Building 1 Old Hospital, Building 2C, Admin + basement fitness center Old Hospital, Building 2D Old Hospital, Building 3A, Floors 1&2 admin, Floor 3 renovation	\$107,889 \$94,051 \$52,570 \$74,425 \$64,899 \$104,921	\$355,379 \$107,889 \$ 94,051 \$ 52,570 \$124,243 \$ 83,999 \$150,655	\$ 3,984 \$ 31,104 \$ 3,834 \$ 407 \$ 400 \$ 3,708 \$162,515	\$176,452 \$31,104 \$3,834 \$407 \$50,218 \$22,808 \$208,249	\$ 673 \$ 3,834 \$ 407 \$ 50,218 \$ 22,808 \$ 63,550	\$178,927 \$137,647 \$ 90,217 \$ 52,163 \$ 74,025 \$ 61,191 \$231,804	\$351,395 \$137,647 \$ 90,217 \$ 52,163 \$123,843 \$ 80,291 \$277,538	\$351,395 \$107,216 \$ 90,217 \$ 52,163 \$123,843 \$ 80,291 \$132,839	\$ 30,431 \$ - \$ - \$ 49,818 \$ 19,100 \$190,433	\$182,911 \$138,320 \$ 94,051 \$ 52,570 \$ 74,425 \$ 64,899 \$249,620	\$355,379 \$138,320 \$ 94,051 \$ 52,570 \$124,243 \$ 83,999 \$295,354	\$107,889 \$ 94,051 \$ 52,570 \$124,243 \$ 83,999 \$150,655	\$ 31,104 \$ 3,834 \$ 407 \$ 50,218 \$ 22,808 \$ 208,249	\$351,395 \$137,647 \$ 90,217 \$ 52,163 \$123,843 \$ 80,291 \$277,538	\$355,379 \$138,320 \$ 94,051 \$ 52,570 \$124,243 \$ 83,999 \$295,354	
Old Hospital, Building 1 Old Hospital, Building 2C, Admin + basement fitness center Old Hospital, Building 2D Old Hospital, Building 3A, Floors 1&2 admin, Floor 3 renovation Old Hospital, Building 3B, Admin + 1st floor clinic Old Hospital, Building 4 Admin plus food service Old Hospital, Building 5	\$107,889 \$94,051 \$52,570 \$74,425 \$64,899	\$355,379 \$107,889 \$ 94,051 \$ 52,570 \$124,243 \$ 83,999	\$ 3,984 \$ 31,104 \$ 3,834 \$ 407 \$ 400 \$ 3,708	\$176,452 \$31,104 \$3,834 \$407 \$50,218 \$22,808	\$ 673 \$ 3,834 \$ 407 \$ 50,218 \$ 22,808	\$178,927 \$137,647 \$ 90,217 \$ 52,163 \$ 74,025 \$ 61,191	\$351,395 \$137,647 \$ 90,217 \$ 52,163 \$123,843 \$ 80,291	\$351,395 \$107,216 \$ 90,217 \$ 52,163 \$123,843 \$ 80,291	\$ 30,431 \$ - \$ - \$ 49,818 \$ 19,100	\$182,911 \$138,320 \$ 94,051 \$ 52,570 \$ 74,425 \$ 64,899	\$355,379 \$138,320 \$ 94,051 \$ 52,570 \$124,243 \$ 83,999	\$107,889 \$ 94,051 \$ 52,570 \$124,243 \$ 83,999	\$ 31,104 \$ 3,834 \$ 407 \$ 50,218 \$ 22,808	\$351,395 \$137,647 \$ 90,217 \$ 52,163 \$123,843 \$ 80,291	\$355,379 \$138,320 \$ 94,051 \$ 52,570 \$124,243 \$ 83,999	
Old Hospital, Building 1 Old Hospital, Building 2C, Admin + basement fitness center Old Hospital, Building 2D Old Hospital, Building 3A, Floors 1&2 admin, Floor 3 renovation Old Hospital, Building 3B, Admin + 1st floor clinic Old Hospital, Building 4Admin plus food service	\$107,889 \$94,051 \$52,570 \$74,425 \$64,899 \$104,921	\$355,379 \$107,889 \$ 94,051 \$ 52,570 \$124,243 \$ 83,999 \$150,655	\$ 3,984 \$ 31,104 \$ 3,834 \$ 407 \$ 400 \$ 3,708 \$162,515	\$176,452 \$31,104 \$3,834 \$407 \$50,218 \$22,808 \$208,249	\$ 673 \$ 3,834 \$ 407 \$ 50,218 \$ 22,808 \$ 63,550	\$178,927 \$137,647 \$ 90,217 \$ 52,163 \$ 74,025 \$ 61,191 \$231,804	\$351,395 \$137,647 \$ 90,217 \$ 52,163 \$123,843 \$ 80,291 \$277,538	\$351,395 \$107,216 \$ 90,217 \$ 52,163 \$123,843 \$ 80,291 \$132,839	\$ 30,431 \$ - \$ - \$ 49,818 \$ 19,100 \$190,433	\$182,911 \$138,320 \$ 94,051 \$ 52,570 \$ 74,425 \$ 64,899 \$249,620	\$355,379 \$138,320 \$ 94,051 \$ 52,570 \$124,243 \$ 83,999 \$295,354	\$107,889 \$ 94,051 \$ 52,570 \$124,243 \$ 83,999 \$150,655	\$ 31,104 \$ 3,834 \$ 407 \$ 50,218 \$ 22,808 \$ 208,249	\$351,395 \$137,647 \$ 90,217 \$ 52,163 \$123,843 \$ 80,291 \$277,538	\$355,379 \$138,320 \$ 94,051 \$ 52,570 \$124,243 \$ 83,999 \$295,354	
Old Hospital, Building 1 Old Hospital, Building 2C, Admin + basement fitness center Old Hospital, Building 2D Old Hospital, Building 3A, Floors 1&2 admin, Floor 3 renovation Old Hospital, Building 3B, Admin + 1st floor clinic Old Hospital, Building 5 Old Hospital, Building 5 Old Hospital, Building 5 Old Hospital, Building 80, Admin/Control Room/Computers	\$107,889 \$94,051 \$52,570 \$74,425 \$64,899 \$104,921 \$61,604 \$62,669	\$355,379 \$107,889 \$ 94,051 \$ 52,570 \$124,243 \$ 83,999 \$150,655 \$112,657 \$229,486	\$ 3,984 \$ 31,104 \$ 3,834 \$ 407 \$ 400 \$ 3,708 \$162,515 \$ 12,909 \$ 12,881	\$176,452 \$31,104 \$3,834 \$407 \$50,218 \$22,808 \$208,249 \$63,962 \$179,698	\$ 673 \$ 3,834 \$ 407 \$ 50,218 \$ 22,808 \$ 63,550 \$ 63,962 \$ 179,698	\$178,927 \$137,647 \$ 90,217 \$ 52,163 \$ 74,025 \$ 61,191 \$231,804 \$ 48,695 \$ 49,788	\$351,395 \$137,647 \$90,217 \$52,163 \$123,843 \$80,291 \$277,538 \$99,748 \$216,605	\$351,395 \$107,216 \$ 90,217 \$ 52,163 \$123,843 \$ 80,291 \$132,839 \$ 99,748 \$216,605	\$ 30,431 \$ - \$ - \$ 49,818 \$ 19,100 \$190,433 \$ 51,053 \$166,817	\$182,911 \$138,320 \$ 94,051 \$ 52,570 \$ 74,425 \$ 64,899 \$249,620 \$ 61,604 \$ 62,669	\$355,379 \$138,320 \$ 94,051 \$ 52,570 \$124,243 \$ 83,999 \$295,354 \$112,657 \$229,486	\$107,889 \$ 94,051 \$ 52,570 \$124,243 \$ 83,999 \$150,655 \$112,657 \$229,486	\$ 31,104 \$ 3,834 \$ 407 \$ 50,218 \$ 22,808 \$ 22,808 \$ 208,249 \$ 63,962 \$ 179,698	\$351,395 \$137,647 \$90,217 \$52,163 \$123,843 \$80,291 \$277,538 \$99,748 \$216,605	\$355,379 \$138,320 \$ 94,051 \$ 52,570 \$124,243 \$ 83,999 \$295,354 \$112,657 \$229,486	
Old Hospital, Building 1 Old Hospital, Building 2C, Admin + basement fitness center Old Hospital, Building 2D Old Hospital, Building 3A, Floors 1&2 admin, Floor 3 renovation Old Hospital, Building 3B, Admin + 1st floor clinic Old Hospital, Building 4 Admin plus food service Old Hospital, Building 80, Admin/Control	\$107,889 \$94,051 \$52,570 \$74,425 \$64,899 \$104,921 \$61,604	\$355,379 \$107,889 \$ 94,051 \$ 52,570 \$124,243 \$ 83,999 \$150,655 \$112,657	\$ 3,984 \$ 31,104 \$ 3,834 \$ 407 \$ 400 \$ 3,708 \$162,515 \$ 12,909 \$ 12,881 \$ 2,128	\$176,452 \$31,104 \$3,834 \$407 \$50,218 \$22,808 \$208,249 \$63,962	\$ 673 \$ 3,834 \$ 407 \$ 50,218 \$ 22,808 \$ 63,550 \$ 63,962 \$179,698 \$ 22,038	\$178,927 \$137,647 \$ 90,217 \$ 52,163 \$ 74,025 \$ 61,191 \$231,804 \$ 48,695	\$351,395 \$137,647 \$ 90,217 \$ 52,163 \$123,843 \$ 80,291 \$277,538 \$ 99,748	\$351,395 \$107,216 \$90,217 \$52,163 \$123,843 \$80,291 \$132,839 \$99,748 \$216,605 \$28,964	\$ 30,431 \$ - \$ - \$ 49,818 \$ 19,100 \$190,433 \$ 51,053	\$182,911 \$138,320 \$94,051 \$52,570 \$74,425 \$64,899 \$249,620 \$61,604 \$62,669 \$9,180	\$355,379 \$138,320 \$ 94,051 \$ 52,570 \$124,243 \$ 83,999 \$295,354 \$112,657	\$107,889 \$ 94,051 \$ 52,570 \$124,243 \$ 83,999 \$150,655 \$112,657 \$229,486 \$ 29,090	\$ 31,104 \$ 3,834 \$ 407 \$ 50,218 \$ 22,808 \$ 208,249 \$ 63,962 \$ 179,698 \$ 24,040	\$351,395 \$137,647 \$ 90,217 \$ 52,163 \$123,843 \$ 80,291 \$277,538 \$ 99,748	\$355,379 \$138,320 \$ 94,051 \$ 52,570 \$124,243 \$ 83,999 \$295,354 \$112,657	
Old Hospital, Building 1 Old Hospital, Building 2C, Admin + basement fitness center Old Hospital, Building 2D Old Hospital, Building 3A, Floors 1&2 admin, Floor 3 renovation Old Hospital, Building 3B, Admin + 1st floor clinic Old Hospital, Building 5 Old Hospital, Building 5 Old Hospital, Building 5 Old Hospital, Building 80, Admin/Control Room/Computers	\$107,889 \$94,051 \$52,570 \$74,425 \$64,899 \$104,921 \$61,604 \$62,669	\$355,379 \$107,889 \$ 94,051 \$ 52,570 \$124,243 \$ 83,999 \$150,655 \$112,657 \$229,486	\$ 3,984 \$ 31,104 \$ 3,834 \$ 407 \$ 400 \$ 3,708 \$162,515 \$ 12,909 \$ 12,881	\$176,452 \$31,104 \$3,834 \$407 \$50,218 \$22,808 \$208,249 \$63,962 \$179,698	\$ 673 \$ 3,834 \$ 407 \$ 50,218 \$ 22,808 \$ 63,550 \$ 63,962 \$ 179,698	\$178,927 \$137,647 \$ 90,217 \$ 52,163 \$ 74,025 \$ 61,191 \$231,804 \$ 48,695 \$ 49,788	\$351,395 \$137,647 \$90,217 \$52,163 \$123,843 \$80,291 \$277,538 \$99,748 \$216,605	\$351,395 \$107,216 \$ 90,217 \$ 52,163 \$123,843 \$ 80,291 \$132,839 \$ 99,748 \$216,605	\$ 30,431 \$ - \$ - \$ 49,818 \$ 19,100 \$190,433 \$ 51,053 \$166,817	\$182,911 \$138,320 \$ 94,051 \$ 52,570 \$ 74,425 \$ 64,899 \$249,620 \$ 61,604 \$ 62,669	\$355,379 \$138,320 \$ 94,051 \$ 52,570 \$124,243 \$ 83,999 \$295,354 \$112,657 \$229,486	\$107,889 \$ 94,051 \$ 52,570 \$124,243 \$ 83,999 \$150,655 \$112,657 \$229,486	\$ 31,104 \$ 3,834 \$ 407 \$ 50,218 \$ 22,808 \$ 22,808 \$ 208,249 \$ 63,962 \$ 179,698	\$351,395 \$137,647 \$90,217 \$52,163 \$123,843 \$80,291 \$277,538 \$99,748 \$216,605	\$355,379 \$138,320 \$ 94,051 \$ 52,570 \$124,243 \$ 83,999 \$295,354 \$112,657 \$229,486	
Old Hospital, Building 1 Old Hospital, Building 2C, Admin + basement fitness center Old Hospital, Building 2D Old Hospital, Building 3A, Floors 1&2 admin, Floor 3 renovation Old Hospital, Building 3B, Admin + 1st floor clinic Old Hospital, Building 4 Admin plus food service Old Hospital, Building 5 Old Hospital, Building 80, Admin/Control Room/Computers Old Hospital, Building 81 phones	\$107,889 \$94,051 \$52,570 \$74,425 \$64,899 \$104,921 \$61,604 \$62,669 \$7,178	\$355,379 \$107,889 \$94,051 \$52,570 \$124,243 \$83,999 \$150,655 \$112,657 \$229,486 \$29,090	\$ 3,984 \$ 31,104 \$ 3,834 \$ 407 \$ 400 \$ 3,708 \$162,515 \$ 12,909 \$ 12,881 \$ 2,128	\$176,452 \$31,104 \$3,834 \$407 \$50,218 \$22,808 \$208,249 \$63,962 \$179,698 \$24,040	\$ 673 \$ 3,834 \$ 407 \$ 50,218 \$ 22,808 \$ 63,550 \$ 63,962 \$179,698 \$ 22,038	\$178,927 \$137,647 \$ 90,217 \$ 52,163 \$ 74,025 \$ 61,191 \$231,804 \$ 48,695 \$ 49,788 \$ 9,054	\$351,395 \$137,647 \$90,217 \$52,163 \$123,843 \$80,291 \$277,538 \$99,748 \$216,605 \$30,966	\$351,395 \$107,216 \$90,217 \$52,163 \$123,843 \$80,291 \$132,839 \$99,748 \$216,605 \$28,964	\$ 30,431 \$ - \$ - \$ 49,818 \$ 19,100 \$190,433 \$ 51,053 \$166,817 \$ 23,914	\$182,911 \$138,320 \$94,051 \$52,570 \$74,425 \$64,899 \$249,620 \$61,604 \$62,669 \$9,180	\$355,379 \$138,320 \$94,051 \$52,570 \$124,243 \$83,999 \$295,354 \$112,657 \$229,486 \$31,092	\$107,889 \$ 94,051 \$ 52,570 \$124,243 \$ 83,999 \$150,655 \$112,657 \$229,486 \$ 29,090	\$ 31,104 \$ 3,834 \$ 407 \$ 50,218 \$ 22,808 \$ 208,249 \$ 63,962 \$ 179,698 \$ 24,040	\$351,395 \$137,647 \$90,217 \$52,163 \$123,843 \$80,291 \$277,538 \$99,748 \$216,605 \$30,966	\$355,379 \$138,320 \$ 94,051 \$ 52,570 \$124,243 \$ 83,999 \$295,354 \$112,657 \$229,486 \$ 31,092	
Old Hospital, Building 1 Old Hospital, Building 2C, Admin + basement fitness center Old Hospital, Building 2D Old Hospital, Building 3A, Floors 1&2 admin, Floor 3 renovation Old Hospital, Building 3B, Admin + 1st floor clinic Old Hospital, Building 4 Admin plus food service Old Hospital, Building 80, Admin/Control Room/Computers Old Hospital, Building 81 phones Old Hospital, Building 1A, 1B, 2AA, 3AA	\$107,889 \$94,051 \$52,570 \$74,425 \$64,899 \$104,921 \$61,604 \$62,669 \$7,178 \$72,701	\$355,379 \$107,889 \$ 94,051 \$ 52,570 \$124,243 \$ 83,999 \$150,655 \$112,657 \$229,486 \$ 29,090 \$ 72,701	\$ 3,984 \$ 31,104 \$ 3,834 \$ 407 \$ 400 \$ 3,708 \$162,515 \$ 12,909 \$ 12,881 \$ 2,128 \$ 562	\$176,452 \$ 31,104 \$ 3,834 \$ 407 \$ 50,218 \$ 22,808 \$ 208,249 \$ 63,962 \$ 179,698 \$ 24,040 \$ 562	\$ 673 \$ 3,834 \$ 407 \$ 50,218 \$ 22,808 \$ 63,550 \$ 63,962 \$ 179,698 \$ 22,038 \$ 562	\$178,927 \$137,647 \$ 90,217 \$ 52,163 \$ 74,025 \$ 61,191 \$231,804 \$ 48,695 \$ 49,788 \$ 9,054 \$ 72,139	\$351,395 \$137,647 \$ 90,217 \$ 52,163 \$123,843 \$ 80,291 \$277,538 \$ 99,748 \$216,605 \$ 30,966 \$ 72,139	\$351,395 \$107,216 \$ 90,217 \$ 52,163 \$123,843 \$ 80,291 \$132,839 \$ 99,748 \$216,605 \$ 28,964 \$ 72,139	\$ 30,431 \$ - \$ - \$ 49,818 \$ 19,100 \$190,433 \$ 51,053 \$166,817 \$ 23,914 \$ -	\$182,911 \$138,320 \$ 94,051 \$ 52,570 \$ 74,425 \$ 64,899 \$249,620 \$ 61,604 \$ 62,669 \$ 9,180 \$ 72,701	\$355,379 \$138,320 \$ 94,051 \$ 52,570 \$124,243 \$ 83,999 \$295,354 \$112,657 \$229,486 \$ 31,092 \$ 72,701	\$107,889 \$ 94,051 \$ 52,570 \$124,243 \$ 83,999 \$150,655 \$112,657 \$229,486 \$ 29,090 \$ 72,701	\$ 31,104 \$ 3,834 \$ 407 \$ 50,218 \$ 22,808 \$ 22,808 \$ 22,808 \$ 63,962 \$ 179,698 \$ 24,040 \$ 562	\$351,395 \$137,647 \$ 90,217 \$ 52,163 \$123,843 \$ 80,291 \$277,538 \$ 99,748 \$216,605 \$ 30,966 \$ 72,139	\$355,379 \$138,320 \$ 94,051 \$ 52,570 \$124,243 \$ 83,999 \$295,354 \$112,657 \$229,486 \$ 31,092 \$ 72,701	
Old Hospital, Building 1 Old Hospital, Building 2C, Admin + basement fitness center Old Hospital, Building 2D Old Hospital, Building 3A, Floors 1&2 admin, Floor 3 renovation Old Hospital, Building 3B, Admin + 1st floor clinic Old Hospital, Building 4Admin plus food service Old Hospital, Building 80, Admin/Control Room/Computers Old Hospital, Building 81 phones Old Hospital, Building 81, 7AA, 3AA Bidg 200 PACOM Center, 70, 705	\$ 107,889 \$ 94,051 \$ 52,570 \$ 74,425 \$ 64,899 \$104,921 \$ 61,604 \$ 62,669 \$ 7,178 \$ 72,701 \$ 512,693 \$ 260,319 \$ 260,617	\$355,379 \$107,889 \$ 94,051 \$ 52,570 \$124,243 \$ 83,999 \$150,655 \$112,657 \$229,486 \$ 29,090 \$ 72,701 \$512,693	\$ 3,984 \$ 31,104 \$ 3,834 \$ 407 \$ 400 \$ 3,708 \$162,515 \$ 12,909 \$ 12,881 \$ 2,128 \$ 562 \$ 63,324	\$176,452 \$ 31,104 \$ 3,834 \$ 407 \$ 50,218 \$ 22,808 \$208,249 \$ 63,962 \$179,698 \$ 24,040 \$ 562 \$ 63,324	\$ 673 \$ 3,834 \$ 407 \$ 50,218 \$ 22,808 \$ 63,550 \$ 63,952 \$ 179,698 \$ 22,038 \$ 562 \$ 980	\$178,927 \$137,647 \$ 90,217 \$ 52,163 \$ 74,025 \$ 61,191 \$231,804 \$ 49,788 \$ 9,054 \$ 72,139 \$574,057 \$ 5,591 \$ 26,167	\$351,395 \$137,647 \$ 90,217 \$ 52,163 \$ 123,843 \$ 80,291 \$277,538 \$ 99,748 \$ 2216,605 \$ 30,966 \$ 72,139 \$574,057	\$351,395 \$107,216 \$ 90,217 \$ 52,163 \$ 123,843 \$ 80,291 \$ 132,839 \$ 99,748 \$ 2216,605 \$ 28,964 \$ 72,139 \$ 511,713	\$ 30,431 \$ - \$ 49,818 \$ 19,100 \$190,433 \$ 51,053 \$166,817 \$ 23,914 \$ - \$ 62,344	\$182,911 \$138,320 \$ 94,051 \$ 52,570 \$ 74,425 \$ 64,899 \$249,620 \$ 61,604 \$ 62,669 \$ 9,180 \$ 77,701 \$575,037 \$562,619 \$ 260,619	\$355,379 \$138,320 \$ 94,051 \$ 52,570 \$124,243 \$ 83,999 \$295,354 \$112,657 \$229,486 \$ 31,092 \$ 72,701 \$575,037 \$562,6319 \$ 260,617	\$107,889 \$ 94,051 \$ 52,570 \$124,243 \$ 83,999 \$150,655 \$112,657 \$229,486 \$ 29,090 \$ 72,701 \$512,693	\$ 31,104 \$ 3,834 \$ 407 \$ 50,218 \$ 22,808 \$ 22,808 \$ 22,808 \$ 22,808 \$ 22,808 \$ 22,808 \$ 22,908 \$ 3,962 \$ 179,698 \$ 24,040 \$ 562 \$ 63,324	\$351,395 \$137,647 \$ 90,217 \$ 52,163 \$123,843 \$ 80,291 \$277,538 \$ 99,748 \$216,605 \$ 30,966 \$ 72,139 \$574,057 \$ 5,591 \$ 26,167	\$355,379 \$138,320 \$ 94,051 \$ 52,570 \$124,243 \$ 83,999 \$295,354 \$112,657 \$229,486 \$ 31,092 \$ 72,701 \$575,037	
Old Hospital, Building 1 Old Hospital, Building 2C, Admin + basement fitness center Old Hospital, Building 2D Old Hospital, Building 3A, Floors 1&2 admin, Floor 3 renovation Old Hospital, Building 3B, Admin + 1st floor clinic Old Hospital, Building 4 Admin plus food service Old Hospital, Building 8, Admin/Control Room/Computers Old Hospital, Building 81 phones Old Hospital, Building 14, 1B, 2AA, 3AA Bldg 700 PACOM Center, 701, 705 Darracks complex (401-404)	\$ 107,889 \$ 94,051 \$ 52,570 \$ 74,425 \$ 64,899 \$104,921 \$ 61,604 \$ 62,669 \$ 7,178 \$ 72,701 \$\$12,693 \$260,319 \$ 260,617 \$ 621 \$ 621	\$355,379 \$107,889 \$ 94,051 \$ 52,570 \$124,243 \$ 83,999 \$150,655 \$112,657 \$229,486 \$ 29,090 \$ 72,701 \$512,693 \$ 260,319	\$ 3,984 \$ 31,104 \$ 3,834 \$ 407 \$ 400 \$ 3,708 \$162,515 \$ 12,909 \$ 12,881 \$ 2,128 \$ 562 \$ 63,324 \$ 254,728	\$176,452 \$ 31,104 \$ 3,834 \$ 407 \$ 50,218 \$ 22,808 \$ 228,249 \$ 63,962 \$ 179,698 \$ 24,040 \$ 562 \$ 63,324 \$ 254,728	\$ 673 \$ 3,834 \$ 407 \$ 50,218 \$ 22,808 \$ 63,550 \$ 63,962 \$179,698 \$ 22,038 \$ 502,38 \$ 5224,728	\$178,927 \$137,647 \$ 90,217 \$ 52,163 \$ 74,025 \$ 61,191 \$231,804 \$ 48,695 \$ 9,054 \$ 9,054 \$ 72,139 \$ 574,057 \$ 5,591	\$351,395 \$137,647 \$ 90,217 \$ 52,163 \$ 123,843 \$ 80,291 \$277,538 \$ 99,748 \$ 216,605 \$ 30,966 \$ 30,966 \$ 30,966 \$ 30,957 \$ 57,139	\$351,395 \$107,216 \$ 90,217 \$ 52,163 \$123,843 \$ 80,291 \$132,839 \$ 99,748 \$216,605 \$ 28,964 \$ 72,139 \$ 572,139 \$ 511,713 \$ 5,591	\$ 30,431 \$ - \$ 49,818 \$ 19,100 \$ 190,433 \$ 51,053 \$ 166,817 \$ 23,914 \$ - \$ 62,344 \$ -	\$182,911 \$138,320 \$ 94,051 \$ 52,570 \$ 74,425 \$ 64,899 \$ 5249,620 \$ 61,604 \$ 62,669 \$ 9,180 \$ 72,701 \$ 575,037 \$ 26,057 \$ 26,057 \$ 62,162	\$355,379 \$138,320 \$ 94,051 \$ 52,570 \$124,243 \$ 83,999 \$295,354 \$112,657 \$229,486 \$ 31,092 \$ 72,701 \$ 575,037 \$260,319	\$107,889 \$94,051 \$52,570 \$124,243 \$83,999 \$150,655 \$112,657 \$229,486 \$29,090 \$72,701 \$512,693 \$260,167 \$261,67 \$621	\$ 31,104 \$ 3,834 \$ 407 \$ 50,218 \$ 22,808 \$ 22,808 \$ 22,808 \$ 63,962 \$ 179,698 \$ 24,040 \$ 562 \$ 63,324 \$ 254,728 \$ - \$ -	\$351,395 \$137,647 \$ 90,217 \$ 52,163 \$123,843 \$ 80,291 \$277,538 \$ 99,748 \$216,605 \$ 30,966 \$ 30,966 \$ 72,139 \$574,057 \$ 5,591	\$355,379 \$138,320 \$ 94,051 \$ 52,570 \$124,243 \$ 83,999 \$295,354 \$112,657 \$229,486 \$ 31,092 \$ 72,701 \$ 575,037 \$260,319	
Old Hospital, Building 1 Old Hospital, Building 2C, Admin + basement fitness center Old Hospital, Building 2D Old Hospital, Building 3A, Floors 1&2 admin, Floor 3 renovation Old Hospital, Building 3B, Admin + 1st floor clinic Old Hospital, Building 4 Admin plus food service Old Hospital, Building 80, Admin/Control Room/Computers Old Hospital, Building 8D, phones Old Hospital, Building 5 J, 1B, 2AA, 3AA Bildg 700 PACOM Center, 701, 705 barracks complex (Aut-Mol) Maintenance 8600	\$ 107,889 \$ 94,051 \$ 52,570 \$ 74,425 \$ 64,899 \$104,921 \$ 61,604 \$ 62,669 \$ 7,178 \$ 72,701 \$ 512,693 \$ 260,319 \$ 260,617	\$355,379 \$107,889 \$ 94,051 \$ 52,570 \$124,243 \$ 83,999 \$150,655 \$112,657 \$229,486 \$ 29,090 \$ 72,701 \$512,693 \$526,319 \$ 26,167	\$ 3,984 \$ 31,104 \$ 3,834 \$ 4007 \$ 4007 \$ 4007 \$ 4007 \$ 12,881 \$ 2,128 \$ 5627 \$ 63,324 \$ 5254,728 \$ -	\$176,452 \$ 31,104 \$ 3,834 \$ 407 \$ 50,218 \$ 22,808 \$ 22,808 \$ 20,8249 \$ 63,962 \$ 179,698 \$ 24,040 \$ 562 \$ 63,324 \$ 5254,728 \$ -	\$ 673 \$ 3,834 \$ 407 \$ 50,218 \$ 22,808 \$ 63,550 \$ 63,962 \$ 179,698 \$ 22,038 \$ 562 \$ 980 \$ 2980 \$ 2980 \$ 2980 \$ 980 \$ 9800 \$ 9800 \$ 9800 \$ 9800 \$ 9800 \$ 9800 \$ 9800	\$178,927 \$137,647 \$ 90,217 \$ 52,163 \$ 74,025 \$ 61,191 \$231,804 \$ 49,788 \$ 9,054 \$ 72,139 \$574,057 \$ 5,591 \$ 26,167	\$351,395 \$137,647 \$ 90,217 \$ 52,163 \$123,843 \$ 80,291 \$277,538 \$ 99,748 \$216,605 \$ 30,966 \$ 72,139 \$554,057 \$ 5,591 \$ 26,167	\$351,395 \$107,216 \$ 90,217 \$ 52,163 \$ 123,843 \$ 80,291 \$132,839 \$ 99,748 \$216,605 \$ 28,964 \$ 72,139 \$511,713 \$ 5,5591 \$ 26,167	\$ 30,431 \$ - \$ - \$ 49,818 \$ 19,100 \$ 190,433 \$ 51,053 \$ 166,817 \$ 23,914 \$ - \$ 62,344 \$ - \$ -	\$182,911 \$138,320 \$ 94,051 \$ 52,570 \$ 74,425 \$ 64,899 \$249,620 \$ 61,604 \$ 62,669 \$ 9,180 \$ 77,701 \$575,037 \$5260,319 \$ 260,667	\$355,379 \$138,320 \$ 94,051 \$ 52,570 \$124,243 \$ 83,999 \$295,354 \$112,657 \$229,486 \$ 31,092 \$ 72,701 \$575,037 \$562,637 \$ 260,319 \$ \$ 26,167	\$107,889 \$94,051 \$52,570 \$124,243 \$83,999 \$150,655 \$112,657 \$229,486 \$29,090 \$72,701 \$512,693 \$260,319 \$26,167	\$ 31,104 \$ 3,834 \$ 407 \$ 50,218 \$ 22,808 \$ 22,808 \$ 22,808 \$ 22,808 \$ 22,808 \$ 22,808 \$ 22,808 \$ 22,808 \$ 22,808 \$ 24,040 \$ 562 \$ 63,324 \$ 254,728 \$ - \$ - \$ 112	\$351,395 \$137,647 \$ 90,217 \$ 52,163 \$123,843 \$ 80,291 \$277,538 \$ 99,748 \$216,605 \$ 30,966 \$ 72,139 \$574,057 \$ 5,591 \$ 26,167	\$355,379 \$138,320 \$ 94,051 \$ 52,570 \$124,243 \$ 83,999 \$295,354 \$112,657 \$229,486 \$ 31,092 \$ 72,701 \$575,037 \$526,319 \$ 26,167	
Old Hospital, Building 1 Old Hospital, Building 2C, Admin + basement fitness center Old Hospital, Building 2D, Aldina Admin, Floor 3 renovation Old Hospital, Building 3B, Admin + 1st floor clinic Old Hospital, Building 4Admin plus food service Old Hospital, Building 8D, Admin/Control Room/Computers Old Hospital, Building SI phones Old Hospital, Building SI phones Old Hospital, Building SI, 1B, 2AA, 3AA Bidg 700 PACOM Center, 70, 705 Barracks complex (401-404) Maintenance B600 UPS Building 602	\$ 107,889 \$ 94,051 \$ 52,570 \$ 74,425 \$ 64,899 \$104,921 \$ 61,604 \$ 62,669 \$ 7,178 \$ 72,701 \$\$12,693 \$260,319 \$ 260,617 \$ 621 \$ 621	\$355,379 \$107,889 \$ 94,051 \$ 52,570 \$124,243 \$ 83,999 \$150,655 \$112,657 \$229,486 \$ 29,090 \$ 72,701 \$512,693 \$26,167 \$ 26,167 \$ 621	\$ 3,984 \$ 31,104 \$ 3,834 \$ 407 \$ 400 \$ 3,708 \$ 12,909 \$ 12,881 \$ 2,128 \$ 562 \$ 12,909 \$ 12,881 \$ 2,128 \$ 562 \$ 5,324 \$ 562 \$ 5,324 \$ 5,42,728 \$ - \$ -	\$176,452 \$31,104 \$3,834 \$407 \$50,218 \$22,808 \$208,249 \$63,962 \$179,698 \$24,040 \$562 \$63,324 \$254,728 \$- \$-	\$ 673 \$ 3,834 \$ 407 \$ 50,218 \$ 22,808 \$ 63,550 \$ 63,962 \$ 179,698 \$ 22,038 \$ 562 \$ 980 \$ 254,728 \$ - \$ -	\$178,927 \$137,647 \$ 90,217 \$ 52,163 \$ 74,025 \$ 61,191 \$231,804 \$ 48,695 \$ 49,788 \$ 9,054 \$ 72,139 \$574,057 \$ 5,591 \$ 5,591 \$ 26,167 \$ 26,167	\$351,395 \$137,647 \$ 90,217 \$ 52,163 \$123,843 \$ 80,291 \$277,538 \$ 99,748 \$ 29,748 \$ 216,605 \$ 30,966 \$ 72,139 \$574,057 \$ 5,591 \$ 26,167 \$ 621	\$351,395 \$107,216 \$ 90,217 \$ 52,163 \$ 123,843 \$ 80,291 \$ 132,839 \$ 99,748 \$ 216,605 \$ 28,964 \$ 72,139 \$ 511,713 \$ 5,591 \$ 26,167 \$ 26,167 \$ 621	\$ 30,431 \$ - \$ - \$ 49,818 \$ 19,100 \$190,433 \$ 51,053 \$166,817 \$ 23,914 \$ - \$ 6,2344 \$ - \$ - \$ -	\$182,911 \$138,320 \$ 94,051 \$ 52,570 \$ 74,425 \$ 64,899 \$ 5249,620 \$ 61,604 \$ 62,669 \$ 9,180 \$ 72,701 \$ 575,037 \$ 260,167 \$ 26,167 \$ 621	\$355,379 \$138,320 \$ 94,051 \$ 52,570 \$124,243 \$ 83,999 \$2295,334 \$112,657 \$229,486 \$ 31,092 \$ 72,701 \$575,037 \$260,319 \$ 26,167 \$ 621	\$107,889 \$94,051 \$52,570 \$124,243 \$83,999 \$150,655 \$112,657 \$229,486 \$29,090 \$72,701 \$512,693 \$260,319 \$260,319 \$26,167 \$621	\$ 31,104 \$ 3,834 \$ 407 \$ 50,218 \$ 22,808 \$ 22,808 \$ 22,808 \$ 63,962 \$ 179,698 \$ 24,040 \$ 562 \$ 63,324 \$ 254,728 \$ - \$ -	\$351,395 \$137,647 \$ 90,217 \$ 52,163 \$123,843 \$ 80,291 \$277,538 \$ 99,748 \$ 297,748 \$ 277,538 \$ 99,748 \$ 277,539 \$ 30,966 \$ 72,139 \$574,057 \$ 5,591 \$ 5,591 \$ 26,167 \$ 621	\$355,379 \$138,320 \$ 94,051 \$ 52,570 \$124,243 \$ 83,999 \$295,354 \$112,657 \$229,486 \$ 31,092 \$ 72,701 \$ 575,037 \$ 260,319 \$ 26,167 \$ 621	
Old Hospital, Building 1 Old Hospital, Building 2C, Admin + basement fitness center Old Hospital, Building 2D Old Hospital, Building 3A, Floors 1&2 admin, Floor 3 renovation Old Hospital, Building 3B, Admin + 1st floor clinic Old Hospital, Building 4 Admin plus food service Old Hospital, Building 8D, Admin/Control Room/Computers Old Hospital, Building 81 phones Old Hospital, Building 81 phones Old Hospital, Building 1A, 1B, 2AA, 3AA Bldg 700 PACOM Center, 701, 705 Dearacks complex (401-404) Maintenance B600 UPS Building 602 Fire Station B612	\$ 07,889 \$ 94,051 \$ 52,570 \$ 74,425 \$ 64,899 \$104,921 \$ 61,604 \$ 62,669 \$ 7,178 \$ 72,701 \$ 512,693 \$ 260,619 \$ 26,167 \$ 62,167 \$ 62,167 \$ 573	\$355,379 \$107,889 \$ 94,051 \$ 52,570 \$ 124,243 \$ 83,995 \$ 150,655 \$ 112,657 \$ 229,486 \$ 29,090 \$ 72,701 \$ 512,693 \$ 260,319 \$ 260,617 \$ 621 \$ 733	\$ 3,984 \$ 31,104 \$ 3,834 \$ 407 \$ 400 \$ 3,834 \$ 407 \$ 400 \$ 3,834 \$ 407 \$ 12,881 \$ 2,128 \$ 562 \$ 63,324 \$ 554,728 \$ - \$ - \$ 112	\$176,452 \$ 31,104 \$ 3,834 \$ 407 \$ 50,218 \$ 22,808 \$ 22,808 \$ 63,962 \$ 54,969 \$ 24,040 \$ 562 \$ 63,324 \$ 524,728 \$ - \$ 5 \$ 112	\$ 673 \$ 3,834 \$ 407 \$ 50,218 \$ 22,808 \$ 63,550 \$ 63,962 \$ 179,698 \$ 22,038 \$ 562 \$ 980 \$ 2254,728 \$ - \$ 112	\$178,927 \$137,647 \$90,217 \$52,163 \$74,025 \$61,191 \$231,804 \$48,695 \$49,788 \$9,054 \$72,139 \$574,057 \$5,591 \$26,167 \$621 \$621	\$351,395 \$137,647 \$ 90,217 \$ 52,163 \$ 123,843 \$ 80,291 \$277,538 \$ 99,748 \$ 99,748 \$ 216,605 \$ 30,966 \$ 30,966 \$ 30,966 \$ 30,966 \$ 30,966 \$ 572,139 \$ 574,057 \$ 5,591 \$ 26,167 \$ 621	\$351,395 \$107,216 \$ 90,217 \$ 52,163 \$123,843 \$ 80,291 \$132,889 \$ 99,748 \$216,605 \$ 28,964 \$ 72,139 \$ 511,713 \$ 5,591 \$ 26,167 \$ 621	\$ 30,431 \$ - \$ - \$ 49,818 \$ 19,100 \$190,433 \$ 51,053 \$166,817 \$ 23,914 \$ - \$ 62,344 \$ - \$ 62,344 \$ - \$ 5 - \$ 62,344 \$ - \$ - \$ 5 - \$ - \$ - \$ - \$ - \$ - \$ - \$ - \$	\$182,911 \$138,320 \$ 94,051 \$ 52,570 \$ 74,425 \$ 64,899 \$ 5249,620 \$ 61,604 \$ 62,669 \$ 9,180 \$ 72,701 \$ 575,037 \$ 2260,319 \$ 26,167 \$ 621,15 \$ 723	\$355,379 \$138,320 \$94,051 \$52,570 \$124,243 \$3,999 \$2295,354 \$112,657 \$2294,486 \$31,092 \$229,486 \$31,092 \$72,701 \$575,037 \$260,319 \$26,617 \$6,617 \$6,617 \$26,733	\$107,889 \$94,051 \$52,570 \$124,243 \$83,999 \$150,655 \$112,657 \$112,657 \$229,486 \$29,090 \$72,701 \$512,693 \$260,319 \$260,319 \$26,167 \$27,73	\$ 31,104 \$ 3,834 \$ 407 \$ 50,218 \$ 22,808 \$ 22,808 \$ 22,808 \$ 22,808 \$ 22,808 \$ 22,808 \$ 22,808 \$ 22,808 \$ 22,808 \$ 24,040 \$ 562 \$ 63,324 \$ 254,728 \$ - \$ - \$ 112	\$351,395 \$137,647 \$ 90,217 \$ 52,163 \$123,843 \$ 80,291 \$277,538 \$ 99,748 \$ 20,966 \$ 30,966 \$ 30,966 \$ 30,966 \$ 72,139 \$574,057 \$ 5,591 \$ 26,167 \$ 621	\$355,379 \$138,320 \$94,051 \$52,570 \$124,243 \$83,999 \$295,334 \$112,657 \$229,486 \$31,092 \$72,701 \$575,037 \$260,319 \$26,6167 \$621 \$733	
Old Hospital, Building 1 Old Hospital, Building 2C, Admin + basement fitness center Old Hospital, Building 2D Old Hospital, Building 3A, Floors 1&2 admin, Floor 3 renovation Old Hospital, Building 3B, Admin + 1st floor clinic Old Hospital, Building 4 Admin plus food service Old Hospital, Building 80, Admin/Control Room/Computers Old Hospital, Building 81, hones Old Hospital, Building 51, 1B, 2AA, 3AA Bidg 700 PACOM Center, 701, 705 barracks complex (401-404) Maintenance 8600 UPS Building 602 Fire Station B612 Everything else	\$ 107,889 \$ 94,051 \$ 52,570 \$ 74,425 \$ 64,899 \$ 104,921 \$ 61,604 \$ 62,669 \$ 7,178 \$ 72,701 \$ 512,693 \$ 260,119 \$ 260,119 \$ 260,617 \$ 526,017 \$ 3,106	\$355,379 \$107,889 \$ 94,051 \$ 52,570 \$124,243 \$ 83,999 \$150,655 \$112,657 \$229,486 \$ 29,090 \$ 72,701 \$512,693 \$260,319 \$ 26,167 \$ 621 \$ 733 \$ 3,106	\$ 3,984 \$ 31,104 \$ 3,834 \$ 407 \$ 400 \$ 3,708 \$162,515 \$ 12,909 \$ 12,881 \$ 2,128 \$ 562 \$ 63,324 \$ 254,728 \$ - \$ - \$ 12 \$ 59,364	\$176,452 \$ 31,104 \$ 3,834 \$ 407 \$ 50,218 \$ 22,808 \$ 22,808 \$ 22,808 \$ 22,808 \$ 22,808 \$ 22,808 \$ 22,808 \$ 22,808 \$ 24,040 \$ 562 \$ 63,324 \$ 5254,728 \$ - \$ - \$ - \$ 5,53,64	\$ 673 \$ 3,834 \$ 407 \$ 50,218 \$ 22,808 \$ 63,550 \$ 63,562 \$ 5980 \$ 220,38 \$ 552 \$ 5980 \$ 2254,728 \$ - \$ - \$ - \$ 1-2 \$ - \$ -	\$178,927 \$137,647 \$ 90,217 \$ 52,163 \$ 74,025 \$ 61,191 \$231,804 \$ 48,695 \$ 49,788 \$ 9,054 \$ 77,139 \$574,057 \$ 5,591 \$ 26,167 \$ 621 \$ 621 \$ 621	\$351,395 \$137,647 \$ 90,217 \$ 52,163 \$123,843 \$ 80,291 \$277,538 \$ 99,748 \$216,605 \$ 30,966 \$ 72,139 \$574,057 \$ 5,591 \$ 26,167 \$ 621 \$ 621 \$ 622	\$351,395 \$107,216 \$ 90,217 \$ 52,163 \$123,843 \$ 80,291 \$132,839 \$ 99,748 \$216,605 \$ 28,964 \$ 72,139 \$51,713 \$ 5,591 \$ 26,167 \$ 621 \$ 621 \$ 3,106	\$ 30,431 \$ - \$ 49,818 \$ 19,100 \$ 19,003 \$ 51,053 \$ 166,817 \$ 22,914 \$ - \$ 62,344 \$ - \$ 5 62,344 \$ - \$ 5 - \$	\$182,911 \$138,320 \$ 94,051 \$ 52,570 \$ 74,425 \$ 64,899 \$249,620 \$ 61,604 \$ 62,669 \$ 9,180 \$ 72,701 \$ 72,701 \$ 525,0,319 \$ 2260,319 \$ 2260,319 \$ 26,167 \$ 621 \$ 73,3 \$ 62,470	\$355,379 \$138,320 \$ 94,051 \$ 52,570 \$124,243 \$ 83,999 \$295,354 \$112,657 \$ 229,486 \$ 31,092 \$ 72,701 \$ 572,701 \$ 572,703 \$ 260,319 \$ 260,617 \$ 621 \$ 733 \$ 733	\$107,889 \$94,051 \$52,570 \$124,243 \$83,999 \$150,655 \$112,657 \$229,486 \$29,090 \$72,701 \$512,653 \$2260,319 \$260,319 \$261,167 \$621 \$73,3106	\$ 31,104 \$ 3,834 \$ 407 \$ 50,218 \$ 22,808 \$ 22,808 \$ 22,808 \$ 23,802 \$ 63,962 \$ 563,24 \$ 563,24 \$ 563,24 \$ 562,4 \$ 562,4 \$ 562,4 \$ 562,4 \$ 562,4 \$ 563,24 \$ 563,264 \$ 563,264 \$ 563,264 \$	\$351,395 \$137,647 \$ 90,217 \$ 52,163 \$123,843 \$ 80,291 \$277,538 \$ 99,748 \$ 216,605 \$ 30,966 \$ 72,139 \$574,057 \$ 5,591 \$ 26,167 \$ 621 \$ 621 \$ 62,470	\$355,379 \$138,320 \$ 94,051 \$ 52,570 \$124,243 \$ 83,999 \$295,354 \$112,657 \$229,486 \$ 31,092 \$ 72,701 \$ 575,037 \$ 5260,319 \$ 26,167 \$ 621 \$ 733 \$ 62,470	
Old Hospital, Building 1 Old Hospital, Building 2C, Admin + basement fitness center Old Hospital, Building 2D Old Hospital, Building 3A, Floors 1&2 admin, Floor 3 renovation Old Hospital, Building 3B, Admin + 1st floor clinic Old Hospital, Building 3B, Admin + 1st floor clinic Old Hospital, Building 8D, Admin/Control Room/Computers Old Hospital, Building 51, http://www.computers Old Hospital, Building 50, http://www.computers Old Hospital, Building 50, http://www.computers Old Hospital, Building 50, http://www.computers	\$ 107,889 \$ 94,051 \$ 52,570 \$ 74,425 \$ 64,899 \$ 104,921 \$ 61,604 \$ 62,669 \$ 7,178 \$ 62,669 \$ 7,178 \$ 72,701 \$ 512,693 \$ 26,167 \$ 621 \$ 62,693 \$ 26,167 \$ 5 2,719 \$ 621 \$ 7,33 \$ 3,106 \$ 3,2106 \$ 3,2749	\$355,379 \$107,889 \$ 94,051 \$ 52,570 \$124,243 \$ 83,999 \$150,655 \$112,657 \$229,486 \$ 29,090 \$ 72,701 \$512,693 \$260,319 \$ 26,167 \$ 621 \$ 733 \$ 3,106 \$ 49,055	\$ 3,984 \$ 31,104 \$ 3,834 \$ 407 \$ 400 \$ 3,708 \$162,515 \$ 12,909 \$ 12,881 \$ 2,128 \$ 562 \$ 63,324 \$ 5254,728 \$ - \$ 12 \$ 59,364 \$ 123	\$176,452 \$ 31,104 \$ 3,834 \$ 407 \$ 50,218 \$ 22,808 \$ 22,808 \$ 22,808 \$ 22,808 \$ 22,808 \$ 22,808 \$ 22,808 \$ 22,808 \$ 24,040 \$ 562 \$ 63,324 \$ 5254,728 \$ - \$ - \$ - \$ 5,53,64	\$ 673 \$ 3,834 \$ 407 \$ 50,218 \$ 22,808 \$ 63,962 \$ 63,962 \$ 63,962 \$ 63,962 \$ 63,962 \$ 63,962 \$ 50,218 \$ 63,962 \$ 63,962 \$ 50,218 \$ 52,038 \$ 5,05 \$ 5,0	\$178,927 \$137,647 \$ 90,217 \$ 52,163 \$ 74,025 \$ 61,191 \$231,804 \$ 48,695 \$ 49,788 \$ 9,054 \$ 72,139 \$574,057 \$ 5,591 \$ 5,591 \$ 5,591 \$ 5,591 \$ 62,170 \$ 621 \$ 621 \$ 62,120 \$ 62,420 \$ 5,6240 \$ 5,6240 \$ 5,6240 \$ 5,6240 \$ 62,626 \$ 62,627 \$ 62,626 \$ 62,627 \$ 62,	\$351,395 \$137,647 \$ 90,217 \$ 52,163 \$123,843 \$ 80,291 \$277,538 \$ 99,748 \$216,605 \$ 30,966 \$ 72,139 \$574,057 \$ 26,167 \$ 621 \$ 62,170 \$ 62,470 \$ 62,470 \$ 48,932	\$351,395 \$107,216 \$ 90,217 \$ 52,163 \$ 123,843 \$ 80,291 \$ 132,839 \$ 99,748 \$ 28,964 \$ 72,139 \$ 511,713 \$ 5,591 \$ 26,167 \$ 621 \$ 621 \$ 3,106 \$ 48,932	\$ 30,431 \$ - \$ 49,818 \$ 19,100 \$ 190,433 \$ 51,053 \$ 166,817 \$ 23,914 \$ - \$ 62,344 \$ - \$ 5 - \$ 19,100 \$ 190,433 \$ 51,053 \$ 19,100 \$ 51,053 \$ 19,201 \$ 51,053 \$ 50,054 \$ 50,054 \$ 50,056 \$ 50	\$182,911 \$138,320 \$ 94,051 \$ 52,570 \$ 74,425 \$ 64,899 \$ 249,620 \$ 61,604 \$ 62,669 \$ 9,180 \$ 72,701 \$ 575,037 \$ 260,319 \$ 26,167 \$ 621 \$ 733 \$ 62,470 \$ 2,749	\$355,379 \$138,320 \$ 94,051 \$ 52,570 \$124,243 \$ 83,999 \$295,354 \$112,657 \$229,486 \$ 31,092 \$ 72,701 \$ 575,037 \$ 26,167 \$ 621 \$ 26,167 \$ 62,470 \$ 49,055	\$107,889 \$94,051 \$52,570 \$124,243 \$83,999 \$150,655 \$112,657 \$229,486 \$29,090 \$72,701 \$512,693 \$26,167 \$621 \$733 \$3,106 \$3,107 \$3,106 \$3,106 \$3,106 \$3,106 \$3,106 \$3,106 \$3,106 \$3,106 \$3,106 \$3,106 \$3,107 \$3,106 \$3,106 \$3,106 \$3,106 \$3,106 \$3,106 \$3,107 \$3,106 \$3	\$ 31,104 \$ 3,834 \$ 407 \$ 50,218 \$ 22,082 \$ 22,082 \$ 22,082 \$ 22,082 \$ 24,040 \$ 562 \$ 63,324 \$ 24,040 \$ 562 \$ 63,324 \$ 252,4728 \$ - \$ - \$ - \$ 112 \$ 59,364 \$ 46,429	\$351,395 \$137,647 \$ 90,217 \$ 52,163 \$ 123,843 \$ 80,291 \$277,538 \$ 99,748 \$ 221,6605 \$ 30,966 \$ 72,139 \$574,057 \$ 5,591 \$ 26,167 \$ 621 \$ 624,932 \$ 62,470 \$ \$ 62,470 \$ \$ 48,932	\$355,379 \$138,320 \$ 94,051 \$ 52,570 \$124,243 \$ 83,999 \$295,354 \$112,657 \$ 229,486 \$ 31,092 \$ 72,701 \$ 272,701 \$ 260,319 \$ 26,167 \$ 621 \$ 733 \$ 62,470 \$ 49,055	

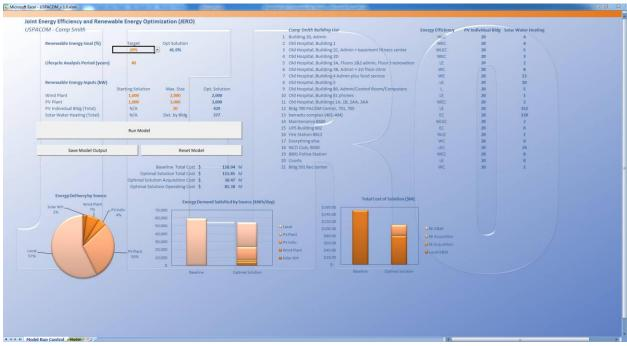
Appendix G. DOE Summary



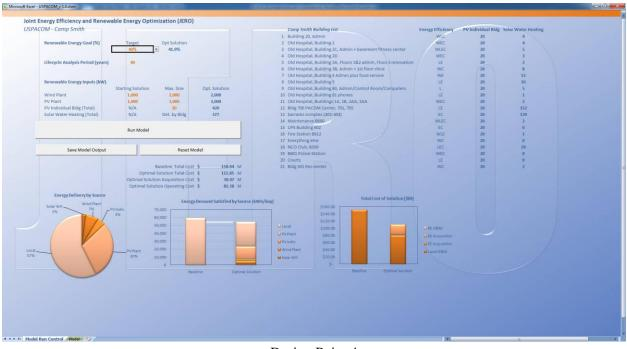
This appendix contains JERO screen shots for the DOE results provided in Section 5, Table 5.1.

Design Point 1

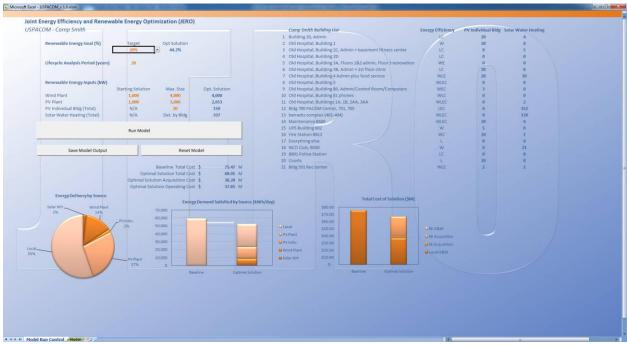




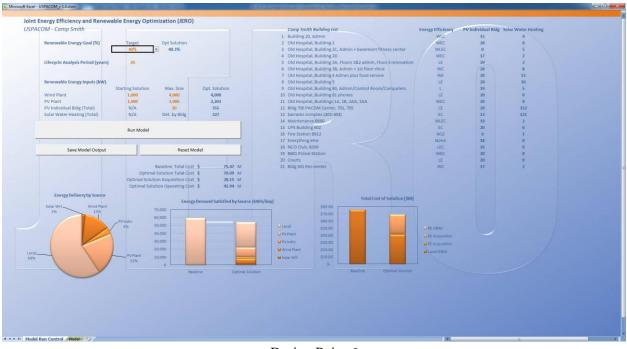
Design Point 3



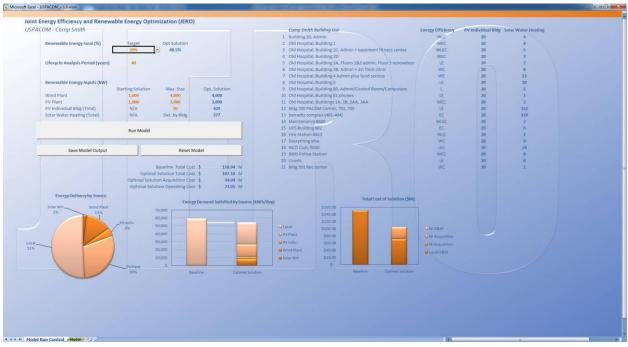
Design Point 4



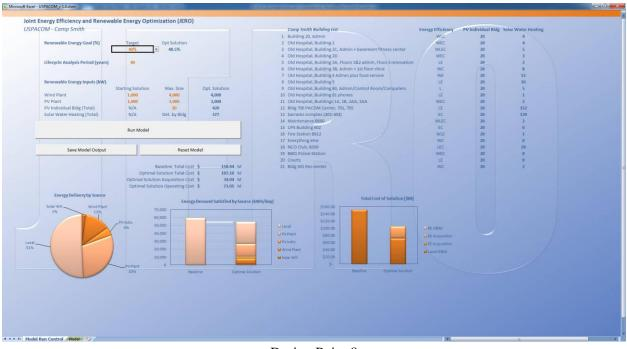
Design Point 5



Design Point 6







Design Point 8

Energy Conversions							
	British Thermal Unit	Foot- pounds	Joules	calories	Kilo- calories	Kilowatt- hours	
1 British Thermal Unit	1	777.9	1055	252.0	0.252	2.93x10 ⁻⁴	
1 Foot-pound	0.001285	1	1.356	0.3238	3.238x10 ⁻⁴	3.766x10 ⁻ 7	
1 joule	9.481x10 ⁻⁴	0.7376	1	0.2388	2.388x10 ⁻⁴	2.778x10 ⁻ 7	
1 calorie	0.003969	3.088	4.187	1	0.001	1.163x10 ⁻ 6	
1 kilocalorie	3.969	3088	4187	1000	1	0.001163	
1 kilowatt hour	3413	2.655x10 ⁶	3.6x10 ⁶	8.598x10 ⁵	859.8	1	

Appendix H. Energy Conversion Factors

Table adapted from "ELEMENTS OF PHYSICS 5/E. by SHORTLEY/WILLIAMS, 1971. Adapted by permission of Prentice-Hall, Inc., Upper Saddle River, N.J.

Appendix I. Summary of Renewable Energy Goals

Origin	Туре	Goal/Requirement/Preference	Notes	
Army Energy Campaign Plan		Reduce energy consumption 5% per year for the next 4 years		
Energy Policy Act (EPAct) of 2005	aanaumation	2% per year for FY 2006 through FY 2015		
Energy Policy Act (EPAct) of 2006	consumption	20% reduction by FY 2015 using FY 2003 as baseline		
Executive Order 13423 & PEPSC		energy reduction goal to 3% per year or 30% reduction by FY 2015		
Executive Order 13123 Sec. 201		Reduce GHG emissions from federal facilities 30% by 2010		
Presidential 2009 Energy Plan	emissions	Reduce our greenhouse gas emissions 80% by 2050		
Army Energy Campaign Plan	-	3% on-site renewable by 2010		Already past and HCEI more stringent
Army Energy Campaign Plan		40% on-site renewable by 2030	HCEI more stringent	
Army Energy Campaign Plan		50% renewable electricity by 2030	HCEI more stringent	
Energy Policy Act (EPAct) of 2005		Use 3% renewable energy by FY07	Already past	
Energy Policy Act (EPAct) of 2005		Use 5% renewable energy by FY10	Already past	
Energy Policy Act (EPAct) of 2005		Use 7.5% renewable energy by FY13	Presidential Goals more stringent	
Energy Policy Act (EPAct) of 2005		Use 25% renewable energy by FY25	HCEI more stringent	
Hawaii Clean Energy Initiative		requirement: 10% renewables by 2010	Already past	
Hawaii Clean Energy Initiative	production	requirement: 15% renewables by 2015		
Hawaii Clean Energy Initiative		requirement: 25% renewables by 2020		
Hawaii Clean Energy Initiative		requirement: 40% renewables by 2040		
Hawaii Clean Energy Initiative		goal: 70% renewable energy by 2030		
Hawaii Clean Energy Initiative		No more than 30% of renewables may be imported bio fuels in utility-owned units through 2015		
Hawaii Clean Energy Initiative		700 MW of new renewables by 2014		
Hawaii Clean Energy Initiative		1100 MW of new renewables by 2030		
Hawaii Clean Energy Initiative		No new fossil fuel plants without retiring equal size plants		
Presidential Goals]	10% renewable electricity by 2012		
Presidential Goals		25% renewable electricity by 2025	HCEI more stringent	